MISSOURI JUDICIARY



FY 2017 BUDGET REQUEST

with Governor's Recommendations

JUDICIAL BUDGET

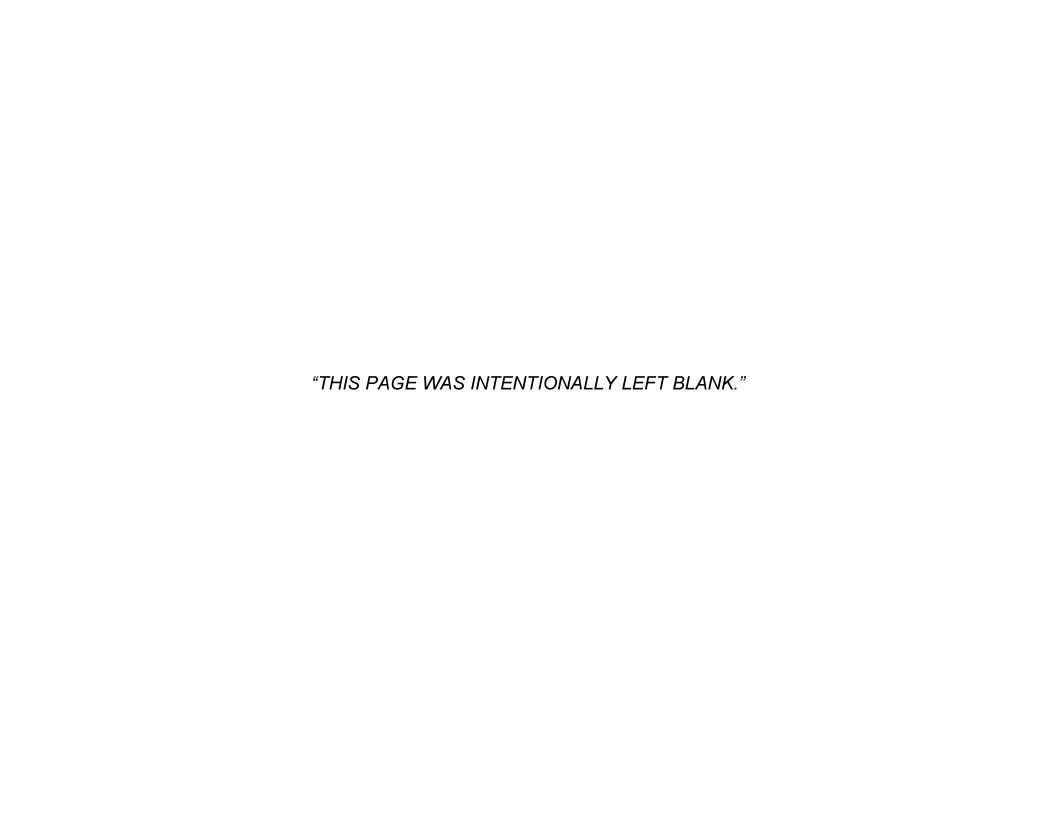
FISCAL YEAR 2017

HONORABLE PATRICIA J. BRECKENRIDGE

Bill L. Thompson	Chief Justice	Kathy S. Lloyd
Clerk	751-9652	State Courts Administrator
751-4144		751-4377

Supreme Court Building

Jefferson City, Missouri





Supreme Court of Missouri Post Office Box 150 Jefferson City, Missouri 65102

CHAMBERS OF
PATRICIA BRECKENRIDGE
CHIEF JUSTICE

(573) 751-9652
Patricia.Breckenridge@courts.mo.gov

January 15, 2016

The Honorable Jay Nixon Governor of Missouri State Capitol, Room 216 Jefferson City, Missouri 65101

Dear Governor Nixon:

On behalf of Missouri's judiciary, the Court submits with this letter its fiscal 2017 budget. The Court recognizes the many requests for funds that you receive on an annual basis, thus, it has attempted in the spirit of partnership and collaboration to emphasize only those items that coincide with various legal requirements as well as those items that it believes are necessary for the long-term stability of the core operations of our judiciary.

In addition, the Court respectfully requests the continued flexibility that you and the General Assembly have granted in prior years, so that the Judiciary can ensure that dollars entrusted to it are managed in the most efficient way possible.

I am available to meet with you to discuss any of the initiatives and needs in this budget. Also, please feel free to contact Bill Thompson, Clerk of the Court, should you or your staff have a specific budget question.

Sincerely,

Jan Synhen vog e Patricia Breckenridge

Chief Justice

PB:clr

TABLE OF CONTENTS


<u>Page</u>	
Organizational Chart	Page STATE COURTS ADMINISTRATOR .117 Core .119 E-Courts .73
Budget Summaries State Audit Report	Court Improvement Projects
Missouri Constitutional Mandate Missouri Citizens' Commission Salary AdjJudges-FY16	Judicial Education Transfer 141 Core 142 Judicial Education 146 Core 147 COURT OF APPEALS 168 Western District 175 Core 177
SUPREME COURT	Eastern District
APPELLATE JUDICIAL COMMISSION112	

Core113

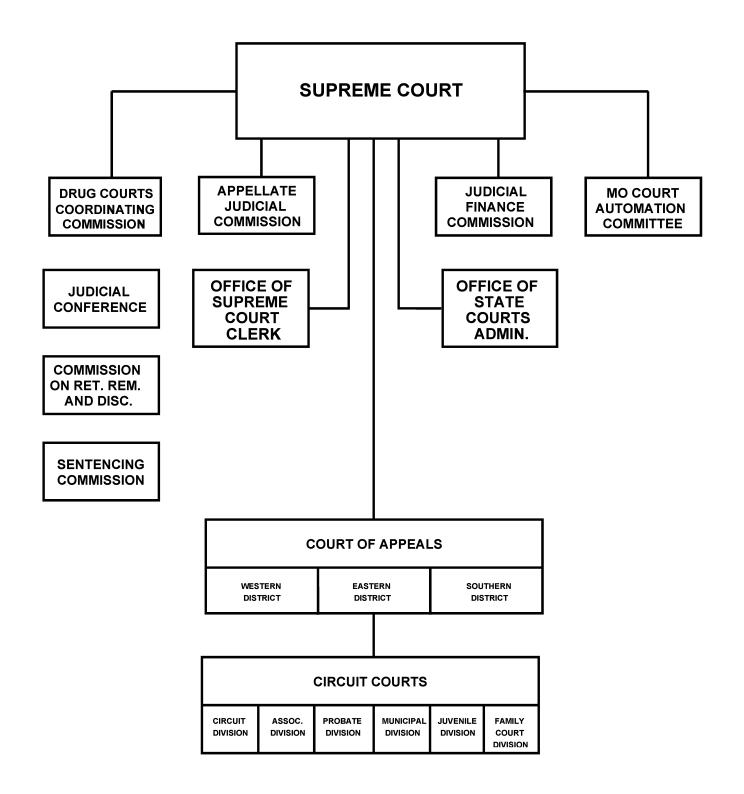
CIRCUIT COURT225
Core235
Missouri Citizens' Commission Salary AdjJudges-FY16 19
Missouri Citizens' Commission Salary AdjJudges-FY17 28
Missouri Citizens' Commission Salary AdjFY16 61
Missouri Citizens' Commission Salary AdjFY17
E-Courts
New Circuit Judge – 38 th Circuit247
Access to Justice Interpreter Services
21st Century Workforce
Secure Juvenile Detention Center Standards
Treatment Court Staff
Reimbursable Family Court Administrator-25 th & 33 rd Circuits. 278
Cost to Implement Section 211.021 RSMo – Age Eligibility283
Attorneys for Juvenile Offices
Single County Circuit Juvenile Court Personnel Reimb294
Tax Offset
CASA Program Increase306
COMMISSION ON DETIDEMENT DEM AND DISCIPLINE (SEC
COMMISSION ON RETIREMENT, REM. AND DISCIPLINE352
Core
Missouri Cilizens Commission Salary AdjF Y 17 66
DRUG COURTS359
Drug Courts Coordinating Commission Transfer339
Core
Treatment Court Expansion Transfer
Drug Courts Coordinating Commission
Core
Treatment Court Expansion375
OURDI EMENTAL ARRESTANTONIO
SUPPLEMENTAL APPROPRIATIONS
Missouri Citizens' Commission Salary Adjustment-Judges395
Tax Offset405
OTUED CURLUCCIONO
OTHER SUBMISSIONS
Fund Financial Summaries410
FY 2017 Judiciary's Flexibility Request435
FY 2017 Core Reconciliation437

BUDGET BOOK PROGRAM DESCRIPTIONS:


Adjudication and Treatment	384
Basic Civil Legal Services	166
Court Appointed Special Advocate (CASA)	
Court of Appeals	221
Court Technology	157
Domestic Relations Resolution	345
Juvenile Justice	330
Permanency Planning	335
Single County Circuit Juvenile Court Personnel Reimb	
Supreme Court	109
Technical Assistance	152
Training	162
Trial Courts	




ORGANIZATIONAL CHART OF MISSOURI'S JUDICIAL BRANCH



FY 2016 Statewide GR Budget



FY 2016 Judiciary GR Budget



FY16 JUDICIARY SUPPLEMENTAL NEW DECISION ITEMS

							Govern	nor's
Page				Funding	Judiciary R Dollar	equest	Recommei Dollar	ndation
Number	HB Section	Decision Item	Description	Source	Amount	FTE	Amount	FTE
395	Circuit Courts	Missouri Citizens' Commission Salary	Funding for the salary adjustment of the judges and commissioners	General	\$ 582,268	-	\$ -	-
		Adjustment - Judges and Commissioner	whose salary are based on that of a judge. This funds the salary increase as of July 1, 2015.	Revenue				
405	Circuit Courts	Circuit Court Tax Offset Increase	Increase the spending authority of the Tax Offset program which pays the tax collection to the circuit courts.	Other Funds	\$ 462,589	-	\$ 462,589	-

Budget Book Page Number	HB Section EDUCTIONS	Decision Item	Description	Judiciary's Request Dollar Amount FTE	Page 5 Governor's Recommendation Dollar Amount FTE
87	Supreme Court	Judicial Conference	Amount the Governor is recommending reducing the core for cost associated with the Judicial Conference.	- \$ -	\$ (146,000.00)
MISSOU 19	RI CONSTITUTION Supreme Court, Court of Appeals and Circuit Courts	FY16 Missouri Citizens' Commission Salary Adjustment - Judges	Funding for the salary adjustment of the judges in accordance with the Report of the Missouri Citizens' Commission for Elected Officials dated November 24, 2010. This is to fund the salary adjustments per the report as of July 1, 2015.	\$ 538,049 -	\$ 538,049 -
28	Supreme Court, Court of Appeals and Circuit Courts	FY17 Missouri Citizens' Commission Salary Adjustment - Judges	Funding for the salary adjustment of the judges in accordance with the Report of the Missouri Citizens' Commission for Elected Officials dated November 24, 2010. This is to fund the salary adjustments per the report as of July 1, 2016.	\$ 701,464 -	\$ 701,464 -

Budget Book					Page 6
Page				Judiciary's Request	Governor's Recommendation
Number	HB Section	Decision Item	Description	Dollar Amount FTE	Dollar Amount FTE
COMMO	ON DECISION ITE				
37	Judiciary Wide	FY17 Pay Plan	The Governor's Fiscal Year 2017 budget includes appropriation authority for a 2% pay raise for all state employees, except Judges, Commissioners, Clerk of the Supreme Court and Counsel of the Commission of Retirement, Removal and Discipline of Judges.	\$	\$ 2,120,386 -
56	Judiciary Wide	FY17 Pay Plan - GR Transfers	Includes amounts needed to cover the FY2017 pay plan for Judicial Education and Drug Court Resources Fund.	\$	\$ 19,803 -
61	Circuit Courts	FY16 Missouri Citizens' Commission Salary Adjustment - Commissioners	Funding for the salary adjustment of the commissioners, Clerk of the Supreme Court and Counsel of the Commission of Retirement, Removal and Discipline of Judges whose salary are based on that of a judge. This is to fund the salary adjustments per the report as of July 1, 2015.	\$ 44,223 -	\$ 44,223 -
66	Supreme Court, Circuit Courts and Commission on Retirement, Removal and Discipline of Judges	FY17 Missouri Citizens' Commission Salary Adjustment - Commissioners, Clerk of the Supreme Court and the Counsel for the Commission on Retirement, Removal and Discipline of Judges	Funding for the salary adjustment of the commissioners, Clerk of the Supreme Court and Counsel of the Commission of Retirement, Removal and Discipline of Judges whose salary are based on that of a judge. This is to fund the salary adjustments per the report as of July 1, 2016.	\$ 65,954 -	\$ 65,954 -
73	Judiciary Wide	E-Courts	To use technology to improve the effectiveness and efficiency of the delivery of court services and information to taxpayers, court personnel and government agencies.	\$ 3,950,282 -	\$

Budget								Р	age 7
Book Page					Judiciary's Red	-		ernor's Recomm	
Number	HB Section	Decision Item	Description	Do	llar Amount	FTE	Doll	ar Amount	FTE
	IE COURT DECIS			ф	50.050		ф		
94	Supreme Court	Supreme Court Law Clerk Salary and Retention	This provides financial incentive to recruit qualified law students and help retain the existing law clerks.	\$	78,372	-	\$	-	-
98	Supreme Court	Marshal Staff Upgrade	Provides funding to recruit and retain well qualified security staff. According to two separate security surveys conducted by outside entities, the Supreme Court needs to increase the security staffing level.	\$	90,000	1.50	\$	-	-
104	Supreme Court	State Law Library	The Official State Law Library provides legal research services to all three branches of government, other libraries and the general public.	\$	200,000	-	\$	-	-
COURT	OF APPEALS DE	CISION ITEMS							
199	Court of Appeals	Appellate Law Clerk Salary and Retention	This provides financial incentive to recruit qualified law students and help retain the existing law clerks.	\$	378,808	-	\$	-	-
206	Court of Appeals	Appellate Security Improvements	Implement security procedures and equipment to achieve a safe and secure environment for citizens and court employees.	\$	104,199	-	\$	-	1
213	Court of Appeals	Appellate Law Library	Section 477.150, RSMo, requires the state to pay for the legal research material which the Courts deem necessary to carry out their duties.	\$	60,893	-	\$	-	-

Budget								-	Page 8
Book					Indiainale De	4	C		
Page Number	HB Section	Decision Item	Description		Judiciary's Re ollar Amount	equest FTE		ernor's Recom lar Amount	
	T COURTS DECI		Description	D	onar Amount	FIE	Do	iar Amount	FTE
247	Circuit Courts	New Circuit Judge 38th Circuit -	Section 478.740, RSMo, allows for one new Circuit Judge starting January 1, 2017.	\$	75,059	1.00	\$	75,059	1.00
252	Circuit Courts	Access to Justice Interpreter Services	Federal Executive Order 13166 and the U.S. Department of Justice policy guidelines states that courts provide interpreting and translating services to non-English speaking individuals who use the court system in order to have meaningful access to the courts. This will fund interpreting services for criminal, civil and invenile cases.	\$	567,684	-	\$	-	
262	Circuit Courts	21st Century Workforce	The role of the judiciary's staff has changed dramatically over the last 30 years, mostly due to changes in technology. The ongoing shift from paper files to electronic filing and storage of documents requires more in depth knowledge for staff to manage the data flow in a legal, secure and efficient manner. In adapting to these changes, changes in the law have required a constant evolution of staffs' knowledge, abilities and skills. The circuit courts currently struggle to compete in recruitment and retention of this 21st century workforce. In order to recruit applicants who can meet these skills and retain staff who are currently meeting these demands, the judiciary needs to change the compensation structure of the staff. Changes are based on the recommendations from the compensation studies conducted on Circuit Court positions.	\$	15,224,889		\$	-	

Budget								Page 9
Book Page Number	HB Section	Decision Item	Description		Judiciary's Red Oollar Amount	quest FTE	vernor's Reco	mmendation FTE
267	Circuit Courts	Secure Juvenile Detention Center	To fully fund state funded Secure Juvenile Detention Centers. The counties funding staff are: 13th Circuit (Boone and Callaway counties), 17th Circuit (Cass and Johnson counties), 24th Circuit (Madison, St. Francois, Ste. Genevieve and Washington counties), 35th Circuit (Dunklin and Stoddard counties) and the 44th Circuit (Douglas, Ozark and Wright counties).	\$	714,953	21.65	\$ -	-
273	Circuit Courts	Treatment Court Staff	To assist in the expansion of treatment court services to circuits that are in the early stages of the treatment court programs. Circuits included are: 5th, 23rd, 25th, 39th, 44th and 45th.	\$	341,184	6.00	\$ -	
278	Circuit Courts	Reimbursable Family Court Administrators	Section 487.060, RSMo, allows circuits who have established a family court to request a 100% reimbursable family court administrator. This request is for the 25th and 33rd circuits.	\$	90,340	2.00	\$ 90,340	2.00
283	Circuit Courts	Cost to Implement Section 211.021 RSMo - Age Eligibility	Section 211.021, RSMo, extends juvenile court jurisdiction for status offenses from seventeen to eighteen, contingent upon appropriation.	\$	4,036,609	44.00	\$ -	-
289	Circuit Courts	Attorneys for Juvenile Offices	Fund attorneys for all 35 multi county circuits.	\$	4,516,880	21.00	\$ -	-
294	Circuit Courts	Single County Circuit Juvenile Court Personnel Reimbursement	Per Section 211.393, RSMo, the state may increase the reimbursement to the ten single county judicial circuits for juvenile court personnel from 25% up to 50%. This would take it to 30%.	\$	1,491,141	-	\$ -	-
300	Circuit Courts	Tax Offset	Increase the spending authority of the Tax Offset program which pays the tax collection to the circuit courts.	\$	518,749		\$ 518,749	
306	Circuit Courts	CASA Program Increase	Increase the funds the Statewide CASA office has available for the local CASA offices.	\$	200,000	-	\$ -	
				<u> </u>				

Budget								Paç	ge 10
Book Page					Judiciary's Re	auest	Go	overnor's Recomm	nendation
Number	HB Section	Decision Item	Description	Do	ollar Amount	FTE		ollar Amount	FTE
DRUG CO	OURT COORDII	NATING COMMISSION DECI	ISION ITEMS						
	Drug Courts Coordinating Commission	Treatment Court Expansion	These funds will allow treatment courts to maximize the benefits of treatment courts.	\$	1,298,784	-	\$	-	-
		Total of Constitutional Mand	ates and New Decision Items	\$	35,288,516	97.15	\$	4,165,027	3.00

Judiciary	Type of Report	Date Issued	Website
Supreme Court of Missouri	State Audit Report	August 2015	Http://www.auditor.mo.gov
Office of State Courts Administrator	State Audit Report	January 2006	Http://www.auditor.mo.gov
Statewide Court Automation Report	Oversight Evaluation	March 14, 2001	Http://www.moga.mo.gov/oversight.audits
Court of Appeals – Western District	State Audit Report	January 2013	Http://www.auditor.mo.gov
Court of Appeals – Eastern District	State Audit Report	March 2012	Http://www.auditor.mo.gov
Court of Appeals – Southern District	State Audit Report	February 2011	Http://www.auditor.mo.gov
MISSOURI COUNTIES:			
Adair County	State Audit Report	July 2015	Http://www.auditor.mo.gov
Andrew County	State Audit Report	September 2014	Http://www.auditor.mo.gov
Atchison County	State Audit Report	August 2014	Http://www.auditor.mo.gov
Audrain County	State Audit Report	May 2014	Http://www.auditor.mo.gov
Barry County	State Audit Report	April 2015	Http://www.auditor.mo.gov
Barton County	State Audit Report	February 2013	Http://www.auditor.mo.gov
Bates County	State Audit Report	January 2013	Http://www.auditor.mo.gov
Benton County	State Audit Report	October 2012	Http://www.auditor.mo.gov
Bollinger County	State Audit Report	December 2013	Http://www.auditor.mo.gov
Boone County *	State Audit Report	July 2015	Http://www.auditor.mo.gov
Buchanan County *	State Audit Report	December 2014	Http://www.auditor.mo.gov
Butler County	State Audit Report	December 2015	Http://www.auditor.mo.gov
Caldwell County	State Audit Report	January 2013	Http://www.auditor.mo.gov
Callaway County *	State Audit Report	March 2014	Http://www.auditor.mo.gov
Camden County *	State Audit Report	April 2008	Http://www.auditor.mo.gov
Cape Girardeau County *	State Audit Report	February 2006	Http://www.auditor.mo.gov
Carroll County	State Audit Report	May 2012	Http://www.auditor.mo.gov
Carter County	State Audit Report	October 2012	Http://www.auditor.mo.gov
Cass County *	State Audit Report	December 2014	Http://www.auditor.mo.gov

Cedar County	State Audit Report	January 2013	Http://www.auditor.mo.gov
Chariton County	State Audit Report	July 2012	Http://www.auditor.mo.gov
Christian County *	State Audit Report	December 2009	Http://www.auditor.mo.gov
Clark County	State Audit Report	July 2014	Http://www.auditor.mo.gov
Clay County *	State Audit Report	December 2014	Http://www.auditor.mo.gov
Clinton County	State Audit Report	December 2014	Http://www.auditor.mo.gov
Cole County *	State Audit Report	September 2012	Http://www.auditor.mo.gov
Cooper County	State Audit Report	October 2013	Http://www.auditor.mo.gov
Crawford County	State Audit Report	August 2013	Http://www.auditor.mo.gov
Dade County	State Audit Report	August 2013	Http://www.auditor.mo.gov
Dallas County	State Audit Report	December 2014	Http://www.auditor.mo.gov
Daviess County	State Audit Report	June 2013	Http://www.auditor.mo.gov
DeKalb County	State Audit Report	September 2015	Http://www.auditor.mo.gov
Dent County	State Audit Report	October 2014	Http://www.auditor.mo.gov
Douglas County	State Audit Report	August 2011	Http://www.auditor.mo.gov
Dunklin County	State Audit Report	October 2011	Http://www.auditor.mo.gov
Franklin County *	State Audit Report	September 2008	Http://www.auditor.mo.gov
Gasconade County	State Audit Report	September 2014	Http://www.auditor.mo.gov
Gentry County	State Audit Report	November 2013	Http://www.auditor.mo.gov
Greene County *	State Audit Report	March 2000	Http://www.auditor.mo.gov
Grundy County	State Audit Report	September 2015	Http://www.auditor.mo.gov
Harrison County	State Audit Report	November 2015	Http://www.auditor.mo.gov
Henry County	State Audit Report	August 2015	Http://www.auditor.mo.gov
Hickory County	State Audit Report	April 2015	Http://www.auditor.mo.gov
Holt County	State Audit Report	October 2015	Http://www.auditor.mo.gov
Howard County	State Audit Report	July 2015	Http://www.auditor.mo.gov
Howell County	State Audit Report	November 2014	Http://www.auditor.mo.gov
Iron County	State Audit Report	December 2014	Http://www.auditor.mo.gov

Jackson County *	State Audit Report	May 2015	Http://www.auditor.mo.gov
Jasper County *	State Audit Report	January 2014	Http://www.auditor.mo.gov
Jefferson County *	State Audit Report	November 2007	Http://www.auditor.mo.gov
Johnson County	State Audit Report	May 2005	Http://www.auditor.mo.gov
Knox County	State Audit Report	December 2012	Http://www.auditor.mo.gov
Laclede County	State Audit Report	December 2014	Http://www.auditor.mo.gov
Lafayette County	State Audit Report	November 2013	Http://www.auditor.mo.gov
Lawrence County	State Audit Report	September 2012	Http://www.auditor.mo.gov
Lewis County	State Audit Report	November 2014	Http://www.auditor.mo.gov
Lincoln County *	County Auditor Report		
Linn County	State Audit Report	September 2012	Http://www.auditor.mo.gov
Livingston County	State Audit Report	September 2013	Http://www.auditor.mo.gov
Macon County	State Audit Report	August 2013	Http://www.auditor.mo.gov
Madison County	State Audit Report	January 2012	Http://www.auditor.mo.gov
Maries County	State Audit Report	June 2014	Http://www.auditor.mo.gov
Marion County	State Audit Report	August 2011	Http://www.auditor.mo.gov
McDonald County	State Audit Report	December 2012	Http://www.auditor.mo.gov
Mercer County	State Audit Report	September 2013	Http://www.auditor.mo.gov
Miller County	State Audit Report	November 2014	Http://www.auditor.mo.gov
Mississippi County	State Audit Report	January 2013	Http://www.auditor.mo.gov
Moniteau County	State Audit Report	July 2013	Http://www.auditor.mo.gov
Monroe County	State Audit Report	September 2015	Http://www.auditor.mo.gov
Montgomery County	State Audit Report	October 2012	Http://www.auditor.mo.gov
Morgan County	State Audit Report	April 2014	Http://www.auditor.mo.gov
New Madrid County	State Audit Report	December 2013	Http://www.auditor.mo.gov
Newton County *	County Auditor Report		
Nodaway County	State Audit Report	July 2015	Http://www.auditor.mo.gov
Oregon County	State Audit Report	February 2013	Http://www.auditor.mo.gov

Osage County	State Audit Report	December 2014	Http://www.auditor.mo.gov
Ozark County	State Audit Report	December 2011	Http://www.auditor.mo.gov
Pemiscot County	State Audit Report	December 2015	Http://www.auditor.mo.gov
Perry County	State Audit Report	December 2014	Http://www.auditor.mo.gov
Pettis County	State Audit Report	December 2013	Http://www.auditor.mo.gov
Phelps County	State Audit Report	November 2015	Http://www.auditor.mo.gov
Pike County	State Audit Report	June 2013	Http://www.auditor.mo.gov
Platte County *	State Audit Report	August 2005	Http://www.auditor.mo.gov
Polk County	State Audit Report	October 2012	Http://www.auditor.mo.gov
Pulaski County	State Audit Report	December 2011	Http://www.auditor.mo.gov
Putnam County	State Audit Report	June 2012	Http://www.auditor.mo.gov
Ralls County	State Audit Report	November 2015	Http://www.auditor.mo.gov
Randolph County	State Audit Report	December 2013	Http://www.auditor.mo.gov
Ray County	State Audit Report	July 2015	Http://www.auditor.mo.gov
Reynolds County	State Audit Report	December 2014	Http://www.auditor.mo.gov
Ripley County	State Audit Report	June 2012	Http://www.auditor.mo.gov
St. Charles County *	State Audit Report	October 2013	Http://www.auditor.mo.gov
St. Clair County	State Audit Report	January 2014	Http://www.auditor.mo.gov
St. Francois County *	State Audit Report	February 2009	Http://www.auditor.mo.gov
St. Louis County *	State Audit Report	June 2006	Http://www.auditor.mo.gov
St. Louis City *	State Audit Report	June 2010	Http://www.auditor.mo.gov
Ste. Genevieve County	State Audit Report	October 2013	Http://www.auditor.mo.gov
Saline County	State Audit Report	September 2013	Http://www.auditor.mo.gov
Schuyler County	State Audit Report	June 2015	Http://www.auditor.mo.gov
Scotland County	State Audit Report	October 2013	Http://www.auditor.mo.gov
Scott County	State Audit Report	December 2014	Http://www.auditor.mo.gov
Shannon County	State Audit Report	December 2014	Http://www.auditor.mo.gov

Page 15

Shelby County	State Audit Report	August 2013	Http://www.auditor.mo.gov
Stoddard County	State Audit Report	December 2013	Http://www.auditor.mo.gov
Stone County	State Audit Report	May 2012	Http://www.auditor.mo.gov
Sullivan County	State Audit Report	July 2012	Http://www.auditor.mo.gov
Taney County	County Auditor Report	July 2014	Http://www.auditor.mo.gov
Texas County	State Audit Report	October 2014	Http://www.auditor.mo.gov
Vernon County	State Audit Report	October 2012	Http://www.auditor.mo.gov
Warren County	State Audit Report	November 2015	Http://www.auditor.mo.gov
Washington County	State Audit Report	April 2015	Http://www.auditor.mo.gov
Wayne County	State Audit Report	January 2013	Http://www.auditor.mo.gov
Webster County	State Audit Report	October 2014	Http://www.auditor.mo.gov
Worth County	State Audit Report	December 2014	Http://www.auditor.mo.gov
Wright County	State Audit Report	June 2012	Http://www.auditor.mo.gov

^{*} As per §55.030 and §55.160, RSMo, a County Auditor issues audit reports for 1st and 2nd class counties, so there are no state audit reports available.

Programs Subject to Missouri Sunset Act

Program	Statutes Establishing	Sunset Date	Review Status
Statewide Court Automation Fund Fee	§488.027, RSMo	September 1, 2018	
Basic Civil Legal Services Fund	§477.650, RSMo	December 31, 2018	

JUDICIARY FISCAL YEAR 2017 ONE-TIME REQUEST SUMMARY

Decision							
Item	Decision Item Name	Organization Name	Approp.	General	Federal	Other	Total
Number				Revenue	Funds	Funds	One-Time
1100010	Security Improvements-Western District	Court of Appeals (E&E)	0044	\$ 19,533	\$ -	\$ -	\$ 19,533
1100010	Security Improvements-Eastern District	Court of Appeals (E&E)	0050	\$ 25,000	\$ -	\$ -	\$ 25,000
1100010	Security Improvements-Southern District	Court of Appeals (E&E)	0054	\$ 25,300	\$ -	\$ -	\$ 25,300
1100014	New Circuit Judge - 38th Circuit	Circuit Courts (E&E)	5274	\$ 2,172	\$ -	\$ -	\$ 2,172
1100018	Drug Court Staff	Circuit Courts (E&E)	5274	\$ 6,516	\$ -	\$ -	\$ 6,516
1100019	Reimb. Family Court Admin.(25th & 33rd Circuits)	Circuit Courts (E&E)	5274	\$ 2,172	\$ -	\$ -	\$ 2,172
1100020	Cost to Implement Section 211.021 RSMo	Circuit Courts (E&E)	5274	\$ 43,440	\$ -	\$ -	\$ 43,440
Total FY	2017 One-time Requests			\$124,133	\$ -	\$ -	\$124,133

JUDICIARY REPORT 1A FY2017 GOVERNOR RECOMMENDATION FINANCIAL SUMMARY

	FY 2015 ACTUAL DOLLAR	FY 2016 BUDGET DOLLAR	FY 2017 DEPT REQ DOLLAR	FY 2017 GOV REC DOLLAR
SUPREME COURT	9,223,902	5,843,913	6,290,617	5,795,794
OFFICE OF STATE COURTS ADMINISTRATOR	22,166,563	32,512,045	36,126,197	32,642,620
COURTS OF APPEAL	11,787,539	11,901,503	12,748,347	12,134,185
CIRCUIT COURTS	146,847,492	150,879,682	180,066,001	154,674,689
DRUG COURTS	6,735,387	6,736,778	8,035,562	6,741,971
COMM ON RETIR DISCPL & REMOV	206,622	249,394	252,752	253,955
APPELLATE JUDICIAL COMMISSION	3,877	7,741	7,741	7,741
DEPARTMENT TOTAL	\$196,971,382	\$208,131,056	\$243,527,217	\$212,250,955
GENERAL REVENUE	179,749,322	183,058,930	217,848,898	186,440,746
JUDICIARY - FEDERAL	5,998,655	10,692,756	10,780,200	10,872,517
THIRD PARTY LIABILITY COLLECT	294,342	391,977	391,977	397,256
STATEWIDE COURT AUTOMATION	3,748,698	5,218,031	5,218,031	5,250,489
SUP COURT PUBLICATION REVOLV	58,048	150,000	150,000	150,000
MISSOURI CASA	74,590	100,000	100,000	100,000
CRIME VICTIMS COMP FUND	877,711	887,200	887,200	887,200
CIRCUIT COURTS ESCROW FUND	1,701,587	2,005,500	2,524,249	2,524,249
BASIC CIVIL LEGAL SERVICES	4,131,086	5,096,662	5,096,662	5,098,498
STATE COURT ADMIN REVOLVING	90,074	230,000	230,000	230,000
DOM RELATIONS RESOLUTION-JUD	247,269	300,000	300,000	300,000

Judiciary						Budget Units	1109	5C, 14301C,	14401C, 14	501C, 15001	1C
	onstitution itizens' Cor			stment - Ju	dges (#1100001)	House Bill	1 <u>2.</u>	300, 12.315,	12.320		
1. AMOUN	IT OF MANE	ATE									
	F	Y 2017 Bu	ıdget Manda	ite			FY 2017 G	overnor's Re	commenda	ition	
	GR	Federal	Other	Total			GR	Federal	Other	Total	
PS	538,049	0	0	538,049		PS	538,049	0	0	538,049	
EE	0	0	0	0		EE	0	0	0	0	
PSD	0	0	0	0		PSD	0	0	0	0	
Total	538,049	0	0	538,049		Total	538,049	0	0	538,049	
FTE	0.00	0.00	0.00	0.00		FTE	0.00	0.00	0.00	0.00	
Est. Fringe		0	0	340,790		Est. Fringe	287,856	0	0	287,856	
			Bill 5 except way Patrol, a		<u> </u>	Note: Fringes bu budgeted directly					
Other Fund	ls:					Other Funds:					
2. THIS MA	NDATE CA	N BE CAT	EGORIZED	AS:							
	New Legis	lation			New Program	Fu	und Switch				
	_ Federal Ma	andate	_		Program Expansion	Cc	ost to Continue				
	GR Pick-U	р			Space Request	E	quipment Replac	cement			
	_Pay Plan		_	Х	Other:	Missouri constitu	tional mandate				
	THIS FUND			IDE AN EX	PLANATION FOR ITEMS CI	HECKED IN #2. INCLUDE T	HE FEDERAL (OR STATE S	TATUTORY	OR CONST	TTUTIONAL
judges. Tl		on issued t	heir report o			mmission on Compensation and the 96th general assemb					

Judiciary	Budget Units	11095C, 14301C, 14401C, 14501C, 15001C
Missouri Constitutional Mandate		
Missouri Citizens' Commission Salary Adjustment - Judges (#1100001)	House Bill	1 <u>2.300, 12.315, 12.320</u>

4. DESCRIBE THE DETAILED ASSUMPTIONS USED TO DERIVE THE SPECIFIC MANDATED AMOUNT. (How did you determine that the mandated number of FTE were appropriate? From what source or standard did you derive the mandated levels of funding? Were alternatives such as outsourcing or automation considered? If based on new legislation, does mandate tie to TAFP fiscal note? If not, explain why. Detail which portions of the mandate are one-times and how those amounts were calculated.)

	Agency	# of	FY15	Total for	# of	FY16	Total for
	Org. No.	Judges	Salary	Current Sal.	Judges	Salary	New Salary
Supreme CtChief Justice	1002112	1	\$176,295	\$176,295	1	\$178,089	\$178,089
Supreme CtJudges	1002112	6	\$168,636	\$1,011,816	6	\$170,292	\$1,021,752
Western District	1003120	11	\$154,176	\$1,695,936	11	\$155,709	\$1,712,799
Eastern District	1003121	14	\$154,176	\$2,158,464	14	\$155,709	\$2,179,926
Southern District	1003122	7	\$154,176	\$1,079,232	7	\$155,709	\$1,089,963
Cir. Cts-Circuit Judges	1002130	142	\$145,343	\$20,638,706	142	\$146,803	\$20,846,026
Cir. Cts-Assoc. Cir. Judges	1002130	201	\$133,716	\$26,876,916	201	\$135,059	\$27,146,859
Total		382		\$53,637,365	382		\$54,175,414

Difference	FY 2017 Governor's
in Salaries	Recommendation
\$1,794	\$1,794
\$9,936	\$9,936
\$16,863	\$16,863
\$21,462	\$21,462
\$10,731	\$10,731
\$207,320	\$207,320
\$269,943	\$269,943
\$538,049	\$538,049

Judiciary					Budget Units	110	95C, 14301C	, 14401C, 1	4501C, 15001	С
Missouri Constitutional Mand Missouri Citizens' Commission	House Bill	1 <u>2</u>	2.300, 12.315	, 12.320						
5. BREAK DOWN THE MAND	ATE BY BUDG	SET OBJECT	CLASS, JOB C	CLASS, AND FUNI	SOURCE. IDENT	IFY ONE-TIME O	OSTS.			
Budget Object Class/Job Class	Mandate GR DOLLARS	Mandate GR FTE	Mandate FED DOLLARS	Mandate FED FTE	Mandate OTHER DOLLARS	Mandate OTHER FTE	Mandate TOTAL DOLLARS	Mandate TOTAL FTE	Mandate One-Time DOLLARS	
Salaries/Wages Total PS	538,049 538,049	0.0	0	0.0	0	0.0	538,049 538,049	0.0 0.0 0.0		
Professional Services Total EE	<u>0</u>	_	0		0		0 0		0	
Total PSD	0	-	0		0		0		0	
Transfers Total TRF	<u>_</u>	-	0				0		0	
Grand Total	538,049	0.0	0	0.0	0	0.0	538,049	0.0	0	
Budget Object Class/Job Class	Gov Rec GR DOLLARS	Gov Rec GR FTE	Gov Rec FED DOLLARS	Gov Rec FED FTE	Gov Rec OTHER DOLLARS	Gov Rec OTHER FTE	Gov Rec TOTAL DOLLARS	Gov Rec TOTAL FTE	Gov Rec One-Time DOLLARS	
Salaries/Wages Total PS	538,049 538,049	0.0	0	0.0	0	0.0	538,049 538,049	0.0		
Professional Services Total EE	<u>0</u>	_	0		0		<u>0</u>		0	
Program Distributions Total PSD	0	-	0		0		<u>0</u>		0	
Transfers Total TRF	0	-	0				0		0	
Grand Total	538,049	0.0	0	0.0	0	0.0	538,049	0.0	0	

Judiciary		Budget Units	11 <u>095C, 14301C, 14401C, 14501C, 15001C</u>				
Missouri (Constitutional Mandate						
Missouri Citizens' Commission Salary Adjustment - Judges (#1100001)		House Bill	12.300, 12.315, 12.320				
6. PERFO	RMANCE MEASURES (If mandate has an associated core, separately in	dentify projected performance with	n & without additio	nal funding.)			
6a.	Provide an effectiveness measure.		6b.	Provide an efficiency measure.			
N/A			N/A				
6c.	Provide the number of clients/individuals served, if applicable.		6d.	Provide a customer satisfaction measure, if available.			
N/A			N/A				
7. STRAT	EGIES TO ACHIEVE THE PERFORMANCE MEASUREMENT TARGETS:						
N/A							

JUDICIARY REPORT 10 FY2017 GOVERNOR RECOMMENDATION DECISION ITEM DETAIL Budget Unit FY 2015 FY 2015 FY 2016 FY 2017 FY 2017 FY 2017 FY 2017 FY 2016 **Decision Item ACTUAL ACTUAL BUDGET BUDGET DEPT REQ GOV REC GOV REC DEPT REQ Budget Object Class DOLLAR** FTE **DOLLAR** FTE **DOLLAR** FTE DOLLAR FTE **JUDICIAL PROCEEDINGS & REVIEW** MO Citizen's Comm Salary FY16 - 1100001 SUPREME COURT JUDGE (CH) 0 0.00 0 0.00 1,794 0.00 1,794 0.00 SUPREME COURT JUDGE 0 0.00 0 0.00 9,936 0.00 9,936 0.00 **TOTAL - PS** 0 0.00 0 0.00 11,730 0.00 11,730 0.00 **GRAND TOTAL** \$0 0.00 \$0 0.00 \$11,730 0.00 \$11,730 0.00 **GENERAL REVENUE** \$0 0.00 \$0 0.00 \$11,730 0.00 \$11,730 0.00 **FEDERAL FUNDS** \$0 0.00 \$0 0.00 \$0 0.00 \$0 0.00 OTHER FUNDS \$0 0.00 \$0 0.00 \$0 0.00 \$0 0.00

JUDICIARY REPORT 10 FY2017 G	OVERNOR RECOMMENDATION						DECISION ITEM DETAIL		
Budget Unit	FY 2015 ACTUAL DOLLAR	FY 2015 ACTUAL FTE	FY 2016 BUDGET DOLLAR	FY 2016 BUDGET FTE	FY 2017 DEPT REQ DOLLAR	FY 2017 DEPT REQ FTE	FY 2017 GOV REC DOLLAR	FY 2017 GOV REC FTE	
Decision Item									
Budget Object Class									
COURT OF APPEALS-WESTERN DIST									
MO Citizen's Comm Salary FY16 - 1100001									
APPELLATE JUDGE	0	0.00	0	0.00	16,863	0.00	16,863	0.00	
TOTAL - PS	0	0.00	0	0.00	16,863	0.00	16,863	0.00	
GRAND TOTAL	\$0	0.00	\$0	0.00	\$16,863	0.00	\$16,863	0.00	
GENERAL REVENUE	\$0	0.00	\$0	0.00	\$16,863	0.00	\$16,863	0.00	
FEDERAL FUNDS	\$0	0.00	\$0	0.00	\$0	0.00	\$0	0.00	
OTHER FUNDS	\$0	0.00	\$0	0.00	\$0	0.00	\$0	0.00	

JUDICIARY REPORT 10 FY2017 GO		DECISION ITEM DETAIL						
Budget Unit	FY 2015	FY 2015	FY 2016	FY 2016	FY 2017	FY 2017	FY 2017	FY 2017
Decision Item	ACTUAL	ACTUAL	BUDGET	BUDGET	DEPT REQ	DEPT REQ	GOV REC	GOV REC
Budget Object Class	DOLLAR	FTE	DOLLAR	FTE	DOLLAR	FTE	DOLLAR	FTE
COURT OF APPEALS-EASTERN DIST								
MO Citizen's Comm Salary FY16 - 1100001								
APPELLATE JUDGE	0	0.00	0	0.00	21,462	0.00	21,462	0.00
TOTAL - PS	0	0.00	0	0.00	21,462	0.00	21,462	0.00
GRAND TOTAL	\$0	0.00	\$0	0.00	\$21,462	0.00	\$21,462	0.00
GENERAL REVENUE	\$0	0.00	\$0	0.00	\$21,462	0.00	\$21,462	0.00
FEDERAL FUNDS	\$0	0.00	\$0	0.00	\$0	0.00	\$0	0.00
OTHER FUNDS	\$0	0.00	\$0	0.00	\$0	0.00	\$0	0.00

JUDICIARY REPORT 10 FY2017 G	OVERNOR RECOMMENDATION						DECISION ITEM DETAIL		
Budget Unit	FY 2015 ACTUAL DOLLAR	FY 2015 ACTUAL FTE	FY 2016 BUDGET DOLLAR	FY 2016 BUDGET FTE	FY 2017 DEPT REQ DOLLAR	FY 2017 DEPT REQ FTE	FY 2017 GOV REC DOLLAR	FY 2017 GOV REC FTE	
Decision Item									
Budget Object Class									
COURT OF APPEALS-SOUTHERN DIS									
MO Citizen's Comm Salary FY16 - 1100001									
APPELLATE JUDGE	0	0.00	0	0.00	10,731	0.00	10,731	0.00	
TOTAL - PS	0	0.00	0	0.00	10,731	0.00	10,731	0.00	
GRAND TOTAL	\$0	0.00	\$0	0.00	\$10,731	0.00	\$10,731	0.00	
GENERAL REVENUE	\$0	0.00	\$0	0.00	\$10,731	0.00	\$10,731	0.00	
FEDERAL FUNDS	\$0	0.00	\$0	0.00	\$0	0.00	\$0	0.00	
OTHER FUNDS	\$0	0.00	\$0	0.00	\$0	0.00	\$0	0.00	

JUDICIARY REPORT 10 FY2017 GOVERNOR RECOMMENDATION DECISION ITEM DETAIL Budget Unit FY 2015 FY 2015 FY 2016 FY 2017 FY 2017 FY 2017 FY 2016 FY 2017 **Decision Item ACTUAL ACTUAL BUDGET BUDGET DEPT REQ GOV REC GOV REC DEPT REQ Budget Object Class DOLLAR** FTE **DOLLAR** FTE **DOLLAR** FTE DOLLAR FTE **CIRCUIT PERSONNEL** MO Citizen's Comm Salary FY16 - 1100001 CIRCUIT JUDGE 0 0.00 0 0.00 207,320 0.00 207,320 0.00 ASSOCIATE CIRCUIT JUDGE 0 0.00 0 0.00 269,943 0.00 269,943 0.00 TOTAL - PS 0 0.00 0 0.00 477,263 0.00 477,263 0.00 **GRAND TOTAL** \$0 0.00 \$0 0.00 \$477,263 0.00 \$477,263 0.00 **GENERAL REVENUE** \$0 0.00 \$0 0.00 \$477,263 0.00 \$477,263 0.00 **FEDERAL FUNDS** \$0 0.00 \$0 0.00 \$0 0.00 \$0 0.00 OTHER FUNDS \$0 0.00 \$0 0.00 \$0 0.00 \$0 0.00

Missouri Constitutional Mandate RANK: 5

Judiciary						Budget Units	11095	5C, 14301C, 1	4401C, 145	501C, 15001	C
Missouri Co Missouri Ci				stment - Juc	lges (#1100002)	House Bill	1 <u>2.</u>	300, 12.315,	12.320		
1. AMOUN	OF MAND	ATE									
	F`	Y 2017 Bu	dget Manda	te			FY 2017 G	overnor's Rec	commenda	tion	
	GR	Federal	Other	Total			GR	Federal	Other	Total	
PS	701,464	0	0	701,464		PS	701,464	0	0	701,464	
EE	0	0	0	0		EE	0	0	0	0	
PSD	0	0	0	0		PSD	0	0	0	0	
Total	701,464	0	0	701,464		Total	701,464	0	0	701,464	
FTE	0.00	0.00	0.00	0.00		FTE	0.00	0.00	0.00	0.00	
Est. Fringe		0	0	446,531		Est. Fringe	375,283	0	0	375,283	
Note: Fringe						Note: Fringes but					
budgeted dii	rectly to Moi	DOT, High	way Patrol, a	and Conserv	ation.	budgeted directly	to MoDOT, High	nway Patrol, a	nd Conserv	ation.	
Other Funds	3 :					Other Funds:					
2. THIS MAI	NDATE CAI	N BE CATI	GORIZED /	AS:							
	New Legisl	ation	_		New Program	Fu	nd Switch				
	Federal Ma	ndate	<u> </u>		Program Expansion	Co	st to Continue				
	GR Pick-U	p	_		Space Request		uipment Replac	ement			
	Pay Plan		_	X	Other:	Missouri constituti	ional mandate				
3. WHY IS				IDE AN EXP	LANATION FOR ITEMS CH	ECKED IN #2. INCLUDE TH	HE FEDERAL O	R STATE ST	ATUTORY (OR CONSTI	TUTIONAL
judges. The		on issued th	neir report or			nmission on Compensation fo and the 96th general assembl					

Missouri Constitutional Mandate RANK: 5

Judiciary	Budget Units	11095C, 14301C, 14401C, 14501C, 15001C
Missouri Constitutional Mandate		
Missouri Citizens' Commission Salary Adjustment - Judges (#1100002)	House Bill	12.300, 12.315, 12.320

4. DESCRIBE THE DETAILED ASSUMPTIONS USED TO DERIVE THE SPECIFIC MANDATED AMOUNT. (How did you determine that the mandated number of FTE were appropriate? From what source or standard did you derive the mandated levels of funding? Were alternatives such as outsourcing or automation considered? If based on new legislation, does mandate tie to TAFP fiscal note? If not, explain why. Detail which portions of the mandate are one-times and how those amounts were calculated.)

	Agency	# of	FY16	Total for	# of	FY17	Total for
	Org. No.	Judges	Salary	Current Sal.	Judges	Salary	New Salary
Supreme CtChief Justice	1002112	1	\$178,089	\$178,089	1	\$180,435	\$180,435
Supreme CtJudges	1002112	6	\$170,292	\$1,021,752	6	\$172,500	\$1,035,000
Western District	1003120	11	\$155,709	\$1,712,799	11	\$157,753	\$1,735,283
Eastern District	1003121	14	\$155,709	\$2,179,926	14	\$157,753	\$2,208,542
Southern District	1003122	7	\$155,709	\$1,089,963	7	\$157,753	\$1,104,271
Cir. Cts-Circuit Judges	1002130	142	\$146,803	\$20,846,026	142	\$148,701	\$21,115,542
Cir. Cts-Assoc. Cir. Judges	1002130	201	\$135,059	\$27,146,859	201	\$136,805	\$27,497,805
Total		382		\$54,175,414	382		\$54,876,878

Difference	FY 2017 Governor's
in Salaries	Recommendation
\$2,346	\$2,346
\$13,248	\$13,248
\$22,484	\$22,484
\$28,616	\$28,616
\$14,308	\$14,308
\$269,516	\$269,516
\$350,946	\$350,946
\$701,464	\$701,464

Missouri Constitutional Mandate RANK: 5

Judiciary					Budget Units	1109	5C, 14301C,	14401C, 14	1501C, 15001C
Missouri Constitutional Man		_							
Missouri Citizens' Commissi	on Salary Adju	stment - Jud	lges (#1100002)	House Bill	1 <u>2</u>	2.300, 12.315,	12.320	
5. BREAK DOWN THE MANI	DATE BY BUDG	ET OBJECT	CLASS, JOB (CLASS, AND FUND	SOURCE. IDENT	FY ONE-TIME CO	OSTS.		
Budget Object Class/Job Class	Mandate GR DOLLARS	Mandate GR FTE	Mandate FED DOLLARS	Mandate FED FTE	Mandate OTHER DOLLARS	Mandate OTHER FTE	Mandate TOTAL DOLLARS	Mandate TOTAL FTE	Mandate One-Time DOLLARS
Salaries/Wages Total PS	701,464 701,464	0.0	0	0.0	0	0.0	701,464 701,464	0.0 0.0 0.0	
Professional Services Total EE	<u>0</u>	-	0				0 0 0		<u>0</u>
Total PSD	0	-	0		0		0 0		0
Transfers Total TRF	0	-	0		0		0		0
Grand Total	701,464	0.0	0	0.0	0	0.0	701,464	0.0	0
Budget Object Class/Job Class	Gov Rec GR DOLLARS	Gov Rec GR FTE	Gov Rec FED DOLLARS	Gov Rec FED FTE	Gov Rec OTHER DOLLARS	Gov Rec OTHER FTE	Gov Rec TOTAL DOLLARS	Gov Rec TOTAL FTE	Gov Rec One-Time DOLLARS
Salaries/Wages Total PS	701,464 701,464	0.0	0	0.0	0	0.0	701,464 701,464	0.0 0.0 0.0	
Professional Serices Total EE	<u>0</u>	-	0				<u>0</u>		0
Program Distributions Total PSD	0	-	0		0		<u>0</u>		0
Transfers Total TRF		-	0						0
Grand Total	701,464	0.0	0	0.0	0	0.0	701,464	0.0	0

Missouri Constitutional Mandate

RANK: 5

Judiciary		Budget Units	110 <u>95C, 14301C</u>	C, 14401C, 14501C, 15001C
Missouri	Constitutional Mandate			
Missouri	Citizens' Commission Salary Adjustment - Judges (#1100002)	House Bill	1 <u>2.300, 12.31</u>	5, 12.320
6. PERFO	DRMANCE MEASURES (If mandate has an associated core, separately id	dentify projected performance w	ith & without addition	nal funding.)
	,	р. ојессе и реглетивнос н		
6a.	Provide an effectiveness measure.		6b.	Provide an efficiency measure.
N/A			N/A	
18//			11//3	
6c.	Provide the number of clients/individuals served, if applicable.		6d.	Provide a customer satisfaction measure, if available.
NI/A			NI/A	
N/A			N/A	
7. STRAT	EGIES TO ACHIEVE THE PERFORMANCE MEASUREMENT TARGETS:			
N/A				

\$0

0.00

JUDICIARY REPORT 10 FY2017 GOVERNOR RECOMMENDATION DECISION ITEM DETAIL Budget Unit FY 2015 FY 2015 FY 2016 FY 2017 FY 2017 FY 2017 FY 2017 FY 2016 **Decision Item ACTUAL ACTUAL BUDGET BUDGET DEPT REQ GOV REC GOV REC DEPT REQ Budget Object Class DOLLAR** FTE **DOLLAR** FTE **DOLLAR** FTE DOLLAR FTE **JUDICIAL PROCEEDINGS & REVIEW** MO Citizen's Comm Salary FY17 - 1100002 SUPREME COURT JUDGE (CH) 0 0.00 0 0.00 2,346 0.00 2,346 0.00 SUPREME COURT JUDGE 0 0.00 0 0.00 13,248 0.00 13,248 0.00 **TOTAL - PS** 0 0.00 0 0.00 15,594 0.00 15,594 0.00 **GRAND TOTAL** \$0 0.00 \$0 0.00 \$15,594 0.00 \$15,594 0.00 **GENERAL REVENUE** \$0 0.00 \$0 0.00 \$15,594 0.00 \$15,594 0.00 **FEDERAL FUNDS** \$0 0.00 \$0 0.00 \$0 0.00 \$0 0.00

\$0

0.00

\$0

0.00

OTHER FUNDS

\$0

0.00

JUDICIARY REPORT 10 FY2017 GO	OVERNOR	RECOMMEN	DATION				DECISION ITE	EM DETAIL
Budget Unit	FY 2015	FY 2015	FY 2016	FY 2016	FY 2017	FY 2017	FY 2017	FY 2017
Decision Item	ACTUAL	ACTUAL	BUDGET	BUDGET	DEPT REQ	DEPT REQ	GOV REC	GOV REC
Budget Object Class	DOLLAR	FTE	DOLLAR	FTE	DOLLAR	FTE	DOLLAR	FTE
COURT OF APPEALS-WESTERN DIST								
MO Citizen's Comm Salary FY17 - 1100002								
APPELLATE JUDGE	0	0.00	0	0.00	22,484	0.00	22,484	0.00
TOTAL - PS	0	0.00	0	0.00	22,484	0.00	22,484	0.00
GRAND TOTAL	\$0	0.00	\$0	0.00	\$22,484	0.00	\$22,484	0.00
GENERAL REVENUE	\$0	0.00	\$0	0.00	\$22,484	0.00	\$22,484	0.00
FEDERAL FUNDS	\$0	0.00	\$0	0.00	\$0	0.00	\$0	0.00
OTHER FUNDS	\$0	0.00	\$0	0.00	\$0	0.00	\$0	0.00

JUDICIARY REPORT 10 FY2017 GO	OVERNOR I	RECOMMEN	DATION				DECISION ITI	EM DETAIL
Budget Unit	FY 2015	FY 2015	FY 2016	FY 2016	FY 2017	FY 2017	FY 2017	FY 2017
Decision Item	ACTUAL	ACTUAL	BUDGET	BUDGET	DEPT REQ	DEPT REQ	GOV REC	GOV REC
Budget Object Class	DOLLAR	FTE	DOLLAR	FTE	DOLLAR	FTE	DOLLAR	FTE
COURT OF APPEALS-EASTERN DIST								
MO Citizen's Comm Salary FY17 - 1100002								
APPELLATE JUDGE	0	0.00	0	0.00	28,616	0.00	28,616	0.00
TOTAL - PS	0	0.00	0	0.00	28,616	0.00	28,616	0.00
GRAND TOTAL	\$0	0.00	\$0	0.00	\$28,616	0.00	\$28,616	0.00
GENERAL REVENUE	\$0	0.00	\$0	0.00	\$28,616	0.00	\$28,616	0.00
FEDERAL FUNDS	\$0	0.00	\$0	0.00	\$0	0.00	\$0	0.00
OTHER FUNDS	\$0	0.00	\$0	0.00	\$0	0.00	\$0	0.00

JUDICIARY REPORT 10 FY2017 GO	OVERNOR R	RECOMMEN	DATION				DECISION ITI	EM DETAIL
Budget Unit	FY 2015	FY 2015	FY 2016	FY 2016	FY 2017	FY 2017	FY 2017	FY 2017
Decision Item	ACTUAL	ACTUAL	BUDGET	BUDGET	DEPT REQ	DEPT REQ	GOV REC	GOV REC
Budget Object Class	DOLLAR	FTE	DOLLAR	FTE	DOLLAR	FTE	DOLLAR	FTE
COURT OF APPEALS-SOUTHERN DIS								
MO Citizen's Comm Salary FY17 - 1100002								
APPELLATE JUDGE	0	0.00	0	0.00	14,308	0.00	14,308	0.00
TOTAL - PS	0	0.00	0	0.00	14,308	0.00	14,308	0.00
GRAND TOTAL	\$0	0.00	\$0	0.00	\$14,308	0.00	\$14,308	0.00
GENERAL REVENUE	\$0	0.00	\$0	0.00	\$14,308	0.00	\$14,308	0.00
FEDERAL FUNDS	\$0	0.00	\$0	0.00	\$0	0.00	\$0	0.00
OTHER FUNDS	\$0	0.00	\$0	0.00	\$0	0.00	\$0	0.00

JUDICIARY REPORT 10 FY2017 GOVERNOR RECOMMENDATION DECISION ITEM DETAIL Budget Unit FY 2015 FY 2015 FY 2016 FY 2017 FY 2017 FY 2017 FY 2016 FY 2017 **Decision Item ACTUAL ACTUAL BUDGET BUDGET GOV REC GOV REC DEPT REQ DEPT REQ Budget Object Class DOLLAR** FTE **DOLLAR** FTE **DOLLAR** FTE DOLLAR FTE **CIRCUIT PERSONNEL** MO Citizen's Comm Salary FY17 - 1100002 CIRCUIT JUDGE 0 0.00 0 0.00 269,516 0.00 269,516 0.00 ASSOCIATE CIRCUIT JUDGE 0 0.00 0 0.00 350,946 0.00 350,946 0.00 TOTAL - PS 0 0.00 0 0.00 620,462 0.00 620,462 0.00 **GRAND TOTAL** \$0 0.00 \$0 0.00 \$620,462 0.00 \$620,462 0.00 **GENERAL REVENUE** \$0 0.00 \$0 0.00 \$620,462 0.00 \$620,462 0.00 **FEDERAL FUNDS** \$0 0.00 \$0 0.00 \$0 0.00 \$0 0.00 OTHER FUNDS \$0 0.00 \$0 0.00 \$0 0.00 \$0 0.00

Add C, 14501C, 15001C, 11120C, 15004C C C C C C C C C C	Judiciary					Budget Unit	t: 11095C, 11101	C, 11102C, 1	1103C, 1110	08C, 14301C,
Name: Pay Plan FY17						J				
Part		lan FY17		D)#: 0000012		<u> </u>		·	
Section GR	. AMOUNT OF	REQUEST								
Second GR		FY	2017 Budget	Request			FY 2017	Governor's	Recommen	dation
Separate					Total		GR	Federal	Other	Total
PSD	' S	0	0	0	0	PS	1,972,723	92,317	55,346	2,120,386
TRF	ΞE	0	0	0	0	EE	0	0	0	0
Total 0 0 0 0 0 0 Total 1,972,723 92,317 55,346 2,120,386 FTE 0.00 0.00 0.00 0.00 FTE 0.00 0.00 0.00 0.00 Est. Fringe 0 0 0 0 0 0 0 0 0 0 0 0 0 0 0 0 0 0 0	'SD	0	0	0	0	PSD	0	0	0	0
FTE 0.00 0.00 0.00 0.00 0.00 FTE 0.00 0.00 0.00 0.00 0.00 0.00 0.00 0.	īRF	0	0	0	0	TRF	0	0	0	0
Est. Fringe	otal	0	0	0	0	Total	1,972,723	92,317	55,346	2,120,386
Note: Fringes budgeted in House Bill 5 except for certain fringes budgeted directly to MoDOT, Highway Patrol, and Conservation. Other Funds: Other Funds: New Legislation Federal Mandate GR Pick-Up GR Pick-Up App Plan Other: Note: Fringes budgeted in House Bill 5 except for certain fringes budgeted directly to MoDOT, Highway Patrol, and Conservation. New Program Fund Switch Cost to Continue Space Request Other: New Year Space Request Other: New Year Space Request Other:	TE:	0.00	0.00	0.00	0.00	FTE	0.00	0.00	0.00	0.00
Dudgeted directly to MoDOT, Highway Patrol, and Conservation. Other Funds: Other Funds: Other Funds: New Legislation Federal Mandate GR Pick-Up GR Pick-Up Space Request X Pay Plan Other: Dudgeted directly to MoDOT, Highway Patrol, and Conservation. Dudgeted directly to MoDOT, Highway Patrol, and Conservation. Other Funds: New Program Fund Switch Program Expansion Cost to Continue Equipment Replacement Other: Other:	 Est. Fringe	0	0	0	0	Est. Fringe	538,948	25,221	15,121	579,289
Other Funds: Other Funds: Other Funds: New Legislation Federal Mandate Federal Mandate GR Pick-Up GR Pick-Up Space Request X Pay Plan Other: Other Funds: New Program Fund Switch Cost to Continue Space Request Other: Other: I Cost to Continue Equipment Replacement Other:	Vote: Fringes b	udgeted in House B	ill 5 except for	certain fringe	s	Note: Fringe	es budgeted in Ho	ouse Bill 5 exc	ept for certa	in fringes
Program Expansion Cost to Continue GR Pick-Up Space Request Other: Wey Program Expansion Cost to Continue Equipment Replacement Other: Cost to Continue Equipment Replacement Cost to Continue Cost to Cost to Continue Cost to Cost	oudgeted directl	y to MoDOT, Highwa	ay Patrol, and	Conservation	1.	budgeted dir	rectly to MoDOT,	Highway Patr	ol, and Cons	ervation.
New Legislation	Other Funds:					Other Funds	:			
Federal Mandate Program Expansion Cost to Continue GR Pick-Up Space Request Equipment Replacement X Pay Plan Other: B. WHY IS THIS FUNDING NEEDED? PROVIDE AN EXPLANATION FOR ITEMS CHECKED IN #2. INCLUDE THE FEDERAL OR STATE STATUTORY OF THE PROVIDE AN EXPLANATION FOR ITEMS CHECKED IN #2. INCLUDE THE FEDERAL OR STATE STATUTORY OF THE PROVIDE AN EXPLANATION FOR ITEMS CHECKED IN #2. INCLUDE THE FEDERAL OR STATE STATUTORY OF THE PROVIDE AN EXPLANATION FOR ITEMS CHECKED IN #2. INCLUDE THE FEDERAL OR STATE STATUTORY OF THE PROVIDE AN EXPLANATION FOR ITEMS CHECKED IN #2. INCLUDE THE FEDERAL OR STATE STATUTORY OF THE PROVIDE AN EXPLANATION FOR ITEMS CHECKED IN #2. INCLUDE THE FEDERAL OR STATE STATUTORY OF THE PROVIDE AN EXPLANATION FOR ITEMS CHECKED IN #2. INCLUDE THE FEDERAL OR STATE STATUTORY OF THE PROVIDE AN EXPLANATION FOR ITEMS CHECKED IN #2. INCLUDE THE FEDERAL OR STATE STATUTORY OF THE PROVIDE AN EXPLANATION FOR ITEMS CHECKED IN #2. INCLUDE THE FEDERAL OR STATE STATUTORY OF THE PROVIDE AN EXPLANATION FOR ITEMS CHECKED IN #2. INCLUDE THE FEDERAL OR STATE STATUTORY OF THE PROVIDE AN EXPLANATION FOR ITEMS CHECKED IN #2. INCLUDE THE FEDERAL OR STATE STATUTORY OF THE PROVIDE AN EXPLANATION FOR ITEMS CHECKED IN #2. INCLUDE THE FEDERAL OR STATE STATUTORY OF THE PROVIDE AN EXPLANATION FOR ITEMS CHECKED IN #3.	. THIS REQUE	ST CAN BE CATE	ORIZED AS:	1						
GR Pick-Up Space Request Other: Space Request Other: Equipment Replacement Other:		New Legislation				New Program		F	Fund Switch	
X Pay Plan Other: 3. WHY IS THIS FUNDING NEEDED? PROVIDE AN EXPLANATION FOR ITEMS CHECKED IN #2. INCLUDE THE FEDERAL OR STATE STATUTORY (Federal Mandate				Program Expansion	-		Cost to Conti	nue
3. WHY IS THIS FUNDING NEEDED? PROVIDE AN EXPLANATION FOR ITEMS CHECKED IN #2. INCLUDE THE FEDERAL OR STATE STATUTORY (GR Pick-Up				Space Request	_	E	Equipment R	eplacement
	Х	Pay Plan		_		Other:				
CONSTITUTIONAL AUTHORIZATION FOR THIS PROGRAM.	WHY IS THIS	S FUNDING NEEDE	D? PROVID	E AN EXPLAI	NATION FO	R ITEMS CHECKED IN #	2. INCLUDE TH	E FEDERAL (OR STATE S	STATUTORY

RA	NK: 2	2	OF

	Judiciary	Budget Unit: 11095C, 11101C, 11102C, 11103C, 11108C, 14301C,
DI Name: Pay Plan FY17 DI#: 0000012	Judiciary	14401C, 14501C, 15001C, 11120C, 15004C
	DI Name: Pay Plan FY17 DI#: 0000012	2

4. DESCRIBE THE DETAILED ASSUMPTIONS USED TO DERIVE THE SPECIFIC REQUESTED AMOUNT. (How did you determine that the requested number of FTE were appropriate? From what source or standard did you derive the requested levels of funding? Were alternatives such as outsourcing or automation considered? If based on new legislation, does request tie to TAFP fiscal note? If not, explain why. Detail which portions of the request are one-times and how those amounts were calculated.)

The appropriated amount for the Fiscal Year 17 pay plan was based on two percent of the core personal service appropriations.

<u>Organization</u>	Agency Org.	<u>Amount</u>		<u>GR</u>	<u> </u>	<u>-ederal</u>	<u>Other</u>
Supreme Court	1002112		\$	57,195	\$	10,004	
Office of State Courts Administrator	1002116		\$	134,233			
Court Improvement Projects	1002116				\$	47,438	\$ 1,836
Statewide Court Automation	1002116						\$ 32,458
Judicial Education	1002116						\$ 11,637
Western District	1003120		\$	39,831			
Eastern District	1003121		\$	54,240			
Southern District	1003122		\$	24,147			
Circuit Courts	1002130		\$ 1	1,661,874	\$	34,875	\$ 5,279
Commission on Retirement, Rem. & Disc.	1003230		\$	1,203			
Drug Courts	1002140						\$ 4,136
			\$ ^	1,972,723	\$	92,317	\$ 55,346

RANK: _____ OF ____

Judiciary Budget Unit: 11095C, 11101C, 11102C, 11103C, 11108C, 14301C, Judiciary 14401C, 14501C, 15001C, 11120C, 15004C DI Name: Pay Plan FY17 DI#: 0000012 5. BREAK DOWN THE REQUEST BY BUDGET OBJECT CLASS, JOB CLASS, AND FUND SOURCE. IDENTIFY ONE-TIME COSTS. Dept Req **One-Time** GR GR **FED FED** OTHER OTHER TOTAL TOTAL Budget Object Class/Job Class **DOLLARS** FTE **DOLLARS** FTE **DOLLARS** FTE **DOLLARS** FTE **DOLLARS** 0.0 Salaries 0.0 **Total PS** 0 0.0 0 0.0 0 0.0 0 0.0 0 0.0 0 0.0 0 0.0 0 0.0 **Grand Total Gov Rec Gov Rec Gov Rec Gov Rec Gov Rec Gov Rec Gov Rec** Gov Rec **Gov Rec One-Time** GR GR **FED** FED OTHER OTHER TOTAL TOTAL **DOLLARS** Budget Object Class/Job Class **DOLLARS** FTE FTE **DOLLARS** FTE **DOLLARS** FTE **DOLLARS** 0.0 Salaries 1,972,723 92,317 55,346 2,120,386 0.0 1,972,723 **Total PS** 0.0 92,317 0.0 55,346 2,120,386 0.0 2,120,386 0.0 **Grand Total** 1,972,723 0.0 92,317 55,346 0.0 0.0

Budget Unit Decision Item Budget Object Class	FY 2015 ACTUAL DOLLAR	FY 2015 ACTUAL FTE	FY 2016 BUDGET DOLLAR	FY 2016 BUDGET FTE	FY 2017 DEPT REQ DOLLAR	FY 2017 DEPT REQ FTE	FY 2017 GOV REC DOLLAR	FY 2017 GOV REC FTE
JUDICIAL PROCEEDINGS & REVIEW								
Pay Plan - 0000012								
FISCAL OFFICER I	0	0.00	0	0.00	0	0.00	1,617	0.00
ADMINISTRATIVE SECRETARY	0	0.00	0	0.00	0	0.00	1,065	0.00
DEPUTY COMMUNICATIONS COUNSEL	0	0.00	0	0.00	0	0.00	828	0.00
DEPUTY CLERK BAR ENROLLMENT	0	0.00	0	0.00	0	0.00	2,030	0.00
DEPUTY CLERK II	0	0.00	0	0.00	0	0.00	6,544	0.00
COURT CLERK IV	0	0.00	0	0.00	0	0.00	78	0.00
DIRECTOR COURT EN BANC	0	0.00	0	0.00	0	0.00	1,691	0.00
DIRECTOR BAR ENROLLMENT	0	0.00	0	0.00	0	0.00	1,227	0.00
GENERAL SERVICES SUPERV ISOR	0	0.00	0	0.00	0	0.00	1,086	0.00
MAINTENANCE SUPERVISOR	0	0.00	0	0.00	0	0.00	779	0.00
MAINTENANCE WORKER I	0	0.00	0	0.00	0	0.00	2,921	0.00
MICROFILM OPERATOR	0	0.00	0	0.00	0	0.00	292	0.00
CLERK TYPIST I	0	0.00	0	0.00	0	0.00	368	0.00
CLERK TYPIST II	0	0.00	0	0.00	0	0.00	751	0.00
SECRETARY III	0	0.00	0	0.00	0	0.00	1,730	0.00
CLERK	0	0.00	0	0.00	0	0.00	4,476	0.00
KEY ENTRY OPERATOR	0	0.00	0	0.00	0	0.00	564	0.00
RESEARCH ASSISTANT	0	0.00	0	0.00	0	0.00	253	0.00
LAW CLERK	0	0.00	0	0.00	0	0.00	13,746	0.00
COMMUNICATIONS COUNSEL	0	0.00	0	0.00	0	0.00	1,622	0.00
MARSHAL	0	0.00	0	0.00	0	0.00	1,086	0.00
LIBRARIAN	0	0.00	0	0.00	0	0.00	924	0.00
JUDICIAL EXECUTIVE ASSISTANT	0	0.00	0	0.00	0	0.00	7,500	0.00
COMMISSION COUNSEL	0	0.00	0	0.00	0	0.00	1,691	0.00
CHIEF DEPUTY CLERK	0	0.00	0	0.00	0	0.00	1,486	0.00
DIGEST EDITOR	0	0.00	0	0.00	0	0.00	537	0.00
SECRETARY I	0	0.00	0	0.00	0	0.00	738	0.00
DEPUTY MARSHAL	0	0.00	0	0.00	0	0.00	2,625	0.00
COMPUTER INFORMATION TECH	0	0.00	0	0.00	0	0.00	886	0.00
DATA PROCESSING OFFICER	0	0.00	0	0.00	0	0.00	1,280	0.00
INTERPRETIVE RESOURCE SPEC	0	0.00	0	0.00	0	0.00	687	0.00
LIBRARIAN ASSISTANT	0	0.00	0	0.00	0	0.00	542	0.00

JUDICIARY REPORT 10 FY2017 GOVERNOR RECOMMENDATION DECISION ITEM DETAIL FY 2017 FY 2017 **Budget Unit** FY 2015 FY 2015 FY 2016 FY 2017 FY 2017 FY 2016 **Decision Item ACTUAL ACTUAL BUDGET BUDGET DEPT REQ DEPT REQ GOV REC GOV REC Budget Object Class DOLLAR** FTE **DOLLAR** FTE **DOLLAR** FTE DOLLAR FTE JUDICIAL PROCEEDINGS & REVIEW Pay Plan - 0000012 0 ADMINISTRATIVE ASSISTANT 0 0.00 0 0.00 0.00 1,787 0.00 COUNSEL 0 0.00 0 0.00 0 0.00 1,762 0.00 **TOTAL - PS** 0 0.00 0 0.00 0 0.00 67,199 0.00 **GRAND TOTAL** \$0 0.00 \$0 0.00 \$0 0.00 \$67,199 0.00 **GENERAL REVENUE** \$0 0.00 \$0 0.00 \$0 0.00 \$57,195 0.00 FEDERAL FUNDS \$0 0.00 \$0 0.00 \$0 0.00 \$10,004 0.00 OTHER FUNDS \$0 0.00 \$0 0.00 \$0 0.00 \$0 0.00

DECISION ITEM DETAIL

Budget Unit Decision Item Budget Object Class	FY 2015 ACTUAL DOLLAR	FY 2015 ACTUAL FTE	FY 2016 BUDGET DOLLAR	FY 2016 BUDGET FTE	FY 2017 DEPT REQ DOLLAR	FY 2017 DEPT REQ FTE	FY 2017 GOV REC DOLLAR	FY 2017 GOV REC FTE
STATE COURTS ADMINISTRATOR								
Pay Plan - 0000012								
ADMINISTRATOR	0	0.00	0	0.00	0	0.00	2,514	0.00
DEP ST CT ADM AND DIVISION DIR	0	0.00	0	0.00	0	0.00	1,929	0.00
DIVISION DIRECTOR	0	0.00	0	0.00	0	0.00	1,929	0.00
CLERK I	0	0.00	0	0.00	0	0.00	857	0.00
INVENTORY SPECIALIST	0	0.00	0	0.00	0	0.00	886	0.00
CUSTOMER SUPPORT TECH SUPV	0	0.00	0	0.00	0	0.00	1,001	0.00
CUSTOMER SUPPORT TECH	0	0.00	0	0.00	0	0.00	3,975	0.00
INFO SECURITY SUPV	0	0.00	0	0.00	0	0.00	1,178	0.00
INFO SECURITY SPECIALIST	0	0.00	0	0.00	0	0.00	921	0.00
SERVER ADMINISTRATION SUPV	0	0.00	0	0.00	0	0.00	1,253	0.00
SYSTEM ADMINISTRATOR	0	0.00	0	0.00	0	0.00	1,042	0.00
SR SYSTEM ADMINISTRATOR	0	0.00	0	0.00	0	0.00	3,325	0.00
SR COMPUTER SUPPORT ENGINEER	0	0.00	0	0.00	0	0.00	4,760	0.00
SR COMPUTER SUPPORT TECH	0	0.00	0	0.00	0	0.00	2,889	0.00
NETWORK SUPV	0	0.00	0	0.00	0	0.00	1,253	0.00
NETWORK ADMINISTRATOR	0	0.00	0	0.00	0	0.00	1,064	0.00
PROGRAMMER SUPV	0	0.00	0	0.00	0	0.00	2,642	0.00
PROGRAMMER	0	0.00	0	0.00	0	0.00	2,679	0.00
SR PROGRAMMER	0	0.00	0	0.00	0	0.00	4,051	0.00
PRINCIPAL PROGRAMMER	0	0.00	0	0.00	0	0.00	1,155	0.00
APPLICATION SUPV	0	0.00	0	0.00	0	0.00	1,130	0.00
SOFTWARE ENGINEER	0	0.00	0	0.00	0	0.00	854	0.00
SR SOFTWARE ENGINEER	0	0.00	0	0.00	0	0.00	2,084	0.00
APPLICATION SUPPORT TECH	0	0.00	0	0.00	0	0.00	738	0.00
SR APPLICATION SUPPORT TECH	0	0.00	0	0.00	0	0.00	1,877	0.00
SR QUALITY ASSUR SPECIALIST	0	0.00	0	0.00	0	0.00	939	0.00
DATA SYSTEMS SUPV	0	0.00	0	0.00	0	0.00	1,392	0.00
DATABASE SPECIALIST	0	0.00	0	0.00	0	0.00	921	0.00
SR DATABASE ADMINISTRATOR	0	0.00	0	0.00	0	0.00	1,155	0.00
APP AND SUPT DEV MGR	0	0.00	0	0.00	0	0.00	1,551	0.00
DESKTOP & DEVICE SPT MGR	0	0.00	0	0.00	0	0.00	1,519	0.00
INTEGRATED SVCS MGR	0	0.00	0	0.00	0	0.00	1,455	0.00

1/20/16 18:13

Page 19 of 94 im_didetail

DECISION ITEM DETAIL

Budget Unit	FY 2015	FY 2015	FY 2016	FY 2016	FY 2017	FY 2017	FY 2017	FY 2017
Decision Item	ACTUAL	ACTUAL	BUDGET	BUDGET	DEPT REQ	DEPT REQ	GOV REC	GOV REC
Budget Object Class	DOLLAR	FTE	DOLLAR	FTE	DOLLAR	FTE	DOLLAR	FTE
STATE COURTS ADMINISTRATOR								
Pay Plan - 0000012								
SERVER ADMIN MGR	0	0.00	0	0.00	0	0.00	1,551	0.00
ADMINISTRATIVE SUPPORT I	0	0.00	0	0.00	0	0.00	664	0.00
ADMINISTRATIVE SPECIALIST I	0	0.00	0	0.00	0	0.00	5,290	0.00
ADMINISTRATIVE SPECIALIST II	0	0.00	0	0.00	0	0.00	2,205	0.00
ADMINISTRATIVE SPECIALIST III	0	0.00	0	0.00	0	0.00	921	0.00
BUDGET MANAGEMENT ANALYST I	0	0.00	0	0.00	0	0.00	808	0.00
CONTRACTS MGMT ANALYST I	0	0.00	0	0.00	0	0.00	823	0.00
COURT SERVICES MGMT ANALYST I	0	0.00	0	0.00	0	0.00	6,508	0.00
FACILITIES MGMT ANALYST I	0	0.00	0	0.00	0	0.00	1,476	0.00
FISCAL MANAGEMENT ANALYST I	0	0.00	0	0.00	0	0.00	823	0.00
HR MGMT ANALYST I	0	0.00	0	0.00	0	0.00	792	0.00
JUDGE TRANSFER MGMT ANALYST I	0	0.00	0	0.00	0	0.00	808	0.00
PUBLICATIONS MGMT ANALYST I	0	0.00	0	0.00	0	0.00	808	0.00
RESEARCH MANAGEMENT ANALYST I	0	0.00	0	0.00	0	0.00	1,740	0.00
COURT SERVICES MGMT ANALYST II	0	0.00	0	0.00	0	0.00	4,892	0.00
EDUCATION MGMT ANALYST II	0	0.00	0	0.00	0	0.00	854	0.00
FISCAL MANAGEMENT ANALYST II	0	0.00	0	0.00	0	0.00	903	0.00
PUBLICATIONS MGMT ANALYST II	0	0.00	0	0.00	0	0.00	854	0.00
RESEARCH MANAGEMENT ANALYST II	0	0.00	0	0.00	0	0.00	1,439	0.00
BUDG PRINCIPLE MGMT ANALYST I	0	0.00	0	0.00	0	0.00	1,042	0.00
CONTRACTS PRIN MGMT ANALYST I	0	0.00	0	0.00	0	0.00	939	0.00
CT SVCS PRIN MGMT ANALYST I	0	0.00	0	0.00	0	0.00	2,903	0.00
HR PRINCIPLE MGMT ANALYST I	0	0.00	0	0.00	0	0.00	939	0.00
PROJECTS PRIN MGMT ANALYST I	0	0.00	0	0.00	0	0.00	1,130	0.00
RESEARCH PRIN MGMT ANALYST I	0	0.00	0	0.00	0	0.00	1,001	0.00
PROJECTS PRIN MGMT ANALYST II	0	0.00	0	0.00	0	0.00	1,178	0.00
COURT SERVICES SUPERVISOR I	0	0.00	0	0.00	0	0.00	3,325	0.00
HUMAN RESOURCES SUPERVISOR I	0	0.00	0	0.00	0	0.00	1,108	0.00
PUBLICATIONS UNIT SUPERVISOR I	0	0.00	0	0.00	0	0.00	1,108	0.00
PRE-TRIAL/PROB SVC SUPV I	0	0.00	0	0.00	0	0.00	1,064	0.00
RESEARCH SUPERVISOR I	0	0.00	0	0.00	0	0.00	1,178	0.00
COURT SERVICES SUPERVISOR II	0	0.00	0	0.00	0	0.00	1,202	0.00

1/20/16 18:13

Page 20 of 94 im_didetail

GOBIOLATTI TIEL GITT TO LIZOTA GI	<u> </u>	· · · · · · · · · · · · · · · · · · ·	D 7111011					
Budget Unit	FY 2015	FY 2015	FY 2016	FY 2016	FY 2017	FY 2017	FY 2017	FY 2017
Decision Item	ACTUAL	ACTUAL	BUDGET	BUDGET	DEPT REQ	DEPT REQ	GOV REC	GOV REC
Budget Object Class	DOLLAR	FTE	DOLLAR	FTE	DOLLAR	FTE	DOLLAR	FTE
STATE COURTS ADMINISTRATOR								
Pay Plan - 0000012								
GRANTS SUPERVISOR II	0	0.00	0	0.00	0	0.00	1,202	0.00
RESEARCH SUPERVISOR II	0	0.00	0	0.00	0	0.00	1,253	0.00
TRANSCRIPTION SUPERVISOR II	0	0.00	0	0.00	0	0.00	1,155	0.00
BUDGET PROGRAM MANAGER	0	0.00	0	0.00	0	0.00	1,486	0.00
COURT SERVICES PROGRAM MANAGEF	0	0.00	0	0.00	0	0.00	2,848	0.00
FISCAL & GENERAL SERVICES MGR	0	0.00	0	0.00	0	0.00	1,422	0.00
GRANTS & PROJECTS MGR	0	0.00	0	0.00	0	0.00	1,422	0.00
HUMAN RESOURCES MANAGER	0	0.00	0	0.00	0	0.00	1,486	0.00
RESEARCH PROGRAM MANAGER	0	0.00	0	0.00	0	0.00	1,519	0.00
TRANSCRIPTION TECHNICIAN	0	0.00	0	0.00	0	0.00	631	0.00
ACCOUNTING SPECIALIST I	0	0.00	0	0.00	0	0.00	779	0.00
ACCOUNTANT II	0	0.00	0	0.00	0	0.00	1,733	0.00
ACCOUNTANT III	0	0.00	0	0.00	0	0.00	3,086	0.00
ACCOUNTING SUPERVISOR I	0	0.00	0	0.00	0	0.00	2,241	0.00
LEGAL COUNSEL	0	0.00	0	0.00	0	0.00	1,621	0.00
ASSOCIATE LEGAL COUNSEL	0	0.00	0	0.00	0	0.00	1,155	0.00
TOTAL - PS	0	0.00	0	0.00	0	0.00	134,233	0.00
GRAND TOTAL	\$0	0.00	\$0	0.00	\$0	0.00	\$134,233	0.00
GENERAL REVENUE	\$0	0.00	\$0	0.00	\$0	0.00	\$134,233	0.00
FEDERAL FUNDS	\$0	0.00	\$0	0.00	\$0	0.00	\$0	0.00
OTHER FUNDS	\$0	0.00	\$0	0.00	\$0	0.00	\$0	0.00

Budget Unit	FY 2015	FY 2015	FY 2016	FY 2016	FY 2017	FY 2017	FY 2017	FY 2017
Decision Item	ACTUAL	ACTUAL	BUDGET	BUDGET	DEPT REQ	DEPT REQ	GOV REC	GOV REC
Budget Object Class	DOLLAR	FTE	DOLLAR	FTE	DOLLAR	FTE	DOLLAR	FTE
COURT IMPROVEMENT PROJECTS								
Pay Plan - 0000012								
CUSTOMER SUPPORT TECH	C	0.00	0	0.00	0	0.00	1,255	0.00
SR CUSTOMER SUPPORT TECH	C	0.00	0	0.00	0	0.00	1,200	0.00
PRINCIPAL CUSTOMER SUPPORT TCH	C	0.00	0	0.00	0	0.00	983	0.00
INFO TECHNOLOGY SUPPORT TECH	C	0.00	0	0.00	0	0.00	824	0.00
SERVER ADMINISTRATION SUPV	C	0.00	0	0.00	0	0.00	1,342	0.00
SYSTEM ADMINISTRATOR	C	0.00	0	0.00	0	0.00	1,136	0.00
SR SYSTEM ADMINISTRATOR	C	0.00	0	0.00	0	0.00	2,446	0.00
SR COMPUTER SUPPORT ENGINEER	C	0.00	0	0.00	0	0.00	983	0.00
SR COMPUTER SUPPORT TECH	C	0.00	0	0.00	0	0.00	1,179	0.00
NETWORK ADMINISTRATOR	C	0.00	0	0.00	0	0.00	1,156	0.00
SR PROGRAMMER	C	0.00	0	0.00	0	0.00	2,271	0.00
SENIOR WEB DEVELOPER	C	0.00	0	0.00	0	0.00	1,077	0.00
SR DATABASE ADMINISTRATOR	C	0.00	0	0.00	0	0.00	1,759	0.00
ADMINISTRATIVE SPECIALIST I	C	0.00	0	0.00	0	0.00	1,355	0.00
COURT SERVICES MGMT ANALYST I	C	0.00	0	0.00	0	0.00	6,746	0.00
COURT SERVICES MGMT ANALYST II	C	0.00	0	0.00	0	0.00	8,779	0.00
EDUCATION MGMT ANALYST II	C	0.00	0	0.00	0	0.00	3,808	0.00
RESEARCH MANAGEMENT ANALYST II	C	0.00	0	0.00	0	0.00	1,017	0.00
CT SVCS PRIN MGMT ANALYST I	C	0.00	0	0.00	0	0.00	3,215	0.00
RESEARCH PRIN MGMT ANALYST I	C	0.00	0	0.00	0	0.00	1,136	0.00
PROJECTS PRIN MGMT ANALYST II	C	0.00	0	0.00	0	0.00	1,293	0.00
FISCAL SUPERVISOR I	C	0.00	0	0.00	0	0.00	1,159	0.00
COURT SERVICES SUPERVISOR II	C	0.00	0	0.00	0	0.00	2,478	0.00
ACCOUNTING SPECIALIST I	C	0.00	0	0.00	0	0.00	677	0.00
TOTAL - PS	C	0.00	0	0.00	0	0.00	49,274	0.00
GRAND TOTAL	\$0	0.00	\$0	0.00	\$0	0.00	\$49,274	0.00
GENERAL REVENUE	\$0	0.00	\$0	0.00	\$0	0.00	\$0	0.00
FEDERAL FUNDS	\$0	0.00	\$0	0.00	\$0	0.00	\$47,438	0.00
OTHER FUNDS	\$0	0.00	\$0	0.00	\$0	0.00	\$1,836	0.00

Budget Unit	FY 2015	FY 2015	FY 2016	FY 2016	FY 2017	FY 2017	FY 2017	FY 2017
Decision Item	ACTUAL	ACTUAL	BUDGET	BUDGET	DEPT REQ	DEPT REQ	GOV REC	GOV REC
Budget Object Class	DOLLAR	FTE	DOLLAR	FTE	DOLLAR	FTE	DOLLAR	FTE
STATEWIDE COURT AUTOMATION								
Pay Plan - 0000012								
DIVISION DIRECTOR	C	0.00	0	0.00	0	0.00	1,929	0.00
SR CUSTOMER SUPPORT TECH	C	0.00	0	0.00	0	0.00	751	0.00
SR SYSTEM ADMINISTRATOR	C	0.00	0	0.00	0	0.00	1,108	0.00
COMPUTER SUPPORT TECH SUPV	C	0.00	0	0.00	0	0.00	2,087	0.00
SR COMPUTER SUPPORT ENGINEER	C	0.00	0	0.00	0	0.00	1,064	0.00
PROGRAMMER SUPV	C	0.00	0	0.00	0	0.00	2,588	0.00
PROGRAMMER	C	0.00	0	0.00	0	0.00	921	0.00
SR PROGRAMMER	C	0.00	0	0.00	0	0.00	3,126	0.00
APPLICATION SUPV	C	0.00	0	0.00	0	0.00	2,356	0.00
SOFTWARE ENGINEER	C	0.00	0	0.00	0	0.00	939	0.00
SR SOFTWARE ENGINEER	C	0.00	0	0.00	0	0.00	1,042	0.00
APP AND SUPT DEV MGR	C	0.00	0	0.00	0	0.00	1,551	0.00
DB AND APP SYS MGR	C	0.00	0	0.00	0	0.00	1,551	0.00
ADMINISTRATIVE SPECIALIST I	C	0.00	0	0.00	0	0.00	653	0.00
ADMINISTRATIVE SPECIALIST II	C	0.00	0	0.00	0	0.00	792	0.00
COURT SERVICES MGMT ANALYST I	C	0.00	0	0.00	0	0.00	823	0.00
COURT SERVICES MGMT ANALYST II	C	0.00	0	0.00	0	0.00	854	0.00
CT SVCS PRIN MGMT ANALYST I	C	0.00	0	0.00	0	0.00	1,042	0.00
COURT SERVICES SUPERVISOR I	C	0.00	0	0.00	0	0.00	1,108	0.00
COURT SERVICES PROGRAM MANAGEF	C	0.00	0	0.00	0	0.00	1,424	0.00
TEMPORARY HELP	C	0.00	0	0.00	0	0.00	4,749	0.00
TOTAL - PS	0	0.00	0	0.00	0	0.00	32,458	0.00
GRAND TOTAL	\$0	0.00	\$0	0.00	\$0	0.00	\$32,458	0.00
GENERAL REVENUE	\$0	0.00	\$0	0.00	\$0	0.00	\$0	0.00
FEDERAL FUNDS	\$0	0.00	\$0	0.00	\$0	0.00	\$0	0.00
OTHER FUNDS	\$0	0.00	\$0	0.00	\$0	0.00	\$32,458	0.00

Budget Unit	FY 2015	FY 2015	FY 2016	FY 2016	FY 2017	FY 2017	FY 2017	FY 2017
Decision Item	ACTUAL	ACTUAL	BUDGET	BUDGET	DEPT REQ	DEPT REQ	GOV REC	GOV REC
Budget Object Class	DOLLAR	FTE	DOLLAR	FTE	DOLLAR	FTE	DOLLAR	FTE
JUDICIAL BR TRNG & EDUCATION								
Pay Plan - 0000012								
ADMINISTRATIVE SPECIALIST I	0	0.00	0	0.00	0	0.00	751	0.00
EDUCATION MGMT ANALYST II	0	0.00	0	0.00	0	0.00	4,816	0.00
ED PRINCIPLE MGMT ANALYST I	0	0.00	0	0.00	0	0.00	1,042	0.00
EDUCATION SUPERVISOR I	0	0.00	0	0.00	0	0.00	1,280	0.00
EDUCATION SUPERVISOR II	0	0.00	0	0.00	0	0.00	1,392	0.00
EDUCATION PROGRAM MANAGER	0	0.00	0	0.00	0	0.00	1,577	0.00
AUDIO VISUAL SUPPORT TECH	0	0.00	0	0.00	0	0.00	779	0.00
TOTAL - PS	0	0.00	0	0.00	0	0.00	11,637	0.00
GRAND TOTAL	\$0	0.00	\$0	0.00	\$0	0.00	\$11,637	0.00
GENERAL REVENUE	\$0	0.00	\$0	0.00	\$0	0.00	\$0	0.00
FEDERAL FUNDS	\$0	0.00	\$0	0.00	\$0	0.00	\$0	0.00
OTHER FUNDS	\$0	0.00	\$0	0.00	\$0	0.00	\$11,637	0.00

Budget Unit	FY 2015	FY 2015	FY 2016	FY 2016	FY 2017	FY 2017	FY 2017	FY 2017
Decision Item	ACTUAL	ACTUAL	BUDGET	BUDGET	DEPT REQ	DEPT REQ	GOV REC	GOV REC
Budget Object Class	DOLLAR	FTE	DOLLAR	FTE	DOLLAR	FTE	DOLLAR	FTE
COURT OF APPEALS-WESTERN DIST								
Pay Plan - 0000012								
JUDICIAL ADMINISTRATIVE AST	0	0.00	0	0.00	0	0.00	4,773	0.00
LAW CLERKS	0	0.00	0	0.00	0	0.00	21,552	0.00
CLERK	0	0.00	0	0.00	0	0.00	1,767	0.00
DEPUTY CLERK	0	0.00	0	0.00	0	0.00	4,344	0.00
MARSHAL	0	0.00	0	0.00	0	0.00	839	0.00
LIBRARIAN II	0	0.00	0	0.00	0	0.00	1,130	0.00
DEPUTY MARSHAL II	0	0.00	0	0.00	0	0.00	779	0.00
STAFF COUNSEL	0	0.00	0	0.00	0	0.00	1,455	0.00
TEMPORARY CLERK	0	0.00	0	0.00	0	0.00	15	0.00
BUILDING MANAGER	0	0.00	0	0.00	0	0.00	1,108	0.00
FISCAL OFFICER II	0	0.00	0	0.00	0	0.00	983	0.00
COMPUTER INFO TECH SPEC	0	0.00	0	0.00	0	0.00	1,086	0.00
TOTAL - PS	0	0.00	0	0.00	0	0.00	39,831	0.00
GRAND TOTAL	\$0	0.00	\$0	0.00	\$0	0.00	\$39,831	0.00
GENERAL REVENUE	\$0	0.00	\$0	0.00	\$0	0.00	\$39,831	0.00
FEDERAL FUNDS	\$0	0.00	\$0	0.00	\$0	0.00	\$0	0.00
OTHER FUNDS	\$0	0.00	\$0	0.00	\$0	0.00	\$0	0.00

Budget Unit	FY 2015	FY 2015	FY 2016	FY 2016	FY 2017	FY 2017	FY 2017	FY 2017
Decision Item	ACTUAL	ACTUAL	BUDGET	BUDGET	DEPT REQ	DEPT REQ	GOV REC	GOV REC
Budget Object Class	DOLLAR	FTE	DOLLAR	FTE	DOLLAR	FTE	DOLLAR	FTE
COURT OF APPEALS-EASTERN DIST								
Pay Plan - 0000012								
JUDICIAL ADMINISTRATIVE AST	0	0.00	0	0.00	0	0.00	11,087	0.00
COURT ADMINISTRATOR - AP	0	0.00	0	0.00	0	0.00	1,767	0.00
LAW CLERKS	0	0.00	0	0.00	0	0.00	26,655	0.00
CLERK	0	0.00	0	0.00	0	0.00	1,551	0.00
RESEARCH ATTORNEY	0	0.00	0	0.00	0	0.00	1,085	0.00
DEPUTY CLERK	0	0.00	0	0.00	0	0.00	3,647	0.00
MARSHAL	0	0.00	0	0.00	0	0.00	807	0.00
DEPUTY MARSHAL II	0	0.00	0	0.00	0	0.00	1,044	0.00
SETTLEMENT SECRETARY	0	0.00	0	0.00	0	0.00	750	0.00
LIBRARIAN ASSISTANT	0	0.00	0	0.00	0	0.00	98	0.00
CHIEF DEPUTY CLERK II	0	0.00	0	0.00	0	0.00	939	0.00
FISCAL OFFICER II	0	0.00	0	0.00	0	0.00	982	0.00
ADMINISTRATIVE ASSISTANT	0	0.00	0	0.00	0	0.00	793	0.00
LIBRARIAN III	0	0.00	0	0.00	0	0.00	1,178	0.00
DATA PROCESSING COORD	0	0.00	0	0.00	0	0.00	793	0.00
COMPUTER INFO TECH SPEC	0	0.00	0	0.00	0	0.00	1,064	0.00
TOTAL - PS	0	0.00	0	0.00	0	0.00	54,240	0.00
GRAND TOTAL	\$0	0.00	\$0	0.00	\$0	0.00	\$54,240	0.00
GENERAL REVENUE	\$0	0.00	\$0	0.00	\$0	0.00	\$54,240	0.00
FEDERAL FUNDS	\$0	0.00	\$0	0.00	\$0	0.00	\$0	0.00
OTHER FUNDS	\$0	0.00	\$0	0.00	\$0	0.00	\$0	0.00

Budget Unit	FY 2015	FY 2015	FY 2016	FY 2016	FY 2017	FY 2017	FY 2017	FY 2017
Decision Item	ACTUAL	ACTUAL	BUDGET	BUDGET	DEPT REQ	DEPT REQ	GOV REC	GOV REC
Budget Object Class	DOLLAR	FTE	DOLLAR	FTE	DOLLAR	FTE	DOLLAR	FTE
COURT OF APPEALS-SOUTHERN DIS								
Pay Plan - 0000012								
JUDICIAL ADMINISTRATIVE AST	0	0.00	0	0.00	0	0.00	5,559	0.00
LAW CLERKS	0	0.00	0	0.00	0	0.00	9,220	0.00
CLERK	0	0.00	0	0.00	0	0.00	1,767	0.00
RESEARCH ATTORNEY	0	0.00	0	0.00	0	0.00	1,178	0.00
DEPUTY CLERK	0	0.00	0	0.00	0	0.00	724	0.00
MARSHAL	0	0.00	0	0.00	0	0.00	451	0.00
STAFF COUNSEL	0	0.00	0	0.00	0	0.00	1,455	0.00
CHIEF DEPUTY CLERK I	0	0.00	0	0.00	0	0.00	870	0.00
FISCAL OFFICER II	0	0.00	0	0.00	0	0.00	983	0.00
LIBRARIAN I	0	0.00	0	0.00	0	0.00	854	0.00
COMPUTER INFO TECH SPEC	0	0.00	0	0.00	0	0.00	1,086	0.00
TOTAL - PS	0	0.00	0	0.00	0	0.00	24,147	0.00
GRAND TOTAL	\$0	0.00	\$0	0.00	\$0	0.00	\$24,147	0.00
GENERAL REVENUE	\$0	0.00	\$0	0.00	\$0	0.00	\$24,147	0.00
FEDERAL FUNDS	\$0	0.00	\$0	0.00	\$0	0.00	\$0	0.00
OTHER FUNDS	\$0	0.00	\$0	0.00	\$0	0.00	\$0	0.00

DECISION ITEM DETAIL

Budget Unit Decision Item Budget Object Class	FY 2015 ACTUAL DOLLAR	FY 2015 ACTUAL FTE	FY 2016 BUDGET DOLLAR	FY 2016 BUDGET FTE	FY 2017 DEPT REQ DOLLAR	FY 2017 DEPT REQ FTE	FY 2017 GOV REC DOLLAR	FY 2017 GOV REC FTE
CIRCUIT PERSONNEL								
Pay Plan - 0000012								
COURT REPORTER	0	0.00	0	0.00	0	0.00	163,529	0.00
JUVENILE OFFICER	0	0.00	0	0.00	0	0.00	9,620	0.00
FAMILY COURT ADMINISTRATOR	0	0.00	0	0.00	0	0.00	5,126	0.00
MARSHAL	0	0.00	0	0.00	0	0.00	4,186	0.00
CIRCUIT CLERK	0	0.00	0	0.00	0	0.00	137,568	0.00
HR MGMT ANALYST I	0	0.00	0	0.00	0	0.00	808	0.00
COURT SERVICES PROGRAM MANAGEF	0	0.00	0	0.00	0	0.00	1,424	0.00
TRANSCRIPTION TECHNICIAN	0	0.00	0	0.00	0	0.00	1,423	0.00
ACCOUNTANT II	0	0.00	0	0.00	0	0.00	963	0.00
ACCOUNTANT III	0	0.00	0	0.00	0	0.00	2,064	0.00
SENIOR JUDGE	0	0.00	0	0.00	0	0.00	3,346	0.00
TEMPORARY REP	0	0.00	0	0.00	0	0.00	7,213	0.00
TEMPORARY HELP	0	0.00	0	0.00	0	0.00	9,463	0.00
COURT ADMINISTRATOR	0	0.00	0	0.00	0	0.00	2,024	0.00
TREATMENT COURT ADMINSTR II	0	0.00	0	0.00	0	0.00	17,137	0.00
UNIT MANAGER I	0	0.00	0	0.00	0	0.00	13,423	0.00
UNIT MANAGER II	0	0.00	0	0.00	0	0.00	13,334	0.00
UNIT MANAGER III	0	0.00	0	0.00	0	0.00	3,410	0.00
COURT PROGRAM SPECIALIST I	0	0.00	0	0.00	0	0.00	4,613	0.00
COURT PROGRAM SPECIALIST II	0	0.00	0	0.00	0	0.00	5,987	0.00
COURT PROGRAM SPECIALIST III	0	0.00	0	0.00	0	0.00	1,557	0.00
COURT PROGRAM SPECIALIST IV	0	0.00	0	0.00	0	0.00	1,840	0.00
COMPUTER INFO TECH SUPV II	0	0.00	0	0.00	0	0.00	1,130	0.00
COMPUTER INFO TECH SUPV I	0	0.00	0	0.00	0	0.00	1,945	0.00
COMPUTER INFO TECH SPEC I	0	0.00	0	0.00	0	0.00	963	0.00
COMPUTER INFO TECH III	0	0.00	0	0.00	0	0.00	1,887	0.00
COMPUTER INFO TECH II	0	0.00	0	0.00	0	0.00	2,488	0.00
COMPUTER INFO TECH I	0	0.00	0	0.00	0	0.00	1,462	0.00
COMPUTER OPERATOR	0	0.00	0	0.00	0	0.00	1,228	0.00
LEGAL COUNSEL	0	0.00	0	0.00	0	0.00	6,620	0.00
COURT CLERK II	0	0.00	0	0.00	0	0.00	517,473	0.00
COURT CLERK III	0	0.00	0	0.00	0	0.00	256,299	0.00

1/20/16 18:13

Page 66 of 94 im_didetail

JUDICIANT NEFONT TO 1 12017	DICIARY REPORT 10 FY2017 GOVERNOR RECOMMENDATION						ECISION III	
Budget Unit	FY 2015	FY 2015	FY 2016	FY 2016	FY 2017	FY 2017	FY 2017	FY 2017
Decision Item	ACTUAL	ACTUAL	BUDGET	BUDGET	DEPT REQ	DEPT REQ	GOV REC	GOV REC
Budget Object Class	DOLLAR	FTE	DOLLAR	FTE	DOLLAR	FTE	DOLLAR	FTE
CIRCUIT PERSONNEL								
Pay Plan - 0000012								
COURT CLERK IV	0	0.00	0	0.00	0	0.00	71,151	0.00
COURT CLERK V	0	0.00	0	0.00	0	0.00	48,746	0.00
ACCOUNTING MANAGER	0	0.00	0	0.00	0	0.00	2,383	0.00
ACCOUNTING SPECIALIST	0	0.00	0	0.00	0	0.00	886	0.00
ASSISTANT ACCOUNTING MANAGER	0	0.00	0	0.00	0	0.00	1,548	0.00
SECRETARY II	0	0.00	0	0.00	0	0.00	2,230	0.00
SECRETARY III	0	0.00	0	0.00	0	0.00	3,623	0.00
SECRETARY TO PRESIDING JUDGE	0	0.00	0	0.00	0	0.00	31,005	0.00
JUVENILE OFFICER I	0	0.00	0	0.00	0	0.00	8,026	0.00
JUVENILE OFFICER II	0	0.00	0	0.00	0	0.00	118,481	0.00
JUVENILE OFFICER III	0	0.00	0	0.00	0	0.00	33,839	0.00
JUVENILE OFFICER IV	0	0.00	0	0.00	0	0.00	28,223	0.00
JUVENILE OFFICER V	0	0.00	0	0.00	0	0.00	12,589	0.00
JUVENILE OFFICER VI	0	0.00	0	0.00	0	0.00	2,482	0.00
LEGAL COUNSEL	0	0.00	0	0.00	0	0.00	6,536	0.00
SECRETARY I	0	0.00	0	0.00	0	0.00	22,445	0.00
SECRETARY II	0	0.00	0	0.00	0	0.00	17,714	0.00
COURT PROGRAM SPECIALIST I	0	0.00	0	0.00	0	0.00	608	0.00
COURT PROGRAM SPECIALIST II	0	0.00	0	0.00	0	0.00	1,923	0.00
FOOD SERVICE WORKER I	0	0.00	0	0.00	0	0.00	1,437	0.00
FOOD SERVICE WORKER II	0	0.00	0	0.00	0	0.00	3,071	0.00
DETENTION AIDE I	0	0.00	0	0.00	0	0.00	35,108	0.00
DETENTION AIDE II	0	0.00	0	0.00	0	0.00	25,065	0.00
DETENTION JUVENILE OFFICER I	0	0.00	0	0.00	0	0.00	1,991	0.00
DETENTION JUVENILE OFFICER II	0	0.00	0	0.00	0	0.00	7,948	0.00
DETENTION JUVENILE OFFICERIII	0	0.00	0		0	0.00	738	0.00
DETENTION JUVENILE OFFICER IV	0		0		0	0.00	4,465	0.00
MAINTENANCE WORKER	0		0		0	0.00	2,393	0.00
JUV/FAMILY COURT SUPPORT WKR	0		0		0	0.00	2,224	0.00

JUDICIARY REPORT 10 FY2017 G	OVERNOR	RECOMMEN	DATION			[DECISION ITI	EM DETAIL
Budget Unit	FY 2015	FY 2015	FY 2016	FY 2016	FY 2017	FY 2017	FY 2017	FY 2017
Decision Item	ACTUAL	ACTUAL	BUDGET	BUDGET	DEPT REQ	DEPT REQ	GOV REC	GOV REC
Budget Object Class	DOLLAR	FTE	DOLLAR	FTE	DOLLAR	FTE	DOLLAR	FTE
CIRCUIT PERSONNEL								
Pay Plan - 0000012								
JUVENILE/FAMILY COURT AIDE	0	0.00	0	0.00	0	0.00	1,597	0.00
TOTAL - PS	0	0.00	0	0.00	0	0.00	1,702,028	0.00
GRAND TOTAL	\$0	0.00	\$0	0.00	\$0	0.00	\$1,702,028	0.00
GENERAL REVENUE	\$0	0.00	\$0	0.00	\$0	0.00	\$1,661,874	0.00
FEDERAL FUNDS	\$0	0.00	\$0	0.00	\$0	0.00	\$34,875	0.00
OTHER FUNDS	\$0	0.00	\$0	0.00	\$0	0.00	\$5,279	0.00

DECISION ITEM DETAIL

JUDICIARY REPORT 10 FY2017 GOVERNOR RECOMMENDATION Budget Unit FY 2015 FY 2015 FY 2016 FY 2016 FY 2017

Budget Unit	FY 2015	FY 2015	FY 2016	FY 2016	FY 2017	FY 2017	FY 2017	FY 2017
Decision Item	ACTUAL	ACTUAL	BUDGET	BUDGET	DEPT REQ	DEPT REQ	GOV REC	GOV REC
Budget Object Class	DOLLAR	FTE	DOLLAR	FTE	DOLLAR	FTE	DOLLAR	FTE
COMM ON RETIR. DISCPL & REMOV								
Pay Plan - 0000012								
ADMINISTRATIVE SECRETARY	0	0.00	0	0.00	0	0.00	908	0.00
INVESTIGATOR	0	0.00	0	0.00	0	0.00	295	0.00
TOTAL - PS	0	0.00	0	0.00	0	0.00	1,203	0.00
GRAND TOTAL	\$0	0.00	\$0	0.00	\$0	0.00	\$1,203	0.00
GENERAL REVENUE	\$0	0.00	\$0	0.00	\$0	0.00	\$1,203	0.00
FEDERAL FUNDS	\$0	0.00	\$0	0.00	\$0	0.00	\$0	0.00
OTHER FUNDS	\$0	0.00	\$0	0.00	\$0	0.00	\$0	0.00

JUDICIARY REPORT 10 FY2017 GOVERNOR RECOMMENDATION DECISION ITEM DETAIL Budget Unit FY 2015 FY 2015 FY 2017 FY 2017 FY 2017 FY 2016 FY 2016 FY 2017 **Decision Item ACTUAL ACTUAL BUDGET BUDGET GOV REC GOV REC DEPT REQ DEPT REQ Budget Object Class DOLLAR** FTE **DOLLAR** FTE **DOLLAR** FTE DOLLAR FTE **DRUG COURTS** Pay Plan - 0000012 FISCAL MANAGEMENT ANALYST I 0 0.00 0 0.00 0 0.00 934 0.00 RESEARCH MANAGEMENT ANALYST I 0 0.00 0 0.00 0 0.00 997 0.00 COURT SERVICES MGMT ANALYST II 0 0.00 0 0.00 0 0.00 958 0.00 COURT SERVICES SUPERVISOR II 0 0.00 0 0.00 0 0.00 1,247 0.00 **TOTAL - PS** 0 0.00 0 0.00 0 0.00 4,136 0.00 **GRAND TOTAL** \$0 0.00 \$0 0.00 \$0 0.00 \$4,136 0.00 **GENERAL REVENUE** \$0 0.00 \$0 0.00 \$0 0.00 \$0 0.00 **FEDERAL FUNDS** \$0 0.00 \$0 0.00 \$0 0.00 \$0 0.00

\$0

0.00

\$0

0.00

\$4,136

0.00

OTHER FUNDS

\$0

0.00

					RANK: _	2	OF				
Judiciary						Budget U	nit: 11107C, 1111	5C			
Judiciary							-				
DI Name: Pay	Plan FY17 Tra	nsfer)#: 0000012						
1. AMOUNT O	F REQUEST										
		FY	2017 Budget	Request			FY 2017	Governor's	Recommenda	ation	
	GR		Federal	Other	Total		GR	Federal	Other	Total	
PS		0	0	0	0	PS	19,803	0	0	19,803	
E		0	0	0	0	EE	0	0	0	0	
PSD		0	0	0	0	PSD	0	0	0	0	
ΓRF		0	0	0	0	TRF	0	0	0	0	
Γotal		0	0	0	0	Total	19,803	0	0	19,803	
TE		0.00	0.00	0.00	0.00	FTE	0.00	0.00	0.00	0.00	
st. Fringe		0	0	0	0	Est. Fring	e 5,410	0	0	5,410	
	budgeted in Ho	use B	ill 5 except for	certain fringe	es		ges budgeted in H	ouse Bill 5 exc	ept for certain	fringes	
oudgeted direct	tly to MoDOT, F	Highwa	ay Patrol, and	Conservation	ı.	budgeted (directly to MoDOT,	Highway Patro	ol, and Conse	rvation.	
Other Funds:						Other Fun	ds:			_	
2. THIS REQUI	EST CAN BE C	ATEC	ORIZED AS:								
	New Legislat	ion			1	New Program		F	Fund Switch		
	Federal Man	date		_	F	Program Expansion			Cost to Continu	ue	
	GR Pick-Up			_		Space Request		E	Equipment Re	placement	
Х	_Pay Plan			_	(Other:					
3. WHY IS THI						R ITEMS CHECKED IN	#2. INCLUDE TH	E FEDERAL (OR STATE ST	TATUTORY O	R
The Governor's Commission or					n authority fo	or a 2% pay raise for all	state employees, e	except judges	covered unde	r the Missouri	Citize

	RANK: OF	
ludiojany	Budget Unit: 111	07C 11115C

Judiciary Budget Unit: 11107C, 11115C

DI Name: Pay Plan FY17 Transfer DI#: 0000012

4. DESCRIBE THE DETAILED ASSUMPTIONS USED TO DERIVE THE SPECIFIC REQUESTED AMOUNT. (How did you determine that the requested number of FTE were appropriate? From what source or standard did you derive the requested levels of funding? Were alternatives such as outsourcing or automation considered? If based on new legislation, does request tie to TAFP fiscal note? If not, explain why. Detail which portions of the request are one-times and how those amounts were calculated.)

The appropriated amount for the Fiscal Year 17 pay plan was based on two percent of the core personal service appropriations.

<u>Organization</u>	Agency Org. Amount		<u>GR</u>	<u>Federa</u>	<u>l</u>	<u>Ot</u>	<u>ther</u>
Judicial Education	1002116	\$	14,610				
Drug Courts	1002140	_\$	5,193				
		\$	19,803	\$	-	\$	

RANK: _____ OF ____

Judiciary **Budget Unit: 11107C, 11115C** Judiciary DI Name: Pay Plan FY17 Transfer DI#: 0000012 5. BREAK DOWN THE REQUEST BY BUDGET OBJECT CLASS, JOB CLASS, AND FUND SOURCE. IDENTIFY ONE-TIME COSTS. Dept Req **OTHER OTHER TOTAL One-Time** GR GR **FED FED** TOTAL Budget Object Class/Job Class **DOLLARS** FTE **DOLLARS** FTE **DOLLARS** FTE **DOLLARS** FTE **DOLLARS** 0.0 Salaries 0.0 **Total PS** 0 0.0 0 0.0 0 0.0 0 0.0 0.0 0 0.0 0 0.0 0.0 **Grand Total Gov Rec Gov Rec Gov Rec Gov Rec Gov Rec Gov Rec Gov Rec** Gov Rec **Gov Rec** GR GR **FED** FED OTHER OTHER TOTAL TOTAL **One-Time** Budget Object Class/Job Class **DOLLARS** FTE **DOLLARS** FTE **DOLLARS** FTE **DOLLARS** FTE **DOLLARS** 0.0 Salaries 19,803 19,803 0.0 0 19,803 **Total PS** 19,803 0.0 0.0 0 0.0 0.0 19,803 0.0 19,803 0.0 **Grand Total** 0 0 0.0 0.0

JUDICIARY REPORT 10 FY2017 G	OVERNOR F	RECOMMEN	IDATION				DECISION ITE	M DETAIL
Budget Unit	FY 2015	FY 2015	FY 2016	FY 2016	FY 2017	FY 2017	FY 2017	FY 2017
Decision Item	ACTUAL	ACTUAL	BUDGET	BUDGET	DEPT REQ	DEPT REQ	GOV REC	GOV REC
Budget Object Class	DOLLAR	FTE	DOLLAR	FTE	DOLLAR	FTE	DOLLAR	FTE
JUDICIAL TRNG & ED TRANSFER								
FY 17 Transfer - 1100027								
TRANSFERS OUT	0	0.00	0	0.00	0	0.00	14,610	0.00
TOTAL - TRF	0	0.00	0	0.00	0	0.00	14,610	0.00
GRAND TOTAL	\$0	0.00	\$0	0.00	\$0	0.00	\$14,610	0.00
GENERAL REVENUE	\$0	0.00	\$0	0.00	\$0	0.00	\$14,610	0.00
FEDERAL FUNDS	\$0	0.00	\$0	0.00	\$0	0.00	\$0	0.00
OTHER FUNDS	\$0	0.00	\$0	0.00	\$0	0.00	\$0	0.00

JUDICIARY REPORT 10 FY2017 G	OVERNOR F	RECOMMEN	IDATION				DECISION ITE	M DETAIL
Budget Unit	FY 2015	FY 2015	FY 2016	FY 2016	FY 2017	FY 2017	FY 2017	FY 2017
Decision Item	ACTUAL	ACTUAL	BUDGET	BUDGET	DEPT REQ	DEPT REQ	GOV REC	GOV REC
Budget Object Class	DOLLAR	FTE	DOLLAR	FTE	DOLLAR	FTE	DOLLAR	FTE
DRUG COURTS TRANSFER								
FY 17 Transfer - 1100027								
TRANSFERS OUT	0	0.00	0	0.00	0	0.00	5,193	0.00
TOTAL - TRF	0	0.00	0	0.00	0	0.00	5,193	0.00
GRAND TOTAL	\$0	0.00	\$0	0.00	\$0	0.00	\$5,193	0.00
GENERAL REVENUE	\$0	0.00	\$0	0.00	\$0	0.00	\$5,193	0.00
FEDERAL FUNDS	\$0	0.00	\$0	0.00	\$0	0.00	\$0	0.00
OTHER FUNDS	\$0	0.00	\$0	0.00	\$0	0.00	\$0	0.00

New Decision Item RANK: 5

Judiciary						Budget Units	150	01C			
Common De							_				
Missouri Ci	tizens' Con	mission	Salary Adjus	stment - Co	mmissioners (#1100003)	House Bill	1 <u>2</u> .	320			
4 4461111											
1. AMOUNT	OF MAND	ATE									
	F	/ 2017 Bu	idget Manda	te			FY 2017 C	overnor's R	ecommenda	ation	
l .	GR	Federal	Other	Total	_		GR	Federal	Other	Total	
PS	43,327	0	0	43,327		PS	43,327	0	0	43,327	
EE	896	0	0	896		EE	896	0	0	896	
PSD	0	0	0	0		PSD	0	0	0	0	
Total	44,223	0	0	44,223	· •	Total	44,223	0	0	44,223	
FTE	0.00	0.00	0.00	0.00		FTE	0.00	0.00	0.00	0.00	
Est. Fringe		0	0	25,325]	Est. Fringe	25,325	0	0	25,325	
Note: Fringe	es budgeted	in House	Bill 5 except	for certain	fringes	Note: Fringes b	budgeted in Hou	se Bill 5 exce	ept for certair	n fringes	
budgeted dir	rectly to MoL	DOT, High	way Patrol, a	and Consen	vation.	budgeted direct	tly to MoDOT, H	ighway Patro	l, and Conse	rvation.	
Other Funds	s :					Other Funds:					
2. THIS MAN	NDATE CAN	I BE CATI	EGORIZED A	AS:							
	New Legisla	ation			New Program	F	Fund Switch				
	Federal Ma	ndate	_		Program Expansion	(Cost to Continue)			
	GR Pick-Up)	_		Space Request	E	Equipment Repl	acement			
	Pay Plan			Х	Other:	Statutory Pay In	ncrease				
3. WHY IS 1 AUTHORIZA				IDE AN EX	PLANATION FOR ITEMS CHE	CKED IN #2. INCLUDI	E THE FEDERA	L OR STATE	STATUTO	RY OR CON	STITUTIONAL
judges. The	e commissio	n issued t	heir report or	n compensa	hes the Missouri Citizens' Comn tion on November 24, 2010, and ory based on a judges salary).						

New Decision Item RANK: 5

Judiciary	Budget Units	15001C	
Common Decision Item	900 00	. 333.13	
Missouri Citizens' Commission Salary Adjustment - Commissioners (#1100003)	House Bill	12.320	

4. DESCRIBE THE DETAILED ASSUMPTIONS USED TO DERIVE THE SPECIFIC MANDATED AMOUNT. (How did you determine that the mandated number of FTE were appropriate? From what source or standard did you derive the mandated levels of funding? Were alternatives such as outsourcing or automation considered? If based on new legislation, does mandate tie to TAFP fiscal note? If not, explain why. Detail which portions of the mandate are one-times and how those amounts were calculated.)

	Agency	# of	FY15	Total for	# of	FY16	Total for
	Org. No.	Pos.	Salary	Current Sal.	Pos.	Salary	New Salary
Cir. Cts-Probate Commissioner	1002130	3	\$145,343	\$436,029	3	\$146,803	\$440,409
Cir. Cts-Probate Commissioner	1002130	1	\$133,716	\$133,716	1	\$135,059	\$135,059
Cir. Cts-Deputy Probate Comm.	1002130	3	\$133,716	\$401,148	3	\$135,059	\$405,177
Cir. Cts-Family Court Comm.	1002130	17	\$133,716	\$2,273,172	17	\$135,059	\$2,296,003
Cir. Cts-Drug Court Comm.	1002130	8	\$133,716	\$1,069,728	8	\$135,059	\$1,080,472
Cir. Cts-Traffic Comm.	1002130	2	\$44,572	\$89,144	2	\$45,020	\$90,040
Total		34		\$4,402,937	34		\$4,447,160

Difference	FY 2017 Governor's
in Salaries	Recommendation
\$4,380	\$4,380
\$1,343	\$1,343
\$4,029	\$4,029
\$22,831	\$22,831
\$10,744	\$10,744
\$896	\$896
\$44,223	\$44,223

Judiciary					Budget Units	Units 15001C				
Common Decision Item										
Missouri Citizens' Commissi	on Salary Adju	stment - Co	mmissioners (#	1100003)	House Bill	1 <u>2</u>	2.320			
5. BREAK DOWN THE REQU	JEST BY BUDG	ET OBJECT	CLASS. JOB C	LASS. AND FU	ND SOURCE. IDEN	ITIFY ONE-TIM	E COSTS.			
Budget Object Class/Job	GR	GR	FED	FED	OTHER		TOTAL	TOTAL	One-Time	
Class	DOLLARS	FTE	DOLLARS	FTE	DOLLARS	OTHER FTE	DOLLARS	FTE	DOLLARS	
							0	0.0		
Salaries/Wages	43,327						43,327	0.0		
Total PS	43,327	0.0	0	0.0	0	0.0	43,327	0.0	0	
Professional Services	896						0 896			
Total EE	896	•	0		0		896		0	
							0			
Total PSD		•	0		0	•	0		0	
Transfers										
Total TRF	0	•	0		0	•	0		0	
Grand Total	44,223	0.0	0	0.0		0.0	44,223	0.0	0	
	Gov Rec	Gov Rec	Gov Rec	Gov Rec	Gov Rec		Gov Rec	Gov Rec	Gov Rec	
Budget Object Class/Job	GR	GR	FED	FED	OTHER	Gov Rec	TOTAL	TOTAL	One-Time	
Class	DOLLARS	FTE	DOLLARS	FTE	DOLLARS	OTHER FTE	DOLLARS	FTE	DOLLARS	
0-1	40.007						0	0.0		
Salaries/Wages Total PS	43,327 43,327	0.0	0	0.0		0.0	43,327 43,327	0.0 0.0		
		0.0	J	0.0	J	0.0		0.0	J	
Professional Services Total EE	896 896		0				896 896			
	090		U		U				U	
Program Distributions							0			
Total PSD	0		0		0		0		0	
Transfers										
Total TRF	0		0		0		0		0	
Grand Total	44,223	0.0	0	0.0	0	0.0	44,223	0.0	0	
								<u> </u>		

Judiciary		Budget Units	15001C	
Common	Decision Item			
	Citizens' Commission Salary Adjustment - Commissioners (#1100003)	House Bill	12.320	_
6. PERF	ORMANCE MEASURES (If mandate has an associated core, separately ident	ify projected performance	with & without add	litional funding.)
	· · · · · · · · · · · · · · · · · · ·			
6a.	Provide an effectiveness measure.		6b.	Provide an efficiency measure.
N/A			N/A	
6c.	Provide the number of clients/individuals served, if applicable.		6d.	Provide a customer satisfaction measure, if available.
N/A			N/A	
7. STRA	TEGIES TO ACHIEVE THE PERFORMANCE MEASUREMENT TARGETS:			
N/A				

JUDICIARY REPORT 10 FY2017 GOVERNOR RECOMMENDATION

DECISION ITEM DETAIL

Budget Unit	FY 2015	FY 2015	FY 2016	FY 2016	FY 2017	FY 2017	FY 2017	FY 2017
Decision Item	ACTUAL	ACTUAL	BUDGET	BUDGET	DEPT REQ	DEPT REQ	GOV REC	GOV REC
Budget Object Class	DOLLAR	FTE	DOLLAR	FTE	DOLLAR	FTE	DOLLAR	FTE
CIRCUIT PERSONNEL								
FY16 MCCCEO Salary Adjustment - 1100003								
PROBATE COMMISSIONER	C	0.00	0	0.00	5,723	0.00	5,723	0.00
DEPUTY PROBATE COMMISSIONER	C	0.00	0	0.00	4,029	0.00	4,029	0.00
FAMILY COURT COMMISSIONER	C	0.00	0	0.00	22,831	0.00	22,831	0.00
DRUG COURT COMMISSIONER	C	0.00	0	0.00	10,744	0.00	10,744	0.00
TOTAL - PS	O	0.00	0	0.00	43,327	0.00	43,327	0.00
PROFESSIONAL SERVICES	C	0.00	0	0.00	896	0.00	896	0.00
TOTAL - EE	0	0.00	0	0.00	896	0.00	896	0.00
GRAND TOTAL	\$0	0.00	\$0	0.00	\$44,223	0.00	\$44,223	0.00
GENERAL REVENUE	\$0	0.00	\$0	0.00	\$44,223	0.00	\$44,223	0.00
FEDERAL FUNDS	\$0	0.00	\$0	0.00	\$0	0.00	\$0	0.00
OTHER FUNDS	\$0	0.00	\$0	0.00	\$0	0.00	\$0	0.00

Judiciary						Budget Units	11095C, 15001C, 15004C					
Common De						_						
Missouri Cit	izens' Com	mission S	Salary Adjus	tment - Co	mmissioners and Other St	<u>af</u> f (#1100004)	House Bill	12.300, 1	2.320			
1. AMOUNT	OF MANDA	ΔTF										
ii /iiiiooiti			dget Mandat	· · · · · · · · · · · · · · · · · · ·			EV 2017 C	Sovernor's R	naammanda	otion		
	GR	Federal	Other	Total			GR	Federal	Other	Total		
PS -	64,790	0	0	64,790		PS	64,790	0	0	64,790		
EE	1,164	0	0	1,164		EE	1,164	0	Ö	1,164		
PSD	0	Ö	Ō	0		PSD	0	0	Ö	0		
Total	65,954	0	0	65,954	:	Total	65,954	0	0	65,954		
FTE	0.00	0.00	0.00	0.00		FTE	0.00	0.00	0.00	0.00		
Est. Fringe	35,285	0	0	35,285		Est. Fringe	35,285	0	0	35,285		
Note: Fringe		in House I	Bill 5 except i		ringes		s budgeted in Hou	se Bill 5 exce	pt for certain			
budgeted dire	ectly to MoD	OT, Highv	way Patrol, ai	nd Conserv	ation.	budgeted dire	ectly to MoDOT, Hi	ighway Patrol,	, and Conse	rvation.		
Other Funds:	:					Other Funds:						
2. THIS MAN	IDATE CAN	BE CATE	GORIZED A	\S:								
	New Legisla	ation			New Program		Fund Switch					
	Federal Mar		_		Program Expansion		Cost to Continue)				
	GR Pick-Up		_		Space Request		_ Equipment Repla	acement				
	Pay Plan		_	Х	Other:	Statutory Pay	/ Increase					
3. WHY IS T	HIS FUNDI	NG NEED	ED? PROVI	DE AN EX	PLANATION FOR ITEMS C	HECKED IN #2. INCLU	IDE THE FEDERA	L OR STATE	STATUTO	RY OR CONS	STITUTIONAL	
AUTHORIZA	TION FOR	THIS PRO	OGRAM.									
judges. The	commission of the com	n issued th	neir report on	compensat	nes the Missouri Citizens' Co tion on November 24, 2010, atutory tied to Judges), the C	and the 96th general as	sembly failed to di	sapprove it. ⁻	This is to fun	d the statutor	y salaries as of	

Judiciary	Budget Units	11095C, 15001C, 15004C
Common Decision Item	_	
Missouri Citizens' Commission Salary Adjustment - Commissioners and Other Staff (#1100004)	House Bill	12.300, 12.320

4. DESCRIBE THE DETAILED ASSUMPTIONS USED TO DERIVE THE SPECIFIC MANDATED AMOUNT. (How did you determine that the mandated number of FTE were appropriate? From what source or standard did you derive the mandated levels of funding? Were alternatives such as outsourcing or automation considered? If based on new legislation, does mandate tie to TAFP fiscal note? If not, explain why. Detail which portions of the mandate are one-times and how those amounts were calculated.)

	Agency	# of	FY16	Total for	# of	FY17	Total for
	Org. No.	FTE	Salary	Current Sal.	FTE	Salary	New Salary
Clerk of Supreme Court	1002112	1	\$145,343	\$145,343	1	\$148,701	\$148,701
Cir. Cts-Probate Commissioner	1002130	3	\$146,803	\$440,409	3	\$148,701	\$446,103
Cir. Cts-Probate Commissioner	1002130	1	\$135,059	\$135,059	1	\$136,805	\$136,805
Cir. Cts-Deputy Probate Comm.	1002130	3	\$135,059	\$405,177	3	\$136,805	\$410,415
Cir. Cts-Family Court Comm.	1002130	17	\$135,059	\$2,296,003	17	\$136,805	\$2,325,685
Cir. Cts-Drug Court Comm.	1002130	9	\$135,059	\$1,215,531	9	\$136,805	\$1,231,245
Cir. Cts-Traffic Comm.	1002130	2	\$45,020	\$90,040	2	\$45,602	\$91,204
Comm. on Ret., Rem. & Disc.	1003230	1	\$145,343	\$145,343	1	\$148,701	\$148,701
Total		37		\$4,872,905	37		\$4,938,859

Difference	FY 2017 Governor's
in Salaries	Recommendation
\$3,358	\$3,358
\$5,694	\$5,694
\$1,746	\$1,746
\$5,238	\$5,238
\$29,682	\$29,682
\$15,714	\$15,714
\$1,164	\$1,164
\$3,358	\$3,358
\$65,954	\$65,954

Judiciary						Budget Units	11095	C, 15001C	, 15004C	
Common Decision Item Missouri Citizens' Commission	Colome Addition	tmont Car		d Other Stoff (#1100004)	House Bill	10 200 4	2 220		
Wissouri Citizens Commission	Salary Adjus	stment - Con	imissioners an	id Other Stan	#1100004)	House Bill	12.300, 1	2.320	-	
5. BREAK DOWN THE REQUES	ST BY BUDG	ET OBJECT	CLASS, JOB C	LASS, AND FU	IND SOURCE. IDEN	TIFY ONE-TIME	COSTS.			
	GR	GR	FED	FED	OTHER		TOTAL	TOTAL	One-Time	
Budget Object Class/Job Class	DOLLARS	FTE	DOLLARS	FTE	DOLLARS	OTHER FTE	DOLLARS	FTE	DOLLARS	
Salaries/Wages	64,790						0 64,790	0.0 0.0		
Total PS	64,790	0.0	0	0.0	0	0.0	64,790	0.0		
							0			
Professional Services	1,164	_	0				1,164			
Total EE	1,164		U		U		1,164		U	
Total PSD		-	0				0			
	U		U		U		U		U	
Transfers Total TRF		-	0							
		0.0					•	0.0	•	
Grand Total	65,954	0.0	0	0.0	0	0.0	65,954	0.0	0	
	Gov Rec	Gov Rec	Gov Rec	Gov Rec	Gov Rec		Gov Rec	Gov Rec	Gov Rec	
	GR	GR	FED	FED	OTHER	Gov Rec	TOTAL	TOTAL	One-Time	
Budget Object Class/Job Class	DOLLARS	FTE	DOLLARS	FTE	DOLLARS	OTHER FTE	DOLLARS	FTE	DOLLARS	
 Salaries/Wages	64,790						0 64,790	0.0 0.0		
Total PS	64,790	0.0	0	0.0	0	0.0	64,790	0.0		
Professional Services	1,164						1,164			
Total EE	1,164	-	0		0		1,164		0	
Program Distributions							0			
Total PSD	0	-	0		0	•	0		0	
Transfers										
Total TRF	0	_	0		0	•	0		0	
Grand Total	65,954	0.0	0	0.0	0	0.0	65,954	0.0	0	

Judiciary		Budget Units	1109	95C, 15001C, 15004C
Common	Decision Item	_		
Missouri (Citizens' Commission Salary Adjustment - Commissioners and Other Staff (#1100004)	House Bill	12.300,	12.320
<u> </u>	DMANOC MEAGURES (If we do to be seen a local to be seen as a local to the seen as a local t	10.0.10		Second Constitution (
6. PERFO	RMANCE MEASURES (If mandate has an associated core, separately identify projected perf	ormance with & witi	nout addit	ional funding.)
6a.	Provide an effectiveness measure.		6b.	Provide an efficiency measure.
N/A			N/A	
_				
6c.	Provide the number of clients/individuals served, if applicable.		6d.	Provide a customer satisfaction measure, if available.
NI/A			NI/A	
N/A			N/A	
7. STRAT	EGIES TO ACHIEVE THE PERFORMANCE MEASUREMENT TARGETS:			
N/A				
11//-1				

JUDICIARY REPORT 10 FY2017 GO	OVERNOR F	RECOMMEN	DATION				DECISION ITE	EM DETAIL
Budget Unit	FY 2015	FY 2015	FY 2016	FY 2016	FY 2017	FY 2017	FY 2017	FY 2017
Decision Item	ACTUAL	ACTUAL	BUDGET	BUDGET	DEPT REQ	DEPT REQ	GOV REC	GOV REC
Budget Object Class	DOLLAR	FTE	DOLLAR	FTE	DOLLAR	FTE	DOLLAR	FTE
JUDICIAL PROCEEDINGS & REVIEW								
FY17 MCCCEO Salary Adjustment - 1100004								
CLERK OF THE SUPREME COURT	0	0.00	0	0.00	3,358	0.00	3,358	0.00
TOTAL - PS	0	0.00	0	0.00	3,358	0.00	3,358	0.00
GRAND TOTAL	\$0	0.00	\$0	0.00	\$3,358	0.00	\$3,358	0.00
GENERAL REVENUE	\$0	0.00	\$0	0.00	\$3,358	0.00	\$3,358	0.00
FEDERAL FUNDS	\$0	0.00	\$0	0.00	\$0	0.00	\$0	0.00
OTHER FUNDS	\$0	0.00	\$0	0.00	\$0	0.00	\$0	0.00

\$0

\$0

0.00

0.00

JUDICIARY REPORT 10 FY2017 GOVERNOR RECOMMENDATION DECISION ITEM DETAIL Budget Unit FY 2015 FY 2015 FY 2017 FY 2017 FY 2016 FY 2016 FY 2017 FY 2017 **ACTUAL ACTUAL BUDGET GOV REC Decision Item BUDGET DEPT REQ DEPT REQ GOV REC Budget Object Class DOLLAR** FTE **DOLLAR** FTE **DOLLAR** FTE DOLLAR FTE **CIRCUIT PERSONNEL** FY17 MCCCEO Salary Adjustment - 1100004 PROBATE COMMISSIONER 0 0.00 0 0.00 7,440 0.00 7,440 0.00 DEPUTY PROBATE COMMISSIONER 0 0.00 0 0.00 5,238 0.00 5,238 0.00 FAMILY COURT COMMISSIONER 0 0.00 0 0.00 29,682 0.00 29,682 0.00 DRUG COURT COMMISSIONER 0 0.00 0 0.00 15,714 0.00 15,714 0.00 **TOTAL - PS** 0 0 0.00 0.00 58,074 0.00 58,074 0.00 PROFESSIONAL SERVICES 0 0.00 0 0.00 1,164 0.00 1,164 0.00 **TOTAL - EE** 0 0.00 0 0.00 1,164 0.00 1,164 0.00 **GRAND TOTAL** \$0 0.00 \$0 0.00 \$59,238 0.00 \$59,238 0.00 **GENERAL REVENUE** \$0 0.00 \$0 0.00 \$59,238 0.00 \$59,238 0.00

\$0

\$0

0.00

0.00

0.00

0.00

\$0

\$0

FEDERAL FUNDS

OTHER FUNDS

\$0

\$0

0.00

0.00

JUDICIARY REPORT 10 FY2017 GO	OVERNOR F	RECOMMEN	DATION				DECISION ITE	M DETAIL
Budget Unit	FY 2015	FY 2015	FY 2016	FY 2016	FY 2017	FY 2017	FY 2017	FY 2017
Decision Item	ACTUAL	ACTUAL	BUDGET	BUDGET	DEPT REQ	DEPT REQ	GOV REC	GOV REC
Budget Object Class	DOLLAR	FTE	DOLLAR	FTE	DOLLAR	FTE	DOLLAR	FTE
COMM ON RETIR. DISCPL & REMOV								
FY17 MCCCEO Salary Adjustment - 1100004								
CRRD COUNSEL	0	0.00	0	0.00	3,358	0.00	3,358	0.00
TOTAL - PS	0	0.00	0	0.00	3,358	0.00	3,358	0.00
GRAND TOTAL	\$0	0.00	\$0	0.00	\$3,358	0.00	\$3,358	0.00
GENERAL REVENUE	\$0	0.00	\$0	0.00	\$3,358	0.00	\$3,358	0.00
FEDERAL FUNDS	\$0	0.00	\$0	0.00	\$0	0.00	\$0	0.00
OTHER FUNDS	\$0	0.00	\$0	0.00	\$0	0.00	\$0	0.00

ludiciary					Budget Units	11095C, 11103C, 14301C, 14401C, 14501C					
Judiciary											
E-Courts			(#1100005)		House Bill	12.300, 12.30	5, 12.315				
. AMOUNT OF	REQUEST										
	F	Y 2017 Budget	Request			FY 20	17 Governor's	Recommenda	ition		
	GR	Federal	Other	Total		GR Federal Other Tota					
PS	0	0	0	0	PS	0	0	0	0		
EE	3,950,282	0	0	3,950,282	$\mathbf{E}\mathbf{E}$	0	0	0	0		
PSD	0	0	0	0	PSD	0	0	0	0_		
Total	3,950,282	0	0	3,950,282	Total	0	0	0	0		
FTE	0.00	0.00	0.00	0.00	FTE	0.00	0.00	0.00	0.00		
Est. Fringe	0	0	0	0	Est. Fringe	0	0	0	0		
	dgeted in House Bill 5 d		in fringes budge	eted directly		s budgeted in Ho	_		-		
to MoDOT, Highw	vay Patrol, and Conser	vation.			budgeted dire	ctly to MoDOT,	Highway Patro	l, and Conserv	ation.		
Other Funds:					Other Funds:						
2. THIS REQUE	ST CAN BE CATEGO	ORIZED AS:									
	New Legislation				New Program		S	Supplemental			
	Federal Mandate		_		Program Expansion	_	X	Cost to Continu	e		
	GR Pick-Up		_		Space Request	_	X E	Equipment Rep	lacement		
	Pay Plan		_		Other:	_					
	-		_								
				ATION FOR I	TEMS CHECKED IN #2.	INCLUDE TH	E FEDERAL	OR STATE ST	TATUTORY (
CONSTITUTION	NAL AUTHORIZATI	ON FOR THIS	S PROGRAM.								

E-courts is the use of technology to improve the effectiveness and efficiency of the delivery of court services and information to taxpayers, business community, court personnel and government agencies. E-courts initiatives and projects leverage technology to simplify access to the courts, increase productivity, reduce case processing

time, enhance system security and stretch budget dollars.

The Judiciary is requesting additional funding to be able to:

- Enhance security to prevent breaches of all court records.
- Deploy and maintain the IT infrastructure necessary to support past, current and future E-court initiatives.
- Address the demand for mobile applications.
- Fund E-court initiatives like video and sound recording in the courtroom.

Judiciary		Budget Units	11095C, 11103C, 14301C, 14401C, 14501C
Judiciary			<u> </u>
E-Courts	(#1100005)	House Bill	12.300, 12.305, 12.315

4. DESCRIBE THE DETAILED ASSUMPTIONS USED TO DERIVE THE SPECIFIC REQUESTED AMOUNT. (How did you determine that the requested number of FTE were appropriate? From what source or standard did you derive the requested levels of funding? Were alternatives such as outsourcing or automation considered? If based on new legislation, does request tie to TAFP fiscal note? If not, explain why. Detail which portions of the request are one-times and how those amounts were calculated.)

This decision item would give the Judiciary the ability to move forward and keep the risk of security breaches and system failure at acceptable levels. In addition, this funding will enable technological innovation that will make courts more effective and efficient. Projects that could be funded include:

Legacy Systems: Legacy systems exist that are expensive to maintain, inhibit productivity, stymie effectiveness and/or are not sustainable into the future without unacceptable risk of system failures or breaches.

Legacy Process: Numerous legacy paper and manual processes could be converted to electronic processes that reduce cost, increase productivity, reduce case processing times and improve accuracy of court records.

Enterprise Resource Planning (ERP): The Judiciary's current ERP system, JIS, is a legacy system that lacks desired functionality. As a result, dozens of manual and paper processes have been developed to fill the void. A modern ERP system would ensure sustainability into the future, improve productivity and accuracy to court records.

Mobile Application Development: The Judiciary requires funding to address the needs of taxpayers and state employees in the era of mobile computing. There is an expectation that access to the courts should be available all the time, from anywhere using the device of their choice. Often this means accessing the courts on a smart phone or tablet via a mobile application or mobile website outside of business hours.

Professional Services	\$1,238,050
Computer Equipment	\$1,474,182
Maintenance & Repair Services	\$1,238,050
Total Cost	\$3,950,282

			Rudget Units	11095C 111	03C 14301C	: 14401C 14	501C	
	-		budget Omis	110000, 111	000, 140010), 111010, 11	3010	•
(#1100005)	-		House Bill	12.300, 12.30	5, 12.315			
OBJECT CLA	SS. JOB CLAS	S. AND FUN	D SOURCE. 1	IDENTIFY ON	VE-TIME CO	STS.		
	iss, sob clare						Dept Req	Dept Req
GR	Dept Req	FED	FED	OTHER	OTHER	TOTAL	TOTAL	One-Time
DOLLARS	GR FTE	DOLLARS	FTE	DOLLARS	FTE	DOLLARS	FTE	DOLLARS
0	0.0	0	0.0	0	0.0	0		(
1,238,050						1,238,050		
1,474,182						1,474,182		
1,238,050						1,238,050		
3,950,282	-	0		0		3,950,282		(
						0		
0	_	0		0		0		(
3,950,282	0.0	0	0.0	0	0.0	3,950,282	0.0	(
Gov Rec		Gov Rec	Gov Rec	Gov Rec	Gov Rec	Gov Rec	Gov Rec	Gov Rec
GR	Gov Rec	FED	FED	OTHER	OTHER	TOTAL	TOTAL	One-Time
DOLLARS	GR FTE	DOLLARS	FTE	DOLLARS	FTE	DOLLARS	FTE	DOLLARS
0	0.0	0	0.0	0	0.0	0	0.0	(
						0		
0	-	0		0		0		(
						0		
0	-	0		0		0		(
	OBJECT CLA Dept Req GR DOLLARS 0 1,238,050 1,474,182 1,238,050 3,950,282 Gov Rec GR DOLLARS 0 0 0	OBJECT CLASS, JOB CLAS Dept Req GR	(#1100005) OBJECT CLASS, JOB CLASS, AND FUN Dept Req Dept Req FED DOLLARS GR FTE DOLLARS 0 0.0 0 1,238,050 1,474,182 0 1,238,050 3,950,282 0 0 0 0 Gov Rec Gov Rec FED DOLLARS GR FTE DOLLARS 0 0.0 0 0 0.0 0	DBJECT CLASS, JOB CLASS, AND FUND SOURCE.	Company Comp	House Bill 12.300, 12.305, 12.315	Company	Company Comp

Judiciary		Budget Units	11095C, 1	1103C, 14301C, 14401C, 14501C
Judiciary				
E-Courts	(#1100005)	House Bill	12.300, 12.3	305, 12.315
6 PERFORM	ANCE MEASURES (If new decision item has an associated core, separately id	lentify projected	l nerformano	re with & without additional funding)
U. TERRORIVIZ	The Field of the decision from has an associated core, separately to	entity projected	i periormane	et with & without additional funding.
6a.	Provide an effectiveness measure.		6b.	Provide an efficiency measure.
N/A	1 TO VIGO GIT CITCOUX CHOOSE INCOME IN CONTROL OF THE CONTROL OF T		N/A	110 vide un emelency measurer
IN/A			IN/A	
6с.	Provide the number of clients/individuals served, if applicable.		6d.	Provide a customer satisfaction measure, if
				available.
N/A			N/A	
7 CTD ATECH	EC TO A CHIEVE THE DEDEODMANCE MEACHDEMENT TADOETC.			
7. STRATEGI	ES TO ACHIEVE THE PERFORMANCE MEASUREMENT TARGETS:			
N/A				

JUDICIARY REPORT 10 FY2017 GO	OVERNOR F	RECOMMEN	DATION				DECISION ITE	EM DETAIL
Budget Unit	FY 2015	FY 2015	FY 2016	FY 2016	FY 2017	FY 2017	FY 2017	FY 2017
Decision Item	ACTUAL	ACTUAL	BUDGET	BUDGET	DEPT REQ	DEPT REQ	GOV REC	GOV REC
Budget Object Class	DOLLAR	FTE	DOLLAR	FTE	DOLLAR	FTE	DOLLAR	FTE
JUDICIAL PROCEEDINGS & REVIEW								
E- Courts - 1100005								
COMPUTER EQUIPMENT	0	0.00	0	0.00	47,650	0.00	0	0.00
TOTAL - EE	0	0.00	0	0.00	47,650	0.00	0	0.00
GRAND TOTAL	\$0	0.00	\$0	0.00	\$47,650	0.00	\$0	0.00
GENERAL REVENUE	\$0	0.00	\$0	0.00	\$47,650	0.00		0.00
FEDERAL FUNDS	\$0	0.00	\$0	0.00	\$0	0.00		0.00
OTHER FUNDS	\$0	0.00	\$0	0.00	\$0	0.00		0.00

0.00

JUDICIARY REPORT 10 FY2017 GOVERNOR RECOMMENDATION DECISION ITEM DETAIL Budget Unit FY 2015 FY 2015 FY 2016 FY 2017 FY 2017 FY 2017 FY 2016 FY 2017 **Decision Item ACTUAL ACTUAL BUDGET BUDGET DEPT REQ GOV REC GOV REC DEPT REQ Budget Object Class DOLLAR** FTE **DOLLAR** FTE **DOLLAR** FTE DOLLAR FTE STATE COURTS ADMINISTRATOR E- Courts - 1100005 PROFESSIONAL SERVICES 0 0.00 0 0.00 1,238,050 0.00 0 0.00 M&R SERVICES 0 0.00 0 0.00 1,238,050 0.00 0 0.00 COMPUTER EQUIPMENT 0 0.00 0 0.00 1,238,052 0.00 0 0.00 TOTAL - EE 0 0 0.00 3,714,152 0.00 0 0.00 0.00 **GRAND TOTAL** \$0 0.00 \$0 0.00 \$3,714,152 0.00 \$0 0.00 **GENERAL REVENUE** \$0 0.00 \$0 0.00 \$3,714,152 0.00 0.00 FEDERAL FUNDS \$0 0.00 \$0 0.00 \$0 0.00 0.00

\$0

0.00

\$0

0.00

OTHER FUNDS

\$0

0.00

JUDICIARY REPORT 10 FY2017 G	OVERNOR R	RECOMMEN	DATION				DECISION ITE	EM DETAIL
Budget Unit	FY 2015	FY 2015	FY 2016	FY 2016	FY 2017	FY 2017	FY 2017	FY 2017
Decision Item	ACTUAL	ACTUAL	BUDGET	BUDGET	DEPT REQ	DEPT REQ	GOV REC	GOV REC
Budget Object Class	DOLLAR	FTE	DOLLAR	FTE	DOLLAR	FTE	DOLLAR	FTE
COURT OF APPEALS-WESTERN DIST								
E- Courts - 1100005								
COMPUTER EQUIPMENT	0	0.00	0	0.00	48,993	0.00	0	0.00
TOTAL - EE	0	0.00	0	0.00	48,993	0.00	0	0.00
GRAND TOTAL	\$0	0.00	\$0	0.00	\$48,993	0.00	\$0	0.00
GENERAL REVENUE	\$0	0.00	\$0	0.00	\$48,993	0.00		0.00
FEDERAL FUNDS	\$0	0.00	\$0	0.00	\$0	0.00		0.00
OTHER FUNDS	\$0	0.00	\$0	0.00	\$0	0.00		0.00

JUDICIARY REPORT 10 FY2017 G	OVERNOR R	RECOMMEN	DATION				DECISION ITE	EM DETAIL
Budget Unit	FY 2015	FY 2015	FY 2016	FY 2016	FY 2017	FY 2017	FY 2017	FY 2017
Decision Item	ACTUAL	ACTUAL	BUDGET	BUDGET	DEPT REQ	DEPT REQ	GOV REC	GOV REC
Budget Object Class	DOLLAR	FTE	DOLLAR	FTE	DOLLAR	FTE	DOLLAR	FTE
COURT OF APPEALS-EASTERN DIST								
E- Courts - 1100005								
COMPUTER EQUIPMENT	0	0.00	0	0.00	80,476	0.00	0	0.00
TOTAL - EE	0	0.00	0	0.00	80,476	0.00	0	0.00
GRAND TOTAL	\$0	0.00	\$0	0.00	\$80,476	0.00	\$0	0.00
GENERAL REVENUE	\$0	0.00	\$0	0.00	\$80,476	0.00		0.00
FEDERAL FUNDS	\$0	0.00	\$0	0.00	\$0	0.00		0.00
OTHER FUNDS	\$0	0.00	\$0	0.00	\$0	0.00		0.00

JUDICIARY REPORT 10 FY2017 GO	OVERNOR F	RECOMMEN	DATION				DECISION ITE	EM DETAIL
Budget Unit	FY 2015	FY 2015	FY 2016	FY 2016	FY 2017	FY 2017	FY 2017	FY 2017
Decision Item	ACTUAL	ACTUAL	BUDGET	BUDGET	DEPT REQ	DEPT REQ	GOV REC	GOV REC
Budget Object Class	DOLLAR	FTE	DOLLAR	FTE	DOLLAR	FTE	DOLLAR	FTE
COURT OF APPEALS-SOUTHERN DIS								
E- Courts - 1100005								
COMPUTER EQUIPMENT	0	0.00	0	0.00	59,011	0.00	0	0.00
TOTAL - EE	0	0.00	0	0.00	59,011	0.00	0	0.00
GRAND TOTAL	\$0	0.00	\$0	0.00	\$59,011	0.00	\$0	0.00
GENERAL REVENUE	\$0	0.00	\$0	0.00	\$59,011	0.00		0.00
FEDERAL FUNDS	\$0	0.00	\$0	0.00	\$0	0.00		0.00
OTHER FUNDS	\$0	0.00	\$0	0.00	\$0	0.00		0.00

INTRODUCTION TO THE

SUPREME COURT BUDGET

Article V, section 2 of the Missouri Constitution establishes the Supreme Court as the highest court of the judiciary, the third branch of government along with the executive and the legislative branches. The Supreme Court has general superintending control over all courts and tribunals, and its role is to ensure a stable and predictable system of justice by serving as the final arbiter of disputes involving the state's constitution and laws. As such, it hears and decides many of the most important legal issues affecting Missouri citizens, businesses, organizations and even factions of government. The Supreme Court also appoints and supervises a clerk, a state courts administrator and other staff to aid in the administration of the courts. It establishes rules of procedure, transfers judicial personnel among courts and has budgetary authority within the judiciary.

Supreme Court Workload History

	Actua <u>Filed</u>	I FY 2004 <u>Disposed</u>		FY 2005 Disposed	Actual <u>Filed</u>	FY 2006 Disposed	Actua <u>Filed</u>	I FY 2007 <u>Disposed</u>	Actua <u>Filed</u>	FY 2008 Disposed	Actua <u>Filed</u>	I FY 2009 <u>Disposed</u>
APPEALS	97	91	121	144	137	117	86	90	72	57	63	80
WRITS	192	215	262	262	266	273	260	244	228	224	271	290
MOTIONS	739	624	954	789	715	665	789	682	736	636	773	789
APPLICATIONS TO TRANSFER	333	359	367	376	378	371	386	387	374	363	376	377
	<u>Actual</u>	CY 2004	Actual (CY 2005	<u>Actual</u>	CY 2006	<u>Actual</u>	CY 2007	<u>Actua</u>	al CY 2008	<u>Actual</u>	CY 2009
OPINIONS		112		118		101		130		105		131
LAW STUDENT EXAM APPLICATION	N	1,373		1,748		1,461		1,483		1,622		1,599
COURT REPORTERS TESTED		120		162		171		162		156		115
ATTORNEY STATUS MAINTAINED		32,500		33,689		35,219		36,120		37,043		37,859
	Actual FY		Actual FY 2		Actual FY 2		Actual FY			FY 2014		I FY 2015
	<u>Filed</u>	<u>Disposed</u>	<u>Filed</u>	<u>Disposed</u>	<u>Filed</u>	<u>Disposed</u>	<u>Filed</u>	<u>Disposed</u>	<u>Filed</u>	<u>Disposed</u>	<u>Filed</u>	<u>Disposed</u>
APPEALS	67	65	73	62	96	77	78	89	65	81	75	64
WRITS	201	194	242	243	193	187	292	222	214	224	224	203
MOTIONS	625	649	726	741	881	833	927	918	914	914	911	825
APPLICATIONS TO TRANSFER	376	368	378	388	382	350	318	364	340	316	370	390
	370	300	370	000	302	330	0.10	001	0-10	310		550
	Actual CY 2		Actual CY 20		Actual CY 2		Actual CY 2013			al CY 2014		ual CY 2015
OPINIONS												
	Actual CY 2	<u>2010</u>		<u>)11</u>		<u>012</u>				al CY 2014		ıal CY 2015
OPINIONS	Actual CY 2	<u>2010</u> 90		<u>911</u>		<u>012</u> 99		108		al CY 2014 122		ual CY 2015 120

JUDICIARY REPORT 9 FY2017 GOVERNOR RECOMMENDATION

DECISION ITEM SUMMARY

Budget Unit								
Decision Item	FY 2015	FY 2015	FY 2016	FY 2016	FY 2017	FY 2017	FY 2017	FY 2017
Budget Object Summary	ACTUAL	ACTUAL	BUDGET	BUDGET	DEPT REQ	DEPT REQ	GOV REC	GOV REC
Fund	DOLLAR	FTE	DOLLAR	FTE	DOLLAR	FTE	DOLLAR	FTE
JUDICIAL PROCEEDINGS & REVIEW								
CORE								
PERSONAL SERVICES								
GENERAL REVENUE	3,943,358	62.31	4,181,319	75.00	4,181,319	75.00	4,181,319	75.00
JUDICIARY - FEDERAL	124,406	2.60	500,185	8.00	500,185	8.00	500,185	8.00
TOTAL - PS	4,067,764	64.91	4,681,504	83.00	4,681,504	83.00	4,681,504	83.00
EXPENSE & EQUIPMENT								
GENERAL REVENUE	1,050,417	0.00	1,012,409	0.00	1,012,409	0.00	866,409	0.00
SUP COURT PUBLICATION REVOLV	56,248	0.00	149,700	0.00	149,700	0.00	149,700	0.00
TOTAL - EE	1,106,665	0.00	1,162,109	0.00	1,162,109	0.00	1,016,109	0.00
PROGRAM-SPECIFIC								
SUP COURT PUBLICATION REVOLV	1,800	0.00	300	0.00	300	0.00	300	0.00
BASIC CIVIL LEGAL SERVICES	4,047,673	0.00	0	0.00	0	0.00	0	0.00
TOTAL - PD	4,049,473	0.00	300	0.00	300	0.00	300	0.00
TOTAL	9,223,902	64.91	5,843,913	83.00	5,843,913	83.00	5,697,913	83.00
Pay Plan - 0000012								
PERSONAL SERVICES								
GENERAL REVENUE	0	0.00	0	0.00	0	0.00	57,195	0.00
JUDICIARY - FEDERAL	0	0.00	0	0.00	0	0.00	10,004	0.00
TOTAL - PS	0	0.00	0	0.00	0	0.00	67,199	0.00
TOTAL	0	0.00	0	0.00	0	0.00	67,199	0.00
MO Citizen's Comm Salary FY16 - 1100001								
PERSONAL SERVICES								
GENERAL REVENUE	0	0.00	0	0.00	11,730	0.00	11,730	0.00
TOTAL - PS	0	0.00		0.00	11,730	0.00	11,730	0.00
TOTAL	0	0.00	0	0.00	11,730	0.00	11,730	0.00

MO Citizen's Comm Salary FY17 - 1100002

PERSONAL SERVICES

JUDICIARY REPORT 9 FY2017 GOVERNOR RECOMMENDATION

DECISION ITEM SUMMARY

Budget Unit	<u> </u>		IDAHOH			520	NOIOIT II LIVI	COMMAN
Decision Item	FY 2015	FY 2015	FY 2016	FY 2016	FY 2017	FY 2017	FY 2017	FY 2017
Budget Object Summary	ACTUAL	ACTUAL	BUDGET	BUDGET	DEPT REQ	DEPT REQ	GOV REC	GOV REC
Fund	DOLLAR	FTE	DOLLAR	FTE	DOLLAR	FTE	DOLLAR	FTE
JUDICIAL PROCEEDINGS & REVIEW								
MO Citizen's Comm Salary FY17 - 1100002								
PERSONAL SERVICES								
GENERAL REVENUE	(0.00	0	0.00	15,594	0.00	15,594	0.00
TOTAL - PS		0.00	0	0.00	15,594	0.00	15,594	0.00
TOTAL		0.00	0	0.00	15,594	0.00	15,594	0.00
FY17 MCCCEO Salary Adjustment - 1100004								
PERSONAL SERVICES								
GENERAL REVENUE		0.00	0	0.00	3,358	0.00	3,358	0.00
TOTAL - PS		0.00	0	0.00	3,358	0.00	3,358	0.00
TOTAL		0.00	0	0.00	3,358	0.00	3,358	0.00
E- Courts - 1100005								
EXPENSE & EQUIPMENT								
GENERAL REVENUE	(0.00	0	0.00	47,650	0.00	0	0.00
TOTAL - EE		0.00	0	0.00	47,650	0.00	0	0.00
TOTAL		0.00	0	0.00	47,650	0.00	0	0.00
Supreme Court Law Clerk Salary - 1100006								
PERSONAL SERVICES								
GENERAL REVENUE		0.00		0.00	78,372	0.00	0	0.00
TOTAL - PS		0.00	0	0.00	78,372	0.00	0	0.00
TOTAL		0.00	0	0.00	78,372	0.00	0	0.00
Supreme Court Marshal Staff - 1100007								
PERSONAL SERVICES								
GENERAL REVENUE		0.00		0.00	48,000	1.50	0	0.00
TOTAL - PS	(0.00	0	0.00	48,000	1.50	0	0.00

JUDICIARY REPORT 9 FY2017 GOVERNOR RECOMMENDATION

DECISION ITEM SUMMARY

Budget Unit								
Decision Item	FY 2015	FY 2015	FY 2016	FY 2016	FY 2017	FY 2017	FY 2017	FY 2017
Budget Object Summary	ACTUAL	ACTUAL	BUDGET	BUDGET	DEPT REQ	DEPT REQ	GOV REC	GOV REC
Fund	DOLLAR	FTE	DOLLAR	FTE	DOLLAR	FTE	DOLLAR	FTE
JUDICIAL PROCEEDINGS & REVIEW								
Supreme Court Marshal Staff - 1100007								
EXPENSE & EQUIPMENT								
GENERAL REVENUE		0.00	0	0.00	42,000	0.00	0	0.00
TOTAL - EE	I	0.00	0	0.00	42,000	0.00	0	0.00
TOTAL		0.00	0	0.00	90,000	1.50	0	0.00
Supreme Court Law Library - 1100008								
EXPENSE & EQUIPMENT								
GENERAL REVENUE		0.00	0	0.00	200,000	0.00	0	0.00
TOTAL - EE		0.00	0	0.00	200,000	0.00	0	0.00
TOTAL	-	0.00	0	0.00	200,000	0.00	0	0.00
GRAND TOTAL	\$9,223,90	2 64.91	\$5,843,913	83.00	\$6,290,617	84.50	\$5,795,794	83.00

CORE DECISION ITEM

upreme Court					_						
Core					House Bill _	12.300					
. CORE FINAN	CIAL SUMMARY										
	FY	/ 2017 Budge	t Request			FY 2017	Governor's R	Recommend	ation		
	GR	Federal	Other	Total		GR	Federal	Other	Total		
PS	4,181,319	500,185	0	4,681,504	PS	4,181,319	500,185	0	4,681,504		
EE	1,012,409	0	149,700	1,162,109	EE	866,409	0	149,700	1,016,109		
PSD	0	0	300	300	PSD	0	0	300	300		
Total	5,193,728	500,185	150,000	5,843,913	Total =	5,047,728	500,185	150,000	5,697,913		
FTE	75.00	8.00	0.00	83.00	FTE	75.00	8.00	0.00	83.00		
Est. Fringe	1,884,836	215,851	0	2,100,687	Est. Fringe	1,884,836	215,851	0	2,100,687		
Note: Fringes bu	idgeted in House E	Bill 5 except fo	r certain frin	ges	Note: Fringes	budgeted in Ho	ıse Bill 5 exce	ept for certain	n fringes		
hudaeted directly	to MoDOT, Highw	ay Patrol, and	d Conservati	on.	budgeted direc	budgeted directly to MoDOT, Highway Patrol, and Conservation.					

2. CORE DESCRIPTION

Article V, section 3 of the Missouri Constitution gives the Supreme Court exclusive appellate jurisdiction in all cases involving the validity of a United States treaty or statute, the validity of a Missouri statute or constitutional provision, the construction of revenue laws of the state, the title to any state office and in all cases where the punishment imposed is death. The Supreme Court has general superintending control over all Missouri courts and tribunals. The Supreme Court has original jurisdiction to issue certain motions and writs. The Court is also authorized to establish rules of practice and procedure in Missouri courts.

3. PROGRAM LISTING (list programs included in this core funding)

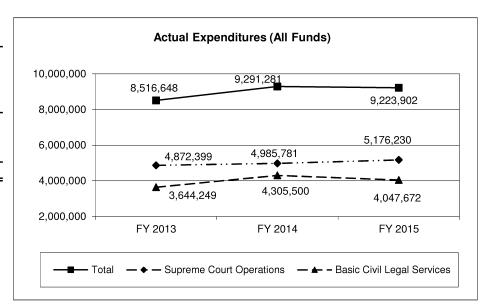
Supreme Court (page 109)

CORE DECISION ITEM

Judiciary	Budget Unit 11095C
Supreme Court	
Core	House Bill 12.300
	

4. FINANCIAL HISTORY

	FY 2013 Actual	FY 2014 Actual	FY 2015 Actual	FY 2016 Current Yr.
Appropriation (All Funds)	10,510,329	10,488,987	10,725,125	5,843,913*
Less Reverted (All Funds)	0	0	0	N/A
Less Restricted (All Funds)	0	0	0	0
Budget Authority (All Funds)	10,510,329	10,488,987	10,725,125	N/A
Actual Expenditures (All Funds)	8,516,648	9,291,281	9,223,902	N/A
Unexpended (All Funds)	1,993,681	1,197,706	1,501,223	N/A
Unexpended, by Fund:	100.450	00.050	00.457	N1/A
General Revenue	126,450	28,259	20,157	N/A
Federal	359,492	372,378	373,095	N/A
Other	1,507,739	797,069	1,044,280	N/A



NOTES:

*The Basic Civil Legal Services has been moved to the Office of State Courts Administrator in FY16.

CORE RECONCILIATION

JUDICIARY

JUDICIAL PROCEEDINGS & REVIEW

5. CORE RECONCILIATION

	Budget					
	Class	FTE	GR	Federal	Other	Total
TAFP AFTER VETOES						
	PS	83.00	4,181,319	500,185	0	4,681,504
	EE	0.00	1,012,409	0	149,700	1,162,109
	PD	0.00	0	0	300	300
	Total	83.00	5,193,728	500,185	150,000	5,843,913
DEPARTMENT CORE REQUEST						
	PS	83.00	4,181,319	500,185	0	4,681,504
	EE	0.00	1,012,409	0	149,700	1,162,109
	PD	0.00	0	0	300	300
	Total	83.00	5,193,728	500,185	150,000	5,843,913
GOVERNOR'S ADDITIONAL COR	E ADJUST	MENTS				
Core Reduction [#1761] EE	0.00	(146,000)	0	0	(146,000)
NET GOVERNOR CH	ANGES	0.00	(146,000)	0	0	(146,000)
GOVERNOR'S RECOMMENDED	CORE					
	PS	83.00	4,181,319	500,185	0	4,681,504
	EE	0.00	866,409	0	149,700	1,016,109
	PD	0.00	0	0	300	300
	Total	83.00	5,047,728	500,185	150,000	5,697,913

BUDGE	T UNI	T NUMBER 11	1095C		DEPARTMENT: Judiciary						
BUDGE	ET UNI	T NAME: Ju	udicial Proceedings	and Review	DIVISION: Suprer	me Court					
reques	ting in	dollar and pe	ercentage terms	and explain why the flexibil	lity is needed. If flo	expense and equipment flexibility you are exibility is being requested among divisions, ms and explain why the flexibility is needed.					
				DEPARTME	NT REQUEST						
	Gen	eral Revenue									
PS	\$	4,181,319	100%								
E&E	\$	1,012,409	100%								
			xibility will be us cify the amount.		w much flexibility v	was used in the Prior Year Budget and the Current					
				CURRENT Y	EAR	BUDGET REQUEST					
		PRIOR YEA	R	ESTIMATED AMO	OUNT OF	ESTIMATED AMOUNT OF					
			EXIBILITY USED	FLEXIBILITY THAT W		FLEXIBILITY THAT WILL BE USED					
General				HB 12.300 language allows for							
PS	\$	(185,000)	-4.46%	between personal service and		will use these funds to fulfill their constitutional and statutory					
E&E	\$	185,000	21.35%	equipment. The Supreme Cou		responsibilities.					
				estimate of the amount of flexil	bility that might be						
0 DI	-	- ! ! £ ! -!	!!4	used in FY 2016.							
J. Pieas	se expl	ain now flexibil	iity was used in th	e prior and/or current years.							
			PRIOR YEAR			CURRENT YEAR					

responsibilities.

EXPLAIN PLANNED USE
Flex will be used by the Judiciary to fulfill their constitutional and statutory

EXPLAIN ACTUAL USEFunds were used for library subscriptions and vehicle replacement.

JUDICIARY REPORT 10 FY2017 GOVERNOR RECOMMENDATION

DECISION ITEM DETAIL

Budget Unit Decision Item	FY 2015	FY 2015	FY 2016	FY 2016	FY 2017	FY 2017	FY 2017	FY 2017
	ACTUAL DOLLAR	ACTUAL FTE	BUDGET DOLLAR	BUDGET FTE	DEPT REQ DOLLAR	DEPT REQ FTE	GOV REC DOLLAR	GOV REC FTE
Budget Object Class	DOLLAN	FIE	DOLLAN	FIE	DOLLAN	FIE .	DOLLAN	FIE -
JUDICIAL PROCEEDINGS & REVIEW								
CORE								
SUPREME COURT JUDGE (CH)	175,375	1.00	176,295	1.00	176,295	1.00	176,295	1.00
SUPREME COURT JUDGE	1,006,555	6.00	1,011,818	6.00	1,011,818	6.00	1,011,818	6.00
FISCAL OFFICER I	66,377	1.46	89,347	2.00	80,846	2.00	80,846	2.00
ADMINISTRATIVE SECRETARY	52,922	1.00	53,228	1.00	53,228	1.00	53,228	1.00
DEPUTY COMMUNICATIONS COUNSEL	14,758	0.30	50,074	1.00	41,383	1.00	41,383	1.00
DEPUTY CLERK BAR ENROLLMENT	101,313	2.66	101,496	2.50	101,496	2.50	101,496	2.50
DEPUTY CLERK II	185,911	4.00	327,184	6.00	327,184	6.00	327,184	6.00
COURT CLERK IV	0	0.00	3,901	1.00	3,901	1.00	3,901	1.00
DIRECTOR COURT EN BANC	84,085	1.00	84,572	1.00	84,572	1.00	84,572	1.00
DIRECTOR BAR ENROLLMENT	58,019	1.00	56,539	1.00	61,332	1.00	61,332	1.00
GENERAL SERVICES SUPERV ISOR	53,996	1.00	54,308	1.00	54,308	1.00	54,308	1.00
MAINTENANCE SUPERVISOR	37,864	1.00	37,563	1.00	38,928	1.00	38,928	1.00
MAINTENANCE WORKER I	135,436	4.00	139,574	4.00	146,077	4.00	146,077	4.00
MICROFILM OPERATOR	0	0.00	14,619	1.00	14,619	1.00	14,619	1.00
CLERK TYPIST I	18,380	1.06	11,596	1.00	18,380	1.00	18,380	1.00
CLERK TYPIST II	37,480	1.00	37,563	1.00	37,563	1.00	37,563	1.00
SECRETARY III	68,436	1.60	86,500	3.00	86,500	3.00	86,500	3.00
CLERK	30,574	0.69	223,812	7.00	223,812	7.00	223,812	7.00
KEY ENTRY OPERATOR	0	0.00	28,221	1.00	28,221	1.00	28,221	1.00
RESEARCH ASSISTANT	10,854	0.65	12,631	0.50	12,631	0.50	12,631	0.50
LAW CLERK	680,390	12.97	687,286	14.00	687,286	14.00	687,286	14.00
CLERK OF THE SUPREME COURT	114,040	1.00	133,484	1.00	133,484	1.00	133,484	1.00
COMMUNICATIONS COUNSEL	80,601	1.00	81,079	1.00	81,079	1.00	81,079	1.00
MARSHAL	53,996	1.00	54,308	1.00	54,308	1.00	54,308	1.00
LIBRARIAN	36,319	0.79	46,222	1.00	46,222	1.00	46,222	1.00
JUDICIAL EXECUTIVE ASSISTANT	371,946	7.32	375,016	7.00	375,016	7.00	375,016	7.00
COMMISSION COUNSEL	79,465	1.00	77,295	1.00	84,540	1.00	84,540	1.00
CHIEF DEPUTY CLERK	71,986	1.00	71,245	1.00	74,304	1.00	74,304	1.00
DIGEST EDITOR	12,512	0.24	26,855	1.00	26,855	1.00	26,855	1.00
SECRETARY I	0	0.00	36,886	1.00	36,886	1.00	36,886	1.00
DEPUTY MARSHAL	125,875	3.21	139,923	4.00	131,231	4.00	131,231	4.00
COMPUTER INFORMATION TECH	0	0.00	44,293	1.00	44,293	1.00	44,293	1.00

1/20/16 18:13

Page 1 of 94

JUDICIARY REPORT 10 FY2017 GOVERNOR RECOMMENDATION

DECISION ITEM DETAIL

ODIOIAITI IILI OITI 101 12017		COOMMEN			DEGIGIOTETI ENI DETAIL					
Budget Unit	FY 2015	FY 2015	FY 2016	FY 2016	FY 2017	FY 2017	FY 2017	FY 2017		
Decision Item	ACTUAL	ACTUAL	BUDGET	BUDGET	DEPT REQ	DEPT REQ	GOV REC	GOV REC		
Budget Object Class	DOLLAR	FTE	DOLLAR	FTE	DOLLAR	FTE	DOLLAR	FTE		
JUDICIAL PROCEEDINGS & REVIEW										
CORE										
DATA PROCESSING OFFICER	63,652	1.00	63,989	1.00	63,989	1.00	63,989	1.00		
INTERPRETIVE RESOURCE SPEC	36,589	1.00	38,221	1.00	34,356	1.00	34,356	1.00		
LIBRARIAN ASSISTANT	25,398	0.96	27,106	1.00	27,106	1.00	27,106	1.00		
ADMINISTRATIVE ASSISTANT	89,075	2.00	89,358	2.00	89,358	2.00	89,358	2.00		
COUNSEL	87,585	1.00	88,097	1.00	88,097	1.00	88,097	1.00		
TOTAL - PS	4,067,764	64.91	4,681,504	83.00	4,681,504	83.00	4,681,504	83.00		
TRAVEL, IN-STATE	50,264	0.00	138,600	0.00	138,600	0.00	138,600	0.00		
TRAVEL, OUT-OF-STATE	17,427	0.00	14,500	0.00	14,500	0.00	14,500	0.00		
FUEL & UTILITIES	176	0.00	300	0.00	300	0.00	300	0.00		
SUPPLIES	576,259	0.00	549,475	0.00	549,475	0.00	403,475	0.00		
PROFESSIONAL DEVELOPMENT	25,922	0.00	70,200	0.00	70,200	0.00	70,200	0.00		
COMMUNICATION SERV & SUPP	162,396	0.00	111,209	0.00	111,209	0.00	111,209	0.00		
PROFESSIONAL SERVICES	72,906	0.00	84,400	0.00	84,400	0.00	84,400	0.00		
HOUSEKEEPING & JANITORIAL SERV	3,237	0.00	6,000	0.00	6,000	0.00	6,000	0.00		
M&R SERVICES	41,029	0.00	45,000	0.00	45,000	0.00	45,000	0.00		
COMPUTER EQUIPMENT	46,102	0.00	26,900	0.00	26,900	0.00	26,900	0.00		
MOTORIZED EQUIPMENT	30,499	0.00	20,000	0.00	20,000	0.00	20,000	0.00		
OFFICE EQUIPMENT	11,473	0.00	19,000	0.00	19,000	0.00	19,000	0.00		
OTHER EQUIPMENT	8,774	0.00	15,000	0.00	15,000	0.00	15,000	0.00		
PROPERTY & IMPROVEMENTS	5,093	0.00	5,000	0.00	5,000	0.00	5,000	0.00		
BUILDING LEASE PAYMENTS	38,957	0.00	32,525	0.00	32,525	0.00	32,525	0.00		
EQUIPMENT RENTALS & LEASES	2,493	0.00	9,962	0.00	9,962	0.00	9,962	0.00		
MISCELLANEOUS EXPENSES	13,658	0.00	13,438	0.00	13,438	0.00	13,438	0.00		
REBILLABLE EXPENSES	0	0.00	600	0.00	600	0.00	600	0.00		
TOTAL - EE	1,106,665	0.00	1,162,109	0.00	1,162,109	0.00	1,016,109	0.00		
PROGRAM DISTRIBUTIONS	4,046,930	0.00	0	0.00	0	0.00	0	0.00		

JUDICIARY REPORT 10 FY2017 GOVERNOR RECOMMENDATION DECISION ITEM DETAIL												
Budget Unit	FY 2015	FY 2015	FY 2016	FY 2016	FY 2017	FY 2017	FY 2017	FY 2017				
Decision Item	ACTUAL	ACTUAL	BUDGET	BUDGET	DEPT REQ	DEPT REQ	GOV REC	GOV REC				
Budget Object Class	DOLLAR	FTE	DOLLAR	FTE	DOLLAR	FTE	DOLLAR	FTE				
JUDICIAL PROCEEDINGS & REVIEW												
CORE												
REFUNDS	2,543	0.00	300	0.00	300	0.00	300	0.00				
TOTAL - PD	4,049,473	0.00	300	0.00	300	0.00	300	0.00				
GRAND TOTAL	\$9,223,902	64.91	\$5,843,913	83.00	\$5,843,913	83.00	\$5,697,913	83.00				
GENERAL REVENUE	\$4,993,775	62.31	\$5,193,728	75.00	\$5,193,728	75.00	\$5,047,728	75.00				
FEDERAL FUNDS	\$124,406	2.60	\$500,185	8.00	\$500,185	8.00	\$500,185	8.00				
OTHER FUNDS	\$4,105,721	0.00	\$150,000	0.00	\$150,000	0.00	\$150,000	0.00				

JUDICIARY					Budget Unit	11095C					
Supreme Court	of Missouri				-						
Law Clerk Recr	uitment and Reten	tion (#11000	06)		House Bill 1	12.300					
1. AMOUNT OF	REQUEST										
	FY	2017 Budget	Request			FY 2017 Governor's Recommendation					
	GR	Federal	Other	Total		GR	Federal	Other	Total		
PS	78,372	0	0	78,372	PS -	0	0	0	0		
EE	0	0	0	0	EE	0	0	0	0		
PSD	0	0	0	0	PSD	0	0	0	0		
Total	78,372	0	0	78,372	Total =	0	0	0	0		
FTE	0.00	0.00	0.00	0.00	FTE	0.00	0.00	0.00	0.00		
Est. Fringe	41,929	0	0	41,929	Est. Fringe	0	0	0	0		
Note: Fringes bu	udgeted in House B	Il 5 except for	certain fringe	S	Note: Fringes	budgeted in Ho	ouse Bill 5 exc	cept for certain	n fringes		
budgeted directly	y to MoDOT, Highwa	ay Patrol, and	Conservation		budgeted directly to MoDOT, Highway Patrol, and Conservation.						
Other Funds:					Other Funds:						
2. THIS REQUE	ST CAN BE CATE	ORIZED AS:									
	New Legislation			Ne	w Program		Fu	und Switch			
	Federal Mandate		_	Pro	ogram Expansion	_	C	ost to Continu	е		
					Space Request Equipment Replacement						
	X Pay Plan Ot			or:							

The Supreme Court of Missouri requests adequate funding to hire well qualified law clerks and to retain experienced law clerks at the Court. The Court seeks law clerk candidates who are highly ranked law students or experienced attorneys. These individuals are also recruited by other entities and law firms who can offer higher starting salaries and similar benefit packages. The Court would also like to retain law clerks for longer terms in order to provide mentoring to new law clerks. The ability to offer a financial incentive to retain highly productive law clerks increases the efficiency in the judge's office.

JUDICIARY	Budget Unit	nit _11095C	
Supreme Court of Missouri			
Law Clerk Recruitment and Retention (#1100006)	House Bill	I 12.300	
		· · · · · · · · · · · · · · · · · · ·	

4. DESCRIBE THE DETAILED ASSUMPTIONS USED TO DERIVE THE SPECIFIC REQUESTED AMOUNT. (How did you determine that the requested number of FTE were appropriate? From what source or standard did you derive the requested levels of funding? Were alternatives such as outsourcing or automation considered? If based on new legislation, does request tie to TAFP fiscal note? If not, explain why. Detail which portions of the request are one-times and how those amounts were calculated.)

Recruitment offices reported for 2014 that the average starting pay for law school graduates was approximately \$60,000, the median national starting salary was \$50,000 for all attorneys and \$75,000 for private practice. Competition for top legal talent in Missouri is intense. The Court cannot compete with other organizations to obtain top quality law school graduates when higher salaries are available elsewhere. This decision item raises first year law clerks salary four steps. The Court is currently funded at 14 law clerks at \$48,156 each.

7 Law Clerk I to 29/M (B00351) 7 Law Clerk II to 29/P (B00351) \$27,552 increase \$50.820 increase proposed Law Clerk I salary \$52,092 proposed Law Clerk II salary \$55,416

Total P/S Increase:

\$78.372

BREAK DOWN THE REQUEST BY BUDGET OBJECT CLASS, JOB CLASS, AND FUND SOURCE. IDENTIFY ONE-TIME COSTS.												
	Dept Req											
	GR	GR	FED	FED	OTHER	OTHER	TOTAL	TOTAL	One-Time			
Budget Object Class/Job Class	DOLLARS	FTE	DOLLARS	FTE	DOLLARS	FTE	DOLLARS	FTE	DOLLARS			
							0	0.0				
B00351 Law Clerk	78,372						78,372	0.0				
Total PS	78,372	0.0	0	0.0	0	0.0	78,372	0.0	0			
							0					
Total EE	0		0		0		0		0			
Program Distributions							0					
Total PSD	0		0		0		0		0			
Grand Total	78,372	0.0	0	0.0	0	0.0	78,372	0.0	0			
				·		·		·				

JUDICIARY	_	Budget Unit	11095C						
Supreme Court of Missouri Law Clerk Recruitment and Retention (#110	0006)		-	House Bill	12.300				
,			<u>-</u>						
	Gov Rec	Gov Rec	Gov Rec	Gov Rec	Gov Rec	Gov Rec	Gov Rec	Gov Rec	Gov Rec
Budget Object Class/Job Class	GR DOLLARS	GR FTE	FED DOLLARS	FED FTE	OTHER DOLLARS	OTHER FTE	TOTAL DOLLARS	TOTAL FTE	One-Time DOLLARS
Budget Object Class/Job Class	DOLLARS	FIE	DOLLARS	FIE	DOLLARS	FIE.	0	0.0	DOLLARS
B00351 Law Clerk							0	0.0	
Total PS	0	0.0	0	0.0	0	0.0	0	0.0	0
							<u>0</u>		
Total EE	0		0		0		U		0
Program Distributions							<u>0</u>		
Total PSD	0		0		0		0		0
Grand Total		0.0	0	0.0	0	0.0	0	0.0	0
Grand Total		0.0		0.0	, <u> </u>	0.0		0.0	
6. PERFORMANCE MEASURES (If new deci	ision item has	an associat	ted core, sep	arately identi	fy projected p	<u>performance</u>	with & witho	out additiona	l funding.)
6a. Provide an effectiveness	measure.				6b.	Provide an	efficiency i	measure.	
N/A						N/A			
6c. Provide the number of cli	ients/individu	uals served	l, if applical	ole.	6d.		customer sa	tisfaction r	neasure, if
N/A						available. N/A			
N/A						IN/A			
7. STRATEGIES TO ACHIEVE THE PERFOR	MANCE MEAS	SUREMENT	TARGETS:						
N/A									

JUDICIARY REPORT 10 FY2017 GO	OVERNOR RECOMMENDATION					DECISION ITEM DE		
Budget Unit	FY 2015	FY 2015	FY 2016	FY 2016	FY 2017	FY 2017	FY 2017	FY 2017
Decision Item	ACTUAL	ACTUAL	BUDGET	BUDGET	DEPT REQ	DEPT REQ	GOV REC	GOV REC
Budget Object Class	DOLLAR	FTE	DOLLAR	FTE	DOLLAR	FTE	DOLLAR	FTE
JUDICIAL PROCEEDINGS & REVIEW								
Supreme Court Law Clerk Salary - 1100006								
LAW CLERK	C	0.00	0	0.00	78,372	0.00	0	0.00
TOTAL - PS	O	0.00	0	0.00	78,372	0.00	0	0.00
GRAND TOTAL	\$0	0.00	\$0	0.00	\$78,372	0.00	\$0	0.00
GENERAL REVENUE	\$0	0.00	\$0	0.00	\$78,372	0.00		0.00
FEDERAL FUNDS	\$0	0.00	\$0	0.00	\$0	0.00		0.00
OTHER FUNDS	\$0	0.00	\$0	0.00	\$0	0.00		0.00

Judiciary					Budget Unit _	11095C			
Supreme Court Marshal Staff U	of Missouri pgrade (#1100007)				House Bill	12.300			
1. AMOUNT OF	REQUEST								
	FY 2	2017 Budget	Request			FY 2017	7 Governor's	Recommend	lation
	GR	Federal	Other	Total		GR	Federal	Other	Total
PS	48,000	0	0	48,000	PS	0	0	0	0
EE	42,000	0	0	42,000	EE	0	0	0	0
PSD	0	0	0	0	PSD	0	0	0	0
TRF	0	0	0	0	TRF	0	0	0	0
Total	90,000	0	0	90,000	Total =	0	0	0	0
FTE	1.50	0.00	0.00	1.50	FTE	0.00	0.00	0.00	0.00
Est. Fringe	28,252	0	0	28,252	Est. Fringe	0	0	0	0
Note: Fringes bu	idgeted in House Bi	ll 5 except for	certain fringe	S	Note: Fringes	budgeted in F	House Bill 5 ex	cept for certa	in fringes
budgeted directly	v to MoDOT, Highwa	y Patrol, and	Conservation) <u>.</u>	budgeted direc	tly to MoDOT	, Highway Pat	trol, and Cons	ervation.
Other Funds:					Other Funds:				
2. THIS REQUE	ST CAN BE CATEG	ORIZED AS							
	New Legislation				New Program	_	F	Fund Switch	
	Federal Mandate		_	Χ	Program Expansion	_		Cost to Contin	ue
	GR Pick-Up				Space Request	_	E	Equipment Re	placement
	Pay Plan				Other:	_			

Judiciary	Budget Unit 11095C
Supreme Court of Missouri	
Marshal Staff Upgrade (#1100007)	House Bill 12.300
	OR ITEMS CHECKED IN #2. INCLUDE THE FEDERAL OR STATE STATUTORY OR
CONSTITUTIONAL AUTHORIZATION FOR THIS PROGRAM.	
Missouri. The Attorney General maintains offices in the Supreme Court begovernment employees conduct business in the building. Screenings of videliveries are monitored by the Marshal's office. A recent study conducted increase in training and certification efforts. The study discussed various service Office writes, "It is readily apparent to the authors of this report the possess an above average potential to inspire similar inappropriate directions. Supreme Court Marshal's staff is one marshal, two deputy marshals and precification of the marshal staff as recommended by the United States Marshal's staff as recommended by the United States Marshal's staff is one marshal staff as recommended by the United States Marshal's staff is one marshal staff as recommended by the United States Marshal's staff is one marshal staff as recommended by the United States Marshal's staff is one marshal staff as recommended by the United States Marshal's staff is one marshal staff is staff in the staff in the staff is staff in the staff is staff in the staff	the Supreme Court building is a symbol for the; judicial branch of government for the State of uilding as well. The Supreme Court building allows visitors on a daily basis. Citizens and visitors, employees and staff are conducted during business hours, and parking lots and do by the United States Marshal Service recommends an increase in staff and substantial types of threats occurring in the United States. In the report, the United States Marshal that the high profile missions which are conducted on a daily basis in your facility definitively ions of interest to both offices of the Supreme Court and Attorney General". Current level of part-time marshals when needed. Efforts have been initiated to increase the training and arshal Service office. The Marshal's staff level is seriously impacted when a current staff rances that should be monitiored on a continuous basis in addition to many other duties of the
4. DESCRIBE THE DETAILED ASSUMPTIONS USED TO DERIVE THE	SPECIFIC REQUESTED AMOUNT. (How did you determine that the requested number
of FTE were appropriate? From what source or standard did you der	ive the requested levels of funding? Were alternatives such as outsourcing or
automation considered? If based on new legislation, does request tie	e to TAFP fiscal note? If not, explain why. Detail which portions of the request are one-
times and how those amounts were calculated.)	
Three part time deputy marshal positions	¢48,000
Three part-time deputy marshal positions	\$48,000 \$33,500
Training, repositioning and certification for marshal staff	\$32,500 \$6,000
Contract security for special events	\$6,000 \$3,500
Equipment for additional marshal staff	<u>\$3,500</u>
Total Cost	\$90,000

Judiciary	Budget Unit 11095C	
Supreme Court of Missouri		
Marshal Staff Upgrade (#1100007)	House Bill12.300	
	·	

	Dept Req								
	GR	GR	FED	FED	OTHER	OTHER	TOTAL	TOTAL	One-Time
Budget Object Class/Job Class	DOLLARS	FTE	DOLLARS	FTE	DOLLARS	FTE	DOLLARS	FTE	DOLLARS
Deputy Marshall	48,000	1.5					48,000	1.5	
Total PS	\$48,000	1.5	0	0.0	0	0.0	48,000	1.5	
In-State Travel	\$12,500						12,500		
Professional Services	\$26,000						26,000		
Other Equipment	\$3,500						3,500		
Total EE	\$42,000		0	•	0		42,000	•	
Program Distributions							0		
Total PSD	\$0		0	'	0	•	0	•	
Transfers									
Total TRF	\$0		0	•	0		0	•	
Grand Total	\$90,000	1.5	0	0.0	0	0.0	90,000	1.5	

Supreme Court of Missouri			-	Budget Unit	11095C				
Marshal Staff Upgrade (#1100007)			- -	House Bill	12.300				
Budget Object Class/Job Class	Gov Rec GR DOLLARS	Gov Rec GR FTE	Gov Rec FED DOLLARS	Gov Rec FED FTE	Gov Rec OTHER DOLLARS	Gov Rec OTHER FTE	Gov Rec TOTAL DOLLARS	Gov Rec TOTAL FTE	Gov Rec One-Time DOLLARS
Deputy Marshall							0	0.0	
Total PS	0	0.0	0	0.0	0	0.0	0	0.0	C
In-State Travel Professional Services Other Equipment							0		
Total EE	0		0		0		<u>0</u>		0
Program Distributions Total PSD	0		0		0		0 0		0
Transfers Total TRF	0		0		0		0		0
Grand Total	0	0.0	0	0.0	0	0.0	0	0.0	0

Judiciary		Budget Unit	11095C	_
Supreme Cour				_
Marshal Staff l	Jpgrade (#1100007)	House Bill	12.300	_
6. PERFORMA	NCE MEASURES (If new decision item has an associated	core, separately identif	y projected	performance with & without additional funding.)
6a.	Provide an effectiveness measure.		6b.	Provide an efficiency measure.
	N/A			N/A
6c.	Provide the number of clients/individuals served, i	f applicable.	6d.	Provide a customer satisfaction measure, if available.
	All employees working in the Supreme Court building	and all visitors of the		N/A
	Supreme Court building will benefit from the security e	enhancements.		
7. STRATEGIE	S TO ACHIEVE THE PERFORMANCE MEASUREMENT TA	RGETS:		
N/A				

JUDICIARY REPORT 10 FY2017 GOVERNOR RECOMMENDATION DECISION ITEM DETAIL Budget Unit FY 2015 FY 2015 FY 2016 FY 2017 FY 2017 FY 2017 FY 2016 FY 2017 **Decision Item ACTUAL ACTUAL BUDGET BUDGET GOV REC GOV REC DEPT REQ DEPT REQ Budget Object Class DOLLAR** FTE **DOLLAR** FTE **DOLLAR** FTE DOLLAR FTE **JUDICIAL PROCEEDINGS & REVIEW** Supreme Court Marshal Staff - 1100007 MARSHAL 0 0.00 0 0.00 48,000 1.50 0 0.00 **TOTAL - PS** 0 0 0.00 48,000 1.50 0 0.00 0.00 TRAVEL, IN-STATE 0 0 0.00 12,500 0.00 0 0.00 0.00 0 26,000 0 PROFESSIONAL SERVICES 0 0.00 0.00 0.00 0.00 OTHER EQUIPMENT 0 0 0.00 0 0.00 3,500 0.00 0.00 TOTAL - EE 0 0.00 0 0.00 42,000 0.00 0 0.00 **GRAND TOTAL** \$0 0.00 \$0 0.00 \$90,000 1.50 \$0 0.00 **GENERAL REVENUE** \$0 \$0 0.00 0.00 \$90,000 1.50 0.00 FEDERAL FUNDS \$0 \$0 0.00 0.00 0.00 0.00 \$0 **OTHER FUNDS** \$0 0.00 \$0 0.00 \$0 0.00 0.00

Judiciary					Budget Unit	11095C			
Supreme Court					_				
State Law Libra	ry (#1100008)				House Bill _	12.300			
1. AMOUNT OF	REQUEST								
	F	Y 2017 Budget	Request			FY 2017	Governor's R	ecommenda	ition
	GR	Federal	Other	Total		GR	Fed	Other	Total
PS	0	0	0	0	PS	0	0	0	0
EE	200,000	0	0	200,000	EE	0	0	0	0
PSD	0	0	0	0	PSD	0	0	0	0
Total	200,000	0	0	200,000	Total =	0	0	0	0
FTE	0.00	0.00	0.00	0.00	FTE	0.00	0.00	0.00	0.00
Est. Fringe	0	0	0	0	Est. Fringe	0	0	0	0
Note: Fringes b	udgeted in House	Bill 5 except for	certain fringe	es .	Note: Fringes b	oudgeted in Ho	use Bill 5 exc	ept for certair	n fringes
budgeted directly	y to MoDOT, High	way Patrol, and	Conservation	7.	budgeted direct	ly to MoDOT, i	Highway Patro	ol, and Conse	ervation.
Other Funds:					Other Funds:				
2. THIS REQUE	ST CAN BE CATI	EGORIZED AS	1						
	New Legislation			Ne	w Program		Fu	nd Switch	
Federal Mandate Pro			gram Expansion		X Co	st to Continu	е		
GR Pick-Up Spa			ace Request		Ec	juipment Rep	lacement		
	Pay Plan		-	Oth	ner:				

The Missouri Supreme Court Library is the Official State Law Library of Missouri. The library has a collection of over 110,000 volumes, which include several rare sources. Legal research services are provided to the Missouri Judiciary, Missouri Legislature and staff, Missouri elected officials, state agencies, other libraries, foreign countries and the general public. The Office of Senate Research and the Office of the House of Representatives Research will also benefit greatly from the increase in funding, gaining access to additional resources provided by the State Law Library.

Judiciary	_ Budget Unit <u>11095C</u>
Supreme Court	
State Law Library (#1100008)	House Bill 12.300
of FTE were appropriate? From what source or standard did you deri	SPECIFIC REQUESTED AMOUNT. (How did you determine that the requested number ive the requested levels of funding? Were alternatives such as outsourcing or e to TAFP fiscal note? If not, explain why. Detail which portions of the request are one-
materials consists of hard bound books, periodicals, supplements and electhe digital material continues to escalate in cost. In the past seven years coperate the law library comes from the Supreme Court expense and equip since fiscal year 2008. Maintaining the current level of subscriptions and expense are continuous continuous.	torneys, judges, government agencies and the general public. The law library resource ctronic reference access. Subscriptions to the reference material and electronic access to costs to maintain the law library have risen approximately thirty-five percent. The cost to ment (E&E) appropriation #0033. Funding for this appropriation has remained the same electronic access requires approximately sixty-eight percent of the Court's E&E appropriation. tes in an effort to offset the inflationary increases passed on by our vendors.
Continuing to reduce the number of reference materials update each year reliable and reasonable source of funding in order to maintain the basic res	has had a dramtic impact on the quality of the law library. The law library must have a esources that remain.
The physical reference materials in the Library continue to age. Without privile will rapidly deteriorate. Older books need to be re-bound or properly preparation.	proper funding to continue a maintenance program on this aging collection, valuable materials pared for archival storage.
The Court can no longer afford to offset the law library funding with money	y flexed from other sources.

Judiciary	Budget Unit 11095C
Supreme Court	· · · · · · · · · · · · · · · · · · ·
State Law Library (#1100008)	House Bill 12.300

•			•						
5. BREAK DOWN THE REQUEST BY E									
	Dept Req	Dept Rec							
	GR	GR	FED	FED	OTHER	OTHER	TOTAL	TOTAL	One-Time
Budget Object Class/Job Class	DOLLARS	FTE	DOLLARS	FTE	DOLLARS	FTE	DOLLARS	FTE	DOLLARS
							0	0.0	
Total PS	0	0.0	0	0.0	0	0.0	0	0.0	
							0		
Supplies and subscriptions	130,000						130,000		
Comm. Services & Supplies	70,000						70,000		
Total EE	200,000		0		0		200,000		1
 Program Distributions							0		
Total PSD						•	0		
Grand Total	200,000	0.0	0	0.0	0	0.0	200,000	0.0	(
	Gov Rec								
	GR GR	GR	FED	FED	OTHER	OTHER	TOTAL	TOTAL	One-Time
Budget Object Class/Job Class	DOLLARS	FTE	DOLLARS	FTE	DOLLARS	FTE	DOLLARS	FTE	DOLLARS
Budget Object Class/Job Class	DOLLARS	rie_	DOLLARS	FIE .	DOLLARS	rie_	0	0.0	
Total PS	0	0.0	0	0.0	0	0.0	0	0.0	
	·	0.0	J	0.0	Ū	0.0	J	0.0	
Supplies and subscriptions							0		
Comm. Services & Supplies							0		
Total EE						•	0		
							0		
Total PSD	0		0		0		0		1
Grand Total	0	0.0	0	0.0	0	0.0	0	0.0	

Judiciary		Budget Unit	11095C	
Supreme C	ourt	•		_
State Law Library (#1100008)		House Bill	12.300	_
6. PERFOR	RMANCE MEASURES (If new decision item has an associated core, se	eparately identify	/ projected	performance with & without additional funding.)
6a.	Provide an effectiveness measure. N/A		6b.	Provide an efficiency measure. N/A
6c.	Provide the number of clients/individuals served, if applic	able.	6d.	Provide a customer satisfaction measure, if available.
	Missouri Judiciary, Missouri Legislature, Elected Officials,			N/A
	government agencies and general public			
7. STRATE	GIES TO ACHIEVE THE PERFORMANCE MEASUREMENT TARGETS:			
N/A				

JUDICIARY REPORT 10 FY2017 GOVERNOR RECOMMENDATION DECISION ITEM DETAIL Budget Unit FY 2015 FY 2015 FY 2016 FY 2017 FY 2017 FY 2017 FY 2017 FY 2016 **Decision Item ACTUAL ACTUAL BUDGET BUDGET DEPT REQ GOV REC GOV REC DEPT REQ Budget Object Class DOLLAR** FTE **DOLLAR** FTE **DOLLAR** FTE DOLLAR FTE **JUDICIAL PROCEEDINGS & REVIEW** Supreme Court Law Library - 1100008 **SUPPLIES** 0 0.00 0 0.00 130,000 0.00 0 0.00 **COMMUNICATION SERV & SUPP** 0 0.00 0 0.00 70,000 0.00 0 0.00 TOTAL - EE 0 0.00 0 0.00 200,000 0.00 0 0.00 **GRAND TOTAL** \$0 0.00 \$0 0.00 \$200,000 0.00 \$0 0.00 **GENERAL REVENUE** \$0 0.00 \$0 0.00 \$200,000 0.00 0.00 FEDERAL FUNDS \$0 0.00 \$0 0.00 \$0 0.00 0.00 OTHER FUNDS \$0 0.00 \$0 0.00 \$0 0.00 0.00

PROGRAM DESCRIPTION

Judiciary	
Supreme Court	
Supreme Court	

	Supreme	Total
	Court	
GR	\$5,193,728	\$5,193,728
FEDERAL	\$125,000	\$125,000
OTHER	\$59,000	\$59,000
TOTAL	\$5,377,728	\$5,377,728

1. What does this program do?

- Seven judges serve on the Supreme Court of Missouri, who sit en banc, but are authorized to sit in divisions of not less than three.
- The chief justice presides over the Court and handles many administrative details. Traditionally, the chief justice is the spokesperson for the Missouri judiciary.
- The Court hears and determines cases of statewide significance and concern.
- The Court promulgates rules and instructions for use in all Missouri courts.
- The court clerk en banc's office carries out day-to-day staff functions, provides legal and administrative assistance to the Court's boards and commissions, oversees the official roll of attorneys licensed in Missouri, provides administrative assistance to the State Board of Law Examiners, supervises the annual enrollment and testing of the certified court reporters, and provides fiscal support to offices and programs within the Supreme Court.
- The Court maintains Missouri's official state law library, housing legal reference materials and resources along with many rare books and documents.
- 2. What is the authorization for this program, i.e., federal or state statute, etc.? (Include the federal program number, if applicable.)

Missouri Constitution article V, section 1

3. Are there federal matching requirements? If yes, please explain.

No.

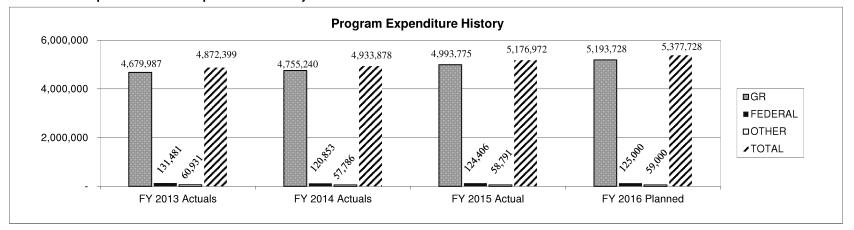
4. Is this a federally mandated program? If yes, please explain.

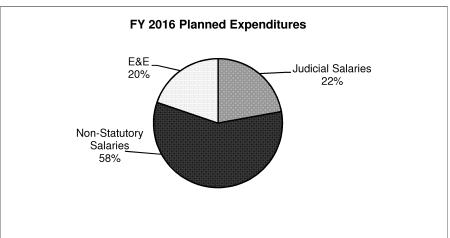
No.

PROGRAM DESCRIPTION

Judiciary
Supreme Court
Supreme Court

5. Provide actual expenditures for the prior three fiscal years.





6. What are the sources of the "Other " funds?

Supreme Court Publications Revolving Fund

PROGRAM DESCRIPTION

Judiciary	
Supreme Court	
Supreme Court	
7a. Provide an effectiveness measure. See page 83	7b. Provide an efficiency measure. See page 83
7c. Provide the number of clients/individuals served (if applicable). Numerous attorneys and the general public.	7d. Provide a customer satisfaction measure, if available. All requests for appeals are given due consideration.

0.00

\$7,741

DECISION ITEM SUMMARY JUDICIARY REPORT 9 FY2017 GOVERNOR RECOMMENDATION Budget Unit Decision Item FY 2015 FY 2015 FY 2016 FY 2016 FY 2017 FY 2017 FY 2017 FY 2017 **ACTUAL ACTUAL BUDGET BUDGET DEPT REQ GOV REC GOV REC Budget Object Summary DEPT REQ DOLLAR** FTE **DOLLAR** FTE DOLLAR FTE **DOLLAR** FTE APPELLATE JUDICIAL COMM CORE **EXPENSE & EQUIPMENT** GENERAL REVENUE 3,877 0.00 7,741 0.00 7,741 0.00 7,741 0.00 3,877 7,741 0.00 7,741 0.00 7,741 0.00 TOTAL - EE 0.00 **TOTAL** 3,877 0.00 7,741 0.00 7,741 0.00 7,741 0.00

\$7,741

0.00

0.00

\$7,741

0.00

\$3,877

GRAND TOTAL

CORE DECISION ITEM

Judiciary					Budget Unit	15050C			
Appellate Judic Core	ial Commission				House Bill	12.300			
1. CORE FINAN	ICIAL SUMMARY								
	FY	′ 2017 Budge	t Request			FY 2017	Governor's R	ecommenda	tion
	GR	Federal	Other	Total		GR	Federal	Other	Total
PS	0	0	0	0	PS	0	0	0	0
EE	7,741	0	0	7,741	EE	7,741	0	0	7,741
PSD	0	0	0	0	PSD	0	0	0	0
Total	7,741	0	0	7,741	Total	7,741	0	0	7,741
FTE	0.00	0.00	0.00	0.00	FTE	0.00	0.00	0.00	0.00
Est. Fringe	0	0	0	0	Est. Fringe	0	0	0	0
•	udgeted in House E		•		Note: Fringes b	•		•	•
budgeted directly	y to MoDOT, Highw	ay Patrol, and	l Conservatio	า.	budgeted directl	y to MoDOT, H	lighway Patrol	, and Conser	vation.
Other Funds:					Other Funds:				

2. CORE DESCRIPTION

Article V, section 25(d) of the Missouri Constitution establishes the duty of the Appellate Judicial Commission as nominating candidates for vacancies on the Supreme Court of Missouri and the Missouri Court of Appeals. This constitutional mandate includes the election of an attorney to serve on the commission, conducted in one of the three districts of the Missouri Court of Appeals on a rotating basis, every two years. The most recent election was conducted in FY 2014. The commission meets only when a vacancy occurs and it is necessary to make nominations to the Governor. Commission members do not receive salaries, but funds are needed to pay travel and operation expenses necessary for the work of the commission.

3. PROGRAM LISTING (list programs included in this core funding)

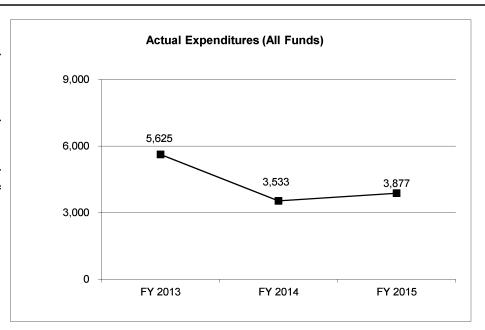
No programs are included in this core funding.

CORE DECISION ITEM

Judiciary	Budget Unit 15050C
Appellate Judicial Commission	
Core	House Bill12.300

4. FINANCIAL HISTORY

	FY 2013 Actual	FY 2014 Actual	FY 2015 Actual	FY 2016 Current Yr.
Appropriation (All Funds)	7,741	7,741	7,741	7,741
Less Reverted (All Funds)	0	0	0	N/A
Less Restricted (All Funds)	0	0	0	N/A
Budget Authority (All Funds)	7,741	7,741	7,741	N/A
Actual Expenditures (All Funds)	5,625	3,533	3,877	N/A
Unexpended (All Funds)	2,116	4,208	3,864	N/A
Unexpended, by Fund: General Revenue Federal Other	2,116 0 0	4,208 0 0	3,864 0 0	N/A N/A N/A



NOTES:

CORE RECONCILIATION

JUDICIARY

APPELLATE JUDICIAL COMM

5. CORE RECONCILIATION

	Budget					
	Class	FTE	GR	Federal	Other	Total
TAFP AFTER VETOES						
	EE	0.00	7,741	0	0	7,741
	Total	0.00	7,741	0	0	7,741
DEPARTMENT CORE REQUEST						
	EE	0.00	7,741	0	0	7,741
	Total	0.00	7,741	0	0	7,741
GOVERNOR'S RECOMMENDED	CORE					
	EE	0.00	7,741	0	0	7,741
	Total	0.00	7,741	0	0	7,741

DECISION ITEM DETAIL

Budget Unit	FY 2015	FY 2015	FY 2016	FY 2016	FY 2017	FY 2017	FY 2017	FY 2017
Decision Item	ACTUAL	ACTUAL	BUDGET	BUDGET	DEPT REQ	DEPT REQ	GOV REC	GOV REC
Budget Object Class	DOLLAR	FTE	DOLLAR	FTE	DOLLAR	FTE	DOLLAR	FTE
APPELLATE JUDICIAL COMM								
CORE								
TRAVEL, IN-STATE	3,373	0.00	3,300	0.00	4,300	0.00	4,300	0.00
SUPPLIES	0	0.00	1,000	0.00	1,000	0.00	1,000	0.00
COMMUNICATION SERV & SUPP	0	0.00	100	0.00	100	0.00	100	0.00
PROFESSIONAL SERVICES	0	0.00	1,500	0.00	500	0.00	500	0.00
MISCELLANEOUS EXPENSES	504	0.00	1,841	0.00	1,841	0.00	1,841	0.00
TOTAL - EE	3,877	0.00	7,741	0.00	7,741	0.00	7,741	0.00
GRAND TOTAL	\$3,877	0.00	\$7,741	0.00	\$7,741	0.00	\$7,741	0.00
GENERAL REVENUE	\$3,877	0.00	\$7,741	0.00	\$7,741	0.00	\$7,741	0.00
FEDERAL FUNDS	\$0	0.00	\$0	0.00	\$0	0.00	\$0	0.00
OTHER FUNDS	\$0	0.00	\$0	0.00	\$0	0.00	\$0	0.00

INTRODUCTION

TO THE

OFFICE OF STATE COURTS ADMINISTRATOR BUDGET

Acting under the direction of the Supreme Court of Missouri, as allowed by the State Constitution (article V, section 4), the Office of State Courts Administrator (OSCA) is responsible for providing administrative, business and technology support services to the courts. The duties and responsibilities assigned to the state courts administrator's office relate to all levels of the state court system. The first state courts administrator was appointed in 1970.

Some of the ways the office assists the courts include case processing; criminal history reporting; debt collection and judgment enforcement; crime victims' rights; treatment court programming; the implementation of time standards for case disposition; and court improvement projects in the areas of child abuse and neglect, juvenile services and family preservation. The office also provides administrative and technology support, training of judicial personnel and statistical analysis. The office is organized as administrative services, court business services division and information technology services division.

The budget for the office is divided into four major components: OSCA, court improvement, statewide court automation and judicial education.

DECISION ITEM SUMMARY

Budget Unit								
Decision Item	FY 2015	FY 2015	FY 2016	FY 2016	FY 2017	FY 2017	FY 2017	FY 2017
Budget Object Summary	ACTUAL	ACTUAL	BUDGET	BUDGET	DEPT REQ	DEPT REQ	GOV REC	GOV REC
Fund	DOLLAR	FTE	DOLLAR	FTE	DOLLAR	FTE	DOLLAR	FTE
STATE COURTS ADMINISTRATOR								
CORE								
PERSONAL SERVICES								
GENERAL REVENUE	6,464,562	132.43	6,711,658	136.00	6,711,658	136.00	6,711,658	136.00
TOTAL - PS	6,464,562	132.43	6,711,658	136.00	6,711,658	136.00	6,711,658	136.00
EXPENSE & EQUIPMENT								
GENERAL REVENUE	4,849,425	0.00	4,858,910	0.00	4,858,910	0.00	4,858,910	0.00
CRIME VICTIMS COMP FUND	877,711	0.00	887,200	0.00	887,200	0.00	887,200	0.00
STATE COURT ADMIN REVOLVING	15,958	0.00	59,277	0.00	59,277	0.00	59,277	0.00
TOTAL - EE	5,743,094	0.00	5,805,387	0.00	5,805,387	0.00	5,805,387	0.00
PROGRAM-SPECIFIC								
STATE COURT ADMIN REVOLVING	0	0.00	723	0.00	723	0.00	723	0.00
TOTAL - PD	0	0.00	723	0.00	723	0.00	723	0.00
TOTAL	12,207,656	132.43	12,517,768	136.00	12,517,768	136.00	12,517,768	136.00
Pay Plan - 0000012								
PERSONAL SERVICES								
GENERAL REVENUE	0	0.00	0	0.00	0	0.00	134,233	0.00
TOTAL - PS	0	0.00	0	0.00	0	0.00	134,233	0.00
TOTAL	0	0.00	0	0.00	0	0.00	134,233	0.00
E- Courts - 1100005								
EXPENSE & EQUIPMENT								
GENERAL REVENUE	0	0.00	0	0.00	3,714,152	0.00	0	0.00
TOTAL - EE	0	0.00	0	0.00	3,714,152	0.00	0	0.00
TOTAL	0	0.00	0	0.00	3,714,152	0.00	0	0.00
GRAND TOTAL	\$12,207,656	132.43	\$12,517,768	136.00	\$16,231,920	136.00	\$12,652,001	136.00

CORE DECISION ITEM

Judiciary					Budget Unit	11101C			
Office of State C	Courts Administra	tor			_				
Core					House Bill _	12.305			
1. CORE FINAN	CIAL SUMMARY								
	FY	2017 Budge	t Request			FY 2017	Governor's R	ecommend	lation
	GR	Federal	Other	Total		GR	Federal	Other	Total
PS	6,711,658	0	0	6,711,658	PS	6,711,658	0	0	6,711,658
EE	4,858,910	0	946,477	5,805,387	EE	4,858,910	0	946,477	5,805,387
PSD	0	0	723	723	PSD	0	0	723	723
Total	11,570,568	0	947,200	12,517,768	Total =	11,570,568	0	947,200	12,517,768
FTE	136.00	0.00	0.00	136.00	FTE	136.00	0.00	0.00	136.00
Est. Fringe	3,206,137 Idgeted in House B	0	0 r certain frin	3,206,137	Est. Fringe	3,180,025 budgeted in Hou	0 ISA BIII 5 AYOO	0	3,180,025
	to MoDOT, Highw	•		٠ ,	1	tly to MoDOT, F		•	
Other Funds:	Crime Victims' Co State Courts Adm	•	, ,	•		Crime Victims' C State Courts Adn	•	, ,	

2. CORE DESCRIPTION

Acting under the direction of the Supreme Court of Missouri, the Office of State Courts Administrator is responsible for providing administrative and technical support to the courts of Missouri as they pursue a judicial system that is accessible, equitable and swift. Since the appointment of the first courts administrator in 1970, it is the office's responsibility to provide fiscal services, technical assistance, education programs, statewide automated systems, statistical information and case processing assistance to the courts.

3. PROGRAM LISTING (list programs included in this core funding)

Technical Assistance (page 152)

Court Technology (page 157)

Training (page 162)

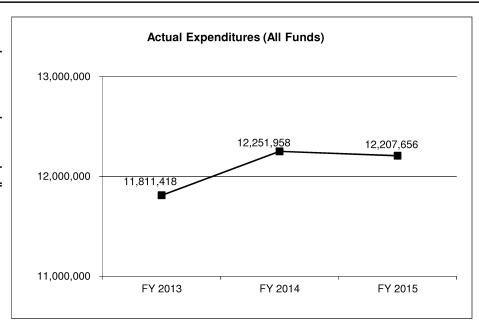
Basic Civil Legal Services (page 166)

CORE DECISION ITEM

Judiciary	Budget Unit 11101C
Office of State Courts Administrator	
Core	House Bill12.305

4. FINANCIAL HISTORY

	FY 2013 Actual	FY 2014 Actual	FY 2015 Actual	FY 2016 Current Yr.
Appropriation (All Funds)	8,279,475	12,464,635	12,529,584	12,529,584
Less Reverted (All Funds)	3,539,060	0	0	N/A
Less Restricted (All Funds)	0	0	0	N/A
Budget Authority (All Funds)	11,818,535	12,464,635	12,529,584	12,529,584
Actual Expenditures (All Funds)	11,811,418	12,251,958	12,207,656	N/A
Unexpended (All Funds)	7,117	212,677	321,928	N/A
Unexpended, by Fund:				
General Revenue	4,433	84,130	268,397	N/A
Federal	0	0	N/A	N/A
Other	2,684	128,547	53,531	N/A



NOTES:

The Judiciary's FY 2013 General Revenue core reduction was placed in OSCA with the understanding that the Judiciary would be allowed to allocate the reduction across the entire Judiciary. \$3,534,060 was allocated back into OSCA from other areas of the judiciary.

In FY13, \$5,000 from Other Funds was transferred from the Cirucit Court to the Office of State Courts to cover Interpreter training cost.

CORE RECONCILIATION

JUDICIARY

STATE COURTS ADMINISTRATOR

5. CORE RECONCILIATION

	Budget						
	Class	FTE	GR	Federal	Other	Total	Ε
TAFP AFTER VETOES							
	PS	136.00	6,711,658	0	0	6,711,658	
	EE	0.00	4,858,910	0	946,477	5,805,387	
	PD	0.00	0	0	723	723	
	Total	136.00	11,570,568	0	947,200	12,517,768	
DEPARTMENT CORE REQUEST							
	PS	136.00	6,711,658	0	0	6,711,658	
	EE	0.00	4,858,910	0	946,477	5,805,387	
	PD	0.00	0	0	723	723	
	Total	136.00	11,570,568	0	947,200	12,517,768	
GOVERNOR'S RECOMMENDED	CORE						
	PS	136.00	6,711,658	0	0	6,711,658	
	EE	0.00	4,858,910	0	946,477	5,805,387	
	PD	0.00	0	0	723	723	
	Total	136.00	11,570,568	0	947,200	12,517,768	-

BUDGET UNIT NUMBER: 11101C

DEPARTMENT: Judiciary

BUDGET UNIT NAME: Office of State Courts Administrator

DIVISION: Office of State Courts Administrator

1. Provide the amount by fund of personal service flexibility and the amount by fund of expense and equipment flexibility you are requesting in dollar and percentage terms and explain why the flexibility is needed. If flexibility is being requested among divisions, provide the amount by fund of flexibility you are requesting in dollar and percentage terms and explain why the flexibility is needed.

DEPARTMENT REQUEST

General Revenue

PS \$ 6,711,658 100% E&E \$ 4,858,910 100%

2. Estimate how much flexibility will be used for the budget year. How much flexibility was used in the Prior Year Budget and the Current Year Budget? Please specify the amount.

			CURRENT YEAR	BUDGET REQUEST				
PRIOR YEAR			ESTIMATED AMOUNT OF	ESTIMATED AMOUNT OF				
	ACTUAL AMOUNT OF FL	EXIBILITY USED	FLEXIBILITY THAT WILL BE USED	FLEXIBILITY THAT WILL BE USED				
Gene	ral Revenue		HB 12.305 language allows for up to 100% flexibility	100% flexibility is being requested for FY 2017. The Judiciary				
PS	(\$200,000)	-2.97%	between personal service and expense and	will use these funds to fulfill their constitutional and statutory				
E&E	\$200,000	35.18%	equipment. OSCA does not have an estimate of the amount of flexibility that might be used in FY 2016.	responsibilities.				

3. Please explain how flexibility was used in the prior and/or current years.

PRIOR YEAR	CURRENT YEAR
EXPLAIN ACTUAL USE	EXPLAIN PLANNED USE
Funds were used for legal research, training and supplies.	Flex will be used by the Judiciary to fulfill their constitutional and statutory
	responsibilities.

DECISION ITEM DETAIL

Budget Unit	FY 2015	FY 2015	FY 2016	FY 2016	FY 2017	FY 2017	FY 2017	FY 2017
Decision Item	ACTUAL	ACTUAL	BUDGET	BUDGET	DEPT REQ	DEPT REQ	GOV REC	GOV REC
Budget Object Class	DOLLAR	FTE	DOLLAR	FTE	DOLLAR	FTE	DOLLAR	FTE
STATE COURTS ADMINISTRATOR								
CORE								
ADMINISTRATOR	108,793	0.97	126,395	1.00	125,717	1.00	125,717	1.00
DEP ST CT ADM AND DIVISION DIR	95,930	1.00	96,967	1.00	96,447	1.00	96,447	1.00
DIVISION DIRECTOR	95,930	1.00	96,967	1.00	96,447	1.00	96,447	1.00
PROGRAM MANAGER	67,332	1.00	0	0.00	0	0.00	0	0.00
PROGRAM COORDINATOR I	66,632	1.28	0	0.00	0	0.00	0	0.00
PROGRAM COORDINATOR II	33,869	0.63	0	0.00	0	0.00	0	0.00
PROGRAM SPECIALIST I	21,748	0.66	0	0.00	0	0.00	0	0.00
PROGRAM SPECIALIST II	34,945	0.96	0	0.00	0	0.00	0	0.00
PROGRAM SPECIALIST III	56,717	1.39	0	0.00	0	0.00	0	0.00
PROGRAM SPECIALIST IV	47,954	1.00	0	0.00	0	0.00	0	0.00
SUPPORT SPECIALIST III	35,013	0.75	0	0.00	0	0.00	0	0.00
SUPPORT SPECIALIST II	15,960	0.38	0	0.00	0	0.00	0	0.00
SUPPORT SPECIALIST I	4,566	0.13	0	0.00	0	0.00	0	0.00
SUPPORT TECHNICIAN I	7,731	0.25	0	0.00	0	0.00	0	0.00
SUPPORT TECHNICIAN II	8,357	0.25	0	0.00	0	0.00	0	0.00
SUPPORT TECHNICIAN III	5,286	0.13	0	0.00	0	0.00	0	0.00
EXECUTIVE ASSISTANT	4,731	0.13	0	0.00	0	0.00	0	0.00
SR ADMINISTRATIVE ASSISTANT	21,312	0.75	0	0.00	0	0.00	0	0.00
SR EXECUTIVE ASSISTANT	5,382	0.13	0	0.00	0	0.00	0	0.00
CLERK I	0	0.00	43,085	3.90	42,854	2.90	42,854	2.90
CLERK III	2,648	0.09	0	0.00	0	0.00	0	0.00
TECHNICAL ASST	4,107	0.13	0	0.00	0	0.00	0	0.00
TEMPORARY APPOINTMENT	769	0.01	0	0.00	0	0.00	0	0.00
INFO TECHNOLOGY MANAGER	35,250	0.50	0	0.00	0	0.00	0	0.00
INVENTORY SPECIALIST	44,064	1.00	44,542	1.00	44,304	1.00	44,304	1.00
IT TECHNICAL TRAINEE	27,404	0.88	0	0.00	0	0.00	0	0.00
CUSTOMER SUPPORT TECH SUPV	57,072	0.90	64,341	1.00	50,040	1.00	50,040	1.00
CUSTOMER SUPPORT TECH	195,382	5.70	234,176	6.00	198,732	6.00	198,732	6.00
INFO SECURITY SUPV	58,590	1.00	59,225	1.00	58,908	1.00	58,908	1.00
INFO SECURITY SPECIALIST	44,916	1.00	45,411	1.00	46,068	1.00	46,068	1.00
SERVER ADMINISTRATION SUPV	109,351	1.79	61,663	1.00	62,664	1.00	62,664	1.00
SYSTEM ADMINISTRATOR	91,106	1.79	51,383	1.00	52,092	1.00	52,092	1.00

1/20/16 18:13

im_didetail

DECISION ITEM DETAIL

Budget Unit Decision Item	FY 2015 ACTUAL	FY 2015 ACTUAL	FY 2016 BUDGET	FY 2016 BUDGET	FY 2017 DEPT REQ	FY 2017 DEPT REQ	FY 2017 GOV REC	FY 2017 GOV REC
Budget Object Class	DOLLAR	FTE	DOLLAR	FTE	DOLLAR	FTE	DOLLAR	FTE
	DOLLAII	1115	DOLLAII	115	DOLLAII	1115	DOLLAII	116
STATE COURTS ADMINISTRATOR								
CORE								
SR SYSTEM ADMINISTRATOR	187,116	3.40	167,144	3.00	166,248	3.00	166,248	3.00
COMPUTER SUPPORT ENGINEER	72,394	1.83	0	0.00	0	0.00	0	0.00
SR COMPUTER SUPPORT ENGINEER	161,885	3.13	244,563	5.00	237,996	5.00	237,996	5.00
COMPUTER SUPPORT TECH	13,247	0.41	0	0.00	0	0.00	0	0.00
SR COMPUTER SUPPORT TECH	119,222	3.37	151,001	3.00	144,432	3.00	144,432	3.00
NETWORK SUPV	55,445	0.91	61,663	1.00	62,664	1.00	62,664	1.00
NETWORK ADMINISTRATOR	51,813	1.00	52,373	1.00	53,208	1.00	53,208	1.00
PROGRAMMER SUPV	130,014	2.00	131,433	2.00	132,084	2.00	132,084	2.00
PROGRAMMER	132,519	3.08	139,239	3.00	133,932	3.00	133,932	3.00
SR PROGRAMMER	163,380	3.17	204,436	4.00	202,548	4.00	202,548	4.00
PRINCIPAL PROGRAMMER	57,432	1.00	58,055	1.00	57,744	1.00	57,744	1.00
APPLICATION SUPV	53,996	1.00	59,225	1.00	56,520	1.00	56,520	1.00
SOFTWARE ENGINEER	40,951	1.00	45,411	1.00	42,708	1.00	42,708	1.00
SR SOFTWARE ENGINEER	102,636	2.00	103,756	2.00	104,184	2.00	104,184	2.00
APPLICATION SUPPORT TECH	46,679	1.00	42,166	1.00	36,888	1.00	36,888	1.00
SR APPLICATION SUPPORT TECH	46,679	1.00	94,370	2.00	93,864	2.00	93,864	2.00
SR QUALITY ASSUR SPECIALIST	46,679	1.00	47,185	1.00	46,932	1.00	46,932	1.00
DATA SYSTEMS SUPV	69,242	1.00	69,999	1.00	69,612	1.00	69,612	1.00
DATABASE SPECIALIST	44,916	1.00	45,411	1.00	46,068	1.00	46,068	1.00
SR DATABASE ADMINISTRATOR	56,215	1.00	56,825	1.00	57,744	1.00	57,744	1.00
APP AND SUPT DEV MGR	66,140	0.88	76,357	1.00	77,556	1.00	77,556	1.00
DESKTOP & DEVICE SPT MGR	64,711	0.88	74,717	1.00	75,948	1.00	75,948	1.00
INTEGRATED SVCS MGR	62,012	0.88	71,592	1.00	72,768	1.00	72,768	1.00
SERVER ADMIN MGR	66,140	0.88	76,357	1.00	77,556	1.00	77,556	1.00
ADMINISTRATIVE SUPPORT I	28,898	0.88	33,371	1.00	33,180	1.00	33,180	1.00
ADMINISTRATIVE SPECIALIST I	222,710	6.84	266,641	8.00	264,516	8.00	264,516	8.00
ADMINISTRATIVE SPECIALIST II	92,010	2.63	106,235	3.00	110,265	3.00	110,265	3.00
ADMINISTRATIVE SPECIALIST III	39,327	0.88	45,411	1.00	46,068	1.00	46,068	1.00
MANAGEMENT ANALYST I	32,127	0.88	0	0.00	0	0.00	0	0.00
BUDGET MANAGEMENT ANALYST I	31,130	0.79	40,610	1.00	40,380	1.00	40,380	1.00
CONTRACTS MGMT ANALYST I	23,945	0.60	40,610	1.00	41,172	1.00	41,172	1.00
COURT SERVICES MGMT ANALYST I	287,429	7.35	325,662	8.00	325,416	8.00	325,416	8.00

1/20/16 18:13

Page 15 of 94 im_didetail

DECISION ITEM DETAIL

Budget Unit Decision Item	FY 2015 ACTUAL	FY 2015 ACTUAL	FY 2016 BUDGET	FY 2016 BUDGET	FY 2017 DEPT REQ	FY 2017 DEPT REQ	FY 2017 GOV REC	FY 2017 GOV REC
Budget Object Class	DOLLAR	FTE	DOLLAR	FTE	DOLLAR	FTE	DOLLAR	FTE
STATE COURTS ADMINISTRATOR								
CORE								
FACILITIES MGMT ANALYST I	63,057	1.75	72,798	2.00	73,776	2.00	73,776	2.00
FISCAL MANAGEMENT ANALYST I	33,659	0.84	40,610	1.00	41,172	1.00	41,172	1.00
HR MGMT ANALYST I	28,415	0.88	33,371	1.00	39,624	1.00	39,624	1.00
JUDGE TRANSFER MGMT ANALYST I	0	0.00	37,099	1.00	40,380	1.00	40,380	1.00
PUBLICATIONS MGMT ANALYST I	4,866	0.13	0	0.00	40,380	1.00	40,380	1.00
RESEARCH MANAGEMENT ANALYST I	50,327	1.25	81,219	2.00	86,976	2.00	86,976	2.00
COURT SERVICES MGMT ANALYST II	215,648	5.16	279,080	6.60	244,577	6.60	244,577	6.60
EDUCATION MGMT ANALYST II	67,803	1.63	84,332	2.00	42,708	1.00	42,708	1.00
FISCAL MANAGEMENT ANALYST II	38,581	0.88	44,543	1.00	45,156	1.00	45,156	1.00
PUBLICATIONS MGMT ANALYST II	5,243	0.13	0	0.00	42,708	1.00	42,708	1.00
RESEARCH MANAGEMENT ANALYST II	59,198	1.28	69,034	1.50	71,952	1.50	71,952	1.50
PRINCIPLE MANAGEMENT ANALYST	11,853	0.25	0	0.00	0	0.00	0	0.00
BUDG PRINCIPLE MGMT ANALYST I	44,499	0.88	51,383	1.00	52,092	1.00	52,092	1.00
CONTRACTS PRIN MGMT ANALYST I	40,120	0.88	46,328	1.00	46,932	1.00	46,932	1.00
CT SVCS PRIN MGMT ANALYST I	148,553	3.13	143,871	3.00	145,128	3.00	145,128	3.00
HR PRINCIPLE MGMT ANALYST I	40,120	0.88	46,328	1.00	46,932	1.00	46,932	1.00
PROJECTS PRIN MGMT ANALYST I	48,077	0.88	55,715	1.00	56,520	1.00	56,520	1.00
RESEARCH PRIN MGMT ANALYST I	39,307	0.79	51,383	1.00	50,040	1.00	50,040	1.00
PROJECTS PRIN MGMT ANALYST II	51,300	0.88	59,225	1.00	58,908	1.00	58,908	1.00
SUPERVISOR I	0	0.00	51,383	1.00	0	0.00	0	0.00
COURT SERVICES SUPERVISOR I	134,364	2.63	155,140	3.00	166,248	3.00	166,248	3.00
FISCAL SUPERVISOR I	2,332	0.04	0	0.00	0	0.00	0	0.00
HUMAN RESOURCES SUPERVISOR I	45,366	0.88	52,374	1.00	55,416	1.00	55,416	1.00
PUBLICATIONS UNIT SUPERVISOR I	31,976	0.63	0	0.00	55,416	1.00	55,416	1.00
PRE-TRIAL/PROB SVC SUPV I	32,802	0.67	51,384	1.00	53,208	1.00	53,208	1.00
RESEARCH SUPERVISOR I	4,618	0.08	0	0.00	58,908	1.00	58,908	1.00
COURT SERVICES SUPERVISOR II	51,300	0.88	59,227	1.00	60,120	1.00	60,120	1.00
GRANTS SUPERVISOR II	51,300	0.88	56,825	1.00	60,120	1.00	60,120	1.00
RESEARCH SUPERVISOR II	87,837	1.50	118,452	2.00	62,664	1.00	62,664	1.00
TRANSCRIPTION SUPERVISOR II	50,286	0.88	58,055	1.00	57,744	1.00	57,744	1.00
BUDGET PROGRAM MANAGER	63,372	0.88	73,172	1.00	74,304	1.00	74,304	1.00
COURT SERVICES PROGRAM MANAGEF	123,835	1.75	142,968	2.00	142,416	2.00	142,416	2.00

1/20/16 18:13 Page 16 of 94 im_didetail

DECISION ITEM DETAIL

Budget Unit	FY 2015	FY 2015	FY 2016	FY 2016	FY 2017	FY 2017	FY 2017	FY 2017
Decision Item	ACTUAL	ACTUAL	BUDGET	BUDGET	DEPT REQ	DEPT REQ	GOV REC	GOV REC
Budget Object Class	DOLLAR	FTE	DOLLAR	FTE	DOLLAR	FTE	DOLLAR	FTE
STATE COURTS ADMINISTRATOR								
CORE								
FISCAL & GENERAL SERVICES MGR	60,626	0.88	70,000	1.00	71,100	1.00	71,100	1.00
GRANTS & PROJECTS MGR	60,626	0.88	70,000	1.00	71,100	1.00	71,100	1.00
HUMAN RESOURCES MANAGER	63,372	0.88	73,173	1.00	74,304	1.00	74,304	1.00
RESEARCH PROGRAM MANAGER	64,711	0.88	74,718	1.00	75,948	1.00	75,948	1.00
TRANSCRIPTION TECHNICIAN	26,015	0.88	31,152	1.00	31,539	1.00	31,539	1.00
ACCOUNTING SPECIALIST I	33,293	0.88	38,439	1.00	38,928	1.00	38,928	1.00
ACCOUNTANT I	16,519	0.41	0	0.00	0	0.00	0	0.00
ACCOUNTANT II	49,944	1.13	89,086	2.00	86,644	2.00	86,644	2.00
ACCOUNTANT III	131,659	2.63	152,028	3.00	154,284	3.00	154,284	3.00
ACCOUNTING SUPERVISOR I	95,557	1.75	110,319	2.00	112,032	2.00	112,032	2.00
LEGAL COUNSEL	67,542	0.88	77,975	1.00	81,036	1.00	81,036	1.00
ASSOCIATE LEGAL COUNSEL	46,337	0.88	53,496	1.00	57,744	1.00	57,744	1.00
TEMPORARY HELP	461	0.02	0	0.00	0	0.00	0	0.00
TOTAL - PS	6,464,562	132.43	6,711,658	136.00	6,711,658	136.00	6,711,658	136.00
TRAVEL, IN-STATE	22,718	0.00	52,936	0.00	35,936	0.00	35,936	0.00
TRAVEL, OUT-OF-STATE	6,041	0.00	16,842	0.00	11,842	0.00	11,842	0.00
FUEL & UTILITIES	0	0.00	500	0.00	500	0.00	500	0.00
SUPPLIES	11,973	0.00	11,750	0.00	13,750	0.00	13,750	0.00
PROFESSIONAL DEVELOPMENT	16,505	0.00	26,162	0.00	16,172	0.00	16,172	0.00
COMMUNICATION SERV & SUPP	1,442,257	0.00	1,218,126	0.00	1,689,126	0.00	1,689,126	0.00
PROFESSIONAL SERVICES	677,315	0.00	850,876	0.00	838,448	0.00	838,448	0.00
HOUSEKEEPING & JANITORIAL SERV	0	0.00	3,505	0.00	3,505	0.00	3,505	0.00
M&R SERVICES	2,370,089	0.00	2,999,678	0.00	2,534,678	0.00	2,534,678	0.00
COMPUTER EQUIPMENT	789,717	0.00	274,993	0.00	288,993	0.00	288,993	0.00
MOTORIZED EQUIPMENT	7,740	0.00	11	0.00	20,000	0.00	20,000	0.00
OFFICE EQUIPMENT	9,947	0.00	15,069	0.00	16,000	0.00	16,000	0.00
OTHER EQUIPMENT	0	0.00	9,926	0.00	10,425	0.00	10,425	0.00
PROPERTY & IMPROVEMENTS	600	0.00	10	0.00	10	0.00	10	0.00
BUILDING LEASE PAYMENTS	17,550	0.00	24,607	0.00	24,607	0.00	24,607	0.00
EQUIPMENT RENTALS & LEASES	0	0.00	1,279	0.00	2,278	0.00	2,278	0.00
MISCELLANEOUS EXPENSES	1,122	0.00	9,241	0.00	9,241	0.00	9,241	0.00

JUDICIARY REPORT 10 FY2017 G	UDICIARY REPORT 10 FY2017 GOVERNOR RECOMMENDATION										
Budget Unit	FY 2015	FY 2015	FY 2016	FY 2016	FY 2017	FY 2017	FY 2017	FY 2017			
Decision Item	ACTUAL	ACTUAL	BUDGET	BUDGET	DEPT REQ	DEPT REQ	GOV REC	GOV REC			
Budget Object Class	DOLLAR	FTE	DOLLAR	FTE	DOLLAR	FTE	DOLLAR	FTE			
STATE COURTS ADMINISTRATOR								_			
CORE											
REBILLABLE EXPENSES	369,520	0.00	289,876	0.00	289,876	0.00	289,876	0.00			
TOTAL - EE	5,743,094	0.00	5,805,387	0.00	5,805,387	0.00	5,805,387	0.00			
REFUNDS	0	0.00	723	0.00	723	0.00	723	0.00			
TOTAL - PD	0	0.00	723	0.00	723	0.00	723	0.00			
GRAND TOTAL	\$12,207,656	132.43	\$12,517,768	136.00	\$12,517,768	136.00	\$12,517,768	136.00			
GENERAL REVENUE	\$11,313,987	132.43	\$11,570,568	136.00	\$11,570,568	136.00	\$11,570,568	136.00			
FEDERAL FUNDS	\$0	0.00	\$0	0.00	\$0	0.00	\$0	0.00			
OTHER FUNDS	\$893,669	0.00	\$947,200	0.00	\$947,200	0.00	\$947,200	0.00			

DECISION ITEM SUMMARY

Budget Unit								
Decision Item	FY 2015	FY 2015	FY 2016	FY 2016	FY 2017	FY 2017	FY 2017	FY 2017
Budget Object Summary	ACTUAL	ACTUAL	BUDGET	BUDGET	DEPT REQ	DEPT REQ	GOV REC	GOV REC
Fund	DOLLAR	FTE	DOLLAR	FTE	DOLLAR	FTE	DOLLAR	FTE
COURT IMPROVEMENT PROJECTS								
CORE								
PERSONAL SERVICES								
JUDICIARY - FEDERAL	1,675,760	38.33	2,371,978	46.25	2,371,978	46.25	2,371,978	46.25
BASIC CIVIL LEGAL SERVICES	79,552	1.84	90,174	2.00	91,796	2.00	91,796	2.00
TOTAL - PS	1,755,312	40.17	2,462,152	48.25	2,463,774	48.25	2,463,774	48.25
EXPENSE & EQUIPMENT								
JUDICIARY - FEDERAL	2,799,738	0.00	5,308,649	0.00	5,308,649	0.00	5,308,649	0.00
BASIC CIVIL LEGAL SERVICES	3,861	0.00	6,488	0.00	4,866	0.00	4,866	0.00
TOTAL - EE	2,803,599	0.00	5,315,137	0.00	5,313,515	0.00	5,313,515	0.00
PROGRAM-SPECIFIC								
JUDICIARY - FEDERAL	282,258	0.00	301,000	0.00	301,000	0.00	301,000	0.00
BASIC CIVIL LEGAL SERVICES	0	0.00	5,000,000	0.00	5,000,000	0.00	5,000,000	0.00
TOTAL - PD	282,258	0.00	5,301,000	0.00	5,301,000	0.00	5,301,000	0.00
TOTAL	4,841,169	40.17	13,078,289	48.25	13,078,289	48.25	13,078,289	48.25
Pay Plan - 0000012								
PERSONAL SERVICES								
JUDICIARY - FEDERAL	0	0.00	0	0.00	0	0.00	47,438	0.00
BASIC CIVIL LEGAL SERVICES	0	0.00	0	0.00	0	0.00	1,836	0.00
TOTAL - PS	0	0.00	0	0.00	0	0.00	49,274	0.00
TOTAL	0	0.00	0	0.00	0	0.00	49,274	0.00
GRAND TOTAL	\$4,841,169	40.17	\$13,078,289	48.25	\$13,078,289	48.25	\$13,127,563	48.25

CORE DECISION ITEM

Judiciary	Budget Unit 11102C
Office of State Court Administrator	
Core - Court Improvement Projects	House Bill12.305
1. CORE FINANCIAL SUMMARY	

	F'	Y 2017 Budg	et Request			FY 2017 Governor's Recommendation					
	GR	Federal	Other	Total		GR	Federal	Other	Total		
PS	0	2,371,978	91,796	2,463,774	PS	0	2,371,978	91,796	2,463,774		
EE	0	5,308,649	4,866	5,313,515	EE	0	5,308,649	4,866	5,313,515		
PSD	0	301,000	5,000,000	5,301,000	PSD	0	301,000	5,000,000	5,301,000		
Total	0	7,981,627	5,096,662	13,078,289	Total	0	7,981,627	5,096,662	13,078,289		
FTE	0.00	46.25	2.00	48.25	FTE	0.00	46.25	2.00	48.25		
Est. Fringe	0	1,114,779	45,263	1,160,042	Est. Fringe	0	1,114,779	45,263	1,160,042		
Note: Fringes bud	dgeted in House l	Bill 5 except fo	or certain frin	ges	Note: Fringes b	udgeted in Ho	use Bill 5 exc	ept for certai	n fringes		
budgeted directly	to MoDOT, Highv	way Patrol an	d Conservat	ion	budgeted directi	v to MoDOT. H	Highway Patro	ol. and Conse	ervation.		

2. CORE DESCRIPTION

The court improvement projects' core budget provides the appropriation authority to accept and expend a variety of grants and other monies for programs and services provided to the public by the Missouri judiciary. The grant programs are focused on fulfilling mandates and developing new ways to make the judicial branch more effective and responsive to the needs of Missouri citizens. Initiatives such as improved processing of child abuse and neglect cases and automation of criminal history information as well as adult protection orders promote safety for Missouri families by addressing specific problems.

3. PROGRAM LISTING (list programs included in this core funding)

Basic Civil Legal Services (page 166)

Court Technology (page 157)

Permanency Planning (page 335)

Technical Assistance (page 152)

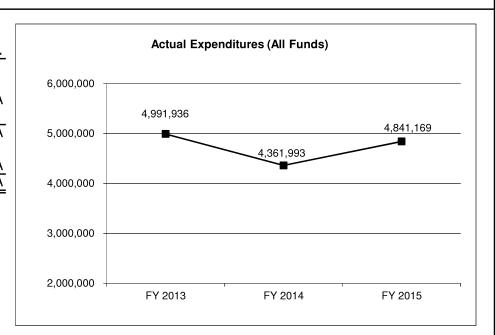
Trial Courts (page 313)

CORE DECISION ITEM

Judiciary	Budget Unit 11102C
Office of State Court Administrator	
Core - Court Improvement Projects	House Bill12.305

4. FINANCIAL HISTORY

	FY 2013 Actual	FY 2014 Actual	FY 2015 Actual	FY 2016 Current Yr.
Appropriation (All Funds)	7,965,149	7,978,696	8,001,417	13,078,289
Less Reverted (All Funds)	0	0	0	N/A
Less Restricted (All Funds)	0	0	0	0
Budget Authority (All Funds)	7,965,149	7,978,696	8,001,417	N/A
Actual Expenditures (All Funds)	4,991,936	4,361,993	4,841,169	N/A
Unexpended (All Funds)	2,973,213	3,616,703	3,160,248	N/A
Unexpended, by Fund: General Revenue Federal Other	0 2,971,270 1,943	0 3,614,739 1,964	0 3,211,153 (50,905)	0 0 0



Restricted includes any extraordinary expenditure restrictions (when applicable).

NOTES:

In FY15, \$63,692 was transferred from the Supreme Court to the Office of State Courts in the Basic Civil Legal Services Fund. The Basic Civil Legal Services program was moved from the Supreme Court in FY16.

CORE RECONCILIATION

JUDICIARY

COURT IMPROVEMENT PROJECTS

5. CORE RECONCILIATION

		Budget Class	FTE	GR		Federal	Other	Total	Explanation
TAED AFTED VETOES									
TAFP AFTER VETOES		PS	48.25		0	2,371,978	90,174	2,462,152	
		EE	0.00		0	5,308,649	6,488	5,315,137	
		PD	0.00		0	301,000	5,000,000	5,301,000	
		Total	48.25		0	7,981,627	5,096,662	13,078,289	•
DEPARTMENT CORE AD	IIISTME								:
Core Reallocation	[#537]	PS PS	0.00		0	0	1,622	1,622	To correct an error from the FY16 program transfer.
Core Reallocation	[#537]	EE	0.00		0	0	(1,622)	(1,622)	To correct an error from the FY16 program transfer.
NET DEPARTMENT CHANGES		0.00		0	0	0	0		
DEPARTMENT CORE RE	QUEST								
		PS	48.25		0	2,371,978	91,796	2,463,774	
		EE	0.00		0	5,308,649	4,866	5,313,515	
		PD	0.00		0	301,000	5,000,000	5,301,000	
		Total	48.25		0	7,981,627	5,096,662	13,078,289	
GOVERNOR'S RECOMMI	ENDED C	ORE							
Z U		PS	48.25		0	2,371,978	91,796	2,463,774	
		EE	0.00		0	5,308,649	4,866	5,313,515	
		PD	0.00		0	301,000	5,000,000	5,301,000	
		Total	48.25		0	7,981,627	5,096,662	13,078,289	•

JUDICIARY REPORT 10 FY2017 GOVERNOR RECOMMENDATION

DECISION ITEM DETAIL

Budget Unit	FY 2015	FY 2015	FY 2016	FY 2016	FY 2017	FY 2017	FY 2017	FY 2017
Decision Item	ACTUAL	ACTUAL	BUDGET	BUDGET	DEPT REQ	DEPT REQ	GOV REC	GOV REC
Budget Object Class	DOLLAR	FTE	DOLLAR	FTE	DOLLAR	FTE	DOLLAR	FTE
COURT IMPROVEMENT PROJECTS								
CORE								
PROGRAM COORDINATOR I	4,479	0.08	0	0.00	0	0.00	0	0.00
PROGRAM COORDINATOR II	15,769	0.29	0	0.00	0	0.00	0	0.00
PROGRAM SPECIALIST II	31,791	0.88	0	0.00	0	0.00	0	0.00
PROGRAM SPECIALIST III	66,242	1.63	0	0.00	0	0.00	0	0.00
PROGRAM SPECIALIST IV	23,126	0.50	0	0.00	0	0.00	0	0.00
SUPPORT TECHNICIAN II	3,765	0.13	0	0.00	0	0.00	0	0.00
SR ADMINISTRATIVE ASSISTANT	6,957	0.25	0	0.00	0	0.00	0	0.00
CUSTOMER SUPPORT TECH	25,923	0.87	62,751	1.50	62,751	1.50	62,751	1.50
SR CUSTOMER SUPPORT TECH	53,996	1.00	60,016	1.00	60,016	1.00	60,016	1.00
PRINCIPAL CUSTOMER SUPPORT TCH	39,286	0.88	49,158	1.00	49,158	1.00	49,158	1.00
INFO TECHNOLOGY SUPPORT TECH	33,005	1.00	41,207	1.00	41,207	1.00	41,207	1.00
SERVER ADMINISTRATION SUPV	12,650	0.21	67,098	1.00	67,098	1.00	67,098	1.00
SYSTEM ADMINISTRATOR	57,147	1.13	56,819	1.00	56,819	1.00	56,819	1.00
SR SYSTEM ADMINISTRATOR	9,144	0.17	122,300	2.00	122,300	2.00	122,300	2.00
COMPUTER SUPPORT ENGINEER	7,280	0.21	0	0.00	0	0.00	0	0.00
SR COMPUTER SUPPORT ENGINEER	22,993	0.53	49,158	1.00	49,158	1.00	49,158	1.00
SR COMPUTER SUPPORT TECH	52,922	1.00	58,930	1.00	58,930	1.00	58,930	1.00
NETWORK ADMINISTRATOR	51,813	1.00	57,808	1.00	57,808	1.00	57,808	1.00
PROGRAMMER	0	0.00	53,851	1.00	0	0.00	0	0.00
SR PROGRAMMER	38,857	0.83	113,565	2.00	113,565	2.00	113,565	2.00
SENIOR WEB DEVELOPER	37,038	0.83	0	0.00	53,851	1.00	53,851	1.00
DATABASE SPECIALIST	36,959	0.82	0	0.00	0	0.00	0	0.00
SR DATABASE ADMINISTRATOR	24,753	0.49	87,952	1.50	87,952	1.50	87,952	1.50
ADMINISTRATIVE SPECIALIST I	45,763	1.51	67,737	2.00	67,737	2.00	67,737	2.00
COURT SERVICES MGMT ANALYST I	189,018	4.75	337,304	7.00	337,304	7.00	337,304	7.00
COURT SERVICES MGMT ANALYST II	297,423	7.13	438,951	9.25	438,951	9.25	438,951	9.25
EDUCATION MGMT ANALYST II	125,643	3.00	190,405	4.00	190,405	4.00	190,405	4.00
RESEARCH MANAGEMENT ANALYST II	39,327	0.88	50,847	1.00	50,847	1.00	50,847	1.00
CT SVCS PRIN MGMT ANALYST I	101,171	2.13	160,756	3.00	160,756	3.00	160,756	3.00
RESEARCH PRIN MGMT ANALYST I	43,416	0.88	56,819	1.00	56,819	1.00	56,819	1.00
PROJECTS PRIN MGMT ANALYST II	50,215	0.88	64,661	1.00	64,661	1.00	64,661	1.00
EDUCATION SUPERVISOR I	10,853	0.21	0	0.00	0	0.00	0	0.00

1/20/16 18:13

Page 23 of 94 im_didetail

JUDICIARY REPORT 10 FY2017 GOVERNOR RECOMMENDATION

DECISION ITEM DETAIL

ODDIOIAITI ILLI OITI 101 12017	<u>40 1 E11110 11 11</u>	COCIMINICIA	DAIION				LOIGIOITIII	
Budget Unit	FY 2015	FY 2015	FY 2016	FY 2016	FY 2017	FY 2017	FY 2017	FY 2017
Decision Item	ACTUAL	ACTUAL	BUDGET	BUDGET	DEPT REQ	DEPT REQ	GOV REC	GOV REC
Budget Object Class	DOLLAR	FTE	DOLLAR	FTE	DOLLAR	FTE	DOLLAR	FTE
COURT IMPROVEMENT PROJECTS								
CORE								
FISCAL SUPERVISOR I	46,889	0.83	56,808	1.00	57,927	1.00	57,927	1.00
COURT SERVICES SUPERVISOR II	102,599	1.75	123,885	2.00	123,885	2.00	123,885	2.00
ACCOUNTING SPECIALIST I	28,898	0.88	33,366	1.00	33,869	1.00	33,869	1.00
TEMPORARY HELP	18,202	0.61	0	0.00	0	0.00	0	0.00
TOTAL - PS	1,755,312	40.17	2,462,152	48.25	2,463,774	48.25	2,463,774	48.25
TRAVEL, IN-STATE	69,366	0.00	285,000	0.00	285,000	0.00	285,000	0.00
TRAVEL, OUT-OF-STATE	72,729	0.00	70,000	0.00	70,000	0.00	70,000	0.00
FUEL & UTILITIES	0	0.00	10,000	0.00	10,000	0.00	10,000	0.00
SUPPLIES	73,754	0.00	106,488	0.00	101,866	0.00	101,866	0.00
PROFESSIONAL DEVELOPMENT	105,392	0.00	300,000	0.00	300,000	0.00	300,000	0.00
COMMUNICATION SERV & SUPP	41,922	0.00	66,649	0.00	66,649	0.00	66,649	0.00
PROFESSIONAL SERVICES	1,214,904	0.00	2,365,000	0.00	2,365,000	0.00	2,365,000	0.00
HOUSEKEEPING & JANITORIAL SERV	0	0.00	10,000	0.00	10,000	0.00	10,000	0.00
M&R SERVICES	165,341	0.00	350,000	0.00	350,000	0.00	350,000	0.00
COMPUTER EQUIPMENT	720,953	0.00	700,000	0.00	800,000	0.00	800,000	0.00
MOTORIZED EQUIPMENT	0	0.00	45,000	0.00	45,000	0.00	45,000	0.00
OFFICE EQUIPMENT	0	0.00	4,200	0.00	4,200	0.00	4,200	0.00
OTHER EQUIPMENT	1,511	0.00	150,000	0.00	150,000	0.00	150,000	0.00
PROPERTY & IMPROVEMENTS	334	0.00	1,000	0.00	1,000	0.00	1,000	0.00
BUILDING LEASE PAYMENTS	0	0.00	6,200	0.00	6,200	0.00	6,200	0.00
EQUIPMENT RENTALS & LEASES	0	0.00	10,600	0.00	10,600	0.00	10,600	0.00
MISCELLANEOUS EXPENSES	5,232	0.00	35,000	0.00	35,000	0.00	35,000	0.00
REBILLABLE EXPENSES	332,161	0.00	800,000	0.00	703,000	0.00	703,000	0.00
TOTAL - EE	2,803,599	0.00	5,315,137	0.00	5,313,515	0.00	5,313,515	0.00
PROGRAM DISTRIBUTIONS	282,258	0.00	5,299,000	0.00	5,299,000	0.00	5,299,000	0.00
DEBT SERVICE	0	0.00	1,000	0.00	1,000	0.00	1,000	0.00

JUDICIARY REPORT 10 FY	'2017 GOVERNOI	R RECOMME	NDATION				DECISION IT	EM DETAIL
Budget Unit	FY 2015	FY 2015	FY 2016	FY 2016	FY 2017	FY 2017	FY 2017	FY 2017
Decision Item	ACTUAL	ACTUAL	BUDGET	BUDGET	DEPT REQ	DEPT REQ	GOV REC	GOV REC
Budget Object Class	DOLLAR	FTE	DOLLAR	FTE	DOLLAR	FTE	DOLLAR	FTE
COURT IMPROVEMENT PROJECTS								
CORE								
REFUNDS		0 0.00	1,000	0.00	1,000	0.00	1,000	0.00
TOTAL - PD	282,	258 0.00	5,301,000	0.00	5,301,000	0.00	5,301,000	0.00
GRAND TOTAL	\$4,841, ⁻	169 40.17	\$13,078,289	48.25	\$13,078,289	48.25	\$13,078,289	48.25
GENERAL I	REVENUE	\$0 0.00	\$0	0.00	\$0	0.00	\$0	0.00
FEDERA	AL FUNDS \$4,757,	756 38.33	\$7,981,627	46.25	\$7,981,627	46.25	\$7,981,627	46.25
OTHE	R FUNDS \$83,	413 1.84	\$5,096,662	2.00	\$5,096,662	2.00	\$5,096,662	2.00

JUDICIARY REPORT 9 FY2017 GOVERNOR RECOMMENDATION

DECISION ITEM SUMMARY

Budget Unit								
Decision Item	FY 2015	FY 2015	FY 2016	FY 2016	FY 2017	FY 2017	FY 2017	FY 2017
Budget Object Summary	ACTUAL	ACTUAL	BUDGET	BUDGET	DEPT REQ	DEPT REQ	GOV REC	GOV REC
Fund	DOLLAR	FTE	DOLLAR	FTE	DOLLAR	FTE	DOLLAR	FTE
STATEWIDE COURT AUTOMATION								
CORE								
PERSONAL SERVICES								
STATEWIDE COURT AUTOMATION	1,338,427	25.23	1,622,906	34.00	1,622,906	34.00	1,622,906	34.00
TOTAL - PS	1,338,427	25.23	1,622,906	34.00	1,622,906	34.00	1,622,906	34.00
EXPENSE & EQUIPMENT								
STATEWIDE COURT AUTOMATION	2,410,271	0.00	3,594,625	0.00	3,594,625	0.00	3,594,625	0.00
TOTAL - EE	2,410,271	0.00	3,594,625	0.00	3,594,625	0.00	3,594,625	0.00
PROGRAM-SPECIFIC								
STATEWIDE COURT AUTOMATION	0	0.00	500	0.00	500	0.00	500	0.00
TOTAL - PD	0	0.00	500	0.00	500	0.00	500	0.00
TOTAL	3,748,698	25.23	5,218,031	34.00	5,218,031	34.00	5,218,031	34.00
Pay Plan - 0000012								
PERSONAL SERVICES								
STATEWIDE COURT AUTOMATION	0	0.00	0	0.00	0	0.00	32,458	0.00
TOTAL - PS	0	0.00	0	0.00	0	0.00	32,458	0.00
TOTAL	0	0.00	0	0.00	0	0.00	32,458	0.00
GRAND TOTAL	\$3,748,698	25.23	\$5,218,031	34.00	\$5,218,031	34.00	\$5,250,489	34.00

CORE DECISION ITEM

	Court Administrat de Court Automation				House Bill12.300						
CORE FINAL	NCIAL SUMMARY										
	F	/ 2017 Budg	et Request			FY 2017	Governor's l	Recommend	ation		
	GR	Federal	Other	Total		GR	Federal	Other	Total		
;	0	0	1,622,906	1,622,906	PS	0	0	1,622,906	1,622,906		
	0	0	3,594,625	3,594,625	EE	0	0	3,594,625	3,594,625		
D	0	0	500	500	PSD	0	0	500	500		
otal	0	0	5,218,031	5,218,031	Total =	0	0	5,218,031	5,218,031		
ΓE	0.00	0.00	34.00	34.00	FTE	0.00	0.00	34.00	34.00		

Est. Fringe

Note: Fringes budgeted in House Bill 5 except for certain fringes budgeted directly to MoDOT, Highway Patrol, and Conservation.

Note: Fringes budgeted in House Bill 5 except for certain fringes budgeted directly to MoDOT, Highway Patrol, and Conservation.

Other Funds: Statewide Court Automation Fund (0270) - \$5,218,031

Other Funds: Statewide Court Automation Fund (0270) - \$5,218,031

785,857

785.857

2. CORE DESCRIPTION

Est. Fringe

Statutorily created, the fundamental strategic goal of the statewide court automation project is to build and sustain "an integrated court system that renders geography largely irrelevant ... with greater efficiency, wider access, and enhanced accountability" for the litigant and taxpayer. This plan includes installation and ongoing development of case management, juror management and other software packages.

785.857

785,857

3. PROGRAM LISTING (list programs included in this core funding)

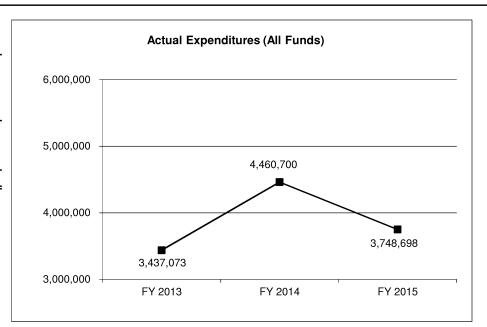
Court Technology (page 157)

CORE DECISION ITEM

Judiciary	Budget Unit 11101C
Office of State Court Administrator	
Core - Statewide Court Automation	House Bill 12.300
	

4. FINANCIAL HISTORY

	FY 2013 Actual	FY 2014 Actual	FY 2015 Actual	FY 2016 Current Yr.
Appropriation (All Funds)	4,473,823	5,193,468	5,209,330	5,218,031
Less Reverted (All Funds)	0	0	0	0
Less Restricted (All Funds)	0	0	0	N/A
Budget Authority (All Funds)	4,473,823	5,193,468	5,209,330	N/A
Actual Expenditures (All Funds)	3,437,073	4,460,700	3,748,698	N/A
Unexpended (All Funds)	1,036,750	732,768	1,460,632	N/A
Unexpended, by Fund: General Revenue	0	0	0	N/A
Federal	0	0	0	N/A
Other	1,036,750	732,768	1,460,632	N/A



Restricted includes any extraordinary expenditure restrictions (when applicable).

NOTES:

CORE RECONCILIATION

JUDICIARY

STATEWIDE COURT AUTOMATION

5. CORE RECONCILIATION

	Budget						
	Class	FTE	GR	Federal	Other	Total	E
TAFP AFTER VETOES							
	PS	34.00	0	0	1,622,906	1,622,906	
	EE	0.00	0	0	3,594,625	3,594,625	
	PD	0.00	0	0	500	500	
	Total	34.00	0	0	5,218,031	5,218,031	=
DEPARTMENT CORE REQUEST							
	PS	34.00	0	0	1,622,906	1,622,906	
	EE	0.00	0	0	3,594,625	3,594,625	
	PD	0.00	0	0	500	500	 -
	Total	34.00	0	0	5,218,031	5,218,031	-
GOVERNOR'S RECOMMENDED	CORE						
	PS	34.00	0	0	1,622,906	1,622,906	
	EE	0.00	0	0	3,594,625	3,594,625	
	PD	0.00	0	0	500	500	 -
	Total	34.00	0	0	5,218,031	5,218,031	_

JUDICIARY REPORT 10 FY2017 GOVERNOR RECOMMENDATION

DECISION ITEM DETAIL

Budget Unit Decision Item Budget Object Class	FY 2015 ACTUAL DOLLAR	FY 2015 ACTUAL FTE	FY 2016 BUDGET DOLLAR	FY 2016 BUDGET FTE	FY 2017 DEPT REQ DOLLAR	FY 2017 DEPT REQ FTE	FY 2017 GOV REC DOLLAR	FY 2017 GOV REC FTE
STATEWIDE COURT AUTOMATION								
CORE								
DIVISION DIRECTOR	95,930	1.00	96,967	1.00	96,447	1.00	96,447	1.00
PROGRAM COORDINATOR II	6,719	0.13	0	0.00	0	0.00	0	0.00
PROGRAM SPECIALIST II	4,566	0.13	0	0.00	0	0.00	0	0.00
PROGRAM SPECIALIST III	5,096	0.13	0	0.00	0	0.00	0	0.00
PROGRAM SPECIALIST IV	12,132	0.25	0	0.00	0	0.00	0	0.00
EXECUTIVE ASSISTANT	4,731	0.13	0	0.00	0	0.00	0	0.00
SR ADMINISTRATIVE ASSISTANT	3,531	0.13	0	0.00	0	0.00	0	0.00
INFO TECHNOLOGY MANAGER	8,813	0.13	0	0.00	0	0.00	0	0.00
SR CUSTOMER SUPPORT TECH	37,347	1.00	37,750	1.00	37,548	1.00	37,548	1.00
SYSTEM ADMINISTRATOR	4,216	0.08	0	0.00	0	0.00	0	0.00
SR SYSTEM ADMINISTRATOR	57,403	1.04	55,715	1.00	55,416	1.00	55,416	1.00
COMPUTER SUPPORT TECH SUPV	89,258	1.73	104,902	2.00	104,328	2.00	104,328	2.00
SR COMPUTER SUPPORT ENGINEER	52,922	1.00	53,495	1.00	53,208	1.00	53,208	1.00
PROGRAMMER SUPV	127,363	2.00	128,754	2.00	129,384	2.00	129,384	2.00
PROGRAMMER	44,916	1.00	287,306	10.00	46,068	1.00	46,068	1.00
SR PROGRAMMER	154,448	3.00	156,129	3.00	156,276	3.00	156,276	3.00
APPLICATION SUPV	117,179	2.00	118,452	2.00	117,816	2.00	117,816	2.00
SOFTWARE ENGINEER	44,916	1.00	48,416	1.00	46,932	1.00	46,932	1.00
SR SOFTWARE ENGINEER	51,813	1.00	52,373	1.00	52,092	1.00	52,092	1.00
APP AND SUPT DEV MGR	66,140	0.88	76,357	1.00	77,556	1.00	77,556	1.00
DB AND APP SYS MGR	35,593	0.47	77,974	1.00	77,556	1.00	77,556	1.00
ADMINISTRATIVE SPECIALIST I	26,981	0.88	31,151	1.00	32,628	1.00	32,628	1.00
ADMINISTRATIVE SPECIALIST II	33,902	0.88	39,150	1.00	39,624	1.00	39,624	1.00
COURT SERVICES MGMT ANALYST I	33,502	0.83	40,610	1.00	41,172	1.00	41,172	1.00
COURT SERVICES MGMT ANALYST II	34,793	0.83	42,166	1.00	42,708	1.00	42,708	1.00
CT SVCS PRIN MGMT ANALYST I	45,366	0.88	52,373	1.00	52,092	1.00	52,092	1.00
COURT SERVICES SUPERVISOR I	44,499	0.88	51,383	1.00	55,416	1.00	55,416	1.00
COURT SERVICES PROGRAM MANAGEF	61,918	0.88	71,483	1.00	71,208	1.00	71,208	1.00
TEMPORARY HELP	32,434	0.94	0	0.00	237,431	9.00	237,431	9.00
TOTAL - PS	1,338,427	25.23	1,622,906	34.00	1,622,906	34.00	1,622,906	34.00
TRAVEL, IN-STATE	150,462	0.00	187,282	0.00	187,282	0.00	187,282	0.00
TRAVEL, OUT-OF-STATE	278	0.00	42,013	0.00	12,013	0.00	12,013	0.00

1/20/16 18:13 im_didetail Page 27 of 94

JUDICIARY REPORT 10 FY2017 GOVERNOR RECOMMENDATION

DECISION ITEM DETAIL

Budget Unit	FY 2015	FY 2015	FY 2016	FY 2016	FY 2017	FY 2017	FY 2017	FY 2017
Decision Item	ACTUAL	ACTUAL	BUDGET	BUDGET	DEPT REQ	DEPT REQ	GOV REC	GOV REC
Budget Object Class	DOLLAR	FTE	DOLLAR	FTE	DOLLAR	FTE	DOLLAR	FTE
STATEWIDE COURT AUTOMATION								
CORE								
SUPPLIES	16,632	0.00	37,924	0.00	27,924	0.00	27,924	0.00
PROFESSIONAL DEVELOPMENT	0	0.00	75,545	0.00	25,545	0.00	25,545	0.00
COMMUNICATION SERV & SUPP	499,595	0.00	878,965	0.00	878,965	0.00	878,965	0.00
PROFESSIONAL SERVICES	269,614	0.00	759,648	0.00	759,648	0.00	759,648	0.00
HOUSEKEEPING & JANITORIAL SERV	240	0.00	888	0.00	888	0.00	888	0.00
M&R SERVICES	362,338	0.00	604,717	0.00	494,718	0.00	494,718	0.00
COMPUTER EQUIPMENT	942,248	0.00	864,006	0.00	964,006	0.00	964,006	0.00
MOTORIZED EQUIPMENT	0	0.00	1	0.00	10,000	0.00	10,000	0.00
OFFICE EQUIPMENT	818	0.00	10,183	0.00	10,183	0.00	10,183	0.00
OTHER EQUIPMENT	0	0.00	1,920	0.00	1,920	0.00	1,920	0.00
BUILDING LEASE PAYMENTS	84	0.00	17,983	0.00	7,983	0.00	7,983	0.00
EQUIPMENT RENTALS & LEASES	0	0.00	1	0.00	1,000	0.00	1,000	0.00
MISCELLANEOUS EXPENSES	13,630	0.00	5,970	0.00	5,970	0.00	5,970	0.00
REBILLABLE EXPENSES	154,332	0.00	107,579	0.00	206,580	0.00	206,580	0.00
TOTAL - EE	2,410,271	0.00	3,594,625	0.00	3,594,625	0.00	3,594,625	0.00
PROGRAM DISTRIBUTIONS	0	0.00	500	0.00	500	0.00	500	0.00
TOTAL - PD	0	0.00	500	0.00	500	0.00	500	0.00
GRAND TOTAL	\$3,748,698	25.23	\$5,218,031	34.00	\$5,218,031	34.00	\$5,218,031	34.00
GENERAL REVENUE	\$0	0.00	\$0	0.00	\$0	0.00	\$0	0.00
FEDERAL FUNDS	\$0	0.00	\$0	0.00	\$0	0.00	\$0	0.00
OTHER FUNDS	\$3,748,698	25.23	\$5,218,031	34.00	\$5,218,031	34.00	\$5,218,031	34.00

JUDICIARY REPORT 9 FY2017 GOVERNOR RECOMMENDATION

DECISION ITEM SUMMARY

Budget Unit								
Decision Item	FY 2015	FY 2015	FY 2016	FY 2016	FY 2017	FY 2017	FY 2017	FY 2017
Budget Object Summary	ACTUAL	ACTUAL	BUDGET	BUDGET	DEPT REQ	DEPT REQ	GOV REC	GOV REC
Fund	DOLLAR	FTE	DOLLAR	FTE	DOLLAR	FTE	DOLLAR	FTE
JUDICIAL TRNG & ED TRANSFER								
CORE								
FUND TRANSFERS								
GENERAL REVENUE	1,369,040	0.00	1,372,957	0.00	1,372,957	0.00	1,372,957	0.00
TOTAL - TRF	1,369,040	0.00	1,372,957	0.00	1,372,957	0.00	1,372,957	0.00
TOTAL	1,369,040	0.00	1,372,957	0.00	1,372,957	0.00	1,372,957	0.00
FY 17 Transfer - 1100027								
FUND TRANSFERS								
GENERAL REVENUE	0	0.00	0	0.00	0	0.00	14,610	0.00
TOTAL - TRF	0	0.00	0	0.00	0	0.00	14,610	0.00
TOTAL	0	0.00	0	0.00	0	0.00	14,610	0.00
GRAND TOTAL	\$1,369,040	0.00	\$1,372,957	0.00	\$1,372,957	0.00	\$1,387,567	0.00

CORE DECISION ITEM

Judiciary					Budget Unit	11108C			
Office of State Co	ourt Administra	itor			_				
Core - Judicial E	ducation Trans	fer			House Bill _	12.310			
1. CORE FINANC	CIAL SUMMARY	<u> </u>							
	F	Y 2017 Budge	et Request			FY 2017	Governor's R	Recommend	ation
	GR	Federal	Other	Total		GR	Federal	Other	Total
PS	0	0	0	0	PS	0	0	0	0
EE	0	0	0	0	EE	0	0	0	0
PSD	0	0	0	0	PSD	0	0	0	0
TRF	1,372,957	0	0	1,372,957	TRF	1,372,957	0	0	1,372,957
Total	1,372,957	0	0	1,372,957	Total =	1,372,957	0	0	1,372,957
FTE	0.00	0.00	0.00	0.00	FTE	0.00	0.00	0.00	0.00
Est. Fringe	0	T 0 T	0	0	Est. Fringe	0	0	0	0
Note: Fringes bud	dgeted in House	Bill 5 except fc	r certain fring	ges	Note: Fringes	budgeted in Hou	ıse Bill 5 exce	pt for certail	n fringes
budgeted directly	to MoDOT, High	way Patrol, and	d Conservatio	on.	budgeted dired	tly to MoDOT, F	lighway Patrol	l, and Conse	ervation.
Other Funds:					Other Funds:				
2 CORE DESCR	IDTION								
2. CORE DESCR	IPTION								

See judicial education core description.

3. PROGRAM LISTING (list programs included in this core funding)

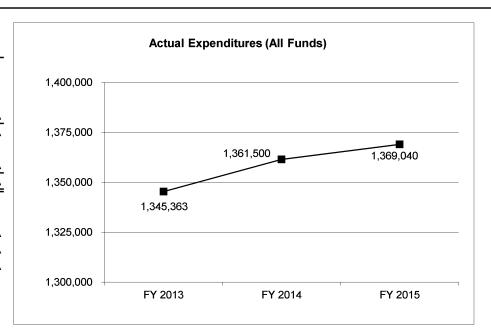
See judicial education core listing.

CORE DECISION ITEM

Judiciary	Budget Unit 11108C
Office of State Court Administrator	
Core - Judicial Education Transfer	House Bill12.310

4. FINANCIAL HISTORY

	FY 2013 Actual	FY 2014 Actual	FY 2015 Actual	FY 2016 Current Yr.
Appropriation (All Funds)	1,345,363	1,361,500	1,369,040	1,372,957
Less Reverted (All Funds)	0	0	0	0
Less Restricted (All Funds)	0	0	0	N/A
Budget Authority (All Funds)	1,345,363	1,361,500	1,369,040	N/A
Actual Expenditures (All Funds)	1,345,363	1,361,500	1,369,040	N/A
Unexpended (All Funds)	0	0	0	N/A
Unexpended, by Fund: General Revenue Federal Other	0 0 0	0 0 0	0 0 0	N/A N/A N/A



NOTES:

CORE RECONCILIATION

JUDICIARY

JUDICIAL TRNG & ED TRANSFER

5. CORE RECONCILIATION

	Budget						
	Class	FTE	GR	Federal	Other	Total	E
TAFP AFTER VETOES							
	TRF	0.00	1,372,957	0	0	1,372,957	
	Total	0.00	1,372,957	0	0	1,372,957	
DEPARTMENT CORE REQUEST							
	TRF	0.00	1,372,957	0	0	1,372,957	
	Total	0.00	1,372,957	0	0	1,372,957	-
GOVERNOR'S RECOMMENDED	CORE						
	TRF	0.00	1,372,957	0	0	1,372,957	
	Total	0.00	1,372,957	0	0	1,372,957	

JUDICIARY REPO	RT 10 FY2017 G	OVERNOR R	ECOMMEN	DATION				DECISION ITE	EM DETAIL	
Budget Unit		FY 2015	FY 2015	FY 2016	FY 2016	FY 2017	FY 2017	FY 2017	FY 2017	
Decision Item		ACTUAL	ACTUAL	BUDGET	BUDGET	DEPT REQ	DEPT REQ	GOV REC	GOV REC	
Budget Object Class		DOLLAR	FTE	DOLLAR	FTE	DOLLAR	FTE	DOLLAR	FTE	
JUDICIAL TRNG & ED TRAI	NSFER									
CORE										
TRANSFERS OUT		1,369,040	0.00	1,372,957	0.00	1,372,957	0.00	1,372,957	0.00	
TOTAL - TRF		1,369,040	0.00	1,372,957	0.00	1,372,957	0.00	1,372,957	0.00	
GRAND TOTAL		\$1,369,040	0.00	\$1,372,957	0.00	\$1,372,957	0.00	\$1,372,957	0.00	
	GENERAL REVENUE	\$1,369,040	0.00	\$1,372,957	0.00	\$1,372,957	0.00	\$1,372,957	0.00	
	FEDERAL FUNDS	\$0	0.00	\$0	0.00	\$0	0.00	\$0	0.00	
	OTHER FUNDS	\$0	0.00	\$0	0.00	\$0	0.00	\$0	0.00	

JUDICIARY REPORT 9 FY2017 GOVERNOR RECOMMENDATION

DECISION ITEM SUMMARY

Budget Unit								
Decision Item	FY 2015	FY 2015	FY 2016	FY 2016	FY 2017	FY 2017	FY 2017	FY 2017
Budget Object Summary	ACTUAL	ACTUAL	BUDGET	BUDGET	DEPT REQ	DEPT REQ	GOV REC	GOV REC
Fund	DOLLAR	FTE	DOLLAR	FTE	DOLLAR	FTE	DOLLAR	FTE
JUDICIAL BR TRNG & EDUCATION								
CORE								
PERSONAL SERVICES JUDICIARY EDUCATION & TRAINING	486,529	10.61	581,817	11.00	581,817	11.00	581,817	11.00
TOTAL - PS	486,529	10.61	581,817	11.00	581,817	11.00	581,817	11.00
EXPENSE & EQUIPMENT JUDICIARY - FEDERAL JUDICIARY EDUCATION & TRAINING	0 708,297	0.00 0.00	225,000 843,588	0.00 0.00	225,000 843,588	0.00 0.00	225,000 843,588	0.00
TOTAL - EE	708,297	0.00	1,068,588	0.00	1,068,588	0.00	1,068,588	0.00
PROGRAM-SPECIFIC JUDICIARY EDUCATION & TRAINING	136	0.00	100	0.00	100	0.00	100	0.00
TOTAL - PD	136	0.00	100	0.00	100	0.00	100	0.00
TOTAL	1,194,962	10.61	1,650,505	11.00	1,650,505	11.00	1,650,505	11.00
Pay Plan - 0000012								
PERSONAL SERVICES JUDICIARY EDUCATION & TRAINING	0	0.00	0	0.00	0	0.00	11,637	0.00
TOTAL - PS	0	0.00	0	0.00		0.00	11,637	0.00
TOTAL	0	0.00	0	0.00	0	0.00	11,637	0.00
GRAND TOTAL	\$1,194,962	10.61	\$1,650,505	11.00	\$1,650,505	11.00	\$1,662,142	11.00

CORE DECISION ITEM

Judiciary	Budget Unit 11108C
Office of State Courts Administrator	
Core - Judicial Education	House Bill 12.305

1. CORE FINANCIAL SUMMARY

	FY	⁷ 2017 Budge	et Request			FY 2017 Governor's Recommendation					
	GR	Federal	Other	Total		GR	Federal	Other	Total		
PS	0	0	581,817	581,817	PS	0	0	581,817	581,817		
EE	0	225,000	843,588	1,068,588	EE	0	225,000	843,588	1,068,588		
PSD	0	0	100	100	PSD	0	0	100	100		
Total	0	225,000	1,425,505	1,650,505	Total =	0	225,000	1,425,505	1,650,505		
FTE	0.00	0.00	11.00	11.00	FTE	0.00	0.00	11.00	11.00		
Est. Fringe	0	0	269,732	269,732	Est. Fringe	0	0	269,732	269,732		
Note: Fringes bud	lgeted in House E	Bill 5 except fo	or certain fring	ges	Note: Fringes	budgeted in Ho	ouse Bill 5 exc	ept for certail	n fringes		
budgeted directly to MoDOT, Highway Patrol, and Conservation.					budgeted direc	budgeted directly to MoDOT, Highway Patrol, and Conservation.					

Other Funds: Judicial Education and Training Fund (0847) - \$1,425,505

Other Funds: Judicial Education and Training Fund (0847) - \$1,425,505

2. CORE DESCRIPTION

Judicial education serves to orient employees to a complex set of laws and procedures, all of which must be understood and followed if litigants are to have their cases resolved fairly and expeditiously. Judicial education plays a major role in updating the knowledge and skills for almost 5,000 state, county and municipal judicial branch employees, which includes front-line workers such as juvenile officers, detention workers and court clerks. The judicial employees have no other means to acquire the information to discharge day-to-day job responsibilities. Judicial education packages courses and programs of study that are tailored to meet the specific needs of new as well as experienced court personnel. These courses and programs are designed to satisfy standards mandated by federal and state statute and Supreme Court Rules.

3. PROGRAM LISTING (list programs included in this core funding)

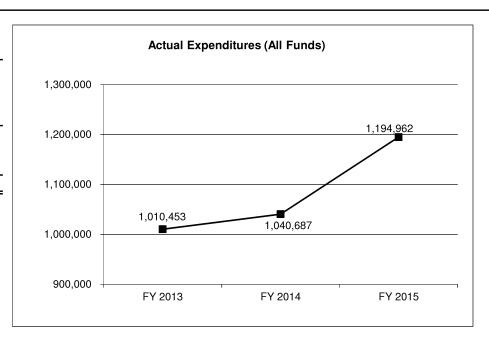
Training (page 162)

CORE DECISION ITEM

Judiciary	Budget Unit 11108C
Office of State Courts Administrator	
Core - Judicial Education	House Bill 12.305

4. FINANCIAL HISTORY

	FY 2013 Actual	FY 2014 Actual	FY 2015 Actual	FY 2016 Current Yr.
Appropriation (All Funds)	1,627,909	1,641,994	1,647,385	1,650,505
Less Reverted (All Funds)	0	0	0	N/A
Less Restricted (All Funds)	0	0	0	N/A
Budget Authority (All Funds)	1,627,909	1,641,994	1,647,385	N/A
Actual Expenditures (All Funds)	1,010,453	1,040,687	1,194,962	N/A
Unexpended (All Funds)	617,456	601,307	452,423	N/A
Unexpended, by Fund:				
General Revenue	0	0	0	N/A
Federal	213,876	221,587	225,000	N/A
Other	403,580	379,720	227,423	N/A



Restricted includes any extraordinary expenditure restrictions (when applicable).

NOTES:

CORE RECONCILIATION

JUDICIARY

JUDICIAL BR TRNG & EDUCATION

5. CORE RECONCILIATION

	Budget							
	Class	FTE	GR		Federal	Other	Total	Ex
TAFP AFTER VETOES								
	PS	11.00		0	0	581,817	581,817	
	EE	0.00		0	225,000	843,588	1,068,588	
	PD	0.00		0	0	100	100	
	Total	11.00		0	225,000	1,425,505	1,650,505	- -
DEPARTMENT CORE REQUEST								
	PS	11.00		0	0	581,817	581,817	
	EE	0.00		0	225,000	843,588	1,068,588	
	PD	0.00		0	0	100	100	
	Total	11.00		0	225,000	1,425,505	1,650,505	- - -
GOVERNOR'S RECOMMENDED	CORE							
	PS	11.00		0	0	581,817	581,817	
	EE	0.00		0	225,000	843,588	1,068,588	
	PD	0.00		0	0	100	100	
	Total	11.00		0	225,000	1,425,505	1,650,505	-

JUDICIARY REPORT 10 FY2017 GOVERNOR RECOMMENDATION

DECISION ITEM DETAIL

Budget Unit	FY 2015	FY 2015	FY 2016	FY 2016	FY 2017	FY 2017	FY 2017	FY 2017
Decision Item	ACTUAL	ACTUAL	BUDGET	BUDGET	DEPT REQ	DEPT REQ	GOV REC	GOV REC
Budget Object Class	DOLLAR	FTE	DOLLAR	FTE	DOLLAR	FTE	DOLLAR	FTE
JUDICIAL BR TRNG & EDUCATION								
CORE								
PROGRAM MANAGER	8,258	0.13	0	0.00	0	0.00	0	0.00
PROGRAM SPECIALIST	6,080	0.13	0	0.00	0	0.00	0	0.00
PROGRAM COORDINATOR I	5,960	0.13	0	0.00	0	0.00	0	0.00
PROGRAM COORDINATOR II	6,831	0.13	0	0.00	0	0.00	0	0.00
PROGRAM SPECIALIST III	15,674	0.38	0	0.00	0	0.00	0	0.00
PROGRAM SPECIALIST IV	5,808	0.13	0	0.00	0	0.00	0	0.00
SUPPORT TECHNICIAN I	3,531	0.13	0	0.00	0	0.00	0	0.00
SR ADMINISTRATIVE ASSISTANT	3,531	0.13	0	0.00	0	0.00	0	0.00
ADMINISTRATIVE SPECIALIST I	26,981	0.88	36,586	1.00	37,548	1.00	37,548	1.00
EDUCATION MGMT ANALYST II	178,252	4.04	256,252	5.00	240,780	5.00	240,780	5.00
ED PRINCIPLE MGMT ANALYST I	41,706	0.88	53,585	1.00	52,092	1.00	52,092	1.00
EDUCATION SUPERVISOR I	45,366	0.88	57,808	1.00	63,996	1.00	63,996	1.00
EDUCATION SUPERVISOR II	50,944	0.88	65,566	1.00	69,612	1.00	69,612	1.00
EDUCATION PROGRAM MANAGER	60,626	0.88	75,434	1.00	78,861	1.00	78,861	1.00
AUDIO VISUAL SUPPORT TECH	26,981	0.88	36,586	1.00	38,928	1.00	38,928	1.00
TOTAL - PS	486,529	10.61	581,817	11.00	581,817	11.00	581,817	11.00
TRAVEL, IN-STATE	446,728	0.00	547,829	0.00	547,829	0.00	547,829	0.00
TRAVEL, OUT-OF-STATE	1,827	0.00	18,200	0.00	18,200	0.00	18,200	0.00
SUPPLIES	5,041	0.00	33,274	0.00	13,274	0.00	13,274	0.00
PROFESSIONAL DEVELOPMENT	55,274	0.00	35,350	0.00	65,350	0.00	65,350	0.00
COMMUNICATION SERV & SUPP	0	0.00	21,081	0.00	21,081	0.00	21,081	0.00
PROFESSIONAL SERVICES	34,095	0.00	135,746	0.00	115,746	0.00	115,746	0.00
HOUSEKEEPING & JANITORIAL SERV	0	0.00	376	0.00	376	0.00	376	0.00
M&R SERVICES	0	0.00	81,462	0.00	61,462	0.00	61,462	0.00
COMPUTER EQUIPMENT	451	0.00	12,000	0.00	12,000	0.00	12,000	0.00
OFFICE EQUIPMENT	0	0.00	1,000	0.00	1,000	0.00	1,000	0.00
OTHER EQUIPMENT	17,739	0.00	9,500	0.00	19,500	0.00	19,500	0.00
BUILDING LEASE PAYMENTS	0	0.00	6,941	0.00	6,941	0.00	6,941	0.00
EQUIPMENT RENTALS & LEASES	8,977	0.00	26,080	0.00	26,080	0.00	26,080	0.00
MISCELLANEOUS EXPENSES	93,412	0.00	89,749	0.00	109,749	0.00	109,749	0.00
REBILLABLE EXPENSES	44,753	0.00	50,000	0.00	50,000	0.00	50,000	0.00
TOTAL - EE	708,297	0.00	1,068,588	0.00	1,068,588	0.00	1,068,588	0.00

1/20/16 18:13 im_didetail Page 30 of 94

JUDICIARY REPORT 10 FY2017 GO	OVERNOR R	ECOMMEN	IDATION				DECISION ITE	EM DETAIL
Budget Unit	FY 2015	FY 2015	FY 2016	FY 2016	FY 2017	FY 2017	FY 2017	FY 2017
Decision Item	ACTUAL	ACTUAL	BUDGET	BUDGET	DEPT REQ	DEPT REQ	GOV REC	GOV REC
Budget Object Class	DOLLAR	FTE	DOLLAR	FTE	DOLLAR	FTE	DOLLAR	FTE
JUDICIAL BR TRNG & EDUCATION								
CORE								
PROGRAM DISTRIBUTIONS	136	0.00	100	0.00	100	0.00	100	0.00
TOTAL - PD	136	0.00	100	0.00	100	0.00	100	0.00
GRAND TOTAL	\$1,194,962	10.61	\$1,650,505	11.00	\$1,650,505	11.00	\$1,650,505	11.00
GENERAL REVENUE	\$0	0.00	\$0	0.00	\$0	0.00	\$0	0.00
FEDERAL FUNDS	\$0	0.00	\$225,000	0.00	\$225,000	0.00	\$225,000	0.00
OTHER FUNDS	\$1,194,962	10.61	\$1,425,505	11.00	\$1,425,505	11.00	\$1,425,505	11.00

u				

Office of State Courts Administrator

Technical Assistance

	OSCA	Court	Statewide	Judicial	Total
		Improvement	Court	Education	
			Automation		
GR	\$4,600,000	\$0	\$0	\$0	\$4,600,000
FEDERAL	\$0	\$985,000	\$0	\$0	\$985,000
OTHER	\$0	\$0	\$250,000	\$80,000	\$330,000
TOTAL	\$4,600,000	\$985,000	\$250,000	\$80,000	\$5,915,000

1. What does this program do?

- Assists the Supreme Court in the administration of the courts; promulgates and administers the methods and systems adopted by the Court; and directs the payment of state monies appropriated for the maintenance and operation of the judicial system.
- Prepares the annual budget for the judiciary; develops fiscal impact estimates for proposed legislation affecting the judiciary; and administers the various funding sources, that are needed to maintain and/or complete the many court improvement projects.
- Facilitates courts on the collection and disbursement of court costs, fees, miscellaneous charges and surcharges consistent with applicable statutes and Supreme Court rules, which includes: promulgating rules and regulations on the assessment and payment of court costs, administrating tax offset and promulgating recommended accounting review procedures to appointing authorities. Contracts with the courts to perform bank reconciliations. Assists courts with debt collection per Court Operating Rule 21.03.
- Administers the fees and expenses of providers of auxiliary aids and services requested by deaf or hard of hearing individuals serving before any civil or juvenile proceeding; and the fees and expenses of foreign language interpreters in criminal and juvenile cases.
- Publishes handbooks and instructional information for 1,500 trial court clerks and 1,000+ municipal division clerks so courts meet all legally mandated reporting requirements, and coordinates the publication of judicial bench books.
- Assists courts with implementing case processing time standards, maintaining a uniform court record-keeping system and maintaining workload statistics.
 Additionally, provides on-site case processing reviews to improve efficiency.
- Develops juvenile court performance standards and offender assessment forms. Trains juvenile court staff on the use of standards and assessment forms. In addition, assists with the implementation of offender assessment procedures and sex offender registration.
- Develops treatment court standards and risk and needs assessment forms and training.
- Provides statistical sentencing information and staff support to the Missouri Sentencing Advisory Commission.
- Designs, implements and assists courts with program evaluations, compilation of statistical caseload information, estimates for judicial resources and publishing related reports to meet federal and state laws.

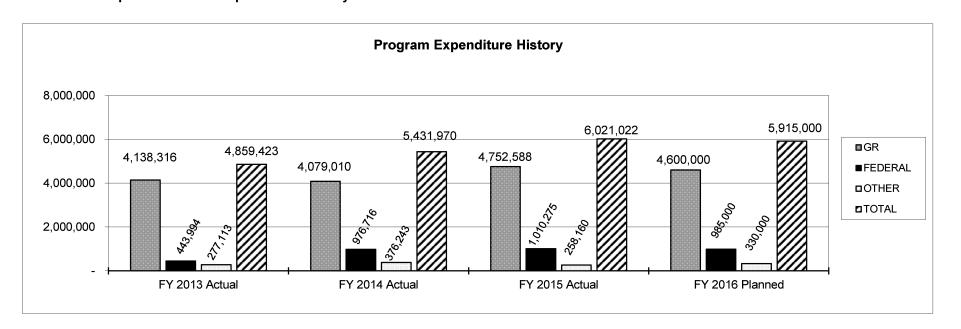
ludiciary
Office of State Courts Administrator
Fechnical Assistance
 Works with the courts to implement more efficient procedures and practices such as installations and training for video conferencing and elimination of unnecessary tasks, etc.
Provides assistance to the courts on human resource matters such as employee recruitment, classification and discipline.
 Operates a help desk that provides technical assistance to staff within the judiciary on a daily basis, ranging from assistance with automated systems, financial matters, court procedures, research and evaluation, human resource issues, payroll processing and other administrative issues.
 Provides functional and technical assistance to users of the Missouri eFiling System. Trains attorneys on the use of eFiling through the use of videos on the web page and webinar training.
2. What is the authorization for this program.
3452.340, §476.777, §105.961, §488.5028, §477.650, §488.031, §43.518, §494.455, §488.082, §211.326, §211.322, §211.141, §478.072, RSMo, Supreme Court Operating Rules 7, 17, 21, 4.71, 11.03, 82.03, 4, and 82.04; and Article V, section 6, Missouri Constitution. Title II of the Americans with Disabilities Act, Federal Executive Order 13166, Title VI of the Civil Rights Act of 1964, Title VI regulations.
B. Are there federal matching requirements? If yes, please explain.
No.
l. Is this a federally mandated program? If yes, please explain.
No.

Judiciary

Office of State Courts Administrator

Technical Assistance

5. Provide actual expenditures for the prior three fiscal years.



6. What are the sources of the "Other" funds?

Statewide Court Automation Fund and Judicial Education Fund.

Judiciary	
Office of State Courts Administrator	
Technical Assistance	

7a. Provide an effectiveness measure.

Help Desk Calls

	FY 2011	FY 2012	FY 2013	FY 2014	FY 2015	Projected FY 2016
Support Unit	15,829	15,835	16,325	13,788	15,189	15,101
Research Unit	472	532	446	275	223	315
CPA	6,357	6,727	6,203	7,884	8,241	8,443
Help Desk	39,469	48,584	51,076	67,302	66,435	67,000
eFiling	N/A	7,198	12,095	18,429	17,941	18,000
User Support (Local Area Network)	2,873	2,898	3,030	4,623	4,508	4,700
Communications (Wide Area Network)	384	496	623	1,025	996	905
Server Management	2,015	2,394	1,631	1,579	1,208	1,473
Application Support	1,781	2,467	5,029	7,604	5,598	6,077
Application Development	28	466	350	153	104	202
Notes	4,576	4,288	4,782	5,035	5,532	6,000
Financial	143	152	142	87	154	128
Training	360	261	315	327	313	318
Security	4,576	5,230	5,886	7,151	8,349	8,000
Technical Coordinators	57	94	N/A	N/A	N/A	N/A
USG Techs	N/A	57	N/A	N/A	N/A	N/A
Program Unit	402	103	55	140	408	201
Central Transcribing	289	287	294	252	210	252
Facilities	162	70	56	27	21	25
Customer Relations	165	259	831	676	225	577
Total	79,938	98,398	109,169	136,357	135,655	137,716

Judiciary
Office of State Courts Administrator
Technical Assistance
7b. Provide an efficiency measure.
N/A
7c. Provide the number of clients/individuals served (if applicable). ● 413 judges/commissioners
● 300+ municipalities ● 5,000+ judiciary employees
7d. Provide a customer satisfaction measure, if available. N/A

Judiciary
Office of State Courts Administrator

Court Technology

	OSCA	Court	Court	Total
		Improvement	Automation	
GR	\$7,650,000	\$0	\$0	\$7,650,000
FEDERAL	\$0	\$2,600,000	\$0	\$2,600,000
OTHER	\$0	\$0	\$4,605,000	\$4,605,000
TOTAL	\$7,650,000	\$2,600,000	\$4,605,000	\$14,855,000

1. What does this program do?

- Maintains and supports the computers, servers, websites and information systems and technologies required to operate all Missouri courts.
- Maintains the statewide justice information network connecting 341 servers and 536 routers and switches in 224 locations that allow over 5,000 judiciary employees to share information on one network and to share electronic information with other state systems.
- Maintains and updates the integrated case management software, Judicial Information System (JIS), that services 100 percent of the state's judicial caseload. Also maintains the Jury Management System (JMS) that is used by all 45 circuits.
- Develops, deploys and maintains automated interfaces to share data with the Highway Patrol, local Prosecuting Attorneys, Missouri Department of Social Services, Missouri Department of Health and Senior Services, Attorney General's Office and Missouri Department of Revenue. The shared data is used to populate other automated systems and to meet federal and state reporting guidelines such as criminal history and traffic disposition reporting.
- Maintains the Missouri Juvenile Justice Information System (MOJJIS), which in 2013 made confidential court records for approximately 161,751 juveniles available to appropriate staff at the Missouri Department of Elementary and Secondary Education, Missouri Department of Social Services, Missouri Department of Health and Senior Services, Missouri Department of Mental Health and the courts.
- Maintains Case.net, providing web-based public access to more than 18.9 million open court case records.
- Maintains technologies such as electronic filing of court documents. With electronic filing, case documents are stored electronically at the court and are viewable electronically through Case.net by Missouri attorneys who are registered with the Missouri eFiling System. Access to public case documents by the general public or Missouri attorneys who are not registered users is available at the court during normal business hours. Currently, there are approximately 20,000 attorneys registered to use the system.
- Manages video conferencing in the courts. Video conferencing allows the offender to appear before a judge for arraignment without ever leaving their secure facility. This helps reduce the need for transportation to the appropriate court, the offenders are kept secure reducing the possibility of escape and reducing the need for court security, while the safety of the court personnel and general public is not jeopardized. Mental health hearings are also using video conferencing statewide, realizing both savings in transportation costs as well as savings in staff time that can now be productively spent on patient care.
- 2. What is the authorization for this program, i.e., federal or state statute, etc.? (Include the federal program number, if applicable.) §476.055, §483.082, and §488.027, RSMo.

Judiciary

Office of State Courts Administrator

Court Technology

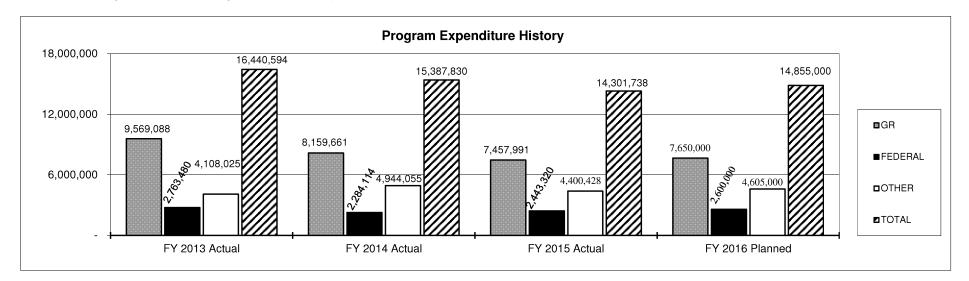
3. Are there federal matching requirements? If yes, please explain.

No.

4. Is this a federally mandated program? If yes, please explain.

Not directly. However, data from JIS is used to meet state reporting mandates such as criminal history and traffic disposition reporting and is forwarded to other state agencies to meet their federal reporting mandates such as the National Instant Criminal Background Check System (NICS). Some of the data required for NICS reporting is only available electronically through JIS.

5. Provide actual expenditures for the prior three fiscal years.



6. What are the sources of the "Other" funds?

Statewide Court Automation Fund and Crime Victims Compensation Fund.

Judiciary

Office of State Courts Administrator

Court Technology

7a. Provide an effectiveness measure.

Cost avoidance by Missouri Department of Corrections for video court proceedings

		2011		2012		2013		2014		2015
January	\$	8,704.08	\$	19,538.42	\$	30,630.72	\$	33,190.39	\$	33,583.42
February	\$	9,848.73	\$	17,649.36	\$	25,118.78	\$	30,869.50	\$	38,936.79
March	\$	17,751.25	\$	22,920.41	\$	29,223.34	\$	34,887.23	\$	41,004.37
April	\$	15,455.66	\$	25,241.08	\$	32,446.85	\$	45,941.67	\$	40,139.94
Мау	\$	11,948.18	\$	28,350.04	\$	37,381.76	\$	42,759.33	\$	43,813.08
June	\$	13,509.44	\$	26,719.67	\$	36,710.20	\$	42,393.55	\$	53,846.14
July	\$	22,265.79	\$	22,943.11	\$	33,556.92	\$	39,381.80	\$	41,935.56
August	\$	19,217.70	\$	24,503.07	\$	30,586.12	\$	45,569.81		
September	\$	21,822.45	\$	31,134.49	\$	31,496.28	\$	38,005.03		
October	\$	17,796.91	\$	27,982.05	\$	34,011.16	\$	42,579.99		
November	\$	20,463.33	\$	38,592.40	\$	36,391.98	\$	39,360.96		
December	\$	14,749.14	\$	26,519.56	\$	31,340.02	\$	45,109.40		
Total	\$	193,532.66	\$	312,093.66	\$	388,894.13	\$	480,048.66	\$:	293,259.30
	_		_		_		_		_	

Average Monthly Savings

\$ 16,127.72 \$ 26,007.81 \$ 32,407.84 \$ 40,004.06 \$ 41,894.19

CV 0010 | CV 0010 | CV 0014 |

Note: Data provided by Missouri Department of Corrections.

7b. Provide an efficiency measure.

CASES TRANSFERRED

To:

	CY 2011	CY 2012	CY 2013	CY 2014	CY 2015
Missouri Victim Automated Notification System	366,034	379,991	378,974	361,429	352,169
Criminal History Reporting #	474,442	858,963	849,520	862,725	824,165
Traffic Reporting to DOR	439,252	465,326	465,613	443,843	425,119
National Instant Criminal Background Check System	3,195	3,094	4,472	8,418	8,572
Protection Order Messages-sent to MSHP	107,715	107,721	102,693	95,018	94,600

From:

	CY 2011	CY 2012	CY 2013	CY 2014	CY 2015
MSHP	204,061	286,348	356,010	348,475	345,293
Prosecuting Attorneys	111,727	119,003	126,549	106,936	124,248
Fine Collection Center	35,057	29,387	13,403	7,295	7,364
MO Department of Revenue (Tax Offset Intercepts)	10,947	10,502	11,923	13,409	14,167
Protection Order Messages-received from MSHP	98,336	95,339	108,634	106,936	131,481

[#] System enhancements were implemented in 2010 that improved the quality of data being sent. This has reduced the need to send a record multiple times.

Judiciary
Office of State Courts Administrator
Court Technology

7b. Provide an efficiency measure. (Continued)

Circuit Courts on eFiling									
	CY 2011	CY 2012	CY 2013	CY 2014	CY 2015	Planned CY 2016			
Cummulative Number of Courts on eFiling	2	6	32	63	96	115			
Cummulative Caseload Percentage	4.38%	5.11%	40.97%	77.25%	96.30%	100.00%			

^{*}The Supreme Court has been efiling since CY 2011.

7c. Provide the number of clients/individuals served (if applicable)

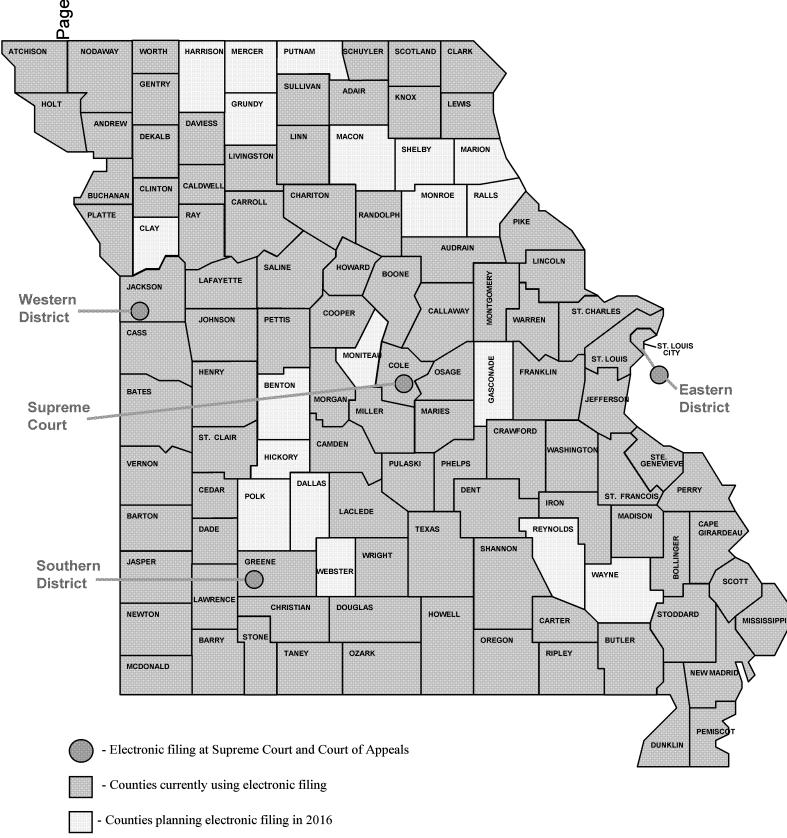
Serves the Supreme Court, the three districts of the court of appeals, 114 Missouri counties and the City of St. Louis.

7d. Provide a customer satisfaction measure, if available.

N/A

^{**}The three disctricts of the Court of Appeals have been efiling since CY 2012.

Electronic Courts in Missouri



J	u	d	ic	ia	ry
•					- ,

OSCA - Judicial Education

Training

	OSCA	Court Improvement Project	Judicial Education	Total
GR	\$107,824		\$0	\$107,824
FEDERAL	\$0	170,000	\$0	\$170,000
OTHER	\$0	\$0	\$1,165,000	\$1,165,000
TOTAL	\$107,824	\$170,000	\$1,165,000	\$1,442,824

1. What does this program do?

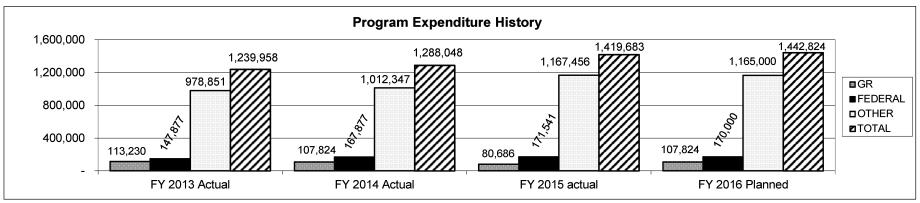
- Coordinates education programs for approximately 5,000 state, county and municipal court personnel as follows: appellate court education, trial judge education, municipal judge education, juvenile division education, clerk education, municipal clerk education, and court reporter education.
- Coordinates civic education programming on the role of courts and the importance of a fair and impartial judiciary for the people of Missouri, including elementary, high school and college students, civic groups, and legislators.
- Provides new and ongoing training to ensure current and newly enacted laws and procedures are correctly followed.
- Orients new employees to a complex set of laws and procedures, all of which must be understood and adhered to if Missouri citizens are to have their cases resolved fairly and expeditiously.
- Assists in expanding the skill set and knowledge base of front-line personnel such as juvenile officers, detention workers and court clerks. These courses
 and programs are also designed to satisfy court reporter requirements mandated by statute and meet professional standards set by Supreme Court Rule.
- Provides essential educational programs and classes such as new juvenile officer orientation, child abuse and neglect training, case planning and assessment, fundamental skills and safety for the juvenile justice professional, fundamental skills for detention staff, faculty development, court clerk college, new clerk orientation, case processing, judicial college, new judge orientation, trial skill seminars, and annual legislative updates.
- Training is provided using various delivery methods including: conferences/colleges/seminars, classroom instruction, instructor-led webinars, videos, webbased training and job aids.
- Update and maintain GOLD (Great Online Learning Domain). GOLD provides court personnel with detailed information for using the Justice Information System (JIS). It is an online reference tool that contains valuable information, procedures, and step-by-step instructions for case processing in JIS.

		~	^		2	P	
•	u	d	L	ı	а		v

OSCA - Judicial Education

Training

- Provides judiciary employees with instant access to online learning courses, schedules and details about traditional learning events offered by Judicial Education, as well as access to performance support and knowledge documents. This is available through JEWELS (Judicial Education Web Learning System), a Web-based learning management system. JEWELS provides judiciary employees with the tools necessary for finding training, managing learning, and tracking professional growth.
- Administers the JEWELS learning management system by maintaining user accounts, creating learning activities, maintaining attendance rosters and
 uploading course content as well as archiving expired content. This program also troubleshoots JEWELS performance issues; provides training for line
 staff, supervisors, instructors and administrators; creates and produces informational reports; and provides support for the webinar/web conference
 software for the delivery of synchronous online training.
- Provides audio visual (AV) equipment for use during educational and professional conferences/programs. Judicial Education
 staff further provide audio visual support for all of the educational activities presented by OSCA. This includes delivering the equipment, set-up, and
 on-site support during the activity. In addition, all of the AV equipment is maintained by Judicial Education staff.
- 2. What is the authorization for this program, i.e., federal or state statute, etc.? (Include the federal program number, if applicable.) §211.326, §211.327, §476.057 and §476.058, RSMo; SCR 14.09, 15.05 and 18.05.
- Are there federal matching requirements? If yes, please explain. No.
- 4. Is this a federally mandated program? If yes, please explain.
- 5. Provide actual expenditures for the prior three fiscal years.



Ju		

OSCA - Judicial Education

Training

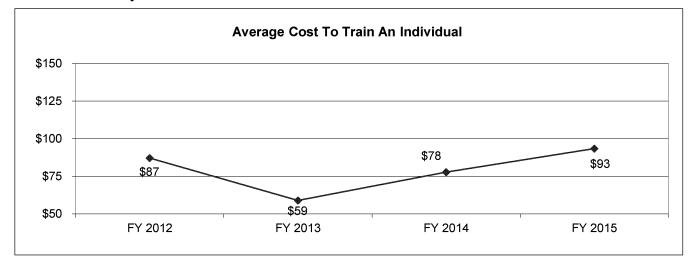
6. What are the sources of the "Other " funds?

Court Automation, Judicial Education and Training Fund, Federal Grant Funding

7a. Provide an effectiveness measure.

Judicial Education provides more knowledgeable front-line court staff and improves case process efficiencies.

7b. Provide an efficiency measure.

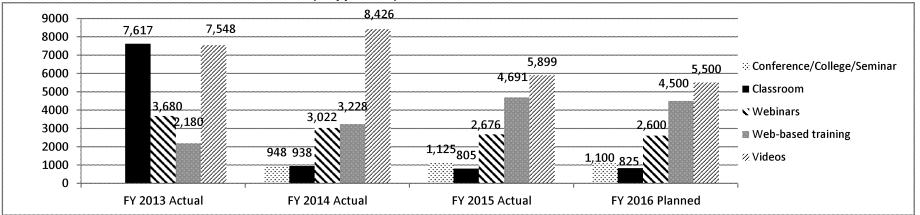


Judiciary

OSCA - Judicial Education

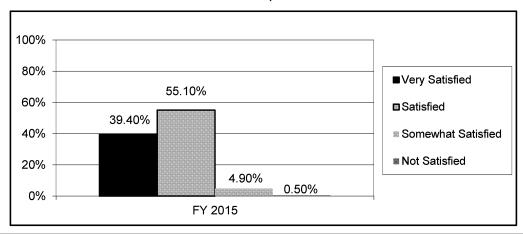
Training

7c. Provide the number of clients/individuals served (if applicable).



Judicial Education provides learning opportunities in a variety of methodologies. This chart lists the number of staff participating for each category. Conference/college/seminar includes multi-day programs with a variety of 1, 2, or 4 hour topics/sessions. Classroom is instructor-led traditional classes. Webinars are instructor-led distance learning activities. Web-based training is self-paced interactive courses. Videos are self-paced informational videos.

7d. Provide a customer satisfaction measure, if available.



Judiciary	
Office of State Courts Administrator	
Basic Civil Legal Services	

	Supreme Court	Total
GR	\$0	\$0
FEDERAL	\$0	\$0
OTHER	\$4,200,000	\$4,200,000
TOTAL	\$4,200,000	\$4,200,000

1. What does this program do?

The Basic Civil Legal Services Fund, passed in SB 447 (2003), funds the work of Missouri's four Legal Aid programs, which provide access to the civil justice system to low-income Missourians to protect their fundamental legal rights. Moneys collected must be paid to the Office of State Court Administrator and credited to the Basic Civil Legal Services Fund.

In addition to other fees authorized by law, and subject to lawful filing fee exemptions, the clerk of each court shall collect the following fees on the filing of any civil and criminal action or proceeding, including an appeal: appeals \$20.00; circuit division \$10.00; and, associate division \$8.00.

The Missouri Legal Aid programs handled over 13,000 cases in 2014. By far, the largest practice area for the programs is domestic violence prevention, which accounts for over 34% of the programs' caseload. Work for victims of domestic violence includes obtaining Protective Orders, divorces and child custody orders for victims. Protective Orders and related legal work for victims have been shown to be one of the single most effective resources for stopping domestic violence.

Another major focus of the Legal Aid programs is to ensure that adults and children have access to medical care through the MoHealthNet system. Access to these benefits reduces the number of emergency room visits and the cost of medical care for everyone. The Programs win over 85% of the cases they bring to obtain access to medical care for their clients.

- 2. What is the authorization for this program, i.e., federal or state statute, etc.? (Include the federal program number, if applicable.) §§477.650 and 488.031, RSMo
- 3. Are there federal matching requirements? If yes, please explain.

No.

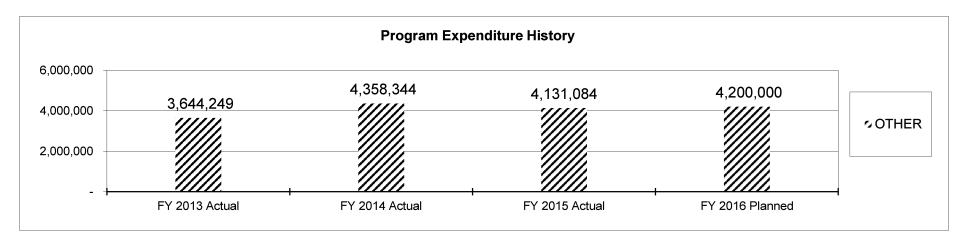
Judiciary
Office of State Courts Administrator

Basic Civil Legal Services

4. Is this a federally mandated program? If yes, please explain.

No.

5. Provide actual expenditures for the prior three fiscal years.



6. What are the sources of the "Other" funds?

Basic Civil Legal Services Fund.

7a. Provide an effectiveness measure.

Case results are overwhelmingly positive, with a success rate exceeding 80 percent in cases litigated or taken to an administrative hearing.

7b. Provide an efficiency measure.

N/A

7c. Provide the number of clients/individuals served (if applicable)

There are four regional legal aid offices located in Kansas City, St. Louis, Columbia and Springfield. The programs completed 13,488 cases in 2014 and estimate that their services benefited at least twice that number of low-income people, who were the family members and household members of their clients.

7d. Provide a customer satisfaction measure, if available.

Refer to 7a.

INTRODUCTION TO THE COURT OF APPEALS BUDGET

The court of appeals is an intermediate appellate court and is divided by statute into three districts. The Western District sits in Kansas City, the Eastern District sits in St. Louis and the Southern District sits in Springfield and Poplar Bluff. The number of judges in each district is also set by statute. The Western District has 11 judges, the Eastern District has 14 judges and the Southern District has 7 judges.

Amendments to the Missouri Constitution in 1970 expanded the appellate jurisdiction of the court of appeals to include cases not within the exclusive jurisdiction of the Supreme Court as specified in article V, section 3. All litigants have a right of appeal to the appropriate appellate court from final judgments in all civil and criminal cases. In 98% of the cases, the right of appeal is to the intermediate court of appeals. Judges are nominated by the nonpartisan Appellate Judicial Commission and appointed by the governor. If approved by the voters at the first general election after their first 12 months in office, they serve 12-year terms. Judges in each district elect a chief judge to serve for a term fixed by the district.

Last year, there were 13,619 motions, appeals and writs filed and 13,090 motions, appeals and writs disposed.

To assist the court of appeals in carrying out its constitutional obligations, staff of the three districts share common functions including keeping records and filings; arranging dockets; reviewing briefs and motions to present them to the court in an organized manner; issuing court orders; transporting prisoners; and carrying out financial and personnel management, legal research and library functions. Staffing patterns for carrying out these duties vary among the three districts depending upon local needs. Case management is facilitated by use of the statewide case management system known as Judicial Information System (JIS).

The three districts of the court of appeals are increasingly concerned about their ability to hire and retain quality non-judicial personnel. A well trained, competent work force is essential to the effective and efficient operation of the court of appeals, as well as all other government agencies.

The total FY 2017 request for the court of appeals is \$12,748,347. Funds to operate the court of appeals are appropriated separately to each district: the Western District is requesting \$4,391,304; the Eastern District is requesting \$5,646,433; and the Southern District is requesting \$2,710,610. In this request, the three districts of the Court of Appeals agree that there are certain additional resources that are necessary to permit the Court of Appeals, as a whole, to perform its constitutional obligations. Those resources, in order of priority, are:

The three districts of the Court of Appeals need to maintain a core of experienced law clerks to assist judges in researching legal issues and conducting the Court's business. The need for each district is to fund the law clerk job classification with sufficient

dollars to retain qualified personnel. The amount is \$129,377 for the Western District, \$205,943 for the Eastern District and \$43,488 for the Southern District. **The total for these decision items is \$378,808.**

As part of the judiciary-wide technology upgrade decision item, the three districts of the Court of Appeals are in need of an ongoing computer upgrade core to be used to replace computers and other related electronic equipment on a regular basis. All three districts are asking that funds for each be equal to the amount needed to replace approximately one-fourth of their computer and electronic equipment items each year to avoid the need for massive replacements of such equipment periodically in a single fiscal year. The amount requested is \$48,993 for the Western District, \$80,476 for the Eastern District and \$59,011 for the Southern District. The total of all these decision items is \$188,480.

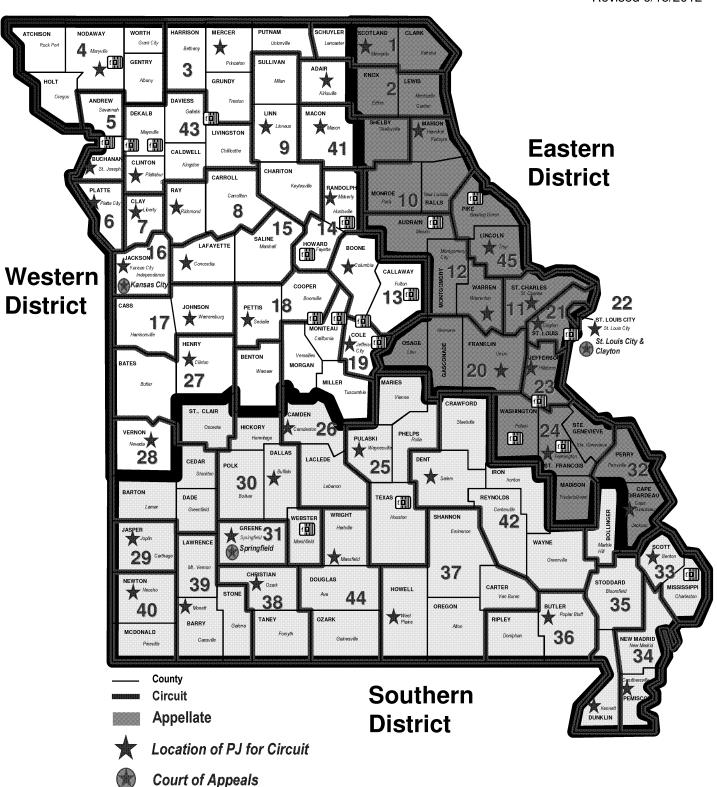
While needs vary from one court to another, the overall sought after result is the same – a secure environment for the resolution of conflicts and the administration of justice for all Missourians. The amount requested is \$42,829 for the Western District, \$30,000 for the Eastern District and \$31,370 for the Southern District. **The total of all these decision items is \$104,199.**

The three districts of the Court of Appeals need to fund the cost of keeping current with increased costs of access to current legal research services, both automated material and traditional books and services. The continued deterioration of core funding for appellate law libraries will adversely affect the legal research required for timely case disposition and the quality of legal analysis. The amount requested is \$20,326 for the Western District, \$18,125 for the Eastern District and \$22,442 for the Southern District. **The total of all these decision items is \$60,893.**

Correctional Centers

Missouri's 45 Judicial Circuits and 3 Appellate Districts

Revised 6/15/2012



FISCAL YEAR 2017 COURT OF APPEALS CORE BY DISTRICT

PERSONAL SERVICE:

District		ppellate Judges		cial Admin. ssistants	La	w Clerks		Clerk	Staff	Counsel *	Ot	her Staff	Perso	Total onal Service
Western District	11.00	\$1,695,938	6.00	\$238,632	22.00	\$1,077,617	1.00	\$88,368	1.00	\$72,774	12.50	\$602,576	53.50	\$3,687,537
Eastern District	14.00	\$2,158,467	14.00	\$554,345	28.00	\$1,332,753	1.00	\$77,557	1.00	\$88,363	16.25	\$658,957	74.25	\$4,870,442
Southern District	7.00	\$1,079,233	7.00	\$277,968	9.00	\$461,001	1.00	\$88,368	1.00	\$72,768	6.60	\$307,253	31.60	\$2,286,591
TOTAL	32.00	\$4,933,638	27.00	\$1,070,945	59.00	\$2,871,371	3.00	\$254,293	3.00	\$233,905	35.35	\$1,568,786	159.35	\$10,844,570

Total Fringes (HB 5)

\$4,570,897

EXPENSE AND EQUIPMENT:

District	Travel	Utilities, Janitorial, & M&R Services	Library & Research	Equipment	Other	Total Expense & Equipment
Western District	\$31,606	\$132,156	\$142,407	\$3,950	\$112,776	\$422,895
Eastern District	\$28,220	\$4,000	\$132,000	\$28,000	\$195,649	\$391,369
Southern District	\$20,497	\$3,062	\$150,299	\$25,619	\$43,192	\$242,669
TOTAL	\$80,323	\$139,218	\$424,706	\$57,569	\$351,617	\$1,056,933

TOTAL CORE REQUEST:

Western District\$4,110,432Eastern District\$5,261,811Southern District\$2,529,260

TOTAL - COURT OF APPEALS \$11,901,503

^{*} This position is the Court Administrator in the Eastern District.

FISCAL YEAR 2017 COURT OF APPEALS CORE AND NEW DECISION ITEMS

DEPARTMENT FY 2017 REQUESTS:

Item	We	stern District	Ea	stern District	Sou	ıthern District	Total
Core	\$	4,110,432	\$	5,261,811	\$	2,529,260	\$ 11,901,503
Constitutional Mandate FY 16	\$	16,863	\$	21,462	\$	10,731	\$ 49,056
Constitutional Mandate FY 17	\$	22,484	\$	28,616	\$	14,308	\$ 65,408
E Courts	\$	48,993	\$	80,476	\$	59,011	\$ 188,480
Law Clerk Salary and Retention	\$	129,377	\$	205,943	\$	43,488	\$ 378,808
Security Improvements	\$	42,829	\$	30,000	\$	31,370	\$ 104,199
Law Library	<u>\$</u>	20,326	\$	18,125	\$	22,442	\$ 60,893
Total Request	\$	4,391,304	\$	5,646,433	\$	2,710,610	\$ 12,748,347

GOVERNOR FY 2017 RECOMMENDATIONS:

Item	We	stern District	Ea	stern District	Sou	thern District	Total
Core	\$	4,110,432	\$	5,261,811	\$	2,529,260	\$ 11,901,503
Constitutional Mandate FY 16	\$	16,863	\$	21,462	\$	10,731	\$ 49,056
Constitutional Mandate FY 17	\$	22,484	\$	28,616	\$	14,308	\$ 65,408
Pay Plan	\$	39,831	\$	54,240	\$	24,147	\$ 118,218
E Courts	\$	_	\$	_	\$	_	\$ -
Law Clerk Salary and Retention	\$	-	\$	-	\$	_	\$ -
Security Improvements	\$	-	\$	-	\$	_	\$ -
Law Library	\$		\$		\$		\$
Total Request	\$	4,189,610	\$	5,366,129	\$	2,578,446	\$ 12,134,185

Court of Appeals Workload History

	Actual	2004	Actual	2005	Actual	2006	Actual	2007	Actual	2008	Actual 2	2009
	Filed	Disposed	Filed D	Disposed								
APPEALS												
Western	1,112	1,255	1,177	1,184	1,260	1,175	1,250	1,273	1,107	1,187	1,175	1,174
Eastern	1,424	1,492	1,481	1,305	1,544	1,563	1,442	1,557	1,348	1,387	1,481	1,395
Southern	575	596	629	620	640	610	624	641	534	606	623	561
Total	3,111	3,343	3,287	3,109	3,444	3,348	3,316	3,471	2,989	3,180	3,279	3,130
WRITS												
Western	148	151	173	173	203	208	183	172	161	165	165	170
Eastern	210	207	241	245	222	221	201	204	246	246	218	223
Southern	66	62	102	97	104	110	111	108	75	79	87	84
Total	424	420	516	515	529	539	495	484	482	490	470	477
MOTIONS												
Western	3,489	3,666	3,449	3,428	4,115	4,185	3,713	3,737	3,593	3,579	3,656	3,662
Eastern	5,286	4,942	5,430	5,134	5,515	5,086	4,904	4,455	5,133	4,497	5,135	4,470
Southern	1,729	1,778	1,897	1,925	1,854	1,914	1,919	1,982	1,903	2,002	1,900	1,978
Total	10,504	10,386	10,776	10,487	11,484	11,185	10,536	10,174	10,629	10,078	10,691	10,110
	Ac	tual 2004	Ac:	tual 2005	Ac	tual 2006	Ac	tual 2007	Ac	tual 2008	Acti	ual 2009
OPINIONS	,		, 10	2000	,		, .0		,		, 101	aa. 2 000
Western		689		729		684		714		685		676
Eastern		904		918		962		901		848		876
Southern		357		350		363		357		361		359
Total		1,950		1,997		2,009		1,972		1,894		1,911

Court of Appeals Workload History

	Actual 2	2010 Disposed	Actual Filed	2011 Disposed	Actual Filed	2012 Disposed	Actual :	2013 Disposed	Actual : Filed [2014 Disposed	Actual : Filed [2015 Disposed
APPEALS		op000u		2.00000		Diopossa		op0000		- lopocou		opooou
Western	1,318	1,204	1,244	1,293	1,124	1,269	1,076	1,121	935	1,008	953	979
Eastern	1,703	1,579	1,661	1,675	1,532		1,317	1,438	1,337	1,381	1,470	1,233
Southern	673	615	703	699	588	628	583	634	535	567	497	505
Total	3,694	3,398	3,608	3,667	3,244	3,438	2,976	3,193	2,807	2,956	2,920	2,717
WRITS												
Western	160	159	178	178	150	153	157	155	136	130	140	147
Eastern	186	184	183	190	155		164	166	174	175	148	150
Southern	72	78	80	78	89		77	84	84	75	88	93
Total	418	421	441	446	394	381	398	405	394	380	376	390
MOTIONS												
Western	3,686	3,823	3,939	4,052	3,586	3,730	3,289	3,416	3,315	3,413	3,112	3,252
Eastern	5,129	4,741	5,549	4,974	5,497	•	5,242	4,776	4,672	4,105	5,345	4,753
Southern	2,055	2,114	2,281	2,337	2,125	•	2,027	2,154	2,135	2,245	1,866	1,978
Total	10,870	10,678	11,769	11,363	11,208		10,558	10,346	10,122	9,763	10,323	9,983
		1.0040						1.0040		10044		10045
OPINIONS	Act	ual 2010	Ac	tual 2011	Α	ctual 2012	Act	ual 2013	Act	ual 2014	Act	ual 2015
Western		676		751		742		636		571		606
Eastern		868		884		742 865		855		738		735
Southern		387		420		430		346		756 257		733 298
Total		1,931		2,055		2,037		1,837		1,566		1,639
		.,		2,000		2,00.		.,		1,000		1,000
				2014	% of State	Correctional	Inmate Op	perating				
				Population	Population	Institutions	Capa	city				
			Western	2,097,029	35%	12	50.74	1%				
						_						

Eastern 2,483,300

Total 6,052,114

Southern <u>1,471,785</u>

41%

<u>24%</u>

100%

6

36.41%

12.85%

JUDICIARY REPORT 9 FY2017 GOVERNOR RECOMMENDATION

DECISION ITEM SUMMARY

Budget Unit								
Decision Item	FY 2015	FY 2015	FY 2016	FY 2016	FY 2017	FY 2017	FY 2017	FY 2017
Budget Object Summary	ACTUAL	ACTUAL	BUDGET	BUDGET	DEPT REQ	DEPT REQ	GOV REC	GOV REC
Fund	DOLLAR	FTE	DOLLAR	FTE	DOLLAR	FTE	DOLLAR	FTE
COURT OF APPEALS-WESTERN DIST								
CORE								
PERSONAL SERVICES GENERAL REVENUE	3,632,768	52.48	3,687,537	53.50	3,687,537	53.50	3,687,537	53.50
TOTAL - PS	3,632,768	52.48	3,687,537	53.50	3,687,537	53.50	3,687,537	53.50
EXPENSE & EQUIPMENT GENERAL REVENUE	439,354	0.00	422,895	0.00	422,895	0.00	422,895	0.00
TOTAL - EE	439,354	0.00	422,895	0.00	422,895	0.00	422,895	0.00
TOTAL	4,072,122	52.48	4,110,432	53.50	4,110,432	53.50	4,110,432	53.50
Pay Plan - 0000012								
PERSONAL SERVICES								
GENERAL REVENUE	0	0.00	0	0.00	0	0.00	39,831	0.00
TOTAL - PS	0	0.00	0	0.00	0	0.00	39,831	0.00
TOTAL	0	0.00	0	0.00	0	0.00	39,831	0.00
MO Citizen's Comm Salary FY16 - 1100001								
PERSONAL SERVICES								
GENERAL REVENUE	0	0.00	0	0.00	16,863	0.00	16,863	0.00
TOTAL - PS	0	0.00	0	0.00	16,863	0.00	16,863	0.00
TOTAL	0	0.00	0	0.00	16,863	0.00	16,863	0.00
MO Citizen's Comm Salary FY17 - 1100002								
PERSONAL SERVICES								
GENERAL REVENUE	0	0.00	0	0.00	22,484	0.00	22,484	0.00
TOTAL - PS	0	0.00	0	0.00	22,484	0.00	22,484	0.00
TOTAL	0	0.00	0	0.00	22,484	0.00	22,484	0.00

JUDICIARY REPORT 9 FY2017 GOVERNOR RECOMMENDATION

DECISION ITEM SUMMARY

Budget Unit								
Decision Item	FY 2015	FY 2015	FY 2016	FY 2016	FY 2017	FY 2017	FY 2017	FY 2017
Budget Object Summary	ACTUAL	ACTUAL	BUDGET	BUDGET	DEPT REQ	DEPT REQ	GOV REC	GOV REC
Fund	DOLLAR	FTE	DOLLAR	FTE	DOLLAR	FTE	DOLLAR	FTE
COURT OF APPEALS-WESTERN DIST								
E- Courts - 1100005								
EXPENSE & EQUIPMENT								
GENERAL REVENUE		0.00	0	0.00	48,993	0.00	0	0.00
TOTAL - EE		0.00	0	0.00	48,993	0.00	0	0.00
TOTAL		0.00	0	0.00	48,993	0.00	0	0.00
Appellate Law Clerk Salary - 1100009								
PERSONAL SERVICES								
GENERAL REVENUE		0.00	0	0.00	129,377	0.00	0	0.00
TOTAL - PS		0.00	0	0.00	129,377	0.00	0	0.00
TOTAL		0.00	0	0.00	129,377	0.00	0	0.00
Appellate Security Improvement - 1100010								
EXPENSE & EQUIPMENT								
GENERAL REVENUE		0.00	0	0.00	42,829	0.00	0	0.00
TOTAL - EE		0.00	0	0.00	42,829	0.00	0	0.00
TOTAL		0.00	0	0.00	42,829	0.00	0	0.00
Appellate Law Library - 1100011								
EXPENSE & EQUIPMENT								
GENERAL REVENUE		0.00	0	0.00	20,326	0.00	0	0.00
TOTAL - EE		0.00	0	0.00	20,326	0.00	0	0.00
TOTAL	ı	0.00	0	0.00	20,326	0.00	0	0.00
GRAND TOTAL	\$4,072,12	2 52.48	\$4,110,432	53.50	\$4,391,304	53.50	\$4,189,610	53.50

CORE DECISION ITEM

Judiciary					Budget Unit _	14301C			
Court of Appeals	s - Western Distri	ct			_				
Core					House Bill _	12.315			
1. CORE FINAN	CIAL SUMMARY								
	FY	/ 2017 Budge	t Request			FY 2017	Governor's R	ecommend	ation
	GR	Federal	Other	Total		GR	Federal	Other	Total
PS	3,687,537	0	0	3,687,537	PS	3,687,537	0	0	3,687,537
EE	422,895	0	0	422,895	EE	422,895	0	0	422,895
PSD	0	0	0	0	PSD	0	0	0	0
Total	4,110,432	0	0	4,110,432	Total =	4,110,432	0	0	4,110,432
FTE	53.50	0.00	0.00	53.50	FTE	53.50	0.00	0.00	53.50
Est. Fringe	1,547,357	0	0	1,547,357	Est. Fringe	1,547,357	0	0	1,547,357
Note: Fringes bu	idgeted in House E	Bill 5 except fo	r certain fring	ges	Note: Fringes	budgeted in Ho	use Bill 5 exce	pt for certail	n fringes
budgeted directly	to MoDOT, Highw	vay Patrol, and	d Conservation	on.	budgeted direc	tly to MoDOT, F	Highway Patroi	l, and Conse	ervation.
Other Funds:					Other Funds:				

2. CORE DESCRIPTION

The Missouri Constitution charges the Missouri Court of Appeals, Western District with appellate and original jurisdiction over cases that arise in 45 counties of northern, central and western Missouri. In addition to its headquarters in downtown Kansas City, the Western District regularly holds court in locations throughout its 45 counties including Missouri Western State University; University of Central Missouri; Westminster College; William Jewell College; William Woods University; Truman State University; University of Missouri, Kansas City; and the University of Missouri, Columbia. Twelve of the state's twenty-one correctional institutions are located in the Western District, which results in a large percentage of the writs regularly filed by inmates. In addition, Cole County is within the geographical jurisdiction of this court. Hence, appeals include virtually all cases from the Public Service Commission, the Labor and Industrial Relations Commission, the Administrative Hearing Commission, the Missouri Department of Transportation and the Missouri Gaming Commission. Many of these appeals involve review of complicated and complex evidentiary and legal issues, requiring a great deal more judicial time than the average appeal. A total of 3,313 motions were filed in the Western District in FY 2015. Many of these presented novel and vexing problems uniquely so because the center of state government and most of the state's correctional institutions lie within the Western District.

3. PROGRAM LISTING (list programs included in this core funding)

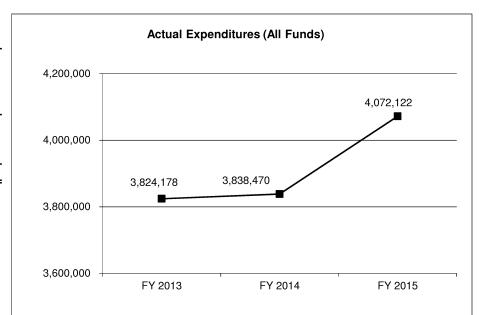
Court of Appeals (page 221)

CORE DECISION ITEM

Judiciary	Budget Unit 14301C
Court of Appeals - Western District	
Core	House Bill 12.315

4. FINANCIAL HISTORY

l .				
	FY 2013 Actual	FY 2014 Actual	FY 2015 Actual	FY 2016 Current Yr.
Appropriation (All Funds)	3,846,484	3,838,533	4,072,563	4,110,432
Less Reverted (All Funds)	(20,039)	0	0	N/A
Less Restricted (All Funds)) o	0	0	N/A
Budget Authority (All Funds)	3,826,445	3,838,533	4,072,563	4,110,432
Actual Expenditures (All Funds)	3,824,178	3,838,470	4,072,122	N/A
Unexpended (All Funds)	2,267	63	441	N/A
Unexpended, by Fund:				
General Revenue	2,267	63	441	N/A
Federal	0	0	0	N/A
Other	0	0	0	N/A



NOTES:

In FY13, the Western District's portion of the General Revenue Core Reduction was \$20,039.

CORE RECONCILIATION

JUDICIARY

COURT OF APPEALS-WESTERN DIST

5. CORE RECONCILIATION

	Budget					
	Class	FTE	GR	Federal	Other	Total
TAFP AFTER VETOES						
	PS	53.50	3,687,537	0	0	3,687,537
	EE	0.00	422,895	0	0	422,895
	Total	53.50	4,110,432	0	0	4,110,432
DEPARTMENT CORE REQUEST						
	PS	53.50	3,687,537	0	0	3,687,537
	EE	0.00	422,895	0	0	422,895
	Total	53.50	4,110,432	0	0	4,110,432
GOVERNOR'S RECOMMENDED	CORE					
	PS	53.50	3,687,537	0	0	3,687,537
	EE	0.00	422,895	0	0	422,895
	Total	53.50	4,110,432	0	0	4,110,432

BUDG	ET UN	T NUMBER:	14301C		DEPARTMENT:	Judiciary		
BUDG	ET UN	T NAME:	Court of Appeal	s - Western District	DIVISION:	Court of Appeals - Western District		
reque	sting ir	dollar and pe	ercentage terms	and explain why the flexi	bility is needed. If fl	expense and equipment flexibility you are lexibility is being requested among divisions, embedding and explain why the flexibility is needed.		
				DEPART	MENT REQUEST			
PS E&E	Genera \$ \$	al Revenue 3,687,537 422,895	100% 100%					
			cibility will be us cify the amount.		•	was used in the Prior Year Budget and the Current		
AC'	TUAL A	PRIOR YEAI MOUNT OF FLE	_	CURRENT ESTIMATED A FLEXIBILITY THAT	MOUNT OF	BUDGET REQUEST ESTIMATED AMOUNT OF FLEXIBILITY THAT WILL BE USED		
PS E&E					vs for up to 100% flexibility s and expense and will use these funds to fulfill their constitutional and state of the stat			
3. Plea	ase expl	ain how flexibil	ity was used in the	e prior and/or current years				
		EX	PRIOR YEAR (PLAIN ACTUAL U	SE		CURRENT YEAR EXPLAIN PLANNED USE		
Funds	were use	ed for building m	aintenance.		Flex will be used by responsibilities.	the Judiciary to fulfill their constitutional and statutory		

JUDICIARY REPORT 10 FY2017 GOVERNOR RECOMMENDATION

DECISION ITEM DETAIL

Budget Unit	FY 2015	FY 2015	FY 2016	FY 2016	FY 2017	FY 2017	FY 2017	FY 2017
Decision Item	ACTUAL	ACTUAL	BUDGET	BUDGET	DEPT REQ	DEPT REQ	GOV REC	GOV REC
Budget Object Class	DOLLAR	FTE	DOLLAR	FTE	DOLLAR	FTE	DOLLAR	FTE
COURT OF APPEALS-WESTERN DIST								
CORE								
APPELLATE JUDGE	1,687,003	11.00	1,695,938	11.00	1,695,938	11.00	1,695,938	11.00
JUDICIAL ADMINISTRATIVE AST	227,505	5.75	238,632	6.00	238,644	6.00	238,644	6.00
LAW CLERKS	1,050,759	21.68	1,077,617	22.00	1,077,615	22.00	1,077,615	22.00
CLERK	87,894	1.00	88,368	1.00	88,368	1.00	88,368	1.00
DEPUTY CLERK	216,054	6.00	217,219	6.00	217,224	6.00	217,224	6.00
MARSHAL	41,713	1.00	41,937	1.00	41,940	1.00	41,940	1.00
LIBRARIAN II	56,215	1.00	56,518	1.00	56,520	1.00	56,520	1.00
DEPUTY MARSHAL II	38,691	1.00	38,934	1.00	38,928	1.00	38,928	1.00
STAFF COUNSEL	72,378	1.00	72,774	1.00	72,768	1.00	72,768	1.00
TEMPORARY CLERK	0	0.00	847	0.50	760	0.50	760	0.50
BUILDING MANAGER	47,896	1.00	55,342	1.00	55,416	1.00	55,416	1.00
FISCAL OFFICER II	48,862	1.00	49,125	1.00	49,128	1.00	49,128	1.00
COMPUTER INFO TECH SPEC	53,996	1.00	54,286	1.00	54,288	1.00	54,288	1.00
SENIOR JUDGE	3,802	0.05	0	0.00	0	0.00	0	0.00
TOTAL - PS	3,632,768	52.48	3,687,537	53.50	3,687,537	53.50	3,687,537	53.50
TRAVEL, IN-STATE	25,874	0.00	29,000	0.00	30,000	0.00	30,000	0.00
TRAVEL, OUT-OF-STATE	2,679	0.00	2,606	0.00	4,000	0.00	4,000	0.00
FUEL & UTILITIES	94,523	0.00	112,555	0.00	95,000	0.00	95,000	0.00
SUPPLIES	150,126	0.00	142,407	0.00	154,000	0.00	154,000	0.00
PROFESSIONAL DEVELOPMENT	22,938	0.00	24,615	0.00	23,000	0.00	23,000	0.00
COMMUNICATION SERV & SUPP	39,724	0.00	38,000	0.00	40,000	0.00	40,000	0.00
PROFESSIONAL SERVICES	19,182	0.00	19,000	0.00	19,000	0.00	19,000	0.00
HOUSEKEEPING & JANITORIAL SERV	28,675	0.00	31,686	0.00	30,000	0.00	30,000	0.00
M&R SERVICES	5,605	0.00	7,954	0.00	6,000	0.00	6,000	0.00
COMPUTER EQUIPMENT	28,559	0.00	2,950	0.00	5,000	0.00	5,000	0.00
OFFICE EQUIPMENT	575	0.00	500	0.00	1,600	0.00	1,600	0.00
OTHER EQUIPMENT	2,037	0.00	500	0.00	3,000	0.00	3,000	0.00
PROPERTY & IMPROVEMENTS	7,276	0.00	1,100	0.00	1,000	0.00	1,000	0.00
EQUIPMENT RENTALS & LEASES	1,840	0.00	1,880	0.00	2,000	0.00	2,000	0.00

JUDICIARY REPORT 10 FY2017 GO	OVERNOR R	RECOMMEN	DATION				ECISION ITI	EM DETAIL	
Budget Unit	FY 2015	FY 2015	FY 2016	FY 2016	FY 2017 DEPT REQ	FY 2017	FY 2017	FY 2017	
Decision Item	ACTUAL	ACTUAL	BUDGET	BUDGET		DEPT REQ	GOV REC	GOV REC	
Budget Object Class	DOLLAR	FTE	DOLLAR	FTE	DOLLAR	FTE	DOLLAR	FTE	
COURT OF APPEALS-WESTERN DIST									
CORE									
MISCELLANEOUS EXPENSES	9,741	0.00	8,142	0.00	9,295	0.00	9,295	0.00	
TOTAL - EE	439,354	0.00	422,895	0.00	422,895	0.00	422,895	0.00	
GRAND TOTAL	\$4,072,122	52.48	\$4,110,432	53.50	\$4,110,432	53.50	\$4,110,432	53.50	
GENERAL REVENUE	\$4,072,122	52.48	\$4,110,432	53.50	\$4,110,432	53.50	\$4,110,432	53.50	
FEDERAL FUNDS	\$0	0.00	\$0	0.00	\$0	0.00	\$0	0.00	
OTHER FUNDS	\$0	0.00	\$0	0.00	\$0	0.00	\$0	0.00	

JUDICIARY REPORT 9 FY2017 GOVERNOR RECOMMENDATION

DECISION ITEM SUMMARY

Budget Unit								
Decision Item	FY 2015	FY 2015	FY 2016	FY 2016	FY 2017	FY 2017	FY 2017	FY 2017
Budget Object Summary	ACTUAL	ACTUAL	BUDGET	BUDGET	DEPT REQ	DEPT REQ	GOV REC	GOV REC
Fund .	DOLLAR	FTE	DOLLAR	FTE	DOLLAR	FTE	DOLLAR	FTE
COURT OF APPEALS-EASTERN DIST								
CORE								
PERSONAL SERVICES GENERAL REVENUE	4,717,663	69.90	4,870,442	74.25	4,870,442	74.25	4,870,442	74.25
TOTAL - PS	4,717,663	69.90	4,870,442	74.25	4,870,442	74.25	4,870,442	74.25
EXPENSE & EQUIPMENT GENERAL REVENUE	481,368	0.00	391,369	0.00	391,369	0.00	391,369	0.00
TOTAL - EE	481,368	0.00	391,369	0.00	391,369	0.00	391,369	0.00
TOTAL	5,199,031	69.90	5,261,811	74.25	5,261,811	74.25	5,261,811	74.25
Pay Plan - 0000012								
PERSONAL SERVICES								
GENERAL REVENUE	0	0.00	0	0.00	0	0.00	54,240	0.00
TOTAL - PS	0	0.00	0	0.00	0	0.00	54,240	0.00
TOTAL	0	0.00	0	0.00	0	0.00	54,240	0.00
MO Citizen's Comm Salary FY16 - 1100001								
PERSONAL SERVICES								
GENERAL REVENUE	0	0.00	0	0.00	21,462	0.00	21,462	0.00
TOTAL - PS	0	0.00	0	0.00	21,462	0.00	21,462	0.00
TOTAL	0	0.00	0	0.00	21,462	0.00	21,462	0.00
MO Citizen's Comm Salary FY17 - 1100002								
PERSONAL SERVICES								
GENERAL REVENUE	0	0.00	0	0.00	28,616	0.00	28,616	0.00
TOTAL - PS	0	0.00	0	0.00	28,616	0.00	28,616	0.00
TOTAL	0	0.00	0	0.00	28,616	0.00	28,616	0.00

JUDICIARY REPORT 9 FY2017 GOVERNOR RECOMMENDATION

DECISION ITEM SUMMARY

Budget Unit								
Decision Item	FY 2015	FY 2015	FY 2016	FY 2016	FY 2017	FY 2017	FY 2017	FY 2017
Budget Object Summary	ACTUAL	ACTUAL	BUDGET	BUDGET	DEPT REQ	DEPT REQ	GOV REC	GOV REC
Fund	DOLLAR	FTE	DOLLAR	FTE	DOLLAR	FTE	DOLLAR	FTE
COURT OF APPEALS-EASTERN DIST								
E- Courts - 1100005								
EXPENSE & EQUIPMENT								
GENERAL REVENUE		0.00	0	0.00	80,476	0.00	0	0.00
TOTAL - EE		0.00	0	0.00	80,476	0.00	0	0.00
TOTAL		0.00	0	0.00	80,476	0.00	0	0.00
Appellate Law Clerk Salary - 1100009								
PERSONAL SERVICES								
GENERAL REVENUE		0.00	0	0.00	205,943	0.00	0	0.00
TOTAL - PS		0.00	0	0.00	205,943	0.00	0	0.00
TOTAL		0.00	0	0.00	205,943	0.00	0	0.00
Appellate Security Improvement - 1100010								
EXPENSE & EQUIPMENT								
GENERAL REVENUE		0.00	0	0.00	30,000	0.00	0	0.00
TOTAL - EE		0.00	0	0.00	30,000	0.00	0	0.00
TOTAL		0.00	0	0.00	30,000	0.00	0	0.00
Appellate Law Library - 1100011								
EXPENSE & EQUIPMENT								
GENERAL REVENUE		0.00	0	0.00	18,125	0.00	0	0.00
TOTAL - EE		0.00	0	0.00	18,125	0.00	0	0.00
TOTAL		0.00	0	0.00	18,125	0.00	0	0.00
GRAND TOTAL	\$5,199,03	1 69.90	\$5,261,811	74.25	\$5,646,433	74.25	\$5,366,129	74.25

CORE DECISION ITEM

Judiciary					Budget Unit _	14401C					
Court of Appeal	s - Eastern Distric	ot									
Core					House Bill _	12.315					
1. CORE FINAN	CIAL SUMMARY										
	FY	/ 2017 Budge	t Request			FY 2017	Governor's R	ecommend	ation		
	GR	Federal	Other	Total		GR	Federal	Other	Total		
PS	4,870,442	0	0	4,870,442	PS -	4,870,442	0	0	4,870,442		
EE	391,369	0	0	391,369	EE	391,369	0	0	391,369		
PSD	0	0	0	0	PSD	0	0	0	0		
Total	5,261,811	0	0	5,261,811	Total =	5,261,811	0	0	5,261,811		
FTE	74.25	0.00	0.00	74.25	FTE	74.25	0.00	0.00	74.25		
Est. Fringe	2,079,936	0	0	2,079,936	Est. Fringe	2,079,936	0	0	2,079,936		
Note: Fringes bเ	idgeted in House E	Bill 5 except fo	r certain fring	ges	Note: Fringes	budgeted in Ho	use Bill 5 exce	pt for certail	n fringes		
budgeted directly	to MoDOT, Highw	ay Patrol, and	d Conservation	on.	budgeted direc	budgeted directly to MoDOT, Highway Patrol, and Conservation.					
Other Funds:					Other Funds:						

2. CORE DESCRIPTION

The Missouri Constitution and Missouri Statutes confer upon the Missouri Court of Appeals, Eastern District jurisdiction over 25 counties and the City of St. Louis containing 41 percent of the state's population. All citizens within this area have an automatic right of appeal from all final judgments in civil and criminal cases to the Eastern District, except those within the exclusive jurisdiction of the Supreme Court. The court hears 47 percent of all appeals filed in the state. The Eastern District includes six correctional facilities containing more than one-third of the state's inmate population and five centers run by the Missouri Department of Mental Health creating a continuing source of petitions for writs and appeals. In order to carry out its mandate to hear and decide cases, the court also operates the clerk's office, the library and provides security. The court endeavors to make the appellate process visible to all geographic areas of the Eastern District by holding sessions of court at more than 20 different courthouses and schools throughout the Eastern District.

3. PROGRAM LISTING (list programs included in this core funding)

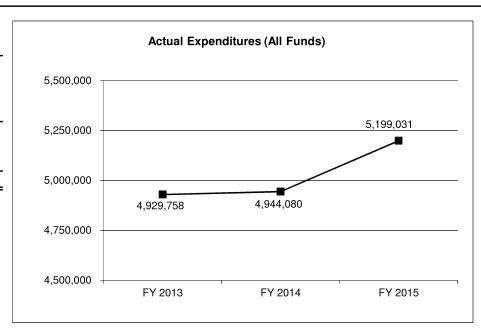
Court of Appeals (page 221)

CORE DECISION ITEM

Judiciary	Budget Unit 14401C
Court of Appeals - Eastern District	
Core	House Bill 12.315

4. FINANCIAL HISTORY

	FY 2013 Actual	FY 2014 Actual	FY 2015 Actual	FY 2016 Current Yr.
Appropriation (All Funds)	4,955,612	4,947,023	5,247,266	5,261,811
Less Reverted (All Funds)	(25,674)	0	0	N/A
Less Restricted (All Funds)) o	0	0	N/A
Budget Authority (All Funds)	4,929,938	4,947,023	5,247,266	N/A
Actual Expenditures (All Funds)	4,929,758	4,944,080	5,199,031	N/A
Unexpended (All Funds)	180	2,943	48,235	N/A
Unexpended, by Fund:	100	0.040	40.005	N1/A
General Revenue	180	2,943	48,235	N/A
Federal	0	0	0	N/A
Other	0	0	0	N/A



NOTES:

In FY13, the Eastern District's portion of the General Revenue core reduction was \$25,674.

CORE RECONCILIATION

JUDICIARY

COURT OF APPEALS-EASTERN DIST

5. CORE RECONCILIATION

	Budget						
	Class	FTE	GR	Federal	Other	Total	E
TAFP AFTER VETOES							
	PS	74.25	4,870,442	0	0	4,870,442	
	EE	0.00	391,369	0	0	391,369	
	Total	74.25	5,261,811	0	0	5,261,811	
DEPARTMENT CORE REQUEST							
	PS	74.25	4,870,442	0	0	4,870,442	
	EE	0.00	391,369	0	0	391,369	
	Total	74.25	5,261,811	0	0	5,261,811	
GOVERNOR'S RECOMMENDED	CORE						
	PS	74.25	4,870,442	0	0	4,870,442	
	EE	0.00	391,369	0	0	391,369	
	Total	74.25	5,261,811	0	0	5,261,811	

BUDGET UNIT NUMBER 14401C

BUDGET UNIT NAME: Court of Appeals - Eastern District

DIVISION: Court of Appeals - Eastern District

1. Provide the amount by fund of personal service flexibility and the amount by fund of expense and equipment flexibility you are requesting in dollar and percentage terms and explain why the flexibility is needed. If flexibility is being requested among divisions, provide the amount by fund of flexibility you are requesting in dollar and percentage terms and explain why the flexibility is needed.

DEPARTMENT REQUEST

General Revenue

PS \$ 4,870,442 100% E&E \$ 391,369 100%

2. Estimate how much flexibility will be used for the budget year. How much flexibility was used in the Prior Year Budget and the Current Year Budget? Please specify the amount.

				CURRENT YEAR	BUDGET REQUEST
	PRIOR YEAR			ESTIMATED AMOUNT OF	ESTIMATED AMOUNT OF
AC	ACTUAL AMOUNT OF FLEXIBILITY USED			FLEXIBILITY THAT WILL BE USED	FLEXIBILITY THAT WILL BE USED
Gener	ral Revenue)		HB 12.315 language allows for up to 100% flexibility	100% flexibility is being requested for FY 2017. The Judiciary
PS	\$	(90,000)	-1.85%	between personal service and expense and	will use these funds to fulfill their constitutional and statutory
E&E \$ 90,000 23.00%		23.00%	equipment. The Eastern District does not have an	responsibilities.	
				estimate of the amount of flexibility that might be	
				used in FY 2016.	

3. Please explain how flexibility was used in the prior and/or current years.

PRIOR YEAR EXPLAIN ACTUAL USE	CURRENT YEAR EXPLAIN PLANNED USE
Funds were used for a lighting project in their courtroom and library subscriptions.	Flex will be used by the Judiciary to fulfill their constitutional and statutory responsibilities.

JUDICIARY REPORT 10 FY2017 GOVERNOR RECOMMENDATION

DECISION ITEM DETAIL

Budget Unit	FY 2015	FY 2015	FY 2016	FY 2016	FY 2017	FY 2017	FY 2017	FY 2017
Decision Item	ACTUAL	ACTUAL	BUDGET	BUDGET	DEPT REQ	DEPT REQ	GOV REC	GOV REC
Budget Object Class	DOLLAR	FTE	DOLLAR	FTE	DOLLAR	FTE	DOLLAR	FTE
COURT OF APPEALS-EASTERN DIST								
CORE								
APPELLATE JUDGE	2,089,278	13.63	2,158,467	14.00	2,158,467	14.00	2,158,467	14.00
JUDICIAL ADMINISTRATIVE AST	551,774	13.98	554,345	14.00	554,345	14.00	554,345	14.00
COURT ADMINISTRATOR - AP	93,909	1.00	88,363	1.00	88,363	1.00	88,363	1.00
LAW CLERKS	1,317,384	25.98	1,332,753	28.00	1,332,753	28.00	1,332,753	28.00
CLERK	73,908	1.00	77,557	1.00	77,557	1.00	77,557	1.00
RESEARCH ATTORNEY	0	0.00	54,272	1.00	54,272	1.00	54,272	1.00
DEPUTY CLERK	232,192	6.51	182,335	5.50	182,335	5.50	182,335	5.50
MARSHAL	40,166	1.00	40,373	1.00	40,373	1.00	40,373	1.00
DEPUTY MARSHAL II	0	0.00	52,183	1.50	52,183	1.50	52,183	1.50
SETTLEMENT SECRETARY	28,807	0.80	37,494	1.00	37,494	1.00	37,494	1.00
LIBRARIAN ASSISTANT	0	0.00	4,916	0.25	4,916	0.25	4,916	0.25
CHIEF DEPUTY CLERK II	46,679	1.00	46,936	1.00	46,936	1.00	46,936	1.00
FISCAL OFFICER II	48,862	1.00	49,104	1.00	49,104	1.00	49,104	1.00
ADMINISTRATIVE ASSISTANT	39,410	1.00	39,626	1.00	39,626	1.00	39,626	1.00
LIBRARIAN III	63,652	1.00	58,897	1.00	58,897	1.00	58,897	1.00
DATA PROCESSING COORD	38,720	1.00	39,626	1.00	39,626	1.00	39,626	1.00
COMPUTER INFO TECH SPEC	52,922	1.00	53,195	1.00	53,195	1.00	53,195	1.00
TOTAL - PS	4,717,663	69.90	4,870,442	74.25	4,870,442	74.25	4,870,442	74.25
TRAVEL, IN-STATE	22,798	0.00	20,000	0.00	20,000	0.00	20,000	0.00
TRAVEL, OUT-OF-STATE	4,322	0.00	8,220	0.00	8,220	0.00	8,220	0.00
SUPPLIES	137,337	0.00	132,000	0.00	132,000	0.00	132,000	0.00
PROFESSIONAL DEVELOPMENT	30,373	0.00	7,000	0.00	7,000	0.00	7,000	0.00
COMMUNICATION SERV & SUPP	106,812	0.00	82,472	0.00	87,298	0.00	87,298	0.00
PROFESSIONAL SERVICES	50,026	0.00	12,296	0.00	12,296	0.00	12,296	0.00
M&R SERVICES	3,256	0.00	4,000	0.00	4,000	0.00	4,000	0.00
COMPUTER EQUIPMENT	14,996	0.00	20,000	0.00	20,000	0.00	20,000	0.00
OFFICE EQUIPMENT	614	0.00	6,500	0.00	6,500	0.00	6,500	0.00
OTHER EQUIPMENT	6,675	0.00	1,500	0.00	1,500	0.00	1,500	0.00
PROPERTY & IMPROVEMENTS	4,805	0.00	5,326	0.00	500	0.00	500	0.00
BUILDING LEASE PAYMENTS	84,138	0.00	80,954	0.00	80,954	0.00	80,954	0.00
EQUIPMENT RENTALS & LEASES	6,552	0.00	6,100	0.00	6,100	0.00	6,100	0.00
MISCELLANEOUS EXPENSES	8,664	0.00	5,000	0.00	5,000	0.00	5,000	0.00

1/20/16 18:13

Page 44 of 94

JUDICIARY REPORT 10 FY2017 G	OVERNOR R	RECOMMEN	IDATION				DECISION IT	EM DETAIL
Budget Unit	FY 2015	FY 2015	FY 2016	FY 2016	FY 2017	FY 2017	FY 2017	FY 2017
Decision Item	ACTUAL	ACTUAL	BUDGET	BUDGET	DEPT REQ	DEPT REQ	GOV REC	GOV REC
Budget Object Class	DOLLAR	FTE	DOLLAR	FTE	DOLLAR	FTE	DOLLAR	FTE
COURT OF APPEALS-EASTERN DIST								
CORE								
REBILLABLE EXPENSES	0	0.00	1	0.00	1	0.00	1	0.00
TOTAL - EE	481,368	0.00	391,369	0.00	391,369	0.00	391,369	0.00
GRAND TOTAL	\$5,199,031	69.90	\$5,261,811	74.25	\$5,261,811	74.25	\$5,261,811	74.25
GENERAL REVENUE	\$5,199,031	69.90	\$5,261,811	74.25	\$5,261,811	74.25	\$5,261,811	74.25
FEDERAL FUNDS	\$0	0.00	\$0	0.00	\$0	0.00	\$0	0.00
OTHER FUNDS	\$0	0.00	\$0	0.00	\$0	0.00	\$0	0.00

JUDICIARY REPORT 9 FY2017 GOVERNOR RECOMMENDATION

DECISION ITEM SUMMARY

Budget Unit								
Decision Item	FY 2015	FY 2015	FY 2016	FY 2016	FY 2017	FY 2017	FY 2017	FY 2017
Budget Object Summary	ACTUAL	ACTUAL	BUDGET	BUDGET	DEPT REQ	DEPT REQ	GOV REC	GOV REC
Fund	DOLLAR	FTE	DOLLAR	FTE	DOLLAR	FTE	DOLLAR	FTE
COURT OF APPEALS-SOUTHERN DIS								
CORE								
PERSONAL SERVICES GENERAL REVENUE	2,243,328	31.35	2,286,591	31.60	2,286,591	31.60	2,286,591	31.60
TOTAL - PS	2,243,328	31.35	2,286,591	31.60	2,286,591	31.60	2,286,591	31.60
EXPENSE & EQUIPMENT GENERAL REVENUE	273,058	0.00	242,669	0.00	242,669	0.00	242,669	0.00
TOTAL - EE	273,058	0.00	242,669	0.00	242,669	0.00	242,669	0.00
TOTAL	2,516,386	31.35	2,529,260	31.60	2,529,260	31.60	2,529,260	31.60
Pay Plan - 0000012								
PERSONAL SERVICES								
GENERAL REVENUE	0	0.00	0	0.00	0	0.00	24,147	0.00
TOTAL - PS	0	0.00	0	0.00	0	0.00	24,147	0.00
TOTAL	0	0.00	0	0.00	0	0.00	24,147	0.00
MO Citizen's Comm Salary FY16 - 1100001								
PERSONAL SERVICES								
GENERAL REVENUE	0	0.00	0	0.00	10,731	0.00	10,731	0.00
TOTAL - PS	0	0.00	0	0.00	10,731	0.00	10,731	0.00
TOTAL	0	0.00	0	0.00	10,731	0.00	10,731	0.00
MO Citizen's Comm Salary FY17 - 1100002								
PERSONAL SERVICES								
GENERAL REVENUE	0	0.00	0	0.00	14,308	0.00	14,308	0.00
TOTAL - PS	0	0.00	0	0.00	14,308	0.00	14,308	0.00
TOTAL	0	0.00	0	0.00	14,308	0.00	14,308	0.00

JUDICIARY REPORT 9 FY2017 GOVERNOR RECOMMENDATION

DECISION ITEM SUMMARY

Budget Unit								
Decision Item	FY 2015	FY 2015	FY 2016	FY 2016	FY 2017	FY 2017	FY 2017	FY 2017
Budget Object Summary	ACTUAL	ACTUAL	BUDGET	BUDGET	DEPT REQ	DEPT REQ	GOV REC	GOV REC
Fund	DOLLAR	FTE	DOLLAR	FTE	DOLLAR	FTE	DOLLAR	FTE
COURT OF APPEALS-SOUTHERN DIS								
E- Courts - 1100005								
EXPENSE & EQUIPMENT								
GENERAL REVENUE		0.00	0	0.00	59,011	0.00	0	0.00
TOTAL - EE		0.00	0	0.00	59,011	0.00	0	0.00
TOTAL		0.00	0	0.00	59,011	0.00	0	0.00
Appellate Law Clerk Salary - 1100009								
PERSONAL SERVICES								
GENERAL REVENUE		0.00	0	0.00	43,488	0.00	0	0.00
TOTAL - PS		0.00	0	0.00	43,488	0.00	0	0.00
TOTAL		0.00	0	0.00	43,488	0.00	0	0.00
Appellate Security Improvement - 1100010								
EXPENSE & EQUIPMENT								
GENERAL REVENUE		0.00	0	0.00	31,370	0.00	0	0.00
TOTAL - EE		0.00	0	0.00	31,370	0.00	0	0.00
TOTAL		0.00	0	0.00	31,370	0.00	0	0.00
Appellate Law Library - 1100011								
EXPENSE & EQUIPMENT								
GENERAL REVENUE		0.00	0	0.00	22,442	0.00	0	0.00
TOTAL - EE		0.00	0	0.00	22,442	0.00	0	0.00
TOTAL		0.00	0	0.00	22,442	0.00	0	0.00
GRAND TOTAL	\$2,516,38	6 31.35	\$2,529,260	31.60	\$2,710,610	31.60	\$2,578,446	31.60

CORE DECISION ITEM

Judiciary	•				Budget Unit	14501C				
Court of Appeals	s - Southern Distr	rict								
Core					House Bill	12.315				
1 CODE EINAN	CIAL SUMMARY									
I. CONE FINAN		/ 004 7 D				EV 0047				
		′ 2017 Budge	•				Governor's R			
	GR	Federal	Other	Total		GR	Federal	Other	Total	
PS	2,286,591	0	0	2,286,591	PS	0	0	0	0	
EE	242,669	0	0	242,669	EE	0	0	0	0	
PSD	0	0	0	0	PSD	0	0	0	0	
Total	2,529,260	0	0	2,529,260	Total	0	0	0	0	
FTE	31.60	0.00	0.00	31.60	FTE	0.00	0.00	0.00	0.00	
Est. Fringe	943,604	0	0	943,604	Est. Fringe	0	0	0	0	
Note: Fringes bu	dgeted in House E	Bill 5 except fo	r certain fring	ges	Note: Fringes bu	Note: Fringes budgeted in House Bill 5 except for certain fringes				
budgeted directly	to MoDOT, Highw	ay Patrol, and	d Conservatio	on.	budgeted directly	to MoDOT, H	Highway Patro	l, and Conser	vation.	

Other Funds:

Other Funds:

2. CORE DESCRIPTION

The constitutional provisions establishing the parameters and responsibilities of the Missouri judicial system reflect the basic recognition of the need for a fair and timely system of justice for Missouri citizens. The Missouri Constitution charges the Missouri Court of Appeals, Southern District with appellate jurisdiction over cases in the 44 counties of southern Missouri. These counties include 24 percent of the state's population. The appeals generated by this population through the circuit court filings are reviewed and decided by the seven judges of the Southern District, which is 22 percent of the state's court of appeals judges. With the assistance of nine law clerks, cases are heard and decided by the Southern District. The principal location of the court is in Springfield. However, in accordance with §477.200, RSMo, the court is mandated to annually hold two sessions of court in Poplar Bluff. The court attempts to broaden its exposure, educate the public and save time and expense for litigants and counsel by holding oral argument sessions in different county courthouses and schools throughout the district's jurisdiction.

3. PROGRAM LISTING (list programs included in this core funding)

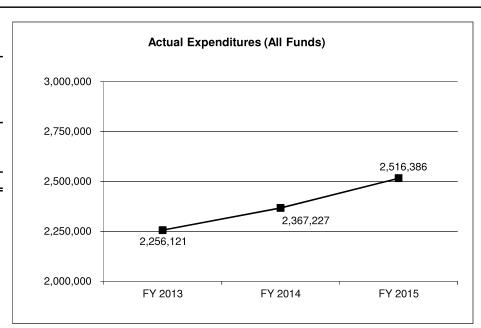
Court of Appeals (page 221)

CORE DECISION ITEM

Judiciary	Budget Unit 14501C
Court of Appeals - Southern District	
Core	House Bill12.315

4. FINANCIAL HISTORY

	FY 2013 Actual	FY 2014 Actual	FY 2015 Actual	FY 2016 Current Yr.
Appropriation (All Funds)	2,379,997	2,374,903	2,522,884	2,529,260
Less Reverted (All Funds)	(12,130)	0	0	N/A
Less Restricted (All Funds)) o	0	0	N/A
Budget Authority (All Funds)	2,367,867	2,374,903	2,522,884	N/A
Actual Expenditures (All Funds)	2,256,121	2,367,227	2,516,386	N/A
Unexpended (All Funds)	111,746	7,676	6,498	N/A
Unexpended, by Fund: General Revenue	111,746	7,676	6,498	N/A
Federal	111,740	7,070	0,430	N/A
	0	0	0	
Other	0	0	0	N/A



NOTES:

In FY13, The Southern District's portion of the FY13 General Revenue core reduction was \$12,130.

CORE RECONCILIATION

JUDICIARY

COURT OF APPEALS-SOUTHERN DIS

5. CORE RECONCILIATION

	Budget						
	Class	FTE	GR	Federal	Other	Total	E
TAFP AFTER VETOES							
	PS	31.60	2,286,591	0	0	2,286,591	
	EE	0.00	242,669	0	0	242,669	
	Total	31.60	2,529,260	0	0	2,529,260	
DEPARTMENT CORE REQUEST							
	PS	31.60	2,286,591	0	0	2,286,591	
	EE	0.00	242,669	0	0	242,669	
	Total	31.60	2,529,260	0	0	2,529,260	
GOVERNOR'S RECOMMENDED	CORE						
	PS	31.60	2,286,591	0	0	2,286,591	
	EE	0.00	242,669	0	0	242,669	
	Total	31.60	2,529,260	0	0	2,529,260	

EXPLAIN PLANNED USE

Flex will be used by the Judiciary to fulfill their constitutional and statutory

	ET UNI	T NUMBER 14	501C		DEPARTMENT: Judiciary					
BUDGE	ET UNI	T NAME: Co	ourt of Appeals - So	outhern District	DIVISION: Court of Appeals - Southern District					
reques	ting in	dollar and pe	ercentage terms	and explain why the flexibil	ity is needed. If fle	expense and equipment flexibility you are exibility is being requested among divisions, ms and explain why the flexibility is needed.				
				DEPARTME	NT REQUEST					
	Gen	eral Revenue								
PS	\$	2,286,591	100%							
E&E	\$	242,669	100%							
2. Esti	mate h	ow much flex	من مط النبي يكانانطان	16 41 1 4 11						
Year Bı	udget?		cify the amount.	ed for the budget year. Hov	w much flexibility v	vas used in the Prior Year Budget and the Current				
Year B	udget?		<u> </u>	ed for the budget year. How	-	vas used in the Prior Year Budget and the Current BUDGET REQUEST				
		Please spec	cify the amount.	CURRENT Y ESTIMATED AMO	EAR DUNT OF	BUDGET REQUEST ESTIMATED AMOUNT OF				
ACT	UAL AN	Please spec PRIOR YEAR MOUNT OF FLE	cify the amount.	CURRENT Y ESTIMATED AMO FLEXIBILITY THAT W	EAR DUNT OF ILL BE USED	BUDGET REQUEST ESTIMATED AMOUNT OF FLEXIBILITY THAT WILL BE USED				
ACT General	UAL AN	PRIOR YEAR MOUNT OF FLE	cify the amount.	CURRENT Y ESTIMATED AMO FLEXIBILITY THAT W HB 12.315 language allows for	EAR DUNT OF ILL BE USED up to 100% flexibility	BUDGET REQUEST ESTIMATED AMOUNT OF FLEXIBILITY THAT WILL BE USED 100% flexibility is being requested for FY 2017. The Judiciar				
ACT General PS	UAL AM Revenu \$	PRIOR YEAR MOUNT OF FLE ue (12,070)	R EXIBILITY USED	CURRENT Y ESTIMATED AMO FLEXIBILITY THAT W HB 12.315 language allows for between personal service and	EAR DUNT OF TILL BE USED Tup to 100% flexibility expense and	BUDGET REQUEST ESTIMATED AMOUNT OF FLEXIBILITY THAT WILL BE USED 100% flexibility is being requested for FY 2017. The Judiciar will use these funds to fulfill their constitutional and statutory				
ACT General PS	UAL AN	PRIOR YEAR MOUNT OF FLE	cify the amount.	CURRENT Y ESTIMATED AMO FLEXIBILITY THAT W HB 12.315 language allows for between personal service and equipment. The Southern Dist	EAR DUNT OF TILL BE USED Tup to 100% flexibility expense and rict does not have an	BUDGET REQUEST ESTIMATED AMOUNT OF FLEXIBILITY THAT WILL BE USED 100% flexibility is being requested for FY 2017. The Judiciar will use these funds to fulfill their constitutional and statutory				
ACT General PS	UAL AM Revenu \$	PRIOR YEAR MOUNT OF FLE ue (12,070)	R EXIBILITY USED	CURRENT Y ESTIMATED AMO FLEXIBILITY THAT W HB 12.315 language allows for between personal service and equipment. The Southern Dist estimate of the amount of flexil	EAR DUNT OF TILL BE USED Tup to 100% flexibility expense and rict does not have an	BUDGET REQUEST ESTIMATED AMOUNT OF FLEXIBILITY THAT WILL BE USED 100% flexibility is being requested for FY 2017. The Judiciar will use these funds to fulfill their constitutional and statutory				
ACT General PS E&E	UAL AN Revenu \$ \$	PRIOR YEAR MOUNT OF FLE (12,070) 12,070	eify the amount. R EXIBILITY USED -0.53% 4.62%	CURRENT Y ESTIMATED AMO FLEXIBILITY THAT W HB 12.315 language allows for between personal service and equipment. The Southern Dist	EAR DUNT OF TILL BE USED Tup to 100% flexibility expense and rict does not have an	BUDGET REQUEST ESTIMATED AMOUNT OF FLEXIBILITY THAT WILL BE USED 100% flexibility is being requested for FY 2017. The Judiciar will use these funds to fulfill their constitutional and statutory				
ACT General PS E&E	UAL AN Revenu \$ \$	PRIOR YEAR MOUNT OF FLE (12,070) 12,070	eify the amount. R EXIBILITY USED -0.53% 4.62%	CURRENT Y ESTIMATED AMO FLEXIBILITY THAT W HB 12.315 language allows for between personal service and equipment. The Southern Dist estimate of the amount of flexil used in FY 2016.	EAR DUNT OF TILL BE USED Tup to 100% flexibility expense and rict does not have an	BUDGET REQUEST ESTIMATED AMOUNT OF FLEXIBILITY THAT WILL BE USED 100% flexibility is being requested for FY 2017. The Judiciar will use these funds to fulfill their constitutional and statutory				

responsibilities.

EXPLAIN ACTUAL USE

Funds were used for computer replacement.

JUDICIARY REPORT 10 FY2017 GOVERNOR RECOMMENDATION

DECISION ITEM DETAIL

Budget Unit	FY 2015	FY 2015	FY 2016	FY 2016	FY 2017	FY 2017	FY 2017	FY 2017
Decision Item	ACTUAL	ACTUAL	BUDGET	BUDGET	DEPT REQ	DEPT REQ	GOV REC	GOV REC
Budget Object Class	DOLLAR	FTE	DOLLAR	FTE	DOLLAR	FTE	DOLLAR	FTE
COURT OF APPEALS-SOUTHERN DIS								
CORE								
APPELLATE JUDGE	1,073,547	7.00	1,079,233	7.00	1,079,233	7.00	1,079,233	7.00
JUDICIAL ADMINISTRATIVE AST	276,467	7.00	277,368	7.00	277,968	7.00	277,968	7.00
LAW CLERKS	440,015	8.74	461,577	9.00	461,001	9.00	461,001	9.00
CLERK	84,085	1.00	88,368	1.00	88,368	1.00	88,368	1.00
RESEARCH ATTORNEY	53,996	1.00	58,908	1.00	58,908	1.00	58,908	1.00
DEPUTY CLERK	36,009	1.00	36,204	1.00	36,204	1.00	36,204	1.00
MARSHAL	22,408	0.60	22,529	0.60	22,529	0.60	22,529	0.60
STAFF COUNSEL	67,796	1.00	72,780	1.00	72,768	1.00	72,768	1.00
CHIEF DEPUTY CLERK I	43,254	1.00	43,488	1.00	43,488	1.00	43,488	1.00
FISCAL OFFICER II	48,862	1.00	49,128	1.00	49,128	1.00	49,128	1.00
LIBRARIAN I	42,481	1.00	42,720	1.00	42,708	1.00	42,708	1.00
COMPUTER INFO TECH SPEC	53,996	1.00	54,288	1.00	54,288	1.00	54,288	1.00
SENIOR JUDGE	412	0.01	0	0.00	0	0.00	0	0.00
TOTAL - PS	2,243,328	31.35	2,286,591	31.60	2,286,591	31.60	2,286,591	31.60
TRAVEL, IN-STATE	24,552	0.00	16,194	0.00	16,194	0.00	16,194	0.00
TRAVEL, OUT-OF-STATE	12,036	0.00	4,303	0.00	4,303	0.00	4,303	0.00
SUPPLIES	114,984	0.00	150,299	0.00	150,299	0.00	150,299	0.00
PROFESSIONAL DEVELOPMENT	15,960	0.00	8,000	0.00	8,000	0.00	8,000	0.00
COMMUNICATION SERV & SUPP	63,216	0.00	30,000	0.00	30,000	0.00	30,000	0.00
PROFESSIONAL SERVICES	6,355	0.00	3,150	0.00	3,150	0.00	3,150	0.00
HOUSEKEEPING & JANITORIAL SERV	0	0.00	80	0.00	80	0.00	80	0.00
M&R SERVICES	2,789	0.00	2,982	0.00	2,982	0.00	2,982	0.00
COMPUTER EQUIPMENT	17,563	0.00	7,234	0.00	7,234	0.00	7,234	0.00
OFFICE EQUIPMENT	12,633	0.00	18,285	0.00	18,285	0.00	18,285	0.00
OTHER EQUIPMENT	0	0.00	100	0.00	100	0.00	100	0.00
BUILDING LEASE PAYMENTS	2,250	0.00	1,800	0.00	1,800	0.00	1,800	0.00
EQUIPMENT RENTALS & LEASES	720	0.00	100	0.00	100	0.00	100	0.00

JUDICIARY REPORT 10 FY2017 GOVERNOR RECOMMENDATION DECISION ITEM DETAIL										
Budget Unit	FY 2015	FY 2015	FY 2016	FY 2016	FY 2017	FY 2017	FY 2017	FY 2017		
Decision Item	ACTUAL	ACTUAL	BUDGET	BUDGET	DEPT REQ	DEPT REQ	GOV REC	GOV REC		
Budget Object Class	DOLLAR	FTE	DOLLAR	FTE	DOLLAR	FTE	DOLLAR	FTE		
COURT OF APPEALS-SOUTHERN DIS										
CORE										
MISCELLANEOUS EXPENSES	0	0.00	142	0.00	142	0.00	142	0.00		
TOTAL - EE	273,058	0.00	242,669	0.00	242,669	0.00	242,669	0.00		
GRAND TOTAL	\$2,516,386	31.35	\$2,529,260	31.60	\$2,529,260	31.60	\$2,529,260	31.60		
GENERAL REVENUE	\$2,516,386	31.35	\$2,529,260	31.60	\$2,529,260	31.60	\$2,529,260	31.60		
FEDERAL FUNDS	\$0	0.00	\$0	0.00	\$0	0.00	\$0	0.00		
OTHER FUNDS	\$0	0.00	\$0	0.00	\$0	0.00	\$0	0.00		

Judiciary					Budget Units	14301C, 14401C	C, 14501C			
Court of Appeal	ls									
Law Clerk Salar	ry and Retention (#	1100009)			House Bill	12.315				
1. AMOUNT O	F REOUEST									
II THITOUTT O		Y 2017 Budge	t Request			FY 201	7 Governor's	Recommenda	tion	
	GR	Federal	Other	Total		GR	Fed	Other	Total	
PS	378,808	0	0	378,808	PS	0	0	0	0	
EE	0	0	0	0	EE	0	0	0	0	
PSD	0	0	0	0	PSD	0	0	0	0_	
Total	378,808	0	0	378,808	Total	0	0	0	0	
FTE	0.00	0.00	0.00	0.00	FTE	0.00	0.00	0.00	0.00	
Est. Fringe	202,662	0	0	202,662	Est. Fringe	0	0	0	0	
Note: Fringes bi	udgeted in House Bil	l 5 except for c	ertain fringes b	udgeted	Note: Fringes	budgeted in Hous	e Bill 5 excep	t for certain frii	nges	
Other Funds:					Other Funds:					
2. THIS REQUI	EST CAN BE CATI	EGORIZED A	S:							
	New Legislation				New Program		S	Supplemental		
	Federal Mandate		_		Program Expansion	_		Cost to Continu	e	
	GR Pick-Up		_		Space Request	_		Equipment Repl	acement	
X	Pay Plan		_		Other:	_		_		
3. WHY IS TH	IS FUNDING NEEI	DED? PROVI	DE AN EXPL	ANATION 1	FOR ITEMS CHECKED IT	N #2. INCLUDE	THE FEDER	AL OR STAT	E STATUTO	RY OR

3. WHY IS THIS FUNDING NEEDED? PROVIDE AN EXPLANATION FOR ITEMS CHECKED IN #2. INCLUDE THE FEDERAL OR STATE STATUTORY OR CONSTITUTIONAL AUTHORIZATION FOR THIS PROGRAM.

Funding is needed to provide a financial incentive to induce high quality law school graduates to work as a law clerk with the appellate court. Also, some judges want law clerks to remain with the court for more than one year. These law clerks become more efficient because of their increased legal expertise and understanding of court procedure. The average debt of a law school graduate in the State of Missouri is over \$63,000. Larger, private law firms in competition with the Court for the brightest students can offer starting salaries over \$108,000. With high debt and considerably higher salaries in the private sector and in the federal courts, recent law school graduates find it difficult to consider employment as a law clerk. Each district is a small budgeting entity and turnover will not provide the necessary funding to implement starting and promotional salary increases.

Judiciary		Budget Units	14301C, 14401C, 14501C
Court of Appeals			
Law Clerk Salary and Retentio	n (#1100009)	House Bill	12.315
4 DECCRIPE THE DETAILS	D ACCUMPTIONS LIGHT TO	DEDUCE THE CRECIES OF OUTCOMED	
			AMOUNT. (How did you determine that the requested number of Were alternatives such as outsourcing or automation considered? If
			ons of the request are one-times and how those amounts were
calculated.)	equest tie to TATT fiscal note.	ii not, explain why. Detail which por no	ns of the request are one-times and now those amounts were
•	•	2,092), second year law clerks to return at 29	9/O (\$54,288), and third year law clerks to return at 29/Q (\$56,520). The
research attorney would move to	32/M (\$58,908).		
Western District			
Western District			
6 Law Clerk I at 29/M	\$33,305		
5 Law Clerk II at 29/O	\$29,462		
11 Law Clerk IV at 29/Q	\$66,610		
Cost:	\$129,377		
Eastern District			
9 Law Clerk I at 29M	\$65,902		
5 Law Clerk II at 290 14 Law Clerk IV at 29Q	\$37,070 \$102,971		
Cost:	\$205,943		
	Ψ200,9 13		
Southern District			
2 Law Clerk I at 29M	\$7,872		
7 Law Clerk IV at 29Q	\$30,996		
Research Attorney at 32M	\$4,620		
Cost:	\$43,488		
Western District Cost	\$129,377		
Eastern District Cost	\$205,943		
Southern District Cost	\$43,488		
TOTAL COST:	\$378,808		

Dept Req	Dept Req	Dept Req	Dept Req	Dept Req	Dept Req	Dept Req	Dept Req	Dept Req
GR	GR	FED	FED	OTHER	OTHER	TOTAL	TOTAL	One-Time
DOLLARS	FTE	DOLLARS	FTE	DOLLARS	FTE	DOLLARS	FTE	DOLLAR
107,079						107,079		
66,532						66,532		
200,577						200,577		
4,620						4,620	0.0	
378,808	0.0	0	0.0	0	0.0	378,808	0.0	
						0		
	,	0		0		<u>0</u>	-	
						0		
							-	
U		U		U		U		
378,808	0.0	0	0.0	0	0.0	378,808	0.0	
Gov Rec	Gov Rec	Gov Rec	Gov Rec	Gov Rec	Gov Rec	Gov Rec	Gov Rec	Gov Rec
GR	GR	FED	FED	OTHER	OTHER	TOTAL	TOTAL	One-Time
DOLLARS	FTE	DOLLARS	FTE	DOLLARS	FTE	DOLLARS	FTE	DOLLARS
						0		
						0		
						0		
						0	0.0	
0	0.0	0	0.0	0	0.0	0	0.0	
						0		
		0	,	0		<u>0</u>	-	
						0		
			•		•		-	
0		0		0		0		
	Dept Req GR DOLLARS 107,079 66,532 200,577 4,620 378,808 0 0 378,808 Gov Rec GR DOLLARS	Dept Req GR GR GR DOLLARS FTE	Dept Req GR GR FED	Dept Req GR GR FED FED	Dept Req GR GR FED FED OTHER	Dept Req GR GR FED FED OTHER OTHER	GR GR FED DOLLARS FTE DOLLARS FTE DOLLARS TOTAL	Dept Req GR

Judiciary		14301C, 14401C, 14501C						
Court of Appeals								
Law Clerk Salary and Retention (#1100009)	House Bill	12.315	_					
			141.0					
6. PERFORMANCE MEASURES (If new decision item has an associated core, separate	ly identify proj	jected perfor	mance with &	without addit	ional funding.)			
6a. Provide an effectiveness measure.	6b.	Provide ar	ı efficiency n	neasure.				
An increase in the qualifications and experience of the law clerks who		Ouality a	nd Efficiency	of Work				
serve the Court will inevitably increase the quality of research conducted	Quality and Efficiency of Work Conducted by Law Clerks							
and the efficiency of workflow needed for the Court to fulfill its								
constitutional and statutory responsibilities to hear and rule on the								
cases that come before it.								
	0 mo.	6 mo.	12 mo.	18 mo.	24 mo.			
	with two plus years law clerk retention							
	with one-year law clerk retention							
6c. Provide the number of clients/individuals served, if applicable.		6d.	Provide a cavailable.	customer sati	isfaction measure,			
All of the 6,044,171 citizens of Missouri (2013 figures).		N/A	avanabic.					
7. STRATEGIES TO ACHIEVE THE PERFORMANCE MEASUREMENT TARGETS	 S:							
N/A	,							
IW/A								

JUDICIARY REPORT 10 FY2017 GO	OVERNOR F	RECOMMEN	DATION				DECISION ITE	EM DETAIL
Budget Unit	FY 2015	FY 2015	FY 2016	FY 2016	FY 2017	FY 2017	FY 2017	FY 2017
Decision Item	ACTUAL	ACTUAL	BUDGET	BUDGET	DEPT REQ	DEPT REQ	GOV REC	GOV REC
Budget Object Class	DOLLAR	FTE	DOLLAR	FTE	DOLLAR	FTE	DOLLAR	FTE
COURT OF APPEALS-WESTERN DIST								
Appellate Law Clerk Salary - 1100009								
LAW CLERKS	0	0.00	0	0.00	129,377	0.00	0	0.00
TOTAL - PS	0	0.00	0	0.00	129,377	0.00	0	0.00
GRAND TOTAL	\$0	0.00	\$0	0.00	\$129,377	0.00	\$0	0.00
GENERAL REVENUE	\$0	0.00	\$0	0.00	\$129,377	0.00		0.00
FEDERAL FUNDS	\$0	0.00	\$0	0.00	\$0	0.00		0.00
OTHER FUNDS	\$0	0.00	\$0	0.00	\$0	0.00		0.00

JUDICIARY REPORT 10 FY2017 G	OVERNOR R	RECOMMEN	DATION				DECISION IT	EM DETAIL
Budget Unit	FY 2015	FY 2015	FY 2016	FY 2016	FY 2017	FY 2017	FY 2017	FY 2017
Decision Item	ACTUAL	ACTUAL	BUDGET	BUDGET	DEPT REQ	DEPT REQ	GOV REC	GOV REC
Budget Object Class	DOLLAR	FTE	DOLLAR	FTE	DOLLAR	FTE	DOLLAR	FTE
COURT OF APPEALS-EASTERN DIST								
Appellate Law Clerk Salary - 1100009								
LAW CLERKS	0	0.00	0	0.00	205,943	0.00	0	0.00
TOTAL - PS	0	0.00	0	0.00	205,943	0.00	0	0.00
GRAND TOTAL	\$0	0.00	\$0	0.00	\$205,943	0.00	\$0	0.00
GENERAL REVENUE	\$0	0.00	\$0	0.00	\$205,943	0.00		0.00
FEDERAL FUNDS	\$0	0.00	\$0	0.00	\$0	0.00		0.00
OTHER FUNDS	\$0	0.00	\$0	0.00	\$0	0.00		0.00

JUDICIARY REPORT 10 FY2017 GOVERNOR RECOMMENDATION DECISION ITEM DETAIL Budget Unit FY 2015 FY 2015 FY 2016 FY 2017 FY 2017 FY 2017 FY 2017 FY 2016 **Decision Item ACTUAL ACTUAL BUDGET BUDGET DEPT REQ GOV REC GOV REC DEPT REQ Budget Object Class DOLLAR** FTE **DOLLAR** FTE **DOLLAR** FTE DOLLAR FTE **COURT OF APPEALS-SOUTHERN DIS** Appellate Law Clerk Salary - 1100009 LAW CLERKS 0 0.00 0 0.00 38,868 0.00 0 0.00 RESEARCH ATTORNEY 0 0.00 0 0.00 4,620 0.00 0 0.00 **TOTAL - PS** 0 0.00 0 0.00 43,488 0.00 0 0.00 **GRAND TOTAL** \$0 0.00 \$0 0.00 \$43,488 0.00 \$0 0.00 **GENERAL REVENUE** \$0 0.00 \$0 0.00 \$43,488 0.00 0.00 **FEDERAL FUNDS** \$0 0.00 \$0 0.00 \$0 0.00 0.00 OTHER FUNDS \$0 0.00 \$0 0.00 \$0 0.00 0.00

Judiciary					Budget Units	14301C, 14401	IC, 14501C		
Court of Appea	als								
Security Impro	ovements (#1100010)				House Bill	12.315			
1. AMOUNT (OF REQUEST								
	FY	2017 Budget	Request			FY 20	17 Governor's	Recommendat	ion
	GR	Federal	Other	Total		GR	Federal	Other	Total
PS	0	0	0	0	PS	0	0	0	0
EE	104,199	0	0	104,199	EE	0	0	0	0
PSD	0	0	0	0	PSD	0	0	0	0
Total	104,199	0	0	104,199	Total	0	0	0	0
FTE	0.00	0.00	0.00	0.00	FTE	0.00	0.00	0.00	0.00
Est. Fringe	0 1	0	0.1	0	Est. Fringe	1 01	01	0	0
	budgeted in House Bill 5	except for certi	ain fringes hud	-		budgeted in Hou	se Rill 5 except	for certain frin	905
Other Funds:	THE CAN BE CARRED	CODIZED AC			Other Funds:				
2. THIS REQU	VEST CAN BE CATEG	ORIZED AS:		NT.	Dua anam				
	New Legislation Federal Mandate		_		ew Program ogram Expansion	-		Supplemental Cost to Continue	
			_			-			
	GR Pick-Up Pay Plan		_		pace Request ther:	-	г	Equipment Repl	acement
	— Pay Plan		_						
	HS FUNDING NEEDE ONAL AUTHORIZAT				ITEMS CHECKED IN #2	2. INCLUDE TI	HE FEDERAL	OR STATE S	TATUTORY OR
court employe	ees. Each appellate dis	trict has specif	ic and unique	needs as each	ecurity procedures and equidistrict is housed in a facil their security measures.				

Judiciary	Budget Units	<u>14301C, 14401C, 14501C</u>
Court of Appeals		
Security Improvements (#1100010)	House Bill	12.315

4. DESCRIBE THE DETAILED ASSUMPTIONS USED TO DERIVE THE SPECIFIC REQUESTED AMOUNT. (How did you determine that the requested number of FTE were appropriate? From what source or standard did you derive the requested levels of funding? Were alternatives such as outsourcing or automation considered? If based on new legislation, does request tie to TAFP fiscal note? If not, explain why. Detail which portions of the request are one-times and how those amounts were calculated.)

	Western	Eastern	Southern	Total
	District	District	District	Cost
Expense and Equipment				
IP Camera Replacement	\$13,879			\$13,879
Courtyard gate	\$4,370			\$4,370
Contract Security	\$23,296			\$23,296
Security Monitoring			\$1,070	\$1,070
X-Ray Inspection System		\$30,000		\$30,000
Marshall Area Security Barrier	\$1,284			\$1,284
Signs			\$400	\$400
Tables & Chairs			\$1,000	\$1,000
Access Control System			\$28,900	\$28,900
TOTAL COST	\$42,829	\$30,000	\$31,370	\$104,199

Judiciary				Budget Units	14301C, 1440	1C, 14501C			
Court of Appeals									
Security Improvements (#1100010)				House Bill	12.315				
5 DDEAK DOWN THE DEOLIECT BY DUDG	TET OD IECT CI	ACC IOD CI	ACC AND E	LIND SOLIDOR	IDENTIEV C	NIE TIME C	ОСТС		
5. BREAK DOWN THE REQUEST BY BUDG	Dept Req	Dept Req	Dept Req	UND SOURCE.	Dept Req	Dept Req	Dept Req	Dept Req	Dept Req
	GR	GR	FED	Dept Req	OTHER	OTHER	TOTAL	TOTAL	One-Time
Budget Object Class/Job Class	DOLLARS	FTE	DOLLARS		DOLLARS	FTE	DOLLARS	FTE	DOLLARS
Deputy Marshall	0	0.0					0	0.0	
Total PS	0	0.0	0	0.0	0	0.0	0	0.0	0
Professional Services	24,366						24,366		
Other Equipment	79,833						79,833		79,833
Total EE	104,199	,	0	-	0	•	104,199		79,833
Program Distributions							0		
Total PSD			0	-		•			
I VIII I DI	v		V		U		Ū		·
Grand Total	104,199	0.0	0	0.0	0	0.0	104,199	0.0	79,833
Grand Total	104,199	0.0	0	0.0	0	0.0	104,199	0.0	

Judiciary				Budget Units	14301C, 144	01C, 14501C			
Court of Appeals									
Security Improvements (#1100010)				House Bill	12.315	-			
Budget Object Class/Job Class	Gov Rec GR DOLLARS	Gov Rec GR FTE	Gov Rec FED DOLLARS	Gov Rec	Gov Rec OTHER E DOLLARS	Gov Rec OTHER FTE	Gov Rec TOTAL DOLLARS	Gov Rec TOTAL FTE	Gov Rec One-Time DOLLARS
Budget Object Class/300 Class	DOLLARS	TIL	DOLLARS	reb ri	E DOLLARS	FIE	0	0.0	
							0	0.0	
Total PS	0	0.0	0	0.	.0	0.0	0	0.0	0
							0		
Total EE	0	,	0)		5	0		0
							0		
Total PSD			0	_		<u>-</u>)	<u>0</u>		
Grand Total	0	0.0	0	0.	.0 0	0.0	0	0.0	0
6. PERFORMANCE MEASURES (If new decision)	ion item has an a	ssociated cor	e senarately	identify projec	ted nerforman	ce with & with	out additional	funding)	
o. TERFORMANCE MEASURES (II new decision)	ion item has an a	issociated cor	c, separatery	identify project	teu per forman	ce with & with	iout additional	runuing.)	
6a. Provide an effectiveness me	asure.				6b.	Provide an	efficiency me	asure.	
N/A					N/A				
6c. Provide the number of clien	ts/individuals s	served, if ap	plicable.		6d.	Provide a cu available.	ustomer satis	faction meas	sure, if
All visitors of the Court of Appeals.					N/A				
7. STRATECIES TO ACHIEVE THE REPEOR		TIDENTENTE	TADOETS.						
7. STRATEGIES TO ACHIEVE THE PERFOR	WIANCE WIEAS	UKEMENT	IAKGEIS:						
N/A									

JUDICIARY REPORT 10 FY2017 GOVERNOR RECOMMENDATION DECISION ITEM DETAIL Budget Unit FY 2015 FY 2015 FY 2016 FY 2017 FY 2017 FY 2017 FY 2017 FY 2016 **Decision Item ACTUAL ACTUAL BUDGET BUDGET DEPT REQ GOV REC GOV REC DEPT REQ Budget Object Class DOLLAR** FTE **DOLLAR** FTE **DOLLAR** FTE DOLLAR FTE **COURT OF APPEALS-WESTERN DIST** Appellate Security Improvement - 1100010 PROFESSIONAL SERVICES 0 0.00 0 0.00 23,296 0.00 0 0.00 OTHER EQUIPMENT 0 0.00 0 0.00 19,533 0.00 0 0.00 TOTAL - EE 0 0.00 0 0.00 42,829 0.00 0 0.00 **GRAND TOTAL** \$0 0.00 \$0 0.00 \$42,829 0.00 \$0 0.00 **GENERAL REVENUE** \$0 0.00 \$0 0.00 \$42,829 0.00 0.00 **FEDERAL FUNDS** \$0 0.00 \$0 0.00 \$0 0.00 0.00 OTHER FUNDS \$0 0.00 \$0 0.00 \$0 0.00 0.00

JUDICIARY REPORT 10 FY2017 GO	OVERNOR F	RECOMMEN	IDATION				DECISION ITE	EM DETAIL
Budget Unit	FY 2015	FY 2015	FY 2016	FY 2016	FY 2017	FY 2017	FY 2017	FY 2017
Decision Item	ACTUAL	ACTUAL	BUDGET	BUDGET	DEPT REQ	DEPT REQ	GOV REC	GOV REC
Budget Object Class	DOLLAR	FTE	DOLLAR	FTE	DOLLAR	FTE	DOLLAR	FTE
COURT OF APPEALS-EASTERN DIST								
Appellate Security Improvement - 1100010								
OTHER EQUIPMENT	0	0.00	0	0.00	30,000	0.00	0	0.00
TOTAL - EE	0	0.00	0	0.00	30,000	0.00	0	0.00
GRAND TOTAL	\$0	0.00	\$0	0.00	\$30,000	0.00	\$0	0.00
GENERAL REVENUE	\$0	0.00	\$0	0.00	\$30,000	0.00		0.00
FEDERAL FUNDS	\$0	0.00	\$0	0.00	\$0	0.00		0.00
OTHER FUNDS	\$0	0.00	\$0	0.00	\$0	0.00		0.00

JUDICIARY REPORT 10 FY2017 GOVERNOR RECOMMENDATION DECISION ITEM DETAIL Budget Unit FY 2015 FY 2015 FY 2016 FY 2017 FY 2017 FY 2017 FY 2017 FY 2016 **Decision Item ACTUAL ACTUAL BUDGET BUDGET DEPT REQ GOV REC GOV REC DEPT REQ Budget Object Class DOLLAR** FTE **DOLLAR** FTE **DOLLAR** FTE DOLLAR FTE **COURT OF APPEALS-SOUTHERN DIS** Appellate Security Improvement - 1100010 PROFESSIONAL SERVICES 1,070 0 0.00 0 0.00 0.00 0 0.00 OTHER EQUIPMENT 0 0.00 0 0.00 30,300 0.00 0 0.00 **TOTAL - EE** 0 0.00 0 0.00 31,370 0.00 0 0.00 **GRAND TOTAL** \$0 0.00 \$0 0.00 \$31,370 0.00 \$0 0.00 **GENERAL REVENUE** \$0 0.00 \$0 0.00 \$31,370 0.00 0.00 **FEDERAL FUNDS** \$0 0.00 \$0 0.00 \$0 0.00 0.00 OTHER FUNDS \$0 0.00 \$0 0.00 \$0 0.00 0.00

udiciary					Budget Units	Jnits <u>14301C, 14401C, 14501C</u>					
Court of Appeals											
Appellate Law Li	ibrary (#1100011)				House Bill	12.315					
1. AMOUNT OF	REQUEST										
	FY	2017 Budget	Request			FY 201	7 Governor's	Recommenda	tion		
	GR	Federal	Other	Total		GR	Fed	Other	Total		
PS	0	0	0	0	PS	0	0	0	0		
EE	60,893	0	0	60,893	EE	0	0	0	0		
PSD	0	0	0	0	PSD	0	0	0	0		
Total	60,893	0	0	60,893	Total	0	0	0	0		
FTE	0.00	0.00	0.00	0.00	FTE	0.00	0.00	0.00	0.00		
Est. Fringe	0	0	0	0	Est. Fringe	0	0	0	0		
Note: Fringes bud	dgeted in House Bill 5	except for cer	tain fringes bud	lgeted	Note: Fringes	s budgeted in Hous	e Bill 5 except	for certain frir	iges		
directly to MoDO	T, Highway Patrol, an	d Conservatio	n		budgeted direc	ctly to MoDOT, Hig	ghway Patrol,	and Conservat	ion.		
Other Funds:					Other Funds:						
2. THIS REQUES	ST CAN BE CATEG	ORIZED AS:									
	New Legislation				New Program		S	Supplemental			
	Federal Mandate		_		Program Expansion	_		Cost to Continu	e		
	GR Pick-Up				Space Request		E	Equipment Repl	acement		
	Pay Plan		_	X	Other: Maintain level						

Section 477.150, RSMo requires the state to pay for the legal research material which the courts deem necessary to carry out their duties. This request is to fund the cost of keeping current with increased costs of access to current legal research services, both automated material and traditional books and services. The continued deterioration of core funding for appellate law libraries will adversely affect the legal research required for timely case disposition and the quality of legal analysis. The Courts use a combination of research resources to achieve the most economic means of staying current with the data: printed materials, on line computer research and local area network CD Rom file service. The productivity of legal publishers is tied closely to activities of the courts and state legislatures. After reducing costs to legal research during the last few years, the titles which are retained are deemed to be necessary to meet the Court's research needs.

Judiciary	Budget Units <u>14301C</u> , <u>14401C</u> , <u>14501C</u>
Court of Appeals	
Appellate Law Library (#1100011)	House Bill 12.315
	E SPECIFIC REQUESTED AMOUNT. (How did you determine that the requested number of
· · ·	requested levels of funding? Were alternatives such as outsourcing or automation considered? If
	in why. Detail which portions of the request are one-times and how those amounts were
calculated.)	
Each year the price to undate and maintain the library continues to escalete in con-	st. Each of the districts continue to reduce the number of subscriptions and updates in an effort to
maintain the basic resources that remain. For Fiscal Year 2016 it was estimated to	
maintain the basic resources that remain. For Fiscal Year 2016 it was estimated to	that the costs of legal publications will increase by 14%.
Western District	
Supplies (Library Materials)	\$17,882
Communication Services and Supplies (Online Legal Databases)	\$2,444
Cost:	\$20,326
Cost.	\$20,320
Eastern District	l de la companya de
Supplies (Library Materials)	\$15,412
Communication Services and Supplies (Online Legal Databases)	\$2,713
Cost:	\$18,125
Cost.	\$10,123
Southern District	
Supplies (Library Materials)	\$21,042
Communication Services and Supplies (Online Legal Databases)	\$1,400
Cost:	\$22,442
	 ,··-
Western District Cost	\$20,326
Eastern District Cost	\$18,125
Southern District Cost	\$22,442
TOTAL COST:	\$60,893

		_	Budget Units	14301C, 1440	<u>1C, 14501C</u>			
		-						
		<u>.</u>	House Bill	12.315				
DGET OBJECT CL	ASS, JOB C	LASS, AND F	UND SOURCE	E. IDENTIFY	ONE-TIME (COSTS.		
Dept Req	Dept Req	Dept Req	Dept Req	Dept Req	Dept Req	Dept Req	Dept Req	Dept Req
GR	GR	FED	FED	OTHER	OTHER	TOTAL	TOTAL	One-Time
DOLLARS	FTE	DOLLARS	FTE	DOLLARS	FTE	DOLLARS	FTE	DOLLARS
						0	0.0	
						0	0.0	
0	0.0	0	0.0	0	0.0	0	0.0	0
						0		
5/1 336						•		
00,075		v		· ·		00,075		v
						0		
						0		
-		-		_		_		_
60,893	0.0	0	0.0	0	0.0	60,893	0.0	0
	Dept Req GR DOLLARS 0 54,336 6,557 60,893	Dept Req GR GR DOLLARS FTE 0 0.0 54,336 6,557 60,893	DGET OBJECT CLASS, JOB CLASS, AND FI Dept Req	House Bill	House Bill 12.315	House Bill 12.315	House Bill 12.315	House Bill 12.315

Judiciary				Budget Units	14301C, 14401	IC, 14501C			
Court of Appeals			•						
Appellate Law Library (#1100011)			•	House Bill	12.315				
Budget Object Class/Job Class	Gov Rec GR DOLLARS	Gov Rec GR FTE	Gov Rec FED DOLLARS	Gov Rec FED FTE	Gov Rec OTHER DOLLARS	Gov Rec OTHER FTE	Gov Rec TOTAL DOLLARS	Gov Rec TOTAL FTE	Gov Rec One-Time DOLLARS
							0	0.0	
Total PS	0	0.0	0	0.	0 0	0.0	0	0.0 0.0	0
Supplies Comm. Services & Supplies							0 0 0		
Total EE	0		0		0		0		0
Program Distributions Total PSD	0		0		0		0		0
Grand Total	0	0.0	0	0.	0 0	0.0	0	0.0	0

Judiciary		Budget Units	14301C, 14	<u>401C, 14501C</u>
Court of Appeal	S			
Appellate Law I	Library (#1100011)	House Bill	12.315	_
6. PERFORMA	NCE MEASURES (If new decision item has an associated core, separatel	y identify projec	ted performa	nnce with & without additional funding.)
	· · · · · · · · · · · · · · · · · · ·	<u> </u>	•	
6a.	Provide an effectiveness measure.		6b.	Provide an efficiency measure.
N/A			N/A	
6с.	Provide the number of clients/individuals served, if applicable.		6d.	Provide a customer satisfaction measure, if available.
Western District:	54 court judges and staff plus numerous attorneys and the general public.		N/A	
Eastern District:	74 court judges and staff plus numerous attorneys and the general public.			
Southern District:	31 court judges and staff plus numerous attorneys and the general public.			
7. STRATEGIE	S TO ACHIEVE THE PERFORMANCE MEASUREMENT TARGETS:	:		
N/A				

JUDICIARY REPORT 10 FY2017 GOVERNOR RECOMMENDATION DECISION ITEM DETAIL FY 2017 **Budget Unit** FY 2015 FY 2015 FY 2016 FY 2017 FY 2017 FY 2017 FY 2016 **Decision Item ACTUAL ACTUAL BUDGET BUDGET DEPT REQ GOV REC GOV REC DEPT REQ Budget Object Class DOLLAR** FTE **DOLLAR** FTE **DOLLAR** FTE DOLLAR FTE **COURT OF APPEALS-WESTERN DIST** Appellate Law Library - 1100011 **SUPPLIES** 0 0.00 0 0.00 17,882 0.00 0 0.00 **COMMUNICATION SERV & SUPP** 0 0.00 0 0.00 2,444 0.00 0 0.00 TOTAL - EE 0 0.00 0 0.00 20,326 0.00 0 0.00 **GRAND TOTAL** \$0 0.00 \$0 0.00 \$20,326 0.00 \$0 0.00 **GENERAL REVENUE** \$0 0.00 \$0 0.00 \$20,326 0.00 0.00 **FEDERAL FUNDS** \$0 0.00 \$0 0.00 \$0 0.00 0.00 OTHER FUNDS \$0 0.00 \$0 0.00 \$0 0.00 0.00

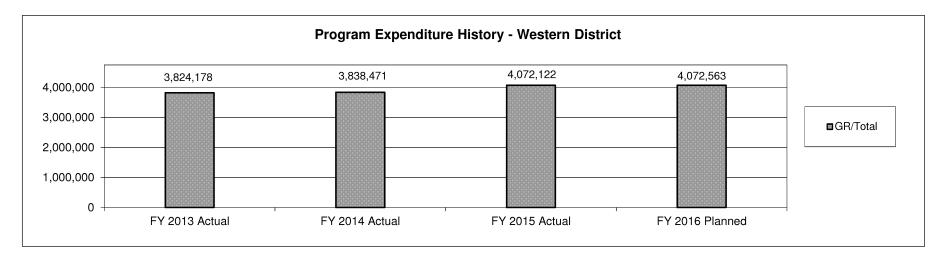
JUDICIARY REPORT 10 FY2017 GOVERNOR RECOMMENDATION DECISION ITEM DETAIL FY 2017 **Budget Unit** FY 2015 FY 2015 FY 2016 FY 2017 FY 2017 FY 2017 FY 2016 **Decision Item ACTUAL ACTUAL BUDGET BUDGET DEPT REQ GOV REC GOV REC DEPT REQ Budget Object Class DOLLAR** FTE **DOLLAR** FTE **DOLLAR** FTE DOLLAR FTE **COURT OF APPEALS-EASTERN DIST** Appellate Law Library - 1100011 **SUPPLIES** 0 0.00 0 0.00 15,412 0.00 0 0.00 **COMMUNICATION SERV & SUPP** 0 0.00 0 0.00 2,713 0.00 0 0.00 TOTAL - EE 0 0.00 0 0.00 18,125 0.00 0 0.00 **GRAND TOTAL** \$0 0.00 \$0 0.00 \$18,125 0.00 \$0 0.00 **GENERAL REVENUE** \$0 0.00 \$0 0.00 \$18,125 0.00 0.00 FEDERAL FUNDS \$0 0.00 \$0 0.00 \$0 0.00 0.00 OTHER FUNDS \$0 0.00 \$0 0.00 \$0 0.00 0.00

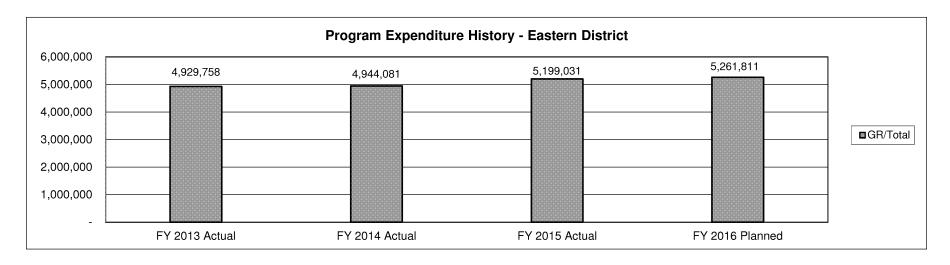
JUDICIARY REPORT 10 FY2017 GOVERNOR RECOMMENDATION DECISION ITEM DETAIL Budget Unit FY 2015 FY 2015 FY 2016 FY 2017 FY 2017 FY 2017 FY 2017 FY 2016 **Decision Item ACTUAL ACTUAL BUDGET BUDGET DEPT REQ GOV REC GOV REC DEPT REQ Budget Object Class DOLLAR** FTE **DOLLAR** FTE **DOLLAR** FTE DOLLAR FTE **COURT OF APPEALS-SOUTHERN DIS** Appellate Law Library - 1100011 **SUPPLIES** 0 0.00 0 0.00 21,042 0.00 0 0.00 **COMMUNICATION SERV & SUPP** 0 0.00 0 0.00 1,400 0.00 0 0.00 TOTAL - EE 0 0.00 0 0.00 22,442 0.00 0 0.00 **GRAND TOTAL** \$0 0.00 \$0 0.00 \$22,442 0.00 \$0 0.00 **GENERAL REVENUE** \$0 0.00 \$0 0.00 \$22,442 0.00 0.00 FEDERAL FUNDS \$0 0.00 \$0 0.00 \$0 0.00 0.00 OTHER FUNDS \$0 0.00 \$0 0.00 \$0 0.00 0.00

Judiciary
Court of Appeals
Court of Appeals
1. What does this program do?
 The Missouri Constitution organizes the court of appeals into separate districts and allows the court to sit en banc or in divisions of not less than three judges. The court of appeals has general appellate jurisdiction in all cases except those within the exclusive jurisdiction of the Supreme Court. The court considers the briefs; oral arguments; and the transcripts, pleadings and exhibits from a trial in researching, deciding and writing its opinions. To increase accessibility to the judicial process, court is held not only in their own courthouse, but also in county courthouses, schools and at other locations throughout the state. The court en banc sets administrative policies and internal and external rules. The chief judge of the Western District chairs the 6th, 7th and 16th Judicial Circuit commissions. The chief judge of the Eastern District chairs the 21st and 22nd Judicial Circuit commissions. The chief judge of the Southern District chairs the 31st Judicial Circuit Commission. These commissions submit panels to the Governor for appointment of associate and circuit court judges for the respective circuits. Law clerks and research attorneys perform legal research and write memoranda to aid the judges. Clerk's office carries out the day-to-day staff functions necessary to keep cases moving through the appellate court, performs essential filing and record keeping, notifies the parties of the court's rulings and decisions, distributes the court's opinions and provides fiscal support to the court. Section 477.150, RSMo, authorizes a state-funded law library for each district to assist the judges and staff in the legal research necessary to promptly decide cases. Marshals provide security at the courthouse for citizens, staff and judges and arrange for the arrest of criminal appellants on bonds.
2. What is the authorization for this program, i.e., federal or state statute, etc.? (Include the federal program number, if applicable.)
Article V, section 13, Missouri Constitution, Chapter 476 and 477, RSMo
3. Are there federal matching requirements? If yes, please explain.
No.
4. Is this a federally mandated program? If yes, please explain.
No.

Judiciary
Court of Appeals
Court of Appeals

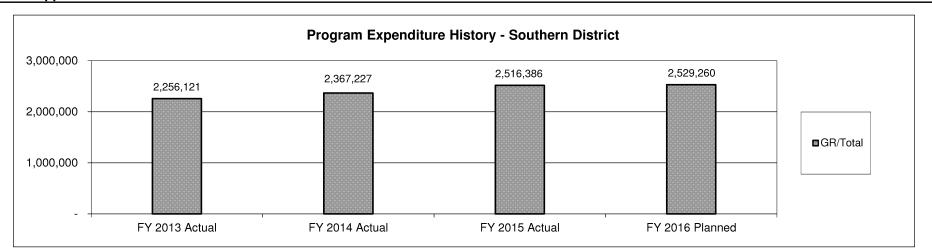
5. Provide actual expenditures for the prior three fiscal years.





Judiciary	
Court of Appeals	

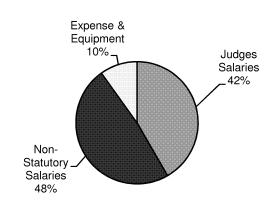
Court of Appeals

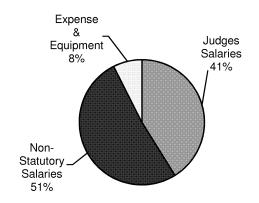


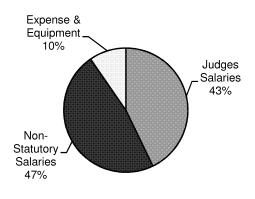
Western District FY16 Planned Expenditures

Eastern District FY16 Planned Expenditures

Southern District FY16 Planned Expenditures







Judi	ciary
Cou	rt of Appeals
Cou	rt of Appeals
6. W N/A	/hat are the sources of the "Other " funds?
	Provide an effectiveness measure. pages 173-174.
	Provide an efficiency measure. pages 173-174.
	Provide the number of clients/individuals served (if applicable) pages 173-174.
7d.	Provide a customer satisfaction measure, if available.

INTRODUCTION TO THE CIRCUIT COURT BUDGET

The circuit courts, organized under the Missouri Constitution and statutes, are the trial courts of general jurisdiction. There are 45 circuits, each having at least one circuit judge. Each circuit is composed of one to five counties with at least one associate circuit judge in each county. Each circuit has a presiding judge and is organized into divisions: circuit, associate, family, juvenile, municipal and probate.

In each county, a circuit clerk office supports the clerical aspect of the cases before circuit and associate circuit judges. In larger counties, there may be several divisions of the court. In the 35 multi-county circuits, the juvenile court staff are state paid, while the 10 single-county circuits pay juvenile court staff through county funds.

Core funding for the circuit courts for FY 2017 includes 2,943.70 FTE. There are 651 FTE which are provided by statute with statutory salaries and 2,292.70 other personnel. While the majority are court clerks, included in that total are 498.7375 FTE to support juvenile operations.

The FY 2017 budget request includes \$477,263 for the Missouri citizens' commission salary adjustment for judges for FY16; \$620,462 for Missouri citizens' commission salary adjustment for judges for FY17; \$44,223 for the Missouri citizens' commission salary adjustment for commissioners for FY16; \$59,238 for the Missouri citizens' commission salary adjustment for commissioners for FY17; \$75,059 to fund the new circuit judge in the 38th circuit; \$567,684 for access to justice interpreter service; \$15,224,889 to fund the full implementation of the 21st century workforce plan; \$714,953 to fully staff secure juvenile detention centers; \$341,184 for treatment court staff; \$90,340 for a reimbursable family court administrator in the 25th and 33rd circuits; \$4,036,609 for cost to implement section 211.021 RSMo; \$4,516,880 for attorneys for juvenile offices; \$1,491,141 for single county circuit juvenile court personnel reimbursement and \$518,749 for the tax offset increase.

FY 2016 CORE (As of 8-1-2015) CIRCUIT COURT PERSONAL SERVICES BUDGET BY CIRCUIT

CIR		RCUIT DGES	CIF	OCIATE RCUIT DGES		URT RTERS		CUIT ERKS	JUVE ST <i>i</i>	ENILE AFF	CIRCUIT PERSO FY15 (NNEL	TOT ALL FTE, A		CIR
1	1.00	146,803	3.00	405,177	1.00	57,178	3.00	166,917	3.0000	118,080	7.5000	249,914	18.5000	1,144,069	1
2	1.00	146,803	3.00	405,177	1.00	57,178	3.00	166,917	43.0000	1,295,064	11.8500	362,178	62.8500	2,433,317	2
3	1.00	146,803	4.00	540,236	1.00	57,178	4.00	222,556	5.0000	186,912	11.7875	338,874	26.7875	1,492,559	3
4	1.00	146,803	5.00	675,295	1.00	57,178	5.00	278,195	6.0000	233,508	10.9000	321,350	28.9000	1,712,329	4
5	4.00	587,212	3.00	405,177	4.00	228,712	2.00	126,076	49.3000	1,552,427	37.2500	1,028,025	99.5500	3,927,629	5
6	2.00	293,606	3.00	405,177	2.00	114,356	1.00	70,437	1.0000	48,100	23.0000	643,980	32.0000	1,575,656	6
7	4.00	587,212	5.00	673,952	4.00	228,712	1.00	70,437	1.0000	48,100	54.3250	1,575,702	69.3250	3,184,115	7
8	1.00	146,803	2.00	270,118	1.00	57,178	2.00	111,278	5.0000	172,896	9.0000	255,639	20.0000	1,013,912	8
9	1.00	146,803	3.00	405,177	1.00	57,178	3.00	166,917	5.0000	206,280	8.2812	246,760	21.2812	1,229,115	9
10	1.00	146,803	3.00	405,177	1.00	57,178	4.00	236,372	9.1500	357,867	13.0000	377,778	31.1500	1,581,175	10
11	6.00	880,818	7.00	945,413	6.00	343,068	1.00	70,437	1.0000	48,100	69.6875	2,018,429	90.6875	4,306,265	11
12	1.00	146,803	4.00	540,236	1.00	57,178	3.00	166,917	12.0000	419,328	22.0000	621,120	43.0000	1,951,582	12
13	4.00	587,212	8.00	1,077,786	4.00	228,712	2.00	140,874	46.0000	1,653,692	54.5000	1,545,396	118.5000	5,233,672	13
14	1.00	146,803	2.00	270,118	1.00	57,178	2.00	116,405	6.7500	238,287	12.3750	343,655	25.1250	1,172,446	14
15	1.00	146,803	4.00	540,236	1.00	57,178	2.00	127,058	7.0000	247,296	20.2500	561,867	35.2500	1,680,438	15
16	20.00	2,934,600	17.00	2,286,602	19.00	1,086,382	1.00	74,652	1.0000	48,100	186.7250	5,398,042	244.7250	11,828,378	16
17	2.00	293,606	5.00	675,295	2.00	114,356	2.00	132,966	28.2500	915,255	35.2375	971,974	74.4875	3,103,452	17
18	1.00	146,803	3.00	405,177	1.00	57,178	2.00	119,168	6.7500	249,345	21.5000	593,201	35.2500	1,570,872	18
19	3.00	440,409	1.00	135,059	3.00	171,534	1.00	70,437	1.0000	48,100	26.5750	797,500	35.5750	1,663,039	19
20	2.00	293,606	5.00	675,295	2.00	114,356	3.00	181,715	11.8125	422,742	36.7000	1,085,699	60.5125	2,773,413	20
21	22.00	3,228,206	19.00	2,559,406	20.00	1,143,560	1.00	70,437	1.0000	48,100	243.0000	7,208,916	306.0000	14,258,625	21
22	25.00	3,668,615	11.00	1,480,277	25.00	1,429,450	1.00	113,578	1.0000	48,100	133.0000	4,052,532	196.0000	10,792,552	22
23	6.00	880,818	6.00	810,354	6.00	343,068	1.00	70,437	4.0000	138,052	53.5000	1,493,418	76.5000	3,736,147	23
24	2.00	293,606	6.00	809,011	2.00	114,356	4.00	237,354	25.0000	797,100	38.5250	1,098,913	77.5250	3,350,340	24
25	2.00	293,606	6.00	810,354	2.00	114,356	4.00	222,556	9.0000	324,936	39.6875	1,127,981	62.6875	2,893,789	25
26	2.00	293,606	7.00	945,413	2.00	114,356	5.00	292,993	36.0000	1,173,012	39.5000	1,092,498	91.5000	3,911,878	26
27	1.00	146,803	3.00	405,177	1.00	57,178	3.00	166,917	7.8000	291,115	17.3750	491,975	33.1750	1,559,165	27
28	1.00	146,803	4.00	540,236	1.00	57,178	4.00	222,556	6.0000	231,048	15.8250	471,437	31.8250	1,669,258	28
29	3.00	440,409	4.00	538,893	3.00	171,534	1.00	74,652	1.0000	48,100	39.1250	1,065,667	51.1250	2,339,255	29
30	1.00	146,803	7.00	945,413	1.00	57,178	5.00	278,195	8.0000	302,112	30.6500	816,271	52.6500	2,545,972	30
31	5.00	734,015	12.00	1,612,650	5.00	285,890	1.00	70,437	1.0000	48,100	86.0000	2,499,288	110.0000	5,250,380	31
			1		1						l .				1

FY 2016 CORE (As of 8-1-2015) CIRCUIT COURT PERSONAL SERVICES BUDGET BY CIRCUIT

CIR		RCUIT	CIF	OCIATE RCUIT		URT		RCUIT		ENILE	CIRCUIT PERSC	NNEL		TAL	CIR
32	2.00	DGES 293,606	4.00	DGES 540,236	2.00	RTERS 114,356	3.00	185,930	15.0000	AFF 585,492	FY15 (29.6500	856,488	55.6500	ALL FUNDS 2,576,108	32
33	1.00	146,803	4.00	538,893	1.00	57,178	2.00	111,278	25.5000	812,934	25.5000	758,892	59.0000	2,425,978	33
				,								·			
34	1.00	146,803	3.00	405,177	1.00	57,178	2.00	119,168	4.0000	161,880	17.0000	474,396	28.0000	1,364,602	34
35	1.00	146,803	5.00	673,952	1.00	57,178	2.00	111,278	24.1750	812,628	27.0000	763,188	60.1750	2,565,027	35
36	1.00	146,803	3.00	405,177	1.00	57,178	2.00	111,278	7.6250	253,597	22.6250	641,193	37.2500	1,615,226	36
37	1.00	146,803	5.00	675,295	1.00	57,178	4.00	222,556	8.0000	318,612	20.7500	569,757	39.7500	1,990,201	37
38	1.00	146,803	4.00	540,236	1.00	57,178	2.00	140,874	9.0000	335,340	35.0000	956,616	52.0000	2,177,047	38
39	1.00	146,803	6.00	810,354	1.00	57,178	3.00	166,917	8.0000	298,452	31.4375	873,086	50.4375	2,352,790	39
40	1.00	146,803	3.00	405,177	1.00	57,178	2.00	119,168	5.8750	216,713	27.3000	780,097	40.1750	1,725,136	40
41	1.00	146,803	2.00	270,118	1.00	57,178	2.00	111,278	6.0000	221,544	6.9000	201,508	18.9000	1,008,429	41
42	2.00	293,606	6.00	809,011	2.00	114,356	5.00	278,195	7.0000	254,340	25.2000	737,369	47.2000	2,486,877	42
43	2.00	293,606	5.00	675,295	2.00	114,356	5.00	278,195	5.0000	184,656	18.0000	511,650	37.0000	2,057,758	43
44	1.00	146,803	3.00	405,177	1.00	57,178	3.00	166,917	17.0000	553,392	12.1750	335,142	37.1750	1,664,609	44
45	1.00	146,803	3.00	405,177	1.00	57,178	2.00	111,278	6.0000	223,872	20.5000	585,522	33.5000	1,529,830	45
Senior Ji CPAs/Ot Statewid	•	ed	5.0000 1.00	167,305 135,059					11.7500	331,605	7.0000 60.2938	334,872 1,928,427	5.0000 7.0000 73.0438	167,305 334,872 2,395,091	
TOTAL	145.00	21,282,055	237.00	31,460,703	142.00	8,119,276	116.00	6,871,153	508.7375	17,524,312	1,794.9625	52,064,180	2943.7000	137,321,679	

Statutory salaries total \$68,214,187 and 651 FTE, or 50% and 22%, respectively. Non-statutory salaries total \$69,107,492 and 2292.70 FTE, or 50% and 78%, respectively.

7th Circuit: 1 family court commissioner @ \$133,716 is included with associate circuit judges.

13th Circuit: 1 family court commissioner and 1 drug court commissioner @ \$267,432 is included with associate circuit judges.

16th Circuit: 1 probate commissioner @ \$145,343 is included with the circuit judges; 5 family court commissioners, 1 drug court commissioner and 1 deputy probate commissioner totaling \$936,012 are included with associate circuit judges.

21st Circuit: 1 probate commissioner @ \$145,343 is included with the circuit judges; 4 family court commissioners and 1 deputy probate commissioner totaling \$668,580 are included with associate circuit judges.

22nd Circuit: 1 probate commissioner @ \$145,343 is included with the circuit judges; 1 family court commissioners, 2 drug court commissioners and 1 deputy probate commissioner are included with associate circuit judges totaling \$534,864.

- 24th Circuit: 1 drug court commissioner @ \$133,716 is included with associate circuit judges.
- 29th Circuit: 1 family court commissioner @ \$133,716 is included with associate circuit judges.
- 31st Circuit: 4 family court commissioners, 1 drug court commissioner and 1 probate commissioner are included with associate circuit judges totaling \$802,296.
- 33rd Circuit: 1 drug court commissioner @ \$133,716 is included with associate circuit judges.
- 35th Circuit: 1 drug court commissioner @ \$133,716 is included with associate circuit judges.
- 42nd Circuit: 1 drug court commissioner @ \$133,716 is included with associate circuit judges.

DECISION ITEM SUMMARY

Budget Unit								
Decision Item	FY 2015	FY 2015	FY 2016	FY 2016	FY 2017	FY 2017	FY 2017	FY 2017
Budget Object Summary	ACTUAL	ACTUAL	BUDGET	BUDGET	DEPT REQ	DEPT REQ	GOV REC	GOV REC
Fund	DOLLAR	FTE	DOLLAR	FTE	DOLLAR	FTE	DOLLAR	FTE
CIRCUIT PERSONNEL								
CORE								
PERSONAL SERVICES								
GENERAL REVENUE	130,257,093	2,797.80	134,872,310	2,886.20	135,134,736	2,892.20	135,134,736	2,892.20
JUDICIARY - FEDERAL	963,197	36.93	1,656,283	49.00	1,656,283	49.00	1,656,283	49.00
THIRD PARTY LIABILITY COLLECT	171,291	5.68	263,938	7.50	263,938	7.50	263,938	7.50
TOTAL - PS	131,391,581	2,840.41	136,792,531	2,942.70	137,054,957	2,948.70	137,054,957	2,948.70
EXPENSE & EQUIPMENT								
GENERAL REVENUE	4,374,268	0.00	2,827,166	0.00	2,824,270	0.00	2,824,270	0.00
JUDICIARY - FEDERAL	85,984	0.00	298,661	0.00	298,661	0.00	298,661	0.00
THIRD PARTY LIABILITY COLLECT	99,992	0.00	100,000	0.00	100,000	0.00	100,000	0.00
CIRCUIT COURTS ESCROW FUND	0	0.00	5,500	0.00	5,500	0.00	5,500	0.00
STATE COURT ADMIN REVOLVING	74,116	0.00	165,000	0.00	165,000	0.00	165,000	0.00
DOM RELATIONS RESOLUTION-JUD	466	0.00	100	0.00	100	0.00	100	0.00
TOTAL - EE	4,634,826	0.00	3,396,427	0.00	3,393,531	0.00	3,393,531	0.00
PROGRAM-SPECIFIC								
GENERAL REVENUE	8,707,734	0.00	8,174,900	0.00	8,174,900	0.00	8,174,900	0.00
JUDICIARY - FEDERAL	67,312	0.00	31,000	0.00	31,000	0.00	31,000	0.00
THIRD PARTY LIABILITY COLLECT	23,059	0.00	28,039	0.00	28,039	0.00	28,039	0.00
MISSOURI CASA	74,590	0.00	100,000	0.00	100,000	0.00	100,000	0.00
CIRCUIT COURTS ESCROW FUND	1,701,587	0.00	2,000,000	0.00	2,000,000	0.00	2,000,000	0.00
STATE COURT ADMIN REVOLVING	0	0.00	5,000	0.00	5,000	0.00	5,000	0.00
DOM RELATIONS RESOLUTION-JUD	246,803	0.00	299,900	0.00	299,900	0.00	299,900	0.00
TOTAL - PD	10,821,085	0.00	10,638,839	0.00	10,638,839	0.00	10,638,839	0.00
TOTAL	146,847,492	2,840.41	150,827,797	2,942.70	151,087,327	2,948.70	151,087,327	2,948.70
Pay Plan - 0000012								
PERSONAL SERVICES								
GENERAL REVENUE	0	0.00	0	0.00	0	0.00	1,661,874	0.00
JUDICIARY - FEDERAL	0	0.00	0	0.00	0	0.00	34,875	0.00
THIRD PARTY LIABILITY COLLECT	0	0.00	0	0.00	0	0.00	5,279	0.00
TOTAL - PS	0	0.00		0.00	0	0.00	1,702,028	0.00
TOTAL	0	0.00		0.00	0	0.00	1,702,028	0.00

im_disummary

JUDICIARY REPORT 9 FY2017 GOVERNOR RECOMMENDATION DECISION ITEM SUMMARY Budget Unit Decision Item FY 2015 FY 2015 FY 2016 FY 2016 FY 2017 FY 2017 FY 2017 FY 2017 **Budget Object Summary ACTUAL ACTUAL BUDGET BUDGET DEPT REQ DEPT REQ GOV REC GOV REC DOLLAR DOLLAR DOLLAR** FTE Fund FTE FTE **DOLLAR** FTE **CIRCUIT PERSONNEL** MO Citizen's Comm Salary FY16 - 1100001 PERSONAL SERVICES **GENERAL REVENUE** 0 0.00 0 0.00 477,263 0.00 477,263 0.00 TOTAL - PS 0 0.00 0 0.00 477,263 0.00 477,263 0.00 **TOTAL** 0 0.00 0 0.00 477,263 0.00 477,263 0.00 MO Citizen's Comm Salary FY17 - 1100002 PERSONAL SERVICES **GENERAL REVENUE** 0 0.00 0 0.00 620,462 0.00 620,462 0.00 0 TOTAL - PS 0.00 0 0.00 620,462 0.00 620,462 0.00 **TOTAL** 0 0.00 0 0.00 620,462 0.00 620,462 0.00 FY16 MCCCEO Salary Adjustment - 1100003 PERSONAL SERVICES **GENERAL REVENUE** 0 0.00 0 0.00 43,327 0.00 43.327 0.00 0 0.00 0.00 43,327 0.00 43,327 0.00 TOTAL - PS **EXPENSE & EQUIPMENT GENERAL REVENUE** 0 0.00 0 0.00 896 0.00 896 0.00 0 0.00 0 0.00 0.00 896 TOTAL - EE 896 0.00 **TOTAL** 0 0.00 0 0.00 44.223 0.00 44.223 0.00 FY17 MCCCEO Salary Adjustment - 1100004 PERSONAL SERVICES **GENERAL REVENUE** 0 0.00 0 0.00 58,074 0.00 58,074 0.00 TOTAL - PS 0 0.00 0 0.00 58,074 0.00 58,074 0.00 **EXPENSE & EQUIPMENT GENERAL REVENUE** 0 0.00 0 0.00 1,164 0.00 1,164 0.00 0 0.00 0 0.00 1,164 0.00 1,164 0.00 TOTAL - EE **TOTAL** 0 0.00 0 0.00 59,238 0.00 59,238 0.00 Circuit Judge 38th Circuit - 1100014

1/20/16 18:12

PERSONAL SERVICES

im_disummary

DECISION ITEM SUMMARY

Budget Unit									
Decision Item	FY 2015	F	Y 2015	FY 2016	FY 2016	FY 2017	FY 2017	FY 2017	FY 2017
Budget Object Summary	ACTUAL	Α	CTUAL	BUDGET	BUDGET	DEPT REQ	DEPT REQ	GOV REC	GOV REC
Fund	DOLLAR		FTE	DOLLAR	FTE	DOLLAR	FTE	DOLLAR	FTE
CIRCUIT PERSONNEL									
Circuit Judge 38th Circuit - 1100014									
PERSONAL SERVICES									
GENERAL REVENUE		0	0.00	0	0.0	0 72,163	1.00	72,163	1.00
TOTAL - PS		0	0.00	0	0.0	72,163	1.00	72,163	1.00
EXPENSE & EQUIPMENT GENERAL REVENUE		0	0.00	0	0.0	0 2,896	0.00	2,896	0.00
TOTAL - EE	_	0	0.00	0	0.0		0.00	2,896	0.00
TOTAL		0	0.00	0	0.0	75,059	1.00	75,059	1.00
Access to Justice Interpreters - 1100015									
EXPENSE & EQUIPMENT									
GENERAL REVENUE		0	0.00	0	0.0	567,684	0.00	0	0.00
TOTAL - EE		0	0.00	0	0.0	567,684	0.00	0	0.00
TOTAL		0	0.00	0	0.0	567,684	0.00	0	0.00
21st Century Workforce - 1100016									
PERSONAL SERVICES									
GENERAL REVENUE		0	0.00	0	0.0		0.00	0	0.00
TOTAL - PS		0	0.00	0	0.0	0 15,224,889	0.00	0	0.00
TOTAL		0	0.00	0	0.0	15,224,889	0.00	0	0.00
Secure Juv Det. Ctr Staffing - 1100017									
PERSONAL SERVICES				_					
GENERAL REVENUE		0	0.00	0	0.0		21.65	0	0.00
TOTAL - PS		0	0.00	0	0.0	0 714,953	21.65	0	0.00
TOTAL		0	0.00	0	0.0	0 714,953	21.65	0	0.00
Treatment Court Staff - 1100018									
PERSONAL SERVICES									
GENERAL REVENUE		0	0.00	0	0.0		6.00	0	0.00
TOTAL - PS		0	0.00	0	0.0	0 332,496	6.00	0	0.00

im_disummary

DECISION ITEM SUMMARY

Budget Unit									
Decision Item	FY 2015	FY 20	15	FY 2016	FY 2016	FY 2017	FY 2017	FY 2017	FY 2017
Budget Object Summary	ACTUAL	ACTU	AL	BUDGET	BUDGET	DEPT REQ	DEPT REQ	GOV REC	GOV REC
Fund	DOLLAR	FTE		DOLLAR	FTE	DOLLAR	FTE	DOLLAR	FTE
CIRCUIT PERSONNEL									
Treatment Court Staff - 1100018									
EXPENSE & EQUIPMENT									
GENERAL REVENUE		0	0.00	0	0.00	8,688	0.00	0	0.00
TOTAL - EE		0	0.00	0	0.00	8,688	0.00	0	0.00
TOTAL		0	0.00	0	0.00	341,184	6.00	0	0.00
Reimbursable Family Crt. Staff - 1100019									
PERSONAL SERVICES									
JUDICIARY - FEDERAL		0	0.00	0	0.00	87,444	2.00	87,444	2.00
TOTAL - PS		0	0.00	0	0.00	87,444	2.00	87,444	2.00
EXPENSE & EQUIPMENT									
GENERAL REVENUE		0	0.00	0	0.00	2,896	0.00	2,896	0.00
TOTAL - EE		0	0.00	0	0.00	2,896	0.00	2,896	0.00
TOTAL		0	0.00	0	0.00	90,340	2.00	90,340	2.00
Section 211.021 RSMo - 1100020									
PERSONAL SERVICES									
GENERAL REVENUE		0	0.00	0	0.00	1,913,472	44.00	0	0.00
TOTAL - PS		0	0.00	0	0.00	1,913,472	44.00	0	0.00
EXPENSE & EQUIPMENT									
GENERAL REVENUE		0	0.00	0	0.00	223,137	0.00	0	0.00
TOTAL - EE		0	0.00	0	0.00	223,137	0.00	0	0.00
PROGRAM-SPECIFIC									
GENERAL REVENUE		0	0.00	0	0.00	1,900,000	0.00	0	0.00
TOTAL - PD		0	0.00	0	0.00	1,900,000	0.00	0	0.00
TOTAL		0	0.00	0	0.00	4,036,609	44.00	0	0.00
Attorneys for Juvenile Offices - 1100021									
PERSONAL SERVICES									
GENERAL REVENUE		0	0.00	0	0.00	1,218,000	21.00	0	0.00
TOTAL - PS		0	0.00	0	0.00	1,218,000	21.00	0	0.00

DECISION ITEM SUMMARY

Budget Unit								
Decision Item	FY 2015	FY 2015	FY 2016	FY 2016	FY 2017	FY 2017	FY 2017	FY 2017
Budget Object Summary	ACTUAL	ACTUAL	BUDGET	BUDGET	DEPT REQ	DEPT REQ	GOV REC	GOV REC
Fund	DOLLAR	FTE	DOLLAR	FTE	DOLLAR	FTE	DOLLAR	FTE
CIRCUIT PERSONNEL								
Attorneys for Juvenile Offices - 1100021								
EXPENSE & EQUIPMENT								
GENERAL REVENUE	(0.00	0	0.00	3,298,880	0.00	0	0.00
TOTAL - EE		0.00	0	0.00	3,298,880	0.00	0	0.00
TOTAL		0.00	0	0.00	4,516,880	21.00	0	0.00
Single Co Cir Juv Per Reimburs - 1100022								
PROGRAM-SPECIFIC								
GENERAL REVENUE	(0.00	0	0.00	1,491,141	0.00	0	0.00
TOTAL - PD		0.00	0	0.00	1,491,141	0.00	0	0.00
TOTAL		0.00	0	0.00	1,491,141	0.00	0	0.00
Tax Offset Increase - 1100023								
PROGRAM-SPECIFIC								
CIRCUIT COURTS ESCROW FUND	(0.00	0	0.00	518,749	0.00	518,749	0.00
TOTAL - PD	(0.00	0	0.00	518,749	0.00	518,749	0.00
TOTAL		0.00	0	0.00	518,749	0.00	518,749	0.00
CASA Program Increase - 1100026								
PROGRAM-SPECIFIC								
GENERAL REVENUE	(0.00	0	0.00	200,000	0.00	0	0.00
TOTAL - PD	(0.00	0	0.00	200,000	0.00	0	0.00
TOTAL	(0.00	0	0.00	200,000	0.00	0	0.00
GRAND TOTAL	\$146,847,492	2,840.41	\$150,827,797	2,942.70	\$180,066,001	3,044.35	\$154,674,689	2,951.70

0.00

\$0

DECISION ITEM SUMMARY JUDICIARY REPORT 9 FY2017 GOVERNOR RECOMMENDATION Budget Unit Decision Item FY 2015 FY 2015 FY 2016 FY 2016 FY 2017 FY 2017 FY 2017 FY 2017 **ACTUAL ACTUAL BUDGET BUDGET DEPT REQ GOV REC GOV REC Budget Object Summary DEPT REQ DOLLAR** FTE **DOLLAR** FTE DOLLAR FTE **DOLLAR** FTE 13TH CIRCUIT SEC ASSISTANCE CORE PERSONAL SERVICES **GENERAL REVENUE** 0 0.00 51,885 1.00 0 0.00 0 0.00 0 0.00 51,885 0.00 0 0.00 TOTAL - PS 1.00 0 **TOTAL** 0 0.00 51,885 1.00 0 0.00 0 0.00

\$51,885

1.00

0.00

\$0

0.00

\$0

GRAND TOTAL

DECISION ITEM SUMMARY JUDICIARY REPORT 9 FY2017 GOVERNOR RECOMMENDATION Budget Unit Decision Item FY 2015 FY 2015 FY 2016 FY 2016 FY 2017 FY 2017 FY 2017 FY 2017 **ACTUAL ACTUAL BUDGET BUDGET DEPT REQ GOV REC GOV REC Budget Object Summary DEPT REQ DOLLAR** FTE **DOLLAR** FTE DOLLAR FTE **DOLLAR** FTE **JAPSER CO JUV DETENTION CENTER** CORE PROGRAM-SPECIFIC **GENERAL REVENUE** 0 0.00 100,000 0.00 0 0.00 0 0.00 0 0.00 100,000 0.00 0.00 0 0.00 TOTAL - PD 0 **TOTAL** 0 0.00 100,000 0.00 0 0.00 0 0.00 0.00 0.00 0.00 0.00 **GRAND TOTAL** \$0 \$0 \$100,000 \$0

CORE DECISION ITEM

Budget Unit

15001C

Circuit Courts Core					House Bill	12.320			
	ICIAL SUMMARY				- House Dill	12.020			
		FY 2017 Budg	et Request			FY 2017	7 Governor's	Recommend	dation
	GR	Federal	Other	Total		GR	Federal	Other	Total
PS	135,134,736	1,656,283	263,938	137,054,957	PS	135,134,736	1,656,283	263,938	137,054,957
E	2,824,270	298,661	270,600	3,393,531	EE	2,824,270	298,661	270,600	3,393,531
SD	8,174,900	31,000	2,432,939	10,638,839	PSD	8,174,900	31,000	2,432,939	10,638,839
Total .	146,133,906	1,985,944	2,967,477	151,087,327	Total	146,133,906	1,985,944	2,967,477	151,087,327
TE	2,892.20	49.00	7.50	2,948.70	FTE	2,892.20	49.00	7.50	2,948.70
Est. Fringe	66,052,838	946,342	147,692	67,146,873	Est. Fringe	66,052,838	946,342	147,692	67,146,873
Vote: Fringes by	udaeted in House F	Bill 5 except for	certain fringe	s budgeted	Note: Fringes	s budgeted in Ho	use Bill 5 exc	ent for certail	n fringes

Other Funds: Third Party Liability Fund (0120) - \$391,977

directly to MoDOT. Highway Patrol, and Conservation.

State Courts Administration Revolving Fund (0831) - \$170,000

Domestic Relations Resolution Fund (0852) - \$300,000

Missouri CASA Fund (0590) - \$100,000

Circuit Court Escrow Fund (0718) - \$2,005,500

Other Funds: Third Party Liability Fund (0120) - \$391,977

State Courts Administration Revolving Fund (0831) - \$170,000

Domestic Relations Resolution Fund (0852) - \$300,000

Missouri CASA Fund (0590) - \$100,000

budgeted directly to MoDOT, Highway Patrol, and Conservation.

Circuit Court Escrow Fund (0718) - \$2,005,500

2. CORE DESCRIPTION

Judiciary

Article V, section 1 of the Missouri Constitution establishes the circuit courts as the trial court system of the state. Per statute, there are 45 circuits each composed of one to five counties. The circuit court is organized into divisions: circuit, associate, family, juvenile, municipal and probate. The state is required to pay the salaries of most circuit court personnel excluding municipal division employees. Salaries set by statute make up a large portion of the total personal service dollars requested. Sections 478.017 and 485.090, RSMo, require the state to pay case-related travel expenses for judges and court reporters. State funding for interpreters for the hearing impaired and those who speak a foreign language that are parties or witnesses in a criminal proceeding is required by §476.806, RSMo. In addition, the state is responsible for some legal and other necessary expenses as designated in statute.

3. PROGRAM LISTING (list programs included in this core funding)

Court Appointed Special Advocate (CASA) (page 340)

Domestic Relations Resolution (page 345)

Drug Courts Adjudication and Treatment (page 384)

Juvenile Justice (page 330)

Permanency Planning (page 335)

Single County Circuit Juvenile Court Personnel Reimbursement (page 349)

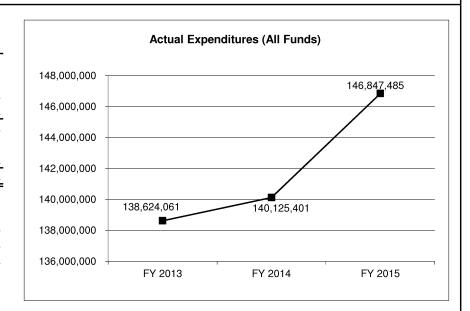
Trial Courts (page 313)

CORE DECISION ITEM

Judiciary	Budget Unit 15001C
Circuit Courts	
Core	House Bill12.320

4. FINANCIAL HISTORY

	FY 2013 Actual	FY 2014 Actual	FY 2015 Actual	FY 2016 Current Yr.
Appropriation (All Funds)	144,048,497	141,530,140	149,600,474	150,879,682
Less Reverted (All Funds)	(3,438,617)	0	0	N/A
Less Restricted (All Funds)	0	0	(1,157,961)	N/A
Budget Authority (All Funds)	140,609,880	141,530,140	148,442,513	N/A
Actual Expenditures (All Funds)	138,624,061	140,125,401	146,847,485	N/A
Unexpended (All Funds)	1,985,819	1,404,739	1,595,028	N/A
Unexpended, by Fund:				
General Revenue	19,612	54,079	203,789	N/A
Federal	1,245,839	727,057	817,082	N/A
Other	720,368	623,603	574,157	N/A



NOTES:

In FY13, The Circuit Court portion of the FY13 General Revenue core reduciton was \$3,433,617.

CORE RECONCILIATION

JUDICIARY

CIRCUIT PERSONNEL

5. CORE RECONCILIATION

		Budget Class	FTE	GR	Federal	Other	Total	Explanation
TAFP AFTER VETOES								
		PS	2,942.70	134,872,310	1,656,283	263,938	136,792,531	
		EE	0.00	2,827,166	298,661	270,600	3,396,427	
		PD	0.00	8,174,900	31,000	2,432,939	10,638,839	
		Total	2,942.70	145,874,376	1,985,944	2,967,477	150,827,797	-
DEPARTMENT CORE AD	JUSTME	NTS						
Transfer In	[#166]	PS	5.00	210,541	0	0	210,541	Transfer five Juvenile Officer III positions from DSS.
1x Expenditures	[#889]	EE	0.00	(2,896)	0	0	(2,896)	One Time Request
Core Reallocation	[#228]	PS	1.00	51,885	0	0	51,885	Consolidate marshal position for the 13th Circuit into the Circuit Courts section.
NET DEPAR	TMENT C	HANGES	6.00	259,530	0	0	259,530	
DEPARTMENT CORE RE	QUEST							
		PS	2,948.70	135,134,736	1,656,283	263,938	137,054,957	
		EE	0.00	2,824,270	298,661	270,600	3,393,531	
		PD	0.00	8,174,900	31,000	2,432,939	10,638,839	- -
		Total	2,948.70	146,133,906	1,985,944	2,967,477	151,087,327	=
GOVERNOR'S RECOMM	IENDED C	ORE						
		PS	2,948.70	135,134,736	1,656,283	263,938	137,054,957	
		EE	0.00	2,824,270	298,661	270,600	3,393,531	
		PD	0.00	8,174,900	31,000	2,432,939	10,638,839	
		Total	2,948.70	146,133,906	1,985,944	2,967,477	151,087,327	- -

CORE RECONCILIATION

JUDICIARY

JAPSER CO JUV DETENTION CENTER

5. CORE RECONCILIATION

	Budget Class	FTE	GR	Federal	Other	Total	Explanation		
TAFP AFTER VETOES									
	PD	0.00	100,000	0	0	100,000			
	Total	0.00	100,000	0	0	100,000	- -		
DEPARTMENT CORE ADJUSTM	ENTS						-		
1x Expenditures [#252] PD	0.00	(100,000)	0	0	(100,000)	Reduction in one time dollars for the Jasper County Juvenile Detention Center.		
NET DEPARTMENT	CHANGES	0.00	(100,000)	0	0	(100,000)			
DEPARTMENT CORE REQUEST									
	PD	0.00	0	0	0	0			
	Total	0.00	0	0	0	0	- -		
GOVERNOR'S RECOMMENDED CORE									
	PD	0.00	0	0	0	0			
	Total	0.00	0	0	0	0			

CORE RECONCILIATION

JUDICIARY

13TH CIRCUIT SEC ASSISTANCE

5. CORE RECONCILIATION

	Budget Class	FTE	GR	Federal	Other	Total	Explanation
TAFP AFTER VETOES							
	PS	1.00	51,885	0	0	51,885	
	Total	1.00	51,885	0	0	51,885	- -
DEPARTMENT CORE ADJUSTN	IENTS						
Core Reallocation [#22	6] PS	(1.00)	(51,885)	0	0	(51,885)	Consolidate marshal position for the 13th Circuit into the Circuit Courts section.
NET DEPARTMENT	CHANGES	(1.00)	(51,885)	0	0	(51,885)	
DEPARTMENT CORE REQUEST	Г						
	PS	0.00	0	0	0	0	
	Total	0.00	0	0	0	0	-
GOVERNOR'S RECOMMENDED	CORE						
	PS	0.00	0	0	0	0	
	Total	0.00	0	0	0	0	-

BUDGET UNIT NUMBER: 15001C

BUDGET UNIT NAME: Circuit Courts

DEPARTMENT: Judiciary

DIVISION: Circuit Courts

1. Provide the amount by fund of personal service flexibility and the amount by fund of expense and equipment flexibility you are requesting in dollar and percentage terms and explain why the flexibility is needed. If flexibility is being requested among divisions, provide the amount by fund of flexibility you are requesting in dollar and percentage terms and explain why the flexibility is needed.

DEPARTMENT REQUEST

General Revenue

PS \$ 134,872,310 100% E&E \$ 11,002,066 100%

2. Estimate how much flexibility will be used for the budget year. How much flexibility was used in the Prior Year Budget and the Current Year Budget? Please specify the amount.

A	CTUAL A	PRIOR YEAR		CURRENT YEAR ESTIMATED AMOUNT OF FLEXIBILITY THAT WILL BE USED	BUDGET REQUEST ESTIMATED AMOUNT OF FLEXIBILITY THAT WILL BE USED
	eral Rever			_ ·	100% flexibility is being requested for FY 2017. The Judiciary
PS	\$	(2,200,000)	-1.63%	between personal service and expense and	will use these funds to fulfill their constitutional and statutory
E&E	\$	2,200,000	20.00%	equipment. The circuit courts do not have an estimate of the amount of flexibility that might be used in FY 2016.	responsibilities.

3. Please explain how flexibility was used in the prior and/or current years.

PRIOR YEAR EXPLAIN ACTUAL USE	CURRENT YEAR EXPLAIN PLANNED USE
· · · · · · · · · · · · · · · · · · ·	Flex will be used by the Judiciary to fulfill their constitutional and statutory responsibilities.

JUDICIARY REPORT 10 FY2017 GOVERNOR RECOMMENDATION

DECISION ITEM DETAIL

Budget Unit Decision Item	FY 2015 ACTUAL	FY 2015 ACTUAL	FY 2016 BUDGET	FY 2016 BUDGET	FY 2017 DEPT REQ	FY 2017 DEPT REQ	FY 2017 GOV REC	FY 2017 GOV REC
Budget Object Class	DOLLAR	FTE	DOLLAR	FTE	DOLLAR	FTE	DOLLAR	FTE
CIRCUIT PERSONNEL								
CORE								
LEGISLATOR ASSISTANT (RNG 12)	100	0.00	0	0.00	0	0.00	0	0.00
CIRCUIT JUDGE	20,186,723	139.63	20,638,706	141.00	20,638,706	142.00	20,772,422	143.00
PROBATE COMMISSIONER	499,870	4.00	574,724	4.00	569,745	4.00	569,745	4.00
ASSOCIATE CIRCUIT JUDGE	25,824,481	194.15	27,010,711	204.00	27,010,632	202.00	26,876,916	201.00
DEPUTY PROBATE COMMISSIONER	353,704	3.01	404,655	3.00	401,148	3.00	401,148	3.00
COURT REPORTER	7,923,701	139.33	8,119,339	141.00	8,119,276	142.00	8,119,276	142.00
JUVENILE OFFICER	467,846	1.53	481,044	10.00	481,000	10.00	481,000	10.00
FAMILY COURT COMMISSIONER	1,995,698	17.00	2,293,045	17.00	2,273,172	17.00	2,273,172	17.00
DRUG COURT COMMISSIONER	918,346	7.73	1,214,139	9.00	1,204,787	9.00	1,204,787	9.00
FAMILY COURT ADMINISTRATOR	88,997	0.99	168,864	2.00	168,864	3.00	168,864	3.00
MARSHAL	136,587	2.62	157,390	3.00	209,275	4.00	209,275	4.00
CIRCUIT CLERK	6,867,258	112.51	6,878,316	116.00	6,878,423	116.00	6,878,423	116.00
PROGRAM MANAGER	8,258	0.13	358	0.00	0	0.00	0	0.00
SUPPORT SPECIALIST III	18,233	0.38	547	0.00	0	0.00	0	0.00
SUPPORT SPECIALIST I	4,481	0.13	0	0.00	0	0.00	0	0.00
SUPPORT TECHNICIAN II	8,657	0.25	356	0.00	0	0.00	0	0.00
HR MGMT ANALYST I	33,305	0.84	0	0.00	40,380	1.00	40,380	1.00
COURT SERVICES PROGRAM MANAGEF	61,918	0.88	66,359	1.00	71,208	1.00	71,208	1.00
TRANSCRIPTION TECHNICIAN	61,450	1.75	66,053	2.00	71,148	2.00	71,148	2.00
ACCOUNTANT II	18,148	0.39	0	0.00	48,156	1.00	48,156	1.00
ACCOUNTANT III	105,313	2.10	101,579	2.00	103,188	2.00	103,188	2.00
SENIOR JUDGE	201,391	0.02	129,515	5.00	167,305	5.00	167,305	5.00
TEMPORARY REP	267,707	8.74	360,668	9.00	360,668	9.00	360,668	9.00
TEMPORARY HELP	1,035,422	47.93	473,127	15.00	473,127	14.00	473,127	14.00
COURT ADMINISTRATOR	100,674	2.00	101,205	2.00	101,205	2.00	101,205	2.00
TREATMENT COURT ADMINSTR II	819,546	17.58	856,867	18.00	856,867	18.00	856,867	18.00
UNIT MANAGER I	649,774	15.49	751,552	17.00	671,168	16.00	671,168	16.00
UNIT MANAGER II	666,160	13.40	666,680	13.00	666,680	13.00	666,680	13.00
UNIT MANAGER III	143,219	2.52	224,337	4.00	170,499	3.00	170,499	3.00
COURT PROGRAM SPECIALIST I	209,207	6.60	233,644	7.00	230,649	7.00	230,649	7.00
COURT PROGRAM SPECIALIST II	263,777	7.93	267,092	8.00	299,368	9.00	299,368	9.00
COURT PROGRAM SPECIALIST III	77,860	2.00	35,567	1.00	77,860	2.00	77,860	2.00

1/20/16 18:13

Page 62 of 94 im_didetail

JUDICIARY REPORT 10 FY2017 GOVERNOR RECOMMENDATION

DECISION ITEM DETAIL

Budget Unit Decision Item	FY 2015 ACTUAL	FY 2015 ACTUAL	FY 2016 BUDGET	FY 2016 BUDGET	FY 2017 DEPT REQ	FY 2017 DEPT REQ	FY 2017 GOV REC	FY 2017 GOV REC
Budget Object Class	DOLLAR	FTE	DOLLAR	FTE	DOLLAR	FTE	DOLLAR	FTE
CIRCUIT PERSONNEL								
CORE								
COURT PROGRAM SPECIALIST IV	89,933	2.00	137,445	3.00	92,005	2.00	92,005	2.00
PERSONNEL ASSISTANT	19,443	0.71	0	0.00	0	0.00	0	0.00
TRAINING COORDINATOR	28,943	0.71	0	0.00	0	0.00	0	0.00
COMPUTER INFO TECH SUPV II	56,215	1.00	56,511	1.00	56,511	1.00	56,511	1.00
COMPUTER INFO TECH SUPV I	96,758	2.00	97,266	2.00	97,266	2.00	97,266	2.00
COMPUTER INFO TECH SPEC I	47,896	1.00	48,148	1.00	48,148	1.00	48,148	1.00
COMPUTER INFO TECH III	93,837	2.00	94,334	2.00	94,334	2.00	94,334	2.00
COMPUTER INFO TECH II	123,433	2.99	124,387	3.00	124,387	3.00	124,387	3.00
COMPUTER INFO TECH I	35,380	1.00	73,112	2.00	73,112	2.00	73,112	2.00
COMPUTER INFO TECH TRNE	33,562	1.00	0	0.00	0	0.00	0	0.00
COMPUTER OPERATOR	61,073	2.00	61,393	2.00	61,393	2.00	61,393	2.00
LEGAL COUNSEL	328,411	6.00	331,015	6.00	331,015	6.00	331,015	6.00
COURT CLERK I	177,735	7.64	0	0.00	0	0.00	0	0.00
COURT CLERK II	24,425,368	947.62	25,854,926	1,010.50	25,873,637	1,000.00	25,873,637	1,000.00
COURT CLERK III	11,949,965	409.38	12,910,328	437.00	12,814,947	439.00	12,814,947	439.00
COURT CLERK IV	3,572,671	110.97	3,489,545	107.00	3,557,539	110.50	3,557,539	110.50
COURT CLERK V	2,288,898	63.86	2,468,206	68.00	2,437,286	68.00	2,437,286	68.00
ACCOUNTING MANAGER	118,541	2.00	119,168	2.00	119,168	2.00	119,168	2.00
ACCOUNTING SPECIALIST	44,064	1.00	44,295	1.00	44,295	1.00	44,295	1.00
ACCOUNTING SUPERVISOR II	29,480	0.71	0	0.00	0	0.00	0	0.00
ASSISTANT ACCOUNTING MANAGER	77,434	2.00	77,421	2.00	77,421	2.00	77,421	2.00
SECRETARY II	108,189	3.90	111,488	4.00	111,488	4.00	111,488	4.00
SECRETARY III	179,918	5.96	192,211	6.00	181,126	6.00	181,126	6.00
SECRETARY TO PRESIDING JUDGE	1,498,589	43.50	1,572,013	45.00	1,550,265	45.00	1,550,265	45.00
CLERK TYPIST II	0	0.00	294	0.00	0	0.00	0	0.00
JUVENILE OFFICER I	927,885	28.21	398,217	12.20	401,283	12.20	401,283	12.20
JUVENILE OFFICER II	5,045,127	135.41	6,044,753	161.00	5,924,047	159.00	5,924,047	159.00
JUVENILE OFFICER III	1,442,893	34.09	1,186,521	28.00	1,691,950	40.00	1,691,950	40.00
JUVENILE OFFICER IV	1,379,635	29.33	1,425,240	30.00	1,411,151	30.00	1,411,151	30.00
JUVENILE OFFICER V	639,438	12.19	641,135	12.00	629,472	12.00	629,472	12.00
JUVENILE OFFICER VI	123,447	2.00	124,100	2.00	124,100	2.00	124,100	2.00
LEGAL COUNSEL	314,554	5.84	326,816	6.00	326,816	6.00	326,816	6.00

1/20/16 18:13

Page 63 of 94 im_didetail

JUDICIARY REPORT 10 FY2017 GOVERNOR RECOMMENDATION

DECISION ITEM DETAIL

Budget Unit	FY 2015	FY 2015	FY 2016	FY 2016	FY 2017	FY 2017	FY 2017	FY 2017
Decision Item	ACTUAL	ACTUAL	BUDGET	BUDGET	DEPT REQ	DEPT REQ	GOV REC	GOV REC
Budget Object Class	DOLLAR	FTE	DOLLAR	FTE	DOLLAR	FTE	DOLLAR	FTE
CIRCUIT PERSONNEL								
CORE								
SECRETARY I	948,597	37.19	1,158,132	45.00	1,122,263	44.00	1,122,263	44.00
SECRETARY II	809,710	28.34	898,745	31.00	885,710	31.00	885,710	31.00
COURT PROGRAM SPECIALIST I	31,180	1.07	30,417	1.00	30,417	1.00	30,417	1.00
COURT PROGRAM SPECIALIST II	95,649	3.00	96,159	3.00	96,159	3.00	96,159	3.00
FOOD SERVICE WORKER I	69,450	2.90	84,471	3.00	71,845	3.00	71,845	3.00
FOOD SERVICE WORKER II	154,038	6.02	154,493	6.00	153,527	6.00	153,527	6.00
DETENTION AIDE I	1,743,251	69.02	1,763,114	69.50	1,755,375	69.50	1,755,375	69.50
DETENTION AIDE II	1,147,735	41.67	1,281,001	46.50	1,253,227	45.50	1,253,227	45.50
DETENTION JUVENILE OFFICER I	498,094	15.18	99,542	3.00	99,542	3.00	99,542	3.00
DETENTION JUVENILE OFFICER II	48,409	1.34	368,891	10.00	397,387	11.00	397,387	11.00
DETENTION JUVENILE OFFICERIII	40,951	1.00	36,890	1.00	36,890	1.00	36,890	1.00
DETENTION JUVENILE OFFICER IV	180,749	4.10	223,242	5.00	223,242	5.00	223,242	5.00
MAINTENANCE WORKER	119,026	4.00	119,645	4.00	119,645	4.00	119,645	4.00
JUV/FAMILY COURT SUPPORT WKR	73,386	2.00	111,201	2.50	111,201	2.50	111,201	2.50
JUVENILE/FAMILY COURT AIDE	54,830	2.00	79,861	2.50	79,861	2.50	79,861	2.50
TOTAL - PS	131,391,581	2,840.41	136,792,531	2,942.70	137,054,957	2,948.70	137,054,957	2,948.70
TRAVEL, IN-STATE	517,101	0.00	662,818	0.00	662,818	0.00	662,818	0.00
TRAVEL, OUT-OF-STATE	11,016	0.00	1,836	0.00	1,836	0.00	1,836	0.00
SUPPLIES	5,993	0.00	66,560	0.00	66,560	0.00	66,560	0.00
PROFESSIONAL DEVELOPMENT	187,457	0.00	10,509	0.00	10,509	0.00	10,509	0.00
COMMUNICATION SERV & SUPP	63,497	0.00	92,100	0.00	92,100	0.00	92,100	0.00
PROFESSIONAL SERVICES	1,906,004	0.00	2,460,291	0.00	2,460,291	0.00	2,460,291	0.00
HOUSEKEEPING & JANITORIAL SERV	0	0.00	100	0.00	100	0.00	100	0.00
M&R SERVICES	950,456	0.00	9,623	0.00	9,623	0.00	9,623	0.00
COMPUTER EQUIPMENT	898,445	0.00	9,321	0.00	6,425	0.00	6,425	0.00
OFFICE EQUIPMENT	0	0.00	4,000	0.00	4,000	0.00	4,000	0.00
PROPERTY & IMPROVEMENTS	0	0.00	418	0.00	418	0.00	418	0.00
BUILDING LEASE PAYMENTS	56,303	0.00	60,000	0.00	59,500	0.00	59,500	0.00
EQUIPMENT RENTALS & LEASES	440	0.00	85	0.00	585	0.00	585	0.00
MISCELLANEOUS EXPENSES	18,352	0.00	10,444	0.00	10,444	0.00	10,444	0.00
REBILLABLE EXPENSES	19,762	0.00	8,322	0.00	8,322	0.00	8,322	0.00
TOTAL - EE	4,634,826	0.00	3,396,427	0.00	3,393,531	0.00	3,393,531	0.00

1/20/16 18:13

Page 64 of 94

JUDICIARY REPORT 10 FY2017 GOVERNOR RECOMMENDATION DECISION ITEM DETAIL									
Budget Unit	FY 2015	FY 2015	FY 2016	FY 2016	FY 2017	FY 2017	FY 2017	FY 2017	
Decision Item	ACTUAL	ACTUAL	BUDGET	BUDGET	DEPT REQ	DEPT REQ	GOV REC	GOV REC	
Budget Object Class	DOLLAR	FTE	DOLLAR	FTE	DOLLAR	FTE	DOLLAR	FTE	
CIRCUIT PERSONNEL									
CORE									
PROGRAM DISTRIBUTIONS	9,119,498	0.00	8,633,839	0.00	8,633,839	0.00	8,633,839	0.00	
REFUNDS	1,701,587	0.00	2,005,000	0.00	2,005,000	0.00	2,005,000	0.00	
TOTAL - PD	10,821,085	0.00	10,638,839	0.00	10,638,839	0.00	10,638,839	0.00	
GRAND TOTAL	\$146,847,492	2,840.41	\$150,827,797	2,942.70	\$151,087,327	2,948.70	\$151,087,327	2,948.70	
GENERAL REVENUE	\$143,339,095	2,797.80	\$145,874,376	2,886.20	\$146,133,906	2,892.20	\$146,133,906	2,892.20	
FEDERAL FUNDS	\$1,116,493	36.93	\$1,985,944	49.00	\$1,985,944	49.00	\$1,985,944	49.00	
OTHER FUNDS	\$2,391,904	5.68	\$2,967,477	7.50	\$2,967,477	7.50	\$2,967,477	7.50	

JUDICIARY REPORT 10 FY2017 GOVERNOR RECOMMENDATION DECISION ITEM DETAIL								
Budget Unit	FY 2015	FY 2015	FY 2016	FY 2016	FY 2017	FY 2017	FY 2017	FY 2017
Decision Item	ACTUAL	ACTUAL	BUDGET	BUDGET	DEPT REQ	DEPT REQ	GOV REC	GOV REC
Budget Object Class	DOLLAR	FTE	DOLLAR	FTE	DOLLAR	FTE	DOLLAR	FTE
13TH CIRCUIT SEC ASSISTANCE								
CORE								
MARSHAL	0	0.00	51,885	1.00	0	0.00	0	0.00
TOTAL - PS	0	0.00	51,885	1.00	0	0.00	0	0.00
GRAND TOTAL	\$0	0.00	\$51,885	1.00	\$0	0.00	\$0	0.00
GENERAL REVENUE	\$0	0.00	\$51,885	1.00	\$0	0.00		0.00
FEDERAL FUNDS	\$0	0.00	\$0	0.00	\$0	0.00		0.00
OTHER FUNDS	\$0	0.00	\$0	0.00	\$0	0.00		0.00

JUDICIARY REPORT 10 FY2017 GOVERNOR RECOMMENDATION DECISION ITEM DETAIL FY 2017 **Budget Unit** FY 2015 FY 2015 FY 2016 FY 2017 FY 2017 FY 2017 FY 2016 **Decision Item ACTUAL ACTUAL BUDGET BUDGET DEPT REQ DEPT REQ GOV REC GOV REC Budget Object Class DOLLAR** FTE **DOLLAR** FTE **DOLLAR** FTE DOLLAR FTE **JAPSER CO JUV DETENTION CENTER** CORE PROGRAM DISTRIBUTIONS 0 0.00 100,000 0.00 0 0.00 0 0.00 TOTAL - PD 0 0.00 100,000 0.00 0 0.00 0 0.00 **GRAND TOTAL** \$0 0.00 \$100,000 0.00 \$0 0.00 \$0 0.00 **GENERAL REVENUE** \$0 0.00 \$100,000 0.00 \$0 0.00 0.00 FEDERAL FUNDS \$0 0.00 \$0 0.00 \$0 0.00 0.00 OTHER FUNDS \$0 0.00 \$0 0.00 \$0 0.00 0.00

Judiciary					Budget Unit	15001C			
Circuit Courts					•				
New Circuit Ju	ıdge - 38th Circuit	(#1100014)			House Bill	12.320			
1. AMOUNT O	F REQUEST								
	FY	2017 Budget	Request			FY 201	7 Governor's	Recommend	ation
	GR	Federal	Other	Total		GR	Federal	Other	Total
PS	72,163	0	0	72,163	PS	72,163	0	0	72,163
EE	2,896	0	0	2,896	EE	2,896	0	0	2,896
PSD	0	0	0	0	PSD	0	0	0	0
Total	75,059	0	0	75,059	Total	75,059	0	0	75,059
FTE	1.00	0.00	0.00	1.00	FTE	1.00	0.00	0.00	1.00
Est. Fringe	33,156	0	0	33,156	Est. Fringe	33,156	0	0	33,156
Note: Fringes l	budgeted in House B	ill 5 except for	certain fringe	S	Note: Fringes	budgeted in F	House Bill 5 ex	cept for certa	in fringes
budgeted direct	tly to MoDOT, Highw	ay Patrol, and	Conservation	١.	budgeted dired	ctly to MoDOT	, Highway Pat	trol, and Cons	ervation.
Other Funds:					Other Funds:				
2. THIS REQUI	EST CAN BE CATE	GORIZED AS:	1						
X	New Legislation			Ne	ew Program	_	Fund Switch		
	Federal Mandate			Pr	ogram Expansion	_		Cost to Continu	ue
	GR Pick-Up		_	S	ace Request	_	E	quipment Re	placement
	Pay Plan		_	O	her:	_	_		

Section 478.740 RSMo, authorizes a new circuit judge in the 38th Circuit (Christian and Taney counties) starting January 1, 2017. This request is to provide funding

for the circuit judge and court reporter.

Judiciary	Budget Unit 15001C	
Circuit Courts	· · · · · · · · · · · · · · · · · · ·	
New Circuit Judge - 38th Circuit (#1100014)	House Bill 12.320	

4. DESCRIBE THE DETAILED ASSUMPTIONS USED TO DERIVE THE SPECIFIC REQUESTED AMOUNT. (How did you determine that the requested number of FTE were appropriate? From what source or standard did you derive the requested levels of funding? Were alternatives such as outsourcing or automation considered? If based on new legislation, does request tie to TAFP fiscal note? If not, explain why. Detail which portions of the request are one-times and how those amounts were calculated.)

The salary of the circuit judge, and court reporters are statutory and a state obligation. Space, equipment and operating expenses are a county responsibility under the statutes, which predate the Hancock amendment.

For the new judgeship, the state costs are as follows:

	FTE	Funding Needed
38th Judicial Circuit		3
Circuit Judge	1.00	\$ 148,701
Associate Čircuit Judge	(1.00)	\$ (133,716)
Court Reporter	`1.00´	\$ `57,178´
Computer Equipment	0.00	\$ 2.896
	1.00	\$ 75,059

	Dept Req	Dept Req	Dept Req	Dept Req	Dept Req	Dept Req	Dept Req	Dept Req	Dept Req
	GR	GR	FED	FED	OTHER	OTHER	TOTAL	TOTAL	One-Time
Budget Object Class/Job Class	DOLLARS	FTE	DOLLARS	FTE	DOLLARS	FTE	DOLLARS	FTE	DOLLARS
Circuit Judge	148,701	1.0					148,701	1.0	
Associate Circuit Judge	(133,716)	(1.0)					(133716)	(1)	
Court Reporter	57,178	1.0					57,178	1.0	
Total PS	72,163	1.0	0	0.0	0	0.0	72,163	1.0	(
Computer Equipment	2,896						2,896		2,172
Total EE	2,896	•	0		0	•	2,896	•	2,172
							0		
Total PSD	0	,	0		0	,	0	·	(
Grand Total	75,059	1.0	0	0.0	0	0.0	75,059	1.0	2,172

Judiciary				Budget Unit	15001C				
Circuit Courts									
New Circuit Judge - 38th Circuit (#1100014)				House Bill	12.320				
	Gov Rec	Gov Rec	Gov Rec	Gov Rec	Gov Rec	Gov Rec	Gov Rec	Gov Rec	Gov Rec
	GR	GR	FED	FED	OTHER	OTHER	TOTAL	TOTAL	One-Time
Budget Object Class/Job Class	DOLLARS	FTE	DOLLARS	FTE	DOLLARS	FTE	DOLLARS	FTE	DOLLARS
							0	0.0	
Circuit Judge	14,985	0.0					14,985	0.0	
Court Reporter	57,178	1.0					57,178	1.0	
Total PS	72,163	1.0	0	0.0	0	0.0	72,163	1.0	0
							0		
Computers	2,896						2,896		2,172
Total EE	2,896		0		0		2,896		2,172
 Program Distributions							0		
Total PSD	0	,	0		0	,	0	•	0
Transfers									
Total TRF	0	,	0		0	,	0		0
Grand Total	75,059	1.0	0	0.0	0	0.0	75,059	1.0	2,172

Judiciary		Budget Unit	t 15001C	
Circuit Cou	rts			_
New Circuit	: Judge - 38th Circuit (#1100014)	House Bill	12.320	_
6. PERFOR	MANCE MEASURES (If new decision item has an associated core, so	eparately ident	ify projected	d performance with & without additional funding.)
6a.	Provide an effectiveness measure.		6b.	Provide an efficiency measure.
	N/A			N/A
6c.	Provide the number of clients/individuals served, if applic	able.	6d.	Provide a customer satisfaction measure, if available.
	N/A			N/A
7. STRATE	GIES TO ACHIEVE THE PERFORMANCE MEASUREMENT TARGETS:			
N/A				

\$0

0.00

JUDICIARY REPORT 10 FY2017 GOVERNOR RECOMMENDATION DECISION ITEM DETAIL Budget Unit FY 2015 FY 2015 FY 2016 FY 2017 FY 2017 FY 2017 FY 2016 FY 2017 **ACTUAL ACTUAL BUDGET BUDGET GOV REC GOV REC Decision Item DEPT REQ DEPT REQ Budget Object Class DOLLAR** FTE **DOLLAR** FTE **DOLLAR** FTE DOLLAR FTE **CIRCUIT PERSONNEL** Circuit Judge 38th Circuit - 1100014 CIRCUIT JUDGE 0 0.00 0 0.00 148,701 1.00 14,985 0.00 ASSOCIATE CIRCUIT JUDGE 0 0.00 0 0.00 (133,716)(1.00)0 0.00 COURT REPORTER 0 0.00 0 0.00 57,178 1.00 57,178 1.00 TOTAL - PS 0 0 72,163 1.00 72,163 1.00 0.00 0.00 COMPUTER EQUIPMENT 0 0 0.00 0.00 0.00 2,896 2,896 0.00 TOTAL - EE 0 0.00 0 0.00 2,896 0.00 2,896 0.00 **GRAND TOTAL** \$0 0.00 \$0 0.00 \$75,059 1.00 \$75,059 1.00 **GENERAL REVENUE** \$0 \$0 0.00 0.00 \$75,059 1.00 \$75,059 1.00 FEDERAL FUNDS \$0 \$0 0.00 0.00 0.00 \$0 \$0 0.00

\$0

0.00

\$0

0.00

OTHER FUNDS

\$0

0.00

Judiciary					Budget Unit	t 15001C					
Circuit Courts											
Access to Justi	ce Interpreter Serv	ices (#11000	15)		House Bill	12.320					
1. AMOUNT OF	REQUEST										
	FY:	2017 Budget	Request			FY 201	7 Governor's	Recommend	lation		
	GR	Federal	Other	Total		GR	Federal	Other	Total		
PS	0	0	0	0	PS	0	0	0	0		
EE	567,684	0	0	567,684	EE	0	0	0	0		
PSD	0	0	0	0	PSD	0	0	0	0		
Total	567,684	0	0	567,684	Total	0	0	0	0		
FTE	0.00	0.00	0.00	0.00	FTE	0.00	0.00	0.00	0.00		
Est. Fringe	0	0	0	0	Est. Fringe	0	0	0	0		
Note: Fringes b	udgeted in House Bi	II 5 except for	certain fringe	S	Note: Fringe	Note: Fringes budgeted in House Bill 5 except for certain fringes					
budgeted directl	y to MoDOT, Highwa	ay Patrol, and	Conservation		budgeted dir	budgeted directly to MoDOT, Highway Patrol, and Conservation.					
Other Funds:					Other Funds	::					
2. THIS REQUE	ST CAN BE CATE	ORIZED AS:									
	New Legislation				New Program	_	F	Fund Switch			
X	Federal Mandate		_		Program Expansion	_	X	Cost to Contin	ue		
	GR Pick-Up				Space Request		E	Equipment Replacement			
	Pay Plan		_		Other:						
	FUNDING NEEDE				R ITEMS CHECKED IN #	2. INCLUDE T	HE FEDERAL	OR STATE S	STATUTORY	/ OR	

Providing judicial services for those that are hearing impaired or have lingual challenges is required by state and federal law. Per §476.760(5) and §476.806(2), RSMo, the courts shall appoint a state-paid interpreter in criminal proceedings. In addition, state law requires courts to appoint a qualified foreign language interpreter in all legal proceedings in which a non-English speaking person is a party or a witness (§476.803.1, RSMo). Federal Executive Order 13166 and the U.S. Department of Justice policy guidelines states that courts provide interpreting and translating services to all non-English speaking individuals who use the court system in order to have meaningful access to the courts. Furthermore, failure to provide such services is a violation of Title VI of the Civil Rights Act of 1964, which prohibits discrimination based upon national origin.

According to 2014 census data, 6.1 percent of the Missouri population speaks a language other than English at home. Qualified foreign language interpreters are essential to a functional and fair justice system. An insufficient number of foreign language interpreters and funding could result in language barriers and a lack of awareness of one's rights in, for example, domestic and child abuse cases, which could lead to a victim not pursuing needed protection or being placed in danger.

Judiciary	Budget Un	t 15001C	
Circuit Courts			
Access to Justice Interpreter Services (#1100015)	House Bill	12.320	
		<u> </u>	

4. DESCRIBE THE DETAILED ASSUMPTIONS USED TO DERIVE THE SPECIFIC REQUESTED AMOUNT. (How did you determine that the requested number of FTE were appropriate? From what source or standard did you derive the requested levels of funding? Were alternatives such as outsourcing or automation considered? If based on new legislation, does request tie to TAFP fiscal note? If not, explain why. Detail which portions of the request are one-times and how those amounts were calculated.)

In 2014, 372,536 civil, juvenile and probate cases were filed. Missouri's total population is 6,063,589. Approximately 6.1 percent of the total population filed civil, juvenile and probate cases. The percentage of the Missouri population that speaks little or no English is 6.1 percent. With those assumptions (6,063,589 x 6.1% x 6.1% / 6,063,589), it is anticipated that 0.4 percent of the cases filed would have an individual who speaks little or no English, who would need an interpreter to participate in the court proceeding. The average hourly rate of interpreters is \$70.00/hour, and it is estimated that each case would require an average of 2.5 hours of interpreter services. Currently, other expenses (mileage, hotel, meals) for interpreters in criminal cases are approximately 10 percent of what is spent on interpreter services.

<u>Case Type</u>	# of <u>Cases Filed</u>	# of Cases Interpreter Services <u>Are Needed</u>	Interpreter Services		preters' Cost Other		<u>Tc</u>	otal Cost
Criminal	364,685	1459	\$	255,325	\$	25,533	\$	280,858
Circuit Civil	29,050	116	\$	20,300	\$	2,030	\$	22,330
Associate Civil/Small Claims	188,107	752	\$	131,600	\$	13,160	\$	144,760
Domestic Relations	101,398	406	\$	71,050	\$	7,105	\$	78,155
Juvenile Cases	16,762	67	\$	11,725	\$	1,173	\$	12,898
Probate	37,219	149	\$	26,075	\$	2,608	\$	28,683
Total Civil/Juvenile	737,221	2,949	\$	516,075	\$	51,609	\$	567,684

Judiciary Circuit Courts Budget Unit 15001C

Circuit Courts			_						
Access to Justice Interpreter Services (#1100015)			<u>-</u>	House Bill	12.320				
5. BREAK DOWN THE REQUEST BY BUDGE								Don't Don	David Davi
	Dept Req	Dept Req	Dept Req	Dept Req	Dept Req	Dept Req	Dept Req	Dept Req	Dept Req
	GR	GR	FED	FED	OTHER	OTHER	TOTAL	TOTAL	One-Time
Budget Object Class/Job Class	DOLLARS	FTE	DOLLARS	FTE	DOLLARS	FTE	DOLLARS	FTE	DOLLARS
							0	0.0	
							0	0.0	
Total PS	0	0.0	0	0.0	0	0.0	0	0.0	0
Professional Services	567,684						567,684		
							0		
Total EE	567,684		0		0		567,684		0
Program Distributions							0		
Total PSD	0		0		0		0	,	0
Grand Total	567,684	0.0	0	0.0	0	0.0	567,684	0.0	0
	Gov Rec	Gov Rec	Gov Rec	Gov Rec	Gov Rec	Gov Rec	Gov Rec	Gov Rec	Gov Rec
	GR	GR	FED	FED	OTHER	OTHER	TOTAL	TOTAL	One-Time
Budget Object Class/Job Class	DOLLARS	FTE	DOLLARS	FTE	DOLLARS	FTE	DOLLARS	FTE	DOLLARS
							0	0.0	
							0	0.0	
Total PS	0	0.0	0	0.0	0	0.0	0	0.0	0
Professional Services									
							0		
Total EE						•	0		0
Program Distributions							0		
Total PSD									0
	· ·		J		· ·		J		· ·
Grand Total	0	0.0	0	0.0	0	0.0	0	0.0	0
				0.0		3.0		3.0	

Circuit Courts Access to Justice Interpreter Services (#1100015) 6. PERFORMANCE MEASURES (If new decision item has an associated core, separately identify projected performance with & without addit for the following of the first of the f	
6a. Provide an effectiveness measure. N/A Average Cost for Interpreters Fiscal Year Avg. Cost 2017 Target \$70 / Hr	
N/A Average Cost for Interpreters Fiscal Year Avg. Cost 2017 Target \$70 / Hr	ional funding.)
6c. Provide the number of clients/individuals served, if applicable. 6d. Provide a customer satisfacti	e.
Limited English Proficient (LEP) Individuals Served N/A	on measure, if
<u>Fiscal Year</u> <u>Number</u>	
2017 Target 2,949	
7. STRATEGIES TO ACHIEVE THE PERFORMANCE MEASUREMENT TARGETS:	
N/A	



U. S. Department of Justice

Civil Rights Division

Assistant Attorney General

Washington, D.C. 20530

August 16, 2010

Dear Chief Justice/State Court Administrator:

In the past decade, increasing numbers of state court systems have sought to improve their capacity to handle cases and other matters involving parties or witnesses who are limited English proficient (LEP). In some instances the progress has been laudable and reflects increased recognition that language access costs must be treated as essential to sound court management. However, the Department of Justice (DOJ) continues to encounter state court language access policies or practices that are inconsistent with federal civil rights requirements. Through this letter, DOJ intends to provide greater clarity regarding the requirement that courts receiving federal financial assistance provide meaningful access for LEP individuals.

Dispensing justice fairly, efficiently, and accurately is a cornerstone of the judiciary. Policies and practices that deny LEP persons meaningful access to the courts undermine that cornerstone. They may also place state courts in violation of long-standing civil rights requirements. Title VI of the Civil Rights Act of 1964, as amended, 42 U.S.C. § 2000d et seq. (Title VI), and the Omnibus Crime Control and Safe Streets Act of 1968, as amended, 42 U.S.C. § 3789d(c) (Safe Streets Act), both prohibit national origin discrimination by recipients of federal financial assistance. Title VI and Safe Streets Act regulations further prohibit recipients from administering programs in a manner that has the effect of subjecting individuals to discrimination based on their national origin. See 28 C.F.R. §§ 42.104(b)(2), 42.203(e).

The Supreme Court has held that failing to take reasonable steps to ensure meaningful access for LEP persons is a form of national origin discrimination prohibited by Title VI regulations. See Lau v. Nichols, 414 U.S. 563 (1974). Executive Order 13166, which was issued in 2000, further emphasized the point by directing federal agencies to publish LEP guidance for their financial assistance recipients, consistent with initial general guidance from DOJ. See 65 Fed. Reg. 50,121 (Aug. 16, 2000). In 2002, DOJ issued final Guidance to Federal Financial Assistance Recipients Regarding Title VI Prohibition Against National Origin Discrimination Affecting Limited English Proficient Persons. 67 Fed. Reg. 41,455 (June 18, 2002) (DOJ Guidance). The DOJ Guidance and subsequent technical assistance letters from the Civil Rights Division explained that court systems receiving federal financial assistance, either directly or indirectly, must provide meaningful access to LEP persons in order to comply with Title VI, the Safe Streets Act, and their implementing regulations. The federal requirement to provide language assistance to LEP individuals applies notwithstanding conflicting state or local laws or court rules.

Despite efforts to bring courts into compliance, some state court system policies and practices significantly and unreasonably impede, hinder, or restrict participation in court proceedings and access to court operations based upon a person's English language ability. Examples of particular concern include the following:

1. <u>Limiting the types of proceedings for which qualified interpreter services are provided by the court.</u> Some courts only provide competent interpreter assistance in limited categories of cases, such as in criminal, termination of parental rights, or domestic violence proceedings. DOJ, however, views access to *all* court proceedings as critical. The DOJ Guidance refers to the importance of meaningful access to courts and courtrooms, without distinguishing among civil, criminal, or administrative matters. *See* DOJ Guidance, 67 Fed. Reg. at 41,462. It states that "every effort should be taken to ensure competent interpretation for LEP individuals during *all* hearings, trials, and motions," *id.* at 41,471 (emphasis added), including administrative court proceedings. *Id.* at 41,459, n.5.

Courts should also provide language assistance to non-party LEP individuals whose presence or participation in a court matter is necessary or appropriate, including parents and guardians of minor victims of crime or of juveniles and family members involved in delinquency proceedings. Proceedings handled by officials such as magistrates, masters, commissioners, hearing officers, arbitrators, mediators, and other decision-makers should also include professional interpreter coverage. DOJ expects that meaningful access will be provided to LEP persons in all court and court-annexed proceedings, whether civil, criminal, or administrative including those presided over by non-judges.

2. Charging interpreter costs to one or more parties. Many courts that ostensibly provide qualified interpreters for covered court proceedings require or authorize one or more of the persons involved in the case to be charged with the cost of the interpreter. Although the rules or practices vary, and may exempt indigent parties, their common impact is either to subject some individuals to a surcharge based upon a party's or witness' English language proficiency, or to discourage parties from requesting or using a competent interpreter. Title VI and its regulations prohibit practices that have the effect of charging parties, impairing their participation in proceedings, or limiting presentation of witnesses based upon national origin. As such, the DOJ Guidance makes clear that court proceedings are among the most important activities conducted by recipients of federal funds, and emphasizes the need to provide interpretation free of cost. Courts that charge interpreter costs to the parties may be arranging for an interpreter's presence, but they are not "providing" the interpreter. DOJ expects that, when meaningful access requires interpretation, courts will provide interpreters at no cost to the persons involved.

- 3. Restricting language services to courtrooms. Some states provide language assistance only for courtroom proceedings, but the meaningful access requirement extends to court functions that are conducted outside the courtroom as well. Examples of such court-managed offices, operations, and programs can include information counters; intake or filing offices; cashiers; records rooms; sheriff's offices; probation and parole offices; alternative dispute resolution programs; pro se clinics; criminal diversion programs; anger management classes; detention facilities; and other similar offices, operations, and programs. Access to these points of public contact is essential to the fair administration of justice, especially for unrepresented LEP persons. DOJ expects courts to provide meaningful access for LEP persons to such court operated or managed points of public contact in the judicial process, whether the contact at issue occurs inside or outside the courtroom.
- 4. Failing to ensure effective communication with court-appointed or supervised personnel. Some recipient court systems have failed to ensure that LEP persons are able to communicate effectively with a variety of individuals involved in a case under a court appointment or order. Criminal defense counsel, child advocates or guardians ad litem, court psychologists, probation officers, doctors, trustees, and other such individuals who are employed, paid, or supervised by the courts, and who are required to communicate with LEP parties or other individuals as part of their case-related functions, must possess demonstrated bilingual skills or have support from professional interpreters. In order for a court to provide meaningful access to LEP persons, it must ensure language access in all such operations and encounters with professionals.

DOJ continues to interpret Title VI and the Title VI regulations to prohibit, in most circumstances, the practices described above. Nevertheless, DOJ has observed that some court systems continue to operate in apparent violation of federal law. Most court systems have long accepted their legal duty under the Americans with Disabilities Act (ADA) to provide auxiliary aids and services to persons with disabilities, and would not consciously engage in the practices highlighted in this letter in providing an accommodation to a person with a disability. While ADA and Title VI requirements are not the same, existing ADA plans and policy for sign language interpreting may provide an effective template for managing interpreting and translating needs for some state courts.

Language services expenses should be treated as a basic and essential operating expense, not as an ancillary cost. Court systems have many operating expenses – judges and staff, buildings, utilities, security, filing, data and records systems, insurance, research, and printing costs, to name a few. Court systems in every part of the country serve populations of LEP individuals and most jurisdictions, if not all, have encountered substantial increases in the number of LEP parties and witnesses and the diversity of languages they speak. Budgeting adequate funds to ensure language access is fundamental to the business of the courts.

We recognize that most state and local courts are struggling with unusual budgetary constraints that have slowed the pace of progress in this area. The DOJ Guidance acknowledges that recipients can consider the costs of the services and the resources available to the court as part of the determination of what language assistance is reasonably required in order to provide meaningful LEP access. See id. at 41,460. Fiscal pressures, however, do not provide an exemption from civil rights requirements. In considering a system's compliance with language access standards in light of limited resources, DOJ will consider all of the facts and circumstances of a particular court system. Factors to review may include, but are not limited to, the following:

- The extent to which current language access deficiencies reflect the impact of the fiscal crisis as demonstrated by previous success in providing meaningful access;
- The extent to which other essential court operations are being restricted or defunded;
- The extent to which the court system has secured additional revenues from fees, fines, grants, or other sources, and has increased efficiency through collaboration, technology, or other means;
- Whether the court system has adopted an implementation plan to move promptly towards full compliance; and
- The nature and significance of the adverse impact on LEP persons affected by the existing language access deficiencies.

DOJ acknowledges that it takes time to create systems that ensure competent interpretation in all court proceedings and to build a qualified interpreter corps. Yet nearly a decade has passed since the issuance of Executive Order 13166 and publication of initial general guidance clarifying language access requirements for recipients. Reasonable efforts by now should have resulted in significant and continuing improvements for all recipients. With this passage of time, the need to show progress in providing all LEP persons with meaningful access has increased. DOJ expects that courts that have done well will continue to make progress toward full compliance in policy and practice. At the same time, we expect that court recipients that are furthest behind will take significant steps in order to move promptly toward compliance.

The DOJ guidance encourages recipients to develop and maintain a periodically-updated written plan on language assistance for LEP persons as an appropriate and cost-effective means of documenting compliance and providing a framework for the provision of timely and reasonable language assistance. Such written plans can provide additional benefits to recipients' managers in the areas of training, administrating, planning, and budgeting. The DOJ Guidance goes on to note that these benefits should lead most recipients to document in a written LEP plan their language assistance services, and how staff and LEP persons can access those services. In court systems, we have found that meaningful access inside the courtroom is most effectively implemented in states that have adopted a court rule, statute, or administrative order providing for universal, free, and qualified court interpreting. In addition, state court systems that have strong leadership and a designated coordinator of language services in the office of the court administrator, and that have identified personnel in charge of ensuring language access in each courthouse, will more likely be able to provide effective and consistent language access for LEP

individuals. Enclosed, for illustrative purposes only, are copies of Administrative Order JB-06-3 of the Supreme Judicial Court of Maine, together with the September 2008 Memorandum of Understanding between that court and DOJ. Also enclosed for your information is a copy of "Chapter 5: Tips and Tools Specific to Courts" from DOJ, Executive Order 13166 Limited English Proficiency Document: Tips and Tools from the Field (2004).

The Office of Justice Programs provides Justice Assistance Grant funds to the states to be used for state and local initiatives, technical assistance, training, personnel, equipment, supplies, contractual support, and criminal justice information systems that will improve or enhance criminal justice programs including prosecution and court programs. Funding language services in the courts is a permissible use of these funds.

DOJ has an abiding interest in securing state and local court system compliance with the language access requirements of Title VI and the Safe Streets Act and will continue to review courts for compliance and to investigate complaints. The Civil Rights Division also welcomes requests for technical assistance from state courts and can provide training for court personnel. Should you have any questions, please contact Mark J. Kappelhoff, Acting Chief, Federal Coordination and Compliance Section (formally known as Coordination and Review Section) at (202) 307-2222.

Sincerely,

Thomas E. Perez

Assistant Attorney General

Enclosures

JUDICIARY REPORT 10 FY2017 GOVERNOR RECOMMENDATION DECISION ITEM DETAIL											
Budget Unit	FY 2015	FY 2015	FY 2016	FY 2016	FY 2017	FY 2017	FY 2017	FY 2017			
Decision Item	ACTUAL	ACTUAL	BUDGET	BUDGET	DEPT REQ	DEPT REQ	GOV REC	GOV REC			
Budget Object Class	DOLLAR	FTE	DOLLAR	FTE	DOLLAR	FTE	DOLLAR	FTE			
CIRCUIT PERSONNEL											
Access to Justice Interpreters - 1100015											
PROFESSIONAL SERVICES	0	0.00	0	0.00	567,684	0.00	0	0.00			
TOTAL - EE	0	0.00	0	0.00	567,684	0.00	0	0.00			
GRAND TOTAL	\$0	0.00	\$0	0.00	\$567,684	0.00	\$0	0.00			
GENERAL REVENUE	\$0	0.00	\$0	0.00	\$567,684	0.00		0.00			
FEDERAL FUNDS	\$0	0.00	\$0	0.00	\$0	0.00		0.00			
OTHER FUNDS	\$0	0.00	\$0	0.00	\$0	0.00		0.00			

RANK: _____7

Judiciary					Budget Unit	15001C			
Circuit Courts	3								
21st Century \	Workforce			(#1100016)	House Bill	12.320			
1. AMOUNT C	OF REQUEST								
	FY	2017 Budget	Request			FY 201	7 Governor's	Recommend	ation
1	GR	Federal	Other	Total		GR	Federal	Other	Total
PS	15,224,889	0	0	15,224,889	PS	0	0	0	0
EE	0	0	0	0	EE	0	0	0	0
PSD	0	0	0	0	PSD	0	0	0	0
TRF	0	0	0	0	TRF	0	0	0	0
Total	15,224,889	0	0	15,224,889	Total	0	0	0	0
FTE	0.00	0.00	0.00	0.00	FTE	0.00	0.00	0.00	0.00
Est. Fringe	4,159,440	0	0	4,159,440	Est. Fringe	0	0	0	0
Note: Fringes	budgeted in House B	ill 5 except for	certain fring	jes	Note: Fringes	budgeted in I	House Bill 5 ex	cept for certa	in fringes
budgeted direc	tly to MoDOT, Highw	ay Patrol, and	Conservation	on.	budgeted dire	ctly to MoDO1	, Highway Pa	trol, and Cons	ervation.
Other Funds:					Other Funds:				
2. THIS REQU	EST CAN BE CATE	GORIZED AS:	l I						
	New Legislation				New Program		F	und Switch	
	Federal Mandate		•		Program Expansion	-		Cost to Contin	ue
	GR Pick-Up		•		Space Request	-		Equipment Re	placement
Х	Pay Plan		•		Other:	-			
	<u> </u>		•						

The role of the judiciary's staff has changed dramatically over the last 30 years, mostly due to changes in technology. The ongoing shift from paper files to electronic filing and storage of documents requires more in depth knowledge for staff to manage the data flow in a legal, secure and efficient manner. In adapting to these changes, changes in the law have required a constant evolution of staffs' knowledge, abilities and skills. The circuit courts currently struggle to compete in recruitment and retention of this 21st century workforce. In order to recruit applicants who can meet these skills and retain staff who are currently meeting these demands, the judiciary needs to change the compensation structure of the staff. The goals of changing the compensation structure are to compensate court staff based on their current job responsibilities thereby improving recruitment and retentions of qualified employees, and to implement a uniform classification and compensation structure within the circuit courts.

|--|

Judiciary		Budget Unit	15001C
Circuit Courts			
21st Century Workforce (#	‡ 1100016)	House Bill	<u>12.320</u>

4. DESCRIBE THE DETAILED ASSUMPTIONS USED TO DERIVE THE SPECIFIC REQUESTED AMOUNT. (How did you determine that the requested number of FTE were appropriate? From what source or standard did you derive the requested levels of funding? Were alternatives such as outsourcing or automation considered? If based on new legislation, does request tie to TAFP fiscal note? If not, explain why. Detail which portions of the request are one-times and how those amounts were calculated.)

The National Center for State Courts (NCSC) prepared recommendations for the Circuit Courts to assist in meeting the needs of a new classification and compensation structure. The NCSC took into consideration the changes in the job duties of all non-statutory circuit court employees (over 2,200 employees) and developed a classification structure based on those job duties. They compared the new classification structure to state and national data to determine a salary level for each job classification. To fully implement the new classification and compensation structure, the Circuit Courts would need an appropriation increase of \$15,224,889 in general revenue.

	Dept Req	Dept Req	Dept Req	Dept Req	Dept Req	Dept Req	Dept Req	Dept Req	Dept Req
	GR	GR	FED	FED	OTHER	OTHER	TOTAL	TOTAL	One-Time
Budget Object Class/Job Class	DOLLARS	FTE	DOLLARS	FTE	DOLLARS	FTE	DOLLARS	FTE	DOLLARS
							0	0.0	
Salaries/Wages	15,224,889						15,224,889	0.0	
Total PS	15,224,889	0.0	0	0.0	0	0.0	15,224,889	0.0	
							0		
							0		
Total EE	0		0		0		0		
Program Distributions							0		
Total PSD	0		0		0		0		
Transfers									
Total TRF			0		0	•	0		
Grand Total	15,224,889	0.0	0	0.0	0	0.0	15,224,889	0.0	

RANK: _____7

Judiciary			_	Budget Unit	15001C				
Circuit Courts			•						
21st Century Workforce		(#1100016)	<u>-</u>	House Bill	12.320				
	Gov Rec	Gov Rec	Gov Rec	Gov Rec	Gov Rec	Gov Rec	Gov Rec	Gov Rec	Gov Rec
	GR	GR	FED	FED	OTHER	OTHER	TOTAL	TOTAL	One-Time
Budget Object Class/Job Class	DOLLARS	FTE	DOLLARS	FTE	DOLLARS	FTE	DOLLARS	FTE	DOLLARS
							0	0.0	
							0	0.0	
Total PS	0	0.0	0	0.0	0	0.0	0	0.0	0
							0		
							0		
Total EE	0		0		0		0		0
Program Distributions							0		
Total PSD	0		0		0		0		0
Transfers									
Total TRF	0		0		0		0		0
Grand Total	0	0.0	0	0.0) 0	0.0	0	0.0	0
	-								

RANK: _____7

Judiciary		Budget Unit 15001C						
Circuit Cou	rts	_						
21st Centur	ry Workforce (#1100016)	House Bill	12.320					
6. PERFOR	MANCE MEASURES (If new decision item has an associated core, se	eparately ident	ify projected	d performance with & without additional funding.)				
6a.	Provide an effectiveness measure.		6b.	Provide an efficiency measure.				
	Increased recruitment rates will attract employees with higher skills who will be able to operate the judiciary's case load more effectively.		trained em	curnover of court employees allowing ployees to stay longer, thus reducing the time spent on training new employees.				
6c.	Provide the number of clients/individuals served, if applic	able.	6d.	Provide a customer satisfaction measure, if available.				
	Over 2,200 circuit court employees in 114 counties and the City of St.	. Louis.						
7. STRATE	GIES TO ACHIEVE THE PERFORMANCE MEASUREMENT TARGETS:							
	ould be reclassified into the new job classifications using a job match proce gob classification.	ess. Compens	sation would	be adjusted base on the new compensation rates				

JUDICIARY REPORT 10 FY2017 GO	OVERNOR R	RECOMMEN	IDATION				EM DETAIL	
Budget Unit	FY 2015	FY 2015	FY 2016	FY 2016	FY 2017	FY 2017	FY 2017	FY 2017
Decision Item	ACTUAL	ACTUAL	BUDGET	BUDGET	DEPT REQ	DEPT REQ	GOV REC	GOV REC
Budget Object Class	DOLLAR	FTE	DOLLAR	FTE	DOLLAR	FTE	DOLLAR	FTE
CIRCUIT PERSONNEL								
21st Century Workforce - 1100016								
SALARIES & WAGES	0	0.00	0	0.00	15,224,889	0.00	0	0.00
TOTAL - PS	0	0.00	0	0.00	15,224,889	0.00	0	0.00
GRAND TOTAL	\$0	0.00	\$0	0.00	\$15,224,889	0.00	\$0	0.00
GENERAL REVENUE	\$0	0.00	\$0	0.00	\$15,224,889	0.00		0.00
FEDERAL FUNDS	\$0	0.00	\$0	0.00	\$0	0.00		0.00
OTHER FUNDS	\$0	0.00	\$0	0.00	\$0	0.00		0.00

Judiciary				Budget Uni	it 15001C					
Circuit Court	ts				_					
Secure Juve	nile Detention Center S	Standards (#1100017)		House Bill	12.320				
1. AMOUNT	OF REQUEST									
	FY 2	2017 Budget	t Request			FY 201	7 Governor's	Recommend	lation	
	GR	Federal	Other	Total		GR	Federal	Other	Total	
PS	714,953	0	0	714,953	PS	0	0	0	0	
EE	0	0	0	0	EE	0	0	0	0	
PSD	0	0	0	0	PSD	0	0	0	0	
Total	714,953	0	0	714,953	Total	0	0	0	0	
FTE	21.65	0.00	0.00	21.65	FTE	0.00	0.00	0.00	0.00	
Est. Fringe	413,817	0	0	0	Est. Fringe	0	0	0	0	
Note: Fringe:	s budgeted in House Bill	5 except for	certain fringe	es budgeted		es budgeted in	House Bill 5 ex	xcept for certa	in fringes	
directly to Mo	DOT, Highway Patrol, a	nd Conserva	ation.	J	budgeted di	rectly to MoDO	T, Highway Pa	trol, and Cons	servation.	
Other Funds:					Other Funds	s:			_	
2. THIS REQ	UEST CAN BE CATEG	ORIZED AS:	<u> </u>							
	New Legislation				New Program		ı	Fund Switch		
	Federal Mandate		_		Program Expansion	•		Cost to Contin	ue	
Х	GR Pick-Up		_		Space Request Equipment Replacement					
	Pay Plan		_		Other:					
	HIS FUNDING NEEDED				R ITEMS CHECKED IN #	2. INCLUDE TI	HE FEDERAL	OR STATE S	TATUTORY	OR
35 multi-cour Circuit Court	nty circuits. Juvenile offi Budget Committee. Fo	cers and det od service ar	ention aides and support sta	are required aff are also n	4 hours, 7 days per week. to provide intake and sup- lecessary for the daily ope affing standard so countie	ervision service ration of these t	s at the youth/ facilities. Curre	staff ratio as e ently, state fur	established by iding is not su	the the

Judiciary	Budget Unit 15001C
Circuit Courts	
Secure Juvenile Detention Center Standards (#1100017)	House Bill 12.320
	·

4. DESCRIBE THE DETAILED ASSUMPTIONS USED TO DERIVE THE SPECIFIC REQUESTED AMOUNT. (How did you determine that the requested number of FTE were appropriate? From what source or standard did you derive the requested levels of funding? Were alternatives such as outsourcing or automation considered? If based on new legislation, does request tie to TAFP fiscal note? If not, explain why. Detail which portions of the request are one-times and how those amounts were calculated.)

Based upon standards relating to secure juvenile detention staffing, all multi-county circuit secure juvenile detention centers would be staffed in accordance to the following guidelines:

- All state-funded juvenile detention centers shall receive no more state-funded FTE than is required to supervise a maximum capacity of 16 juveniles.
- Each center shall require 16.5 FTE for detention staff. Detention staff shall consist of the detention superintendent, shift supervisor and detention aides.
- Each center may include no more than 1.5 state-funded FTE for food service workers.
- Each center may include no more than one state-funded FTE for secretarial support.

Currently, counties fund 21.65 FTE in the nine multi-county circuit secure juvenile detention centers to help the state meet the staffing standards. The counties funding staff are: 13th Circuit (Boone and Callaway counties), 17th Circuit (Cass and Johnson counties), 24th circuit (Madison, St. Francois, Ste. Genevieve and Washington counties), 35th Circuit (Dunklin and Stoddard counties) and the 44th Circuit (Douglas, Ozark and Wright counties).

	<u>FTE</u>	<u>Cost</u>	<u>Rank</u>	<u>Circuit</u>	FTE Count
			1	44	6.00
Detention Juvenile Officer II	1.00	\$43,488	2	24	5.00
Detention Aide II	20.02	\$653,213	3	17	4.25
Secretary I	0.33	\$9,868	4	35	2.59
Food Service Worker	0.30	\$8,384	5	13	3.81
TOTAL FTE AND COST:	21.65	\$714,953			21.65

Judiciary	Budget Unit 15001C	
Circuit Courts		
Secure Juvenile Detention Center Standards (#1100017)	House Bill 12.320	
		

Dudget Object Olega/Jak Olega	Dept Req GR	Dept Req GR	Dept Req FED	Dept Req FED	Dept Req OTHER	Dept Req OTHER	TOTAL	Dept Req	One-Time
Budget Object Class/Job Class	DOLLARS	FTE	DOLLARS	FTE	DOLLARS	FTE	DOLLARS	FTE	DOLLAR
Salaries/Wages Detention Juvenile Officer	I 43,488	1.00					43,488	1.00	
Salaries/Wages Detention Aide II	653,213	20.02					653,213	20.02	
Salaries/Wages Secretary I	9,868	0.33					9,868	0.33	
Salaries/Wages Food Service Worker	8,384	0.30					8,384	0.30	
Total PS	714,953	21.65	0	0.0	0	0.0	714,953	21.65	
							0		
							0		
Total EE	0		0		0		0		
Program Distributions							0		
Total PSD	0		0		0		0		
Transfers									
Total TRF	0		0		0		0		
Grand Total	714,953	21.65	0	0.0	0	0.0	714,953	21.65	

Judiciary	Budget Unit 15001C
Circuit Courts	
Secure Juvenile Detention Center Standards (#1100017)	House Bill 12.320
	·

Budget Object Clas	ss/Job Class	Gov Rec GR DOLLARS	Gov Rec GR FTE	Gov Rec FED DOLLARS	Gov Rec FED FTE	Gov Rec OTHER DOLLARS	Gov Rec OTHER FTE	Gov Rec TOTAL DOLLARS	Gov Rec TOTAL FTE	Gov Rec One-Time DOLLARS
1	Juvenile Officer II Detention Aide II	0	0.00 0.00					0	0.00 0.00	
Salaries/Wages	Secretary I Food Service Worker	0	0.00					0	0.00	
Total PS		0	0.00		0.0	0	0.0	0	0.00	
								0		
Total EE		0		0				0		0
Program Distribution Total PSD	าร	0		0		0		<u>0</u>		0
Transfers Total TRF		0		0		0		0		0
Grand Total		0	0.00	0	0.0	0	0.0	0	0.00	0
1										

rcuit Cour		Center Standards (#1100017)	 House Bill	12.320	
cuie suve	ille Determon	Center Standards (#1100017)		12.320	_
. PERFORI	MANCE MEAS	JRES (If new decision item has a	n associated core, separately ident	fy projected	l performance with & without additional funding.)
6a.	Provide a	n effectiveness measure.		6b.	Provide an efficiency measure.
	Funding this established	s request would provide additional s standard.		N/A	
6c.	Provide th	ne number of clients/individua	als served, if applicable.	6d.	Provide a customer satisfaction measure, available.
	The 2015 p	opulation estimates for these five c	ircuits per the census bureau is		N/A
	13th	Boone / Callaway	217,467		
	17th	Cass / Johnson	155,251		
	24th	Madison / St. Francois / Ste. Genevieve / Washington	110,219		
	35th	Dunklin / Stoddard	61,211		
	44th	Douglas / Ozark / Wright	41,329		
		TOTAL	585,477		
STRATE	SIES TO ACHIE	VE THE PERFORMANCE MEASU	JREMENT TARGETS:		

JUDICIARY REPORT 10 FY2017 GOVERNOR RECOMMENDATION DECISION ITEM DETAIL Budget Unit FY 2015 FY 2015 FY 2017 FY 2017 FY 2017 FY 2016 FY 2016 FY 2017 **ACTUAL ACTUAL BUDGET BUDGET GOV REC GOV REC Decision Item DEPT REQ DEPT REQ Budget Object Class DOLLAR** FTE **DOLLAR** FTE **DOLLAR** FTE DOLLAR FTE **CIRCUIT PERSONNEL** Secure Juv Det. Ctr Staffing - 1100017 SECRETARY I 0 0.00 0 0.00 9,868 0.33 0 0.00 FOOD SERVICE WORKER I 0 0.00 0 0.00 8,384 0.30 0 0.00 DETENTION AIDE II 0 0.00 0 0.00 653,213 20.02 0 0.00 **DETENTION JUVENILE OFFICER II** 0 0.00 0 0.00 43,488 1.00 0 0.00 **TOTAL - PS** 0 0.00 0 0.00 714,953 21.65 0 0.00 **GRAND TOTAL** \$0 0.00 \$0 0.00 \$714,953 21.65 \$0 0.00 **GENERAL REVENUE** \$0 0.00 \$0 0.00 \$714,953 21.65 0.00 **FEDERAL FUNDS** \$0 0.00 \$0 0.00 \$0 0.00 0.00

\$0

0.00

\$0

0.00

OTHER FUNDS

\$0

0.00

0.00

Judiciary		Budget Unit 150	001C						
Circuit Courts									
Drug Court Sta	aff (#1100018)	House Bill 12.3	20						
1. AMOUNT O	F REQUEST								
	FY 2017 Budget Request					FY 2017 Governor's Recommendation			
	GR	Federal	Other	Total		GR	Federal	Other	Total
PS	332,496	0	0	332,496	PS	0	0	0	0
EE	8,688	0	0	8,688	EE	0	0	0	0
PSD	0	0	0	0	PSD	0	0	0	0
Total	341,184	0	0	341,184	Total	0	0	0	0
FTE	6.00	0.00	0.00	6.00	FTE	0.00	0.00	0.00	0.00
Est. Fringe	151,390	0	0	151,390	Est. Fringe	0	0	0	0
Note: Fringes b	budgeted in House E	Bill 5 except fo	or certain frin	ges	Note: Fringes bud	dgeted in F	louse Bill 5 ex	cept for certa	in fringes
budgeted direct	tly to MoDOT, Highw	ay Patrol, an	d Conservat	ion.	budgeted directly	to MoDOT	, Highway Pat	rol, and Cons	ervation.
Other Funds:					Other Funds:				
2. THIS REQUE	EST CAN BE CATE	GORIZED AS	3:						
	New Legislation				w Program		S	Supplemental	
Federal Mandate X			X	Program Expansion			Cost to Continue		
GR Pick-Up				ace Request	_	Equipment Replacement			
Pay Plan				ier:	_			-	

This decision item requests funding to improve treatment court services to six additional circuits in Missouri that currently do not have an administrator managing their programs. In circuits that do not have administrator, other court staff will be assigned different duties to perform for the treatment court programs. For small programs, this structure works but as the programs grow in size it makes it difficult to coordinate the services that are needed. Based on certain criteria like number of treatment court programs, number of participants and number of counties the programs serve, there are six circuits that would benefit from having a treatment court administrator. Those circuits are the: 5th (Andrew and Buchanan counties), 23rd (Jefferson County), 25th (Maries, Phelps, Pulaski and Texas counties), 39th (Barry, Lawrence and Stone counties), 44th (Douglas, Ozark and Wright counties) and the 45th (Lincoln and Pike counties).

Judiciary	Budget Unit 15001C
Circuit Courts	·
Drug Court Staff (#1100018)	House Bill 12.320
	·

4. DESCRIBE THE DETAILED ASSUMPTIONS USED TO DERIVE THE SPECIFIC REQUESTED AMOUNT. (How did you determine that the requested number of FTE were appropriate? From what source or standard did you derive the requested levels of funding? Were alternatives such as outsourcing or automation considered? If based on new legislation, does request tie to TAFP fiscal note? If not, explain why. Detail which portions of the request are one-times and how those amounts were calculated.)

<u>Circuit</u>	Position Type	<u>FTE</u>	<u>Cost</u>	Total Cost	Reason
5, 23, 25, 39 44, 45	Drug Court Administrator	6.00	\$55,416	\$332,496	Drug Court Administrators provide technical support to foster effective operations of a drug court.

 E & E - Computers
 \$8,688

 Total FTE and Cost:
 6.00
 \$341,184

5. BREAK DOWN THE REQUEST BY BUDGET OBJECT CLASS, JOB CLASS, AND FUND SOURCE. IDENTIFY ONE-TIME COSTS.

	Dept Req GR	Dept Req GR	Dept Req FED	Dept Req FED	Dept Req OTHER	Dept Req OTHER	Dept Req TOTAL	Dept Req TOTAL	Dept Req One-Time
Budget Object Class/Job Class	DOLLARS	FTE	DOLLARS	FTE	DOLLARS	FTE	DOLLARS	FTE	DOLLARS
								0.0	
Salaries/Wages Drug Court Administrators	332,496	6.0					332,496	6.0	
Total PS	332,496	6.0	0	0.0	0	0.0	332,496	6.0	0
Computers	8,688						8,688		6,516
Total EE	8,688		0		0		8,688	•	6,516
Program Distributions							0		
Total PSD	0		0		0		0	•	0
Grand Total	341,184	6.0	0	0.0	0	0.0	341,184	6.0	6,516

Judiciary				Budget Unit	15001C				
Circuit Courts									
Drug Court Staff (#1100018)			I	House Bill	12.320				
Budget Object Class/Job Class	Gov Rec GR DOLLARS	Gov Rec GR FTE	Gov Rec FED DOLLARS	Gov Rec FED FTE	Gov Rec OTHER DOLLARS	Gov Rec OTHER FTE	Gov Rec TOTAL DOLLARS	Gov Rec TOTAL FTE	Gov Rec One-Time DOLLARS
Salaries/Wages Drug Court Commissioners Salaries/Wages Drug Court Administrators Total PS	0	0.0	0	0.0	0	0.0	0	0.0	0
Computers Total EE	0		0		0		0 0 0		0
Program Distributions Total PSD	0		0		0		<u>0</u>		0
Grand Total	0	0.0	0	0.0	0	0.0	0	0.0	0

PERFORM	IANCE MEASURES (If new decision item has an ass	sociated core, separately ide	entify project	ed performance with & without additional
6a.	Provide an effectiveness measure.	6b.	Provide a	n efficiency measure.
	# of Treatment		N/A	
	Court			
Circuit	Programs			
5th	4			
23rd	4			
25th	5			
39th	7			
44th	6			
45th	5			
6c.	Provide the number of clients/individuals se	erved, if applicable.	6d.	Provide a customer satisfaction measure, in available.
Circuit	Average Daily Population			
5th	169			N/A
23rd	56			
25th	47			
39th	164			
44th	64			
45th	51			
STRATEG	IES TO ACHIEVE THE PERFORMANCE MEASUREN	MENT TARGETS:		

JUDICIARY REPORT 10 FY2017 G	ICIARY REPORT 10 FY2017 GOVERNOR RECOMMENDATION								
Budget Unit	FY 2015	FY 2015	FY 2016	FY 2016	FY 2017	FY 2017	FY 2017	FY 2017	
Decision Item	ACTUAL	ACTUAL	BUDGET	BUDGET	DEPT REQ	DEPT REQ	GOV REC	GOV REC	
Budget Object Class	DOLLAR	FTE	DOLLAR	FTE	DOLLAR	FTE	DOLLAR	FTE	
CIRCUIT PERSONNEL									
Treatment Court Staff - 1100018									
TREATMENT COURT ADMINSTR II	0	0.00	0	0.00	332,496	6.00	0	0.00	
TOTAL - PS	0	0.00	0	0.00	332,496	6.00	0	0.00	
COMPUTER EQUIPMENT	0	0.00	0	0.00	8,688	0.00	0	0.00	
TOTAL - EE	0	0.00	0	0.00	8,688	0.00	0	0.00	
GRAND TOTAL	\$0	0.00	\$0	0.00	\$341,184	6.00	\$0	0.00	
GENERAL REVENUE	\$0	0.00	\$0	0.00	\$341,184	6.00		0.00	
FEDERAL FUNDS	\$0	0.00	\$0	0.00	\$0	0.00		0.00	
OTHER FUNDS	\$0	0.00	\$0	0.00	\$0	0.00		0.00	

Judiciary		Budget Unit	150010							
Circuit Courts										
Reimbursable F	Family Court Admir	nistrator - 25	th & 33rd Circ	cuits (#1100)19) House Bill	12.320				
1. AMOUNT OF	REQUEST									
	FY	2017 Budget	Request			FY 2017 Governor's Recommendation				
	GR	Federal	Other	Total		GR	Federal	Other	Total	
PS	0	87,444	0	87,444	PS	0	87,444	0	87,444	
EE	2,896	0	0	2,896	EE	2,896	0	0	2,896	
PSD	0	0	0	0	PSD	0	0	0	0	
Total	2,896	87,444	0	90,340	Total	2,896	87,444	0	90,340	
FTE	0.00	2.00	0.00	2.00	FTE	0.00	2.00	0.00	2.00	
Est. Fringe	0	44,074	0	44,074	Est. Fringe	0	44,074	0	44,074	
	udgeted in House B	ill 5 except for	certain fringe	s		s budgeted in l	House Bill 5 ex	cept for certa	in fringes	
budgeted directly	y to MoDOT, Highw	ay Patrol, and	Conservation).	budgeted dire	ectly to MoDO1	Г, Highway Pa	trol, and Cons	ervation.	
Other Funds:					Other Funds:	:				
2. THIS REQUE	ST CAN BE CATE	ORIZED AS								
	New Legislation			N	w Program		F	Fund Switch		
	Federal Mandate		_	X P	ogram Expansion	-		Cost to Contin	ue	
	GR Pick-Up		_	s	ace Request	· · · · · · · · · · · · · · · · · · ·				
Pay Plan Other:			her:	_						

Providing consolidated judicial services to families is a goal of family courts (Chapter 487, RSMo). Family court administrators help meet this goal by improving the quality of justice and decreasing the time required to decide cases involving families and juveniles. The duty of a family court administrator is to oversee, supervise and administer the services of the family court, which includes: mediation services, preparation of home studies, and psychological services and counseling. A family court administrator manages cases under the supervision of the family court judge. This request would fund a reimbursable family court administrator in the 25th circuit (Maries, Phelps, Pulaski, and Texas) counties and the 33rd circuit (Mississippi and Scott) counties.

Judiciary	Budget Unit	t 15001C
Circuit Courts		
Reimbursable Family Court Administrator - 25th & 33rd Circuits (#1100019)	House Bill	12.320
	_	

4. DESCRIBE THE DETAILED ASSUMPTIONS USED TO DERIVE THE SPECIFIC REQUESTED AMOUNT. (How did you determine that the requested number of FTE were appropriate? From what source or standard did you derive the requested levels of funding? Were alternatives such as outsourcing or automation considered? If based on new legislation, does request tie to TAFP fiscal note? If not, explain why. Detail which portions of the request are one-times and how those amounts were calculated.)

Per Chapter 487, RSMo, the circuit is responsible for setting and funding the salary and fringe benefits of a family court administrator. The 25th and 33rd circuit determined the salary and will reimburse the state 100% of the salary and fringe benefits.

 Family Court Administrator
 2.00 FTE
 \$87,444

 E & E - Computers
 \$2,896

 Total:
 2.00 FTE
 \$90,340

5. BREAK DOWN THE REQUEST BY BUDGET OBJECT CLASS, JOB CLASS, AND FUND SOURCE. IDENTIFY ONE-TIME COSTS. Dept Req GR GR FED **OTHER** TOTAL TOTAL One-Time FED OTHER **DOLLARS** FTE **DOLLARS** FTE **DOLLARS** FTE **DOLLARS** FTE **DOLLARS** Budget Object Class/Job Class Salaries/Wages - Family Court Administrator 0.0 87.444 2.0 87.444 2.0 Total PS 0 0 0.0 87,444 2.0 0.0 87,444 2.0 2.896 2.896 Computer 2.1722,896 0 Total EE 0 2,896 2,172 Program Distributions **Total PSD** Transfers **Total TRF** 0 0 0 0 2.0 0 90,340 2.0 2,172 Grand Total 2,896 0.0 87.444 0.0

Judiciary				Budget Unit	15001C				
Circuit Courts				•					
Reimbursable Family Court Administrator -	25th & 33rd Ci	rcuits (#11	00019)	House Bill	12.320				
Budget Object Class/Job Class	Gov Rec GR DOLLARS	Gov Rec GR FTE	Gov Rec FED DOLLARS	Gov Rec FED FTE	Gov Rec OTHER DOLLARS	Gov Rec OTHER FTE	Gov Rec TOTAL DOLLARS	Gov Rec TOTAL FTE	Gov Rec One-Time DOLLARS
Salaries/Wages - Family Court Administrator			87,444	2.0			87,444	2.0	
Total PS	0	0.0	87,444	2.0	0	0.0	87,444	2.0	C
							0		
Computer	2,896						2,896		2,172
Total EE	2,896		0		0		2,896		2,172
Program Distributions							0		
Total PSD	0		0		0		0		(
Transfers									
Total TRF	0		0		0		0		(
Grand Total	2,896	0.0	87,444	2.0	0	0.0	90,340	2.0	2,172

Judiciary		Budget Unit	15001C	_
Circuit Courts				_
Reimbursable	Family Court Administrator - 25th & 33rd Circuits (#	1100019) House Bill	12.320	_
6 PERFORM	ANCE MEASURES (If new decision item has an associ	ated core, separately identi	fy projected	performance with & without additional funding)
O. I LIKI OKKII	THE MERCONES (II NOW GOODION ROM NAC AN GOODI	atou ooro, oopuratory raont	iy projectou	portormando wen a wenoue adaleronar ranamig.
6a.	Provide an effectiveness measure.		6b.	Provide an efficiency measure.
Family court a	dministrators improve the quality of justice in cases involvi	ing families	A family cou	urt administrator decreases the time required to
and juveniles,	which cannot be quantified.		decide case	es involving families and juveniles.
6c.	Provide the number of clients/individuals serve	ed, if applicable.	6d.	Provide a customer satisfaction measure, if available.
The population	of the 25th circuit is 132,938 and the 33rd circuit is 53,13	35 per the Census Bureau	N/A	
CY 2015 estim	ates.			
7. STRATEGI	S TO ACHIEVE THE PERFORMANCE MEASUREMEN	T TARGETS:		
N/A				

JUDICIARY REPORT 10 FY2017 G	OVERNOR RECOMMENDATION						DECISION ITEM DE				
Budget Unit	FY 2015	FY 2015	FY 2016	FY 2016	FY 2017	FY 2017	FY 2017	FY 2017			
Decision Item	ACTUAL	ACTUAL	BUDGET	BUDGET	DEPT REQ	DEPT REQ	GOV REC	GOV REC			
Budget Object Class	DOLLAR	FTE	DOLLAR	FTE	DOLLAR	FTE	DOLLAR	FTE			
CIRCUIT PERSONNEL											
Reimbursable Family Crt. Staff - 1100019											
FAMILY COURT ADMINISTRATOR	0	0.00	0	0.00	87,444	2.00	87,444	2.00			
TOTAL - PS	0	0.00	0	0.00	87,444	2.00	87,444	2.00			
COMPUTER EQUIPMENT	0	0.00	0	0.00	2,896	0.00	2,896	0.00			
TOTAL - EE	0	0.00	0	0.00	2,896	0.00	2,896	0.00			
GRAND TOTAL	\$0	0.00	\$0	0.00	\$90,340	2.00	\$90,340	2.00			
GENERAL REVENUE	\$0	0.00	\$0	0.00	\$2,896	0.00	\$2,896	0.00			
FEDERAL FUNDS	\$0	0.00	\$0	0.00	\$87,444	2.00	\$87,444	2.00			
OTHER FUNDS	\$0	0.00	\$0	0.00	\$0	0.00	\$0	0.00			

Judiciary					Budget Unit	15001C				
Circuit Courts						_				
Cost to Impler	nent Section 211.02	1 RSMo (#11	00020)		House Bill	12.320				
1. AMOUNT O	F REQUEST									
	FY	2017 Budget	Request			FY 2017	Governor's	Recommend	ation	
	GR	Federal	Other	Total		GR	Fed	Other	Total	
PS	1,913,472	0	0	1,913,472	PS	0	0	0	0	
EE	223,137	0	0	223,137	EE	0	0	0	0	
PSD	1,900,000	0	0	1,900,000	PSD	0	0	0	0	
Total	4,036,609	0	0	4,036,609	Total	0	0	0	0	
FTE	44.00	0.00	0.00	44.00	FTE	0.00	0.00	0.00	0.00	
Est. Fringe	1,023,708	0	0 1	1,023,708	Est. Fringe	0	0	0	0	
	budgeted in House B	ill 5 except for	certain fring			budgeted in He	ouse Bill 5 ex	cept for certa	in fringes	
	tly to MoDOT, Highwa					ctly to MoDOT,				
Other Funds:					Other Funds:					
2. THIS REQU	EST CAN BE CATEO	ORIZED AS:								
X	New Legislation				New Program		F	und Switch		
	Federal Mandate		-		Program Expansion	_	c	Cost to Contin	ue	
	GR Pick-Up		-		Space Request	_	E	quipment Re	placement	
			•		Other:	_				
	_ ′		•							
	IS FUNDING NEEDE				OR ITEMS CHECKED IN #2.	INCLUDE TH	E FEDERAL	OR STATE S	STATUTORY OR	
provision does		such time that	appropriation	ons by the ge	e court jurisdiction of status on eneral assembly for additional county circuits.					

Authorization: §211.021, RSMo.

Judiciary		Budget Unit 15001C							
Circuit Courts									
Cost to Implement Section 211.021 RSMo (#11	100020)	House Bill 12.320							
A DESCRIBE THE DETAIL ED ASSUMPTIONS	LISED TO I	DERIVE THE SPECIFIC REQUESTED AMOUNT. (How did you determine that the requested number							
		I did you derive the requested levels of funding? Were alternatives such as outsourcing or							
_	•	es request tie to TAFP fiscal note? If not, explain why. Detail which portions of the request are one-							
times and how those amounts were calculated	u.)								
Extending the juvenile court jurisdiction to age eighteen for status offenses will cause a significant workload and fiscal impact on the courts. The additional appropriation of \$1.9 million for multi-county circuits would fund 44 additional juvenile officers. The new multi-county juvenile officers will require 40 laptops and monitors. \$1.9 million would be transferred through program distribution to the single-county circuits.									
	FTE	Cost							
35 Multi-County Circuits									
PS-Juvenile Officer II	44	\$1,913,472							
E&E-Professional Development		\$ 165,217							
E&E-Computers (one-time)		\$ 57,920							
10 Single-County Circuits									
PSD		\$1,900,000							
		+ 1,555,555							
TOTAL COST		\$4,036,609							

Judiciary	Budget Unit 15001C
Circuit Courts	
Cost to Implement Section 211.021 RSMo (#1100020)	House Bill 12.320
	

	Dept Req	Dept Req	Dept Req	Dept Req	Dept Req	Dept Req	Dept Req	Dept Req	Dept Req
	GR	GR	FED	FED	OTHER	OTHER	TOTAL	TOTAL	One-Time
Budget Object Class/Job Class	DOLLARS	FTE	DOLLARS	FTE	DOLLARS	FTE	DOLLARS	FTE	DOLLARS
							0	0.0	
Juvenile Officer II	1,913,472	44.00					1,913,472	44.0	
Total PS	1,913,472	44.00	0	0.0	0	0.0	1,913,472	44.0	
							0		
E&E-Professional Development	165,217						165,217		
E&E-Computers	57,920						57,920		43,440
Total EE	223,137	•	0	•	0	•	223,137	•	43,440
Program Distributions	1,900,000						1,900,000		
Total PSD	1,900,000		0	•	0	•	1,900,000	•	(
Grand Total	4,036,609	44.00	0	0.0	0	0.0	4,036,609	44.0	43,440

Judiciary				Budget Unit	15001C				
Circuit Courts			•		40.000				
Cost to Implement Section 211.021 RS	Mo (#1100020)		-	House Bill	12.320				
Budget Object Class/Job Class	Gov Rec GR DOLLARS	Gov Rec GR FTE	Gov Rec FED DOLLARS	Gov Rec FED FTE	Gov Rec OTHER DOLLARS	Gov Rec OTHER FTE	Gov Rec TOTAL DOLLARS	Gov Rec TOTAL FTE	Gov Rec One-Time DOLLARS
Dauget expect classifies class	2012	· · · -					0	0.0	
Total PS	0	0.0	0	0.0	0	0.0	0 0	0.0	0
							0		
							0		
Professional Services	0						0		
Total EE	0		0	•	0		0		0
Program Distributions							0		
Total PSD	0		0		0		0		0
Grand Total	0	0.0	0	0.0	0	0.0	0	0.0	0

Judiciary		Budget Unit	15001C	
Circuit Courts				
Cost to Implen	nent Section 211.021 RSMo (#1100020)	House Bill	12.320	-
6. PERFORMA	NCE MEASURES (If new decision item has an associated core, sep	arately identi	fy projected	performance with & without additional funding.)
6a.	Provide an effectiveness measure. N/A		6b.	Provide an efficiency measure. N/A
6c.	Provide the number of clients/individuals served, if applical N/A	ble.	6d.	Provide a customer satisfaction measure, if available. N/A
	S TO ACHIEVE THE PERFORMANCE MEASUREMENT TARGETS: will have jurisdiction to include individuals who are over the age of 17 but	under the age	e of 18 for the	purpose of status offenses.

JUDICIARY REPORT 10 FY2017 GOVERNOR RECOMMENDATION DECISION ITEM											
Budget Unit	FY 2015	FY 2015	FY 2016	FY 2016	FY 2017	FY 2017	FY 2017	FY 2017			
Decision Item	ACTUAL	ACTUAL	BUDGET	BUDGET	DEPT REQ	DEPT REQ	GOV REC	GOV REC			
Budget Object Class	DOLLAR	FTE	DOLLAR	FTE	DOLLAR	FTE	DOLLAR	FTE			
CIRCUIT PERSONNEL											
Section 211.021 RSMo - 1100020											
JUVENILE OFFICER II	0	0.00	0	0.00	1,913,472	44.00	0	0.00			
TOTAL - PS	0	0.00	0	0.00	1,913,472	44.00	0	0.00			
PROFESSIONAL DEVELOPMENT	0	0.00	0	0.00	165,217	0.00	0	0.00			
COMPUTER EQUIPMENT	0	0.00	0	0.00	57,920	0.00	0	0.00			
TOTAL - EE	0	0.00	0	0.00	223,137	0.00	0	0.00			
PROGRAM DISTRIBUTIONS	0	0.00	0	0.00	1,900,000	0.00	0	0.00			
TOTAL - PD	0	0.00	0	0.00	1,900,000	0.00	0	0.00			
GRAND TOTAL	\$0	0.00	\$0	0.00	\$4,036,609	44.00	\$0	0.00			
GENERAL REVENUE	\$0	0.00	\$0	0.00	\$4,036,609	44.00		0.00			
FEDERAL FUNDS	\$0	0.00	\$0	0.00	\$0	0.00		0.00			
OTHER FUNDS	\$0	0.00	\$0	0.00	\$0	0.00		0.00			

Judiciary					В	udget Unit 15	001C			
Circuit Courts Attorneys for	S Juvenile Circuits	: (#1100021)				House Bill 12	320			
Accorning to	ouvoimo on oute	/ (#1100021)			·	10400 Biii <u>12</u>				
1. AMOUNT C	OF REQUEST									
		FY 2017 Bud	lget Request			FY 2017	Governor's F	Recommenda	tion	
	GR	Federal	Other	Total	_	GR	Federal	Other	Total	
PS	1,218,000	0	0	1,218,000	PS	0	0	0	0	
EE	3,298,880	0	0	3,298,880	EE	0	0	0	0	
PSD	0	0	0	0	PSD	0	0	0	0	
Total	4,516,880	0	0	4,516,880	Total	0	0	0	0	
FTE	21.00	0.00	0.00	21.00	FTE	0.00	0.00	0.00	0.00	
Est. Fringe	863,562	0	0	863,562	Est. Fringe	0	0	0	0	
•	budgeted in Hous	•		•	Note: Fringes t	oudgeted in Ho	use Bill 5 exce	pt for certain fri	inges	
budgeted direc	tly to MoDOT, Hig	ghway Patrol,	and Conservat	tion.	budgeted direct	ly to MoDOT, H	lighway Patrol	, and Conserva	ntion.	
Other Funds:					Other Funds:					
2. THIS REQU	EST CAN BE CA	TEGORIZED	AS:							
	New Legislation	n			New Program	Supplemental				
	— Federal Manda				Program Expansion			st to Continue		
	GR Pick-Up				Space Request		E0	uipment Repla	acement	
	— Pay Plan			Х	Other: Attorneys for J	uvenile Circuit				
	– ′									
	IS FUNDING NEI				R ITEMS CHECKED IN #2.	INCLUDE TH	E FEDERAL	OR STATE S	TATUTORY OI	
law in this	state shall not er enile offices are no	ngage in the p	ractice of law"	. This rule req	v 1, 2014 states "those juven uires an attorney to represe provide adequate represent	nt the juvenile	office in any	action before	the court and	

Judiciary	Budget Unit 15001C
Circuit Courts	· · · · · · · · · · · · · · · · · · ·
Attorneys for Juvenile Circuits (#1100021)	House Bill 12.320
	<u></u>

4. DESCRIBE THE DETAILED ASSUMPTIONS USED TO DERIVE THE SPECIFIC REQUESTED AMOUNT. (How did you determine that the requested number of FTE were appropriate? From what source or standard did you derive the requested levels of funding? Were alternatives such as outsourcing or automation considered? If based on new legislation, does request tie to TAFP fiscal note? If not, explain why. Detail which portions of the request are one-times and how those amounts were calculated.)

Circuite Contraction Harris Mark

Based on a 3 year average of juvenile case data, 13 circuits would require a total of 21 attorneys at \$58,000 per attorney to aleviate the current back log of cases, in addition 20 circuits would need an average of 32,989 hours of contracted attorney service at \$100 per hour. Those circuits with a need of at least 1 attorney or greater would receive attorneys. Those circuits with a needed ratio of attorneys of less than 1 shall be contracted out at \$100 per hour. The total average number of hours is 32,989 hours. Thirty four of thirty five circuits do not have resources to meet the needs of their circuit. The seventeenth circuit has sufficient resources to meet their need.

Circu	ıits Receivin	g 1 FTE or Mo	re	Ci	Circuits Contracting Hourly Work			
Circuit	FTE	Cost	Total	Circuit	Hrs per	Amt per	Total	
Circuit		0031	Iotai		circuit	hour		
5	2	\$58,000	\$116,000	1	853	\$100.00	\$85,280	
13	3	\$58,000	\$174,000	2	998	\$100.00	\$99,840	
20	2	\$58,000	\$116,000	3	1,352	\$100.00	\$135,200	
24	2	\$58,000	\$116,000	4	1,290	\$100.00	\$128,960	
25	1	\$58,000	\$58,000	8	541	\$100.00	\$54,080	
26	1	\$58,000	\$58,000	9	1,706	\$100.00	\$170,560	
27	1	\$58,000	\$58,000	10	1,373	\$100.00	\$137,280	
33	1	\$58,000	\$58,000	12	1,747	\$100.00	\$174,720	
35	3	\$58,000	\$174,000	14	1,685	\$100.00	\$168,480	
38	1	\$58,000	\$58,000	15	1,602	\$100.00	\$160,160	
39	1	\$58,000	\$58,000	18	1,726	\$100.00	\$172,640	
40	2	\$58,000	\$116,000	28	1,518	\$100.00	\$151,840	
45	1	\$58,000	\$58,000	30	1,810	\$100.00	\$180,960	
	21		\$1,218,000	34	1,602	\$100.00	\$160,160	
				36	3,869	\$100.00	\$386,880	
				37	1,061	\$100.00	\$106,080	
				41	1,206	\$100.00	\$120,640	
				42	1,955	\$100.00	\$195,520	
				43	3,349	\$100.00	\$334,880	
				44	1,747	\$100.00	\$174,720	
					32,989		\$3,298,880	

Observito Description 4 FTF on Mana

Judiciary	Budget Unit 15001C
Circuit Courts	
Attorneys for Juvenile Circuits (#1100021)	House Bill 12.320
	·

	Dept Req		Dept Req	Dept Req	Dept Req				
	GR	Dept Req	FED	FED	OTHER	OTHER	TOTAL	TOTAL	One-Time
Budget Object Class/Job Class	DOLLARS	GR FTE	DOLLARS	FTE	DOLLARS	FTE	DOLLARS	FTE	DOLLARS
Salaries	1,218,000	21.0					1,218,000	21.0	
Total PS	1,218,000	21.0	0	0.0	0	0.0	1,218,000	21.0	0
Professional Service	3,298,880						3,298,880		
Total EE	3,298,880		0		0	·	3,298,880		0
Program Distributions							0		
Total PSD	0		0		0	•	0		0
Transfers									
Total TRF	0		0		0	•	0		0
Grand Total	4,516,880	21.0	0	0.0	0	0.0	4,516,880	21.0	0

Judiciary						Budget Unit_	15001C			
Circuit Courts Attorneys for Juvenile Circuits (#1100021))			House Bill 12.320						
Budget Object Class/Job Class	Gov Rec GR DOLLARS	Gov Rec FTE	GR	Gov Rec FED DOLLARS	Gov Rec FED FTE	Gov Rec OTHER DOLLARS	Gov Rec OTHER FTE	Gov Rec TOTAL DOLLARS	Gov Rec TOTAL FTE	Gov Rec One-Time DOLLARS
Salaries Total PS	0 0		0.0	0	0.0	0	0.0	0	0.0 0.0	
Total EE	0	-	-	0		0		0 0		0
Program Distributions Total PSD	0	-	-	0		0		0 0		0
Transfers Total TRF	0	-	-	0		0		0		0
Grand Total	0	1	0.0	0	0.0	0	0.0	0	0.0	0
6a. Provide an effectiveness measure N/A				6b. Provid Contracting v		ncy measure	.			
6c. Provide the number of clients/indi	olicab	ble. 6d. Provide a customer satisfaction measure, if available. N/A						,		
7. STRATEGIES TO ACHIEVE THE PERFO	ORMANCE N	//EASUREM	ENT T	ARGETS:						
N/A										

JUDICIARY REPORT 10 FY2017 G	OVERNOR F	RECOMMEN	IDATION				ECISION IT	EM DETAIL
Budget Unit	FY 2015	FY 2015	FY 2016	FY 2016	FY 2017	FY 2017	FY 2017	FY 2017
Decision Item	ACTUAL	ACTUAL	BUDGET	BUDGET	DEPT REQ	DEPT REQ	GOV REC	GOV REC
Budget Object Class	DOLLAR	FTE	DOLLAR	FTE	DOLLAR	FTE	DOLLAR	FTE
CIRCUIT PERSONNEL								
Attorneys for Juvenile Offices - 1100021								
LEGAL COUNSEL	0	0.00	0	0.00	1,218,000	21.00	0	0.00
TOTAL - PS	0	0.00	0	0.00	1,218,000	21.00	0	0.00
PROFESSIONAL SERVICES	0	0.00	0	0.00	3,298,880	0.00	0	0.00
TOTAL - EE	0	0.00	0	0.00	3,298,880	0.00	0	0.00
GRAND TOTAL	\$0	0.00	\$0	0.00	\$4,516,880	21.00	\$0	0.00
GENERAL REVENUE	\$0	0.00	\$0	0.00	\$4,516,880	21.00		0.00
FEDERAL FUNDS	\$0	0.00	\$0	0.00	\$0	0.00		0.00
OTHER FUNDS	\$0	0.00	\$0	0.00	\$0	0.00		0.00

Judiciary						Budget Unit	15001C		
	t Administration								
Increase in S	Single County C	ircuit Juvenile	Personnel Re	eimburseme	nt (#1100022)	House Bill	12.320		
1. AMOUNT	OF REQUEST								
	ļ	FY 2017 Budge	et Request			FY 201	7 Governor's F	Recommenda	ition
	GR	Federal	Other	Total		GR	Fed	Other	Total
PS	0	0	0	0	PS	C	0	0	0
EE	0	0	0	0	EE	C	0	0	0
PSD	1,491,141	0	0	1,491,141	PSD	C	0	0	0
Total	1,491,141	0	0	1,491,141	Total	0	0	0	0
FTE	0.00	0.00	0.00	0.00	FTE	0.0	0.00	0.00	0.00
Est. Fringe	0	0	0	0	Est. Fringe	<u> </u>	01 01	0	0
	s budgeted in Ho	use Bill 5 exce	ot for certain fr	inges		budgeted in Ho	ouse Bill 5 excep	ot for certain fi	ringes
_	ectly to MoDOT, I	•		•			Highway Patrol,		
Other Funds:					Other Funds:				
2. THIS REQ	UEST CAN BE C	ATEGORIZED	AS:						
	New Legislation				New Program		;	Supplemental	
	Federal Mandate)	_	Х	Program Expansion			Cost to Contin	iue
	GR Pick-Up		_		Space Request			Equipment Re	placement
	Pay Plan		_		Other:				
 									
					FOR ITEMS CHECKED IN #2	. INCLUDE TH	IE FEDERAL O	R STATE ST	ATUTORY OR
	IONAL AUTHOR								
they are bas		ersonnel exper	nditures. To a	ssist the cour	oximately 46% since 1997. T ities with their rising personne 393, RSMo				
Authorization	n: §211.393 and	§211.394, RSN	Л о						

Judiciary	Budget Unit	_15001C
Circuit Court Administration		
Increase in Single County Circuit Juvenile Personnel Reimbursement (#1100022)	_House Bill	12.320
mercules in enight seams, encountering in the interior control (in the interior control in the interio		12.020

4. DESCRIBE THE DETAILED ASSUMPTIONS USED TO DERIVE THE SPECIFIC REQUESTED AMOUNT. (How did you determine that the requested number of FTE were appropriate? From what source or standard did you derive the requested levels of funding? Were alternatives such as outsourcing or automation considered? If based on new legislation, does request tie to TAFP fiscal note? If not, explain why. Detail which portions of the request are one-times and how those amounts were calculated.)

Section 211.393 RSMo, allows for an increase in the reimbursement to the single-county judicial circuits of up to thirty percent. The current reimbursements are based on 25% of the 1997 expenditures or the salary of one Chief Deputy Juvenile Officer (CDJO) and one Juvenile Officer I (JO I), whichever is greater. Platte County reimbursement will not increase in the proposed FY 17 reimbursement because the salary of a CDJO and JO I is greater than 30% of their 1997 expenditures.

D.....

	Total	\$30,188,135	\$ 45,068,876	\$ 7,575,442	\$ 9,066,583
31	Greene	\$ 960,277	\$ 2,535,503	\$ 240,069	\$ 288,083
29	Jasper	\$ 390,811	\$ 895,810	\$ 97,703	\$ 117,243
23	Jefferson	\$ 530,183	\$ 895,337	\$ 132,546	\$ 159,055
22	St. Louis City	\$ 7,370,946	\$ 10,896,856	\$ 1,842,737	\$ 2,211,284
21	St. Louis	\$ 8,198,134	\$ 11,648,201	\$ 2,049,534	\$ 2,459,440
19	Cole	\$ 238,256	\$ 714,155	\$ 68,837	\$ 71,477
16	Jackson	\$ 9,952,482	\$ 12,994,888	\$ 2,488,121	\$ 2,985,745
11	St. Charles	\$ 966,497	\$ 2,062,314	\$ 241,624	\$ 289,949
7	Clay	\$ 1,381,736	\$ 1,958,995	\$ 345,434	\$ 414,521
6	Platte	\$ 198,813	\$ 466,817	\$ 68,837	\$ 69,786
Circuit	County	Budget	2015 Budget	ment	ment
		Expended		Reimburse-	Reimburse-
		1997		Current	FY 2017
					Proposed

Increase from current reimbursement

\$ 1,491,141

Judiciary					Budget Unit	15001C			
Circuit Court Administration									
Increase in Single County Circuit Juv	enile Personnel R	<u>eimbursemer</u>	it (#1100022)		House Bill	12.320	•		
5. BREAK DOWN THE REQUEST BY									
	Dept Req	Dept Req	Dept Req	Dept Req	Dept Req	Dept Req	Dept Req	Dept Req	Dept Req
	GR	GR	FED	FED	OTHER	OTHER	TOTAL	TOTAL	One-Time
Budget Object Class/Job Class	DOLLARS	FTE	DOLLARS	FTE	DOLLARS	FTE	DOLLARS	FTE	DOLLARS
-							0	0.0	
Total PS	0	0.0	0	0.0	(0.0	0	0.0	(
							0		
Total EE	0	-	0			<u> </u>	0		(
Program Distributions	1,491,141	_				_	1,491,141		
Total PSD	1,491,141		0		()	1,491,141		(
Grand Total	1,491,141	0.0	0	0.0		0.0	1,491,141	0.0	ı
	Gov Rec	Gov Rec	Gov Rec	Gov Rec	Gov Rec	Gov Rec	Gov Rec	Gov Rec	Gov Rec
	GR	GR	FED	FED	OTHER	OTHER	TOTAL	TOTAL	One-Time
Budget Object Class/Job Class	DOLLARS	FTE	DOLLARS	FTE	DOLLARS	FTE	DOLLARS	FTE	DOLLARS
							0	0.0	
			_				0	0.0	
Total PS	0	0.0	0	0.0	(0.0	0	0.0	(
							0		
Total EE	0	-	0			,	0		-
Program Distributions							0		
Total PSD	0	-	0		(<u> </u>	0		(
Grand Total	0	0.0	0	0.0		0.0	0	0.0	

Judiciary Budget Unit 15001C

Circuit Court Administration

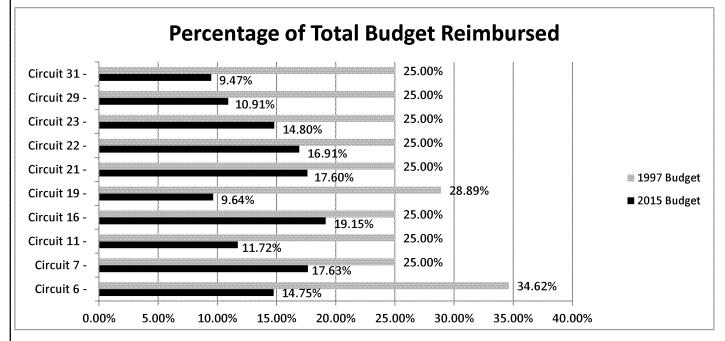
Increase in Single County Circuit Juvenile Personnel Reimbursement (#1100022)

House Bill

12.320

6. PERFORMANCE MEASURES (If new decision item has an associated core, separately identify projected performance with & without additional funding.)

6a. Provide an effectiveness measure.



6b. Provide an efficiency measure.

N/A

6c. Provide the number of clients/individuals served, if applicable.

Funding this request would provide additional funds to ten Judicial Circuits that serve 3,395,497 residents.

Judiciary	Budget Unit	<u>15001C</u>
Circuit Court Administration		
Increase in Single County Circuit Juvenile Personnel Reimbursement (#1100022)	House Bill	12.320
6d. Provide a customer satisfaction measure, if available.		
N/A		
7. STRATEGIES TO ACHIEVE THE PERFORMANCE MEASUREMENT TARGETS:		
N/A		

JUDICIARY REPORT 10 FY2017 GO	OVERNOR R	ECOMMEN	DATION				DECISION ITE	EM DETAIL
Budget Unit	FY 2015	FY 2015	FY 2016	FY 2016	FY 2017	FY 2017	FY 2017	FY 2017
Decision Item	ACTUAL	ACTUAL	BUDGET	BUDGET	DEPT REQ	DEPT REQ	GOV REC	GOV REC
Budget Object Class	DOLLAR	FTE	DOLLAR	FTE	DOLLAR	FTE	DOLLAR	FTE
CIRCUIT PERSONNEL								
Single Co Cir Juv Per Reimburs - 1100022								
PROGRAM DISTRIBUTIONS	0	0.00	0	0.00	1,491,141	0.00	0	0.00
TOTAL - PD	0	0.00	0	0.00	1,491,141	0.00	0	0.00
GRAND TOTAL	\$0	0.00	\$0	0.00	\$1,491,141	0.00	\$0	0.00
GENERAL REVENUE	\$0	0.00	\$0	0.00	\$1,491,141	0.00		0.00
FEDERAL FUNDS	\$0	0.00	\$0	0.00	\$0	0.00		0.00
OTHER FUNDS	\$0	0.00	\$0	0.00	\$0	0.00		0.00

RANK: 14

Judiciary						Budget Unit	: 15001C				,
Circuit Courts											
Tax Offset				(;	#1100023)	House Bill	12.320				
1. AMOUNT OF	REQUEST										
		FY 2	017 Budget	Request			FY 201	7 Governor's	Recommend	lation	
	GR		Federal	Other	Total	_	GR	Federal	Other	Total	
PS		0	0	0	0	PS	0	0	0	0	
EE		0	0	0	0	EE	0	0	0	0	
PSD		0	0	518,749	518,749	PSD	0	0	518,749	518,749	
TRF		0	0	0	0	TRF	0	0	0	0	
Total		0	0	518,749	518,749	Total	0	0	518,749	518,749	
FTE		0.00	0.00	0.00	0.00	FTE	0.00	0.00	0.00	0.00	
Est. Fringe		0	0	0	0	Est. Fringe	0	0	0	0	
Note: Fringes be	udgeted in Ho	use Bill	I 5 except for	certain fringe	es es		es budgeted in l	House Bill 5 ex	cept for certa	nin fringes	
budgeted directly	y to MoDOT, F	Highwa	y Patrol, and	Conservatio	1.	budgeted dir	ectly to MoDO1	Г, Highway Pat	trol, and Cons	servation.	
Other Funds:						Other Funds	;				
2. THIS REQUE	ST CAN BE C	CATEG	ORIZED AS:								
	New Legislat	ion				New Program		F	und Switch		
	Federal Man			_	Х	Program Expansion	-		Cost to Contin	ue	
	GR Pick-Up			_		Space Request	-	E	Equipment Re	placement	
	Pay Plan			_		Other:			•	•	
3. WHY IS THIS	ELINDING N	FEDE	2 PROVIDE	ΑΝ ΕΥΡΙ Δ	NATION FO	OR ITEMS CHECKED IN #	2 INCLUDE T	HE FEDERAL	OR STATE 9	STATUTORY	/ OR
CONSTITUTION						ANTI LING OFFICIALD IN #	Z. HOLODE I	IIL I LDLIVAL	ONDIAIL	CIAIGIONI	

Section 488.5028 authorizes courts to collect delinquent court costs, fines, and other sums due to the state or a political subdivision by offsetting an individual's Missouri tax refund. Supreme Court Rule 21 requires all Circuit Courts to participate in the tax offset program. Over the last five years the amount of debt that has been turned over to the tax offset program has increase by more than 55%. Total collections over the last three years have increased on average by 12%. The projected collection for FY17 will exceed the current spending authority by \$518,749.

RANK: ____14____

Judiciary			Budget Unit	15001C
Circuit Courts				
Tax Offset		(#1100023)	House Bill	12.320
of FTE were app automation cons	ropriate? From what source	or standard did you derive the slation, does request tie to T	e requested levels o	MOUNT. (How did you determine that the requested number f funding? Were alternatives such as outsourcing or not, explain why. Detail which portions of the request are one-
Fiscal year	Collections % Increase			
FY12	1,407,261			
FY13	1,536,506 9.18%			
FY14	1,666,811 8.48%			
FY15	1,993,151 19.58% 12.41% Projected Collections	3 Year average Growth		
FY16	2,240,591			
FY17	2,518,749			
Current Approp.	2,000,000			
Need	518,749			

RANK: ____14

Judiciary				Budget Unit	15001C				
Circuit Courts			-	Daagot Cint	100010				
Tax Offset		(#1100023)	-	House Bill	12.320				
5. BREAK DOWN THE REQUEST BY B	UDGET OBJECT C	LASS. JOB	CLASS. AND	FUND SOUR	CE. IDENTIF	Y ONE-TIME	COSTS.		
	Dept Req	Dept Req	Dept Req	Dept Req	Dept Req	Dept Req	Dept Req	Dept Req	Dept Req
	GR	GR	FED	FED	OTHER	OTHER	TOTAL	TOTAL	One-Time
Budget Object Class/Job Class	DOLLARS	FTE	DOLLARS	FTE	DOLLARS	FTE	DOLLARS	FTE	DOLLARS
	0						0	0.0	
							0	0.0	
Total PS	0	0.0	0	0.0	0	0.0	0	0.0	
							0		
Total EE	0		0	•	0		0		
 Program Distributions					518,749		518,749		
Total PSD	0		0	•	518,749		518,749		
Transfers									
Total TRF	0		0	•	0		0		
Grand Total	0	0.0	0	0.0	518,749	0.0	518,749	0.0	

RANK: ____14____

Judiciary			-	Budget Unit	15001C				
Circuit Courts Tax Offset		(#1100023)	- -	House Bill	12.320				
Budget Object Class/Job Class	Gov Rec GR DOLLARS	Gov Rec GR FTE	Gov Rec FED DOLLARS	Gov Rec FED FTE	Gov Rec OTHER DOLLARS	Gov Rec OTHER FTE	Gov Rec TOTAL DOLLARS	Gov Rec TOTAL FTE	Gov Rec One-Time DOLLARS
							0	0.0 0.0	
Total PS	0	0.0	0	0.0	0	0.0	0	0.0	
							0		
Total EE	0		0				<u>0</u>		0
Program Distributions Total PSD	0		0		518,749 518,749		518,749 518,749		0
Transfers Total TRF	0		0		0		0		0
Grand Total	0	0.0	0	0.0	518,749	0.0	518,749	0.0	0

RANK: ____14

Judiciary		Budget Unit 15001C					
Circuit Courts							
Tax Offset	(#1100023)	House Bill	12.320	_			
6. PERFORMA	ANCE MEASURES (If new decision item has an associate	ed core, separately ident	ify projected	performance with & without additional funding.)			
6a.	Provide an effectiveness measure.		6b.	Provide an efficiency measure.			
	N/A			N/A			
6c.	Provide the number of clients/individuals served,	if applicable.	6d.	Provide a customer satisfaction measure, if available.			
	Payments would be made to all 114 counties and the	e City of St. Louis		N/A			
7 STRATEGIE	ES TO ACHIEVE THE PERFORMANCE MEASUREMENT T	ARGETS:					
				inaccit accounts			
The increase s	pending authority will allow for the tax refunds that are interc	cepted for court debt to be	e paid to the c	ircuit courts.			

JUDICIARY REPORT 10 FY2017 GO	OVERNOR R	RECOMMEN	IDATION				DECISION ITI	EM DETAIL	
Budget Unit	FY 2015	FY 2015	FY 2016	FY 2016	FY 2017	FY 2017	FY 2017	FY 2017	
Decision Item	ACTUAL	ACTUAL	BUDGET	BUDGET	DEPT REQ	DEPT REQ	GOV REC	GOV REC	
Budget Object Class	DOLLAR FTE		DOLLAR	FTE	DOLLAR	FTE	DOLLAR	FTE	
CIRCUIT PERSONNEL									
Tax Offset Increase - 1100023									
PROGRAM DISTRIBUTIONS	0	0.00	0	0.00	518,749	0.00	518,749	0.00	
TOTAL - PD	0	0.00	0	0.00	518,749	0.00	518,749	0.00	
GRAND TOTAL	\$0	0.00	\$0	0.00	\$518,749	0.00	\$518,749	0.00	
GENERAL REVENUE	\$0	0.00	\$0	0.00	\$0	0.00	\$0	0.00	
FEDERAL FUNDS	\$0	0.00	\$0	0.00	\$0	0.00	\$0	0.00	
OTHER FUNDS	\$0	0.00	\$0	0.00	\$518,749	0.00	\$518,749	0.00	

RANK: ____15

Judiciary					Budget Unit	15001C						
Circuit Courts					_							
CASA Program Increase (#1100026)					House Bill	House Bill <u>12.320</u>						
1. AMOUNT OF	REQUEST											
	FY	['] 2017 Budget		FY 2017 Governor's Recommendation								
	GR	Federal	Other	Total		GR	Federal	Other	Total			
PS	0	0	0	0	PS	0	0	0	0			
EE	0	0	0	0	EE	0	0	0	0			
PSD	200,000	0	0	200,000	PSD	0	0	0	0			
TRF	0	0	0	0	TRF	0	0	0	0_			
Total	200,000	0	0	200,000	Total	0	0	0	0			
FTE	0.00	0.00	0.00	0.00	FTE	0.00	0.00	0.00	0.00			
Est. Fringe	0	0	0	0	Est. Fringe	0	0	0	0			
	udgeted in House I	Bill 5 except for	certain fringe	es	Note: Fringe	s budgeted in F	House Bill 5 ex	cept for certa	in fringes			
budgeted directl	y to MoDOT, Highv	vay Patrol, and	Conservation	7 .	budgeted dire	ectly to MoDOT	, Highway Pat	trol, and Cons	ervation.			
Other Funds:					Other Funds:							
2. THIS REQUE	ST CAN BE CATE	GORIZED AS										
	New Legislation				New Program		F	und Switch				
	Federal Mandate		_	Х	Program Expansion	_		Cost to Contin	ue			
	GR Pick-Up		_		Space Request	_	E	Equipment Re	placement			
	Pay Plan		<u> </u>		Other:							
	S FUNDING NEED				R ITEMS CHECKED IN #2	2. INCLUDE T	HE FEDERAL	OR STATE S	STATUTORY	OR		

Court Appointed Special Advocates (CASA) program recruit, train, supervise and evaluate volunteer advocates for abused and neglected children. Funds are used to increase the number of children that can be served in the circuit court and community thereby expediting the placement of children in safe and permanent homes and

increase the number of children that can be served in the circuit court and community thereby expediting the placement of children in safe and permanent homes and improving the quality of services offered directly to those children. Approximately 20% of the children in the Department of Social Services custody have a CASA volunteer. By increasing the dollars available to the local CASA offices, more volunteers could be trained to work the child abuse and neglect cases which increase the number of children served.

Section 476.777 RSMo

Judiciary		Budget Unit	: _15001C
Circuit Courts			
CASA Program Increase	(#1100026)	House Bill	<u>12.320</u>

4. DESCRIBE THE DETAILED ASSUMPTIONS USED TO DERIVE THE SPECIFIC REQUESTED AMOUNT. (How did you determine that the requested number of FTE were appropriate? From what source or standard did you derive the requested levels of funding? Were alternatives such as outsourcing or automation considered? If based on new legislation, does request tie to TAFP fiscal note? If not, explain why. Detail which portions of the request are one-times and how those amounts were calculated.)

The current appropriation to the Statewide CASA office is \$300,000. This request would increase the funding by \$200,000. This would double the funds that currently are made available to the local CASA offices.

5. BREAK DOWN THE REQUEST BY BUDGET OBJECT CLASS, JOB CLASS, AND FUND SOURCE. IDENTIFY ONE-TIME COSTS.									
	Dept Req	Dept Req	Dept Req						
	GR	GR	FED	FED	OTHER	OTHER	TOTAL	TOTAL	One-Time
Budget Object Class/Job Class	DOLLARS	FTE	DOLLARS	FTE	DOLLARS	FTE	DOLLARS	FTE	DOLLARS
							0	0.0	
							0	0.0	
Total PS	0	0.0	0	0.0	0	0.0	0	0.0	0
							_		
							0		
Total EE	0		0		0		0		0
Program Distributions	200,000						200,000		
Total PSD	200,000						200,000		0
			_		_		,		_
Transfers									
Total TRF	0		0		0		0		0
Grand Total	200,000	0.0	0	0.0	0	0.0	200,000	0.0	0

RANK: ____15___

Judiciary			_	Budget Unit	15001C				
Circuit Courts CASA Program Increase		(#1100026)	- -	House Bill	12 320				
CASA Frogram merease		(#1100020)	-		12.020				
	Gov Rec	Gov Rec	Gov Rec	Gov Rec	Gov Rec	Gov Rec	Gov Rec	Gov Rec	Gov Rec
	GR	GR	FED	FED	OTHER	OTHER	TOTAL	TOTAL	One-Time
Budget Object Class/Job Class	DOLLARS	FTE	DOLLARS	FTE	DOLLARS	FTE	DOLLARS	FTE	DOLLARS
							0	0.0	
							0	0.0	
Total PS	0	0.0	0	0.0	0	0.0	0	0.0	C
							0		
							0		
Total EE							<u>0</u>		
Total EE	•		Ū		ŭ		Ū		•
Program Distributions							0		
Total PSD	0		0		0		0		
Transfers									
Total TRF	0		0		0		0		C
Grand Total	0	0.0	0	0.0	0 0	0.0	0	0.0	C

RANK: ____15

Judiciary					Budget Unit	15001C	_
Circuit Courts				(#4400000)	Haves Bill	40 200	
CASA Program	i increase			(#1100026)	House Bill	12.320	
6. PERFORMA	NCE MEASURES	(If new decis	ion item has	an associated core, sepa	arately identi	fy projected	d performance with & without additional funding.)
6a.	Provide an effe	ectiveness r	neasure.			6b.	Provide an efficiency measure.
		Number of	Number of			N/A	·
		Children		Percentage of Children			
		Served by	DSS	served by CASA in DSS			
	Fiscal Year	CASA	Custody	Custody			
	2009	2,216	14,256	15.54%			
	2010	2,231	14,776	15.10%			
	2011	2,450	15,738	15.57%			
	2012	2,208	16,487	13.39%			
	2013	3,221	17,153	18.78%			
	2014	3,309	18,290	18.09%			
	2015	4,052	19,384	20.90%			

NEW DECISION ITEM

RANK: 15

Judiciary	Budget Unit 15001C
Circuit Courts	
CASA Program Increase (#1100026)	House Bill <u>12.320</u>
	_

6c. Provide the number of clients/individuals served, if applicable.

	CY2	2010	CY2	2011	CY2012		CY2013		CY 2014	
Circuit/County Serviced	Children Served	Active Volunteers								
3rd	44	9	28	N/A	39	9	43	11	38	9
5th	74	28	48	29	80	30	64	34	94	34
11th	60	42	68	49	76	48	70	80	68	54
14th	39	23	40	14	24	10	57	14	33	14
15th	82	39	87	N/A	92	34	83	28	91	27
Adair	62	49	68	48	55	41	**	**	**	**
S Cent MO	62	39	66	40	75	47	84	42	142	59
36th	52	12	56	11	58	14	53	11	76	18
37th	80	38	67	39	52	30	54	25	37	27
SEMO	89	49	69	35	47	27	44	32	63	36
SWMO	232	111	255	131	248	122	225	156	307	156
Clay	132	63	126	61	190	65	181	60	209	76
Douglass	36	21	49	23	54	17	63	23	57	14
Heart	57	30	76	39	102	55	81	46	16	57
Jackson	810	267	820	263	905	285	1,068	284	1035	371
Mid-Ozark	N/A	N/A	44	39	53	37	62	42	76	37
Voices	681	200	614	227	834	498	608	318	818	310
St Louis County	465	301	436	261	*	*	*	*	*	*
Dunklin	27	10	30	16	21	16	56	20	29	18
Franklin	77	38	85	38	80	43	106	55	139	66
Capital City	0	11	36	16	63	22	122	32	74	35
New-Mac	N/A	N/A	35	16	73	21	48	21	59	17
Jefferson	***	***	***	***	***	***	12	10	24	15

NEW DECISION ITEM

RANK: _____15____

Judiciary						Budget Unit	15001C	_			
Circuit Courts											
CASA Program	Increase			(#1100026)		House Bill	12.320				
1	Totals	2 161	1,380	2 202	1,395	2 221	1 471	2 194	1 244	3596	1421
	Totals	3,161	·	3,203	•	3,221	1,471	3,184	1,344	ანში	1421
	*St. Louis County	merged facili	ties with Voic	es in CY 2012	<u>.</u> .						
	**Adair county sto	pped operation	ons in CY 201	13.							
	***Jefferson count	ty opened in (CY 2013.								
	Provide a custo available.			,	TAROUTO:						
	S TO ACHIEVE TH										
Funds would be	given to the State	wide CASA o	office to be all	ocated to the l	local CASA	programs throu	gh the curren	t application	process.		

JUDICIARY REPORT 10 FY2017 G	OVERNOR R	RECOMMEN	IDATION				DECISION ITI	EM DETAIL
Budget Unit	FY 2015	FY 2015	FY 2016	FY 2016	FY 2017	FY 2017	FY 2017	FY 2017
Decision Item	ACTUAL	ACTUAL	BUDGET	BUDGET	DEPT REQ	DEPT REQ	GOV REC	GOV REC
Budget Object Class	DOLLAR	FTE	DOLLAR	FTE	DOLLAR	FTE	DOLLAR	FTE
CIRCUIT PERSONNEL								
CASA Program Increase - 1100026								
PROGRAM DISTRIBUTIONS	0	0.00	0	0.00	200,000	0.00	0	0.00
TOTAL - PD	0	0.00	0	0.00	200,000	0.00	0	0.00
GRAND TOTAL	\$0	0.00	\$0	0.00	\$200,000	0.00	\$0	0.00
GENERAL REVENUE	\$0	0.00	\$0	0.00	\$200,000	0.00		0.00
FEDERAL FUNDS	\$0	0.00	\$0	0.00	\$0	0.00		0.00
OTHER FUNDS	\$0	0.00	\$0	0.00	\$0	0.00		0.00

Judiciary
Circuit Courts
Trial Courts

1. What does this program do?

The trial courts are responsible for adjudicating cases involving:

- Adoptions
- Adult abuse/child protection
- Child support
- Civil actions
- Conservatorships
- Decedents' estates
- Domestic relations
- Felonies, misdemeanors and infractions
- Garnishment and execution

- Guardianships
- Involuntary detention petition
- Juveniles (including child abuse and neglect)
- Mental health proceedings
- Ordinance violations (when heard on trial de novo or by an associate judge)
- Paternity
- Small claims
- Traffic
- Treatment court admission

Adjudication of cases involves the judges and commissioners scheduling and managing cases to meet the time standards guidelines, hearing and ruling on motions, hearing testimony, presiding over bench and jury trials, ruling on cases and hearing post-disposition activities such as probation violations. Adjudication of cases for the clerks involves filing all pleadings, preparing orders, warrants, certified forms, collecting and disbursing over \$200 million in court fines/fees, sound recording associate court proceedings, assisting pro se parties where allowed by law, issuing garnishments, maintaining indexes for the use of the public to locate cases and reporting criminal and traffic dispositions to central repositories.

Judiciary	
Circuit Courts	
Trial Courts	-

Personnel expenses are 95% of the program budget and include salaries of judges, commissioners, clerks, court reporters and other support personnel.

In addition:

- Section 488.2250, RSMo, obligates the state to pay transcription fees for: transcripts of testimony required by the judge; transcripts of criminal trials in which an indigent defendant appeals; pleas and sentences for class A & B felonies where a motion is filed under Supreme Court Rule 24.035; and, transcripts of preliminary hearings in homicide cases for indigents.
- Section 494.455, RSMo, provides that, if a county increases juror compensation from \$6 to \$12 a day from local funds, the state will add another \$6. This results in \$18 per juror per day served. Currently, there are 76 counties that qualify for the reimbursement.
- Section 476.803, RSMo, provides that, "the courts shall appoint qualified interpreters and translator in all legal proceedings in which the non-English speaking person is a party or a witness."
- Section 485.075, RSMo, provides that in the absence of the official reporter of any circuit judge because of illness or physical incapacity to perform his/her duties, the judge may appoint a temporary reporter, who shall perform the same duties and receive the same compensation as provided for the regular reporter for the time served by the appointee as temporary reporter, to be paid upon certification of the judge making such appointment.
- Section 476.385, RSMo also authorized the Supreme Court of Missouri to establish a centralized bureau to accept pleas of not guilty or pleas of guilty along with payment of fines and court costs for violations of offenses listed on the uniform fine schedule.
- Section 479.500, RSMo obligates that, traffic judges shall be licensed to practice and shall receive from the state as annual compensation an amount
 equal to one-third of the annual compensation of an associate circuit judge. Traffic judges shall not be considered state employees and shall not be
 members of the state employees' or judicial retirement system or be eligible to receive any other employment benefit accorded state employees or judges.
- 2. What is the authorization for this program, i.e., federal or state statute, etc.? (Include the federal program number, if applicable.)

Federal: Title II of the Americans with Disabilities Act, Federal Executive Order 13166, Title VI of the Civil Rights Act of 1964, Title VI regulations

State: Missouri Constitution article I, section 14 and article V; Chapters 211, 476, 478, 483, 485, 487, 488, 491, 494, RSMo.; §494.555 and §488.2250, RSMo; Family Preservation Support Act (1993); Adoption and Safe Families Act (1997).

Judiciary		
Circuit Courts		
Trial Courts		

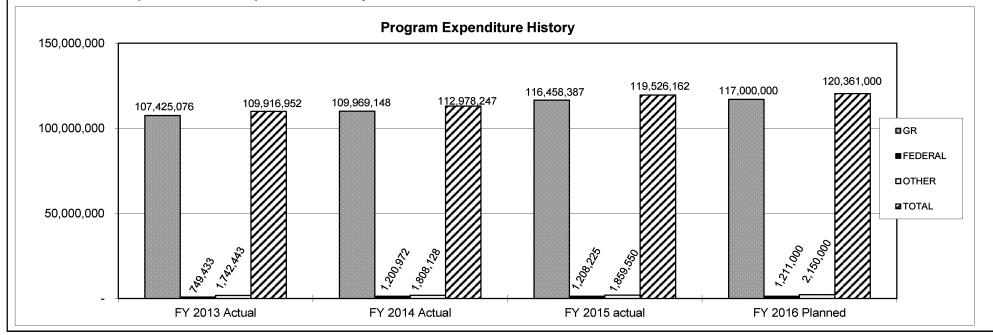
3. Are there federal matching requirements? If yes, please explain.

No.

4. Is this a federally mandated program? If yes, please explain.

Title II of the Americans with Disabilities ACT (ADA) mandates that state and local governments ensure persons with disabilities are not precluded from services, programs or activities. The ADA requires the entity to furnish appropriate services or auxiliary aids at no expense to the person with a disability. The U.S. Supreme Court's decision in Tennessee v. Lane, 541 US 509 (U.S. 2004) upheld as constitutional the provisions of Title II of the ADA that allows private citizens to bring suits for money damages against the state for failing to provide reasonable access to the courts, costing the state and counties more than \$970,000. Recipients of federal assistance must comply with Title VI of the Civil Rights Act of 1964 that prohibits discrimination, including discrimination on the basis of national origin.

5. Provide actual expenditures for the prior three fiscal years.

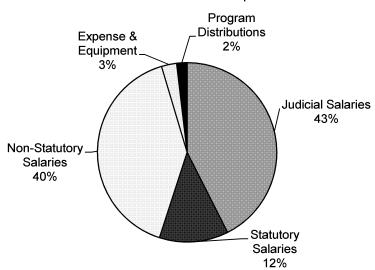


Judiciary

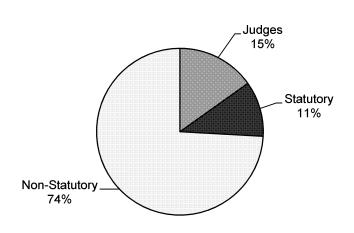
Circuit Courts

Trial Courts

FY 2016 Planned Expenditures



FY 2016 FTE Breakdown



6. What are the sources of the "Other " funds?

Third Party Liability Fund Domestic Relations Resolution Fund State Courts Administration Revolving Fund Circuit Court Escrow Fund

J	ud	ic	ia	ry

Circuit Courts

Trial Courts

7a. Provide an effectiveness measure.

Clearance rates equal cases disposed divided by cases filed in a year.

Clearance Rates: FY 11 - FY 15								
	FY 2011	FY 2012	FY 2013	FY 2014	FY 2015			
Civil	1.00	1.00	1.01	1.01	0.99			
Criminal	1.00	0.97	1.01	0.98	1.02			
Probate	0.90	0.87	0.94	0.92	0.91			
TOTAL	0.99	0.98	1.00	0.99	1.00			

Annual Disbursements: FY 11 - FY 15									
Paid To	FY 2011	FY 2012	FY 2013	FY 2014	FY 2015				
State	\$31,877,686	\$30,769,750	\$31,539,662	\$29,707,221	\$28,297,339				
Counties	\$54,370,037	\$54,995,733	\$53,963,938	\$50,658,945	\$49,539,213				
Municipalities	\$2,884,351	\$3,212,908	\$3,198,608	\$2,769,379	\$1,558,904				
Other	\$217,116,490	\$238,832,734	\$233,921,589	\$208,477,818	\$212,033,162				
Refunds	(\$46,477,138)	(\$78,500,692)	(\$47,499,352)	(\$47,471,413)	(\$45,577,601)				
Grand Total	\$259,771,427	\$249,310,433	\$275,124,445	\$244,141,950	\$245,851,017				

Judiciary		
Circuit Courts		
Trial Courts		

7b. Provide an efficiency measure.

	Standard for Age of Case at	Actual Performance Standards						
Time Standard Category	Disposition in the State	FY 2011	FY 2012	FY 2013	FY 2014	FY 2015		
Circuit Civil	the otate	112011	1 1 2012	1 1 2010	11 2014	1 1 2010		
In 24 months	90%	88%	87%	87%	85%	85%		
In 30 months	95%	92%	91%	92%	91%	90%		
Domestic Relations								
In 10 months	90%	89%	88%	87%	87%	86%		
In 14 months	95%	94%	93%	93%	92%	92%		
Circuit Felony								
In 10 months	90%	85%	84%	83%	82%	81%		
In 14 months	95%	92%	91%	91%	90%	90%		
Associate Civil								
In 6 months	90%	85%	85%	86%	86%	86%		
In 12 months	95%	98%	97%	98%	98%	97%		
Associate Criminal								
In 6 months	90%	83%	83%	83%	84%	82%		
In 8 months	95%	91%	90%	90%	90%	88%		

7c. Provide the number of clients/individuals served (if applicable)

All 6,052,114 citizens of Missouri (2014 figures).

7d. Provide a customer satisfaction measure, if available.

N/A

CASE TYPE	FY	TUAL 1983 DISPOSED	FY	TUAL 1984 DISPOSED	FY	TUAL 1985 DISPOSED	FY	TUAL 1986 DISPOSED	FY	TUAL 1987 DISPOSED	FY	TUAL 1988 DISPOSED
CIRCUIT Civil Domestic Relations Felony Misdemeanor Municipal	31,019 54,919 16,597 3,020 3,491	33,999 55,150 16,580 3,077 3,614	32,406 56,042 15,957 3,017 3,370	30,728 53,933 16,112 2,990 3,414	36,138 56,751 15,898 3,120 3,418	31,763 54,086 5,679 2,613 4,026	37,162 58,297 17,501 3,368 3,361	35,331 54,475 15,847 2,826 3,395	37,074 58,533 18,206 3,856 3,382	36,330 54,687 17,491 3,186 3,284	35,180 62,679 19,629 2,944 4,303	35,364 55,375 18,667 2,874 3,873
Total	109,046	112,420	110,792	107,177	115,325	108,167	119,689	111,874	121,051	114,978	124,735	116,153
JUVENILE	20,451	20,520	19,720	19,301	17,787	18,174	19,130	18,752	19,906	19,037	21,120	20,710
ASSOCIATE Civil Small Claims Felony Misdemeanor *** Traffic Ordinance	89,870 18,663 26,080 56,207 371,719 36,098	82,124 17,231 25,978 49,969 368,043 31,874	92,939 19,106 25,578 60,231 346,043 33,732	91,646 17,572 25,072 56,100 341,918 31,336	98,790 19,717 26,053 65,739 386,039 38,514	90,744 18,316 23,745 58,772 376,965 34,005	107,858 20,801 27,586 69,187 384,500 41,425	104,958 18,955 25,914 63,679 370,224 39,672	114,254 20,982 30,811 74,716 409,694 46,848	112,113 23,320 27,865 68,973 387,131 45,330	121,703 20,702 32,248 84,139 391,845 53,718	108,383 19,600 29,064 74,911 379,815 48,929
Total	598,637	575,219	577,629	563,644	634,852	602,547	651,357	623,402	697,305	664,732	704,355	660,702
PROBATE Decedents/Supv. Decedents/Indep. Minors - est. Incap/Disabled est. Mental Health Proc. @ Prob Cause Pet.	7,144 1,301 1,102 2,342 2,194 0	7,851 805 1,003 1,494 2,182	6,757 1,734 1,144 2,348 1,293	7,133 1,249 1,142 1,575 1,384	6,374 2,063 968 2,606 1,251	6,693 1,550 1,090 1,640 1,289	6,073 2,270 1,237 2,797 1,568 0	6,465 2,008 922 1,864 1,578	5,799 2,717 1,307 2,856 1,529	6,331 2,182 1,053 2,023 1,842	5,630 2,923 1,324 2,768 1,638	5,866 2,472 1,151 2,001 1,315
Total	14,083	13,335	13,276	12,483	13,262	12,262	13,945	12,837	14,207	13,431	14,283	12,805
# Simple Probate	0	0	0	0	0	0	0	0	0	0	0	0
GRAND TOTAL	742,217	721,494	721,417	702,605	781,226	741,150	804,121	766,865	852,469	812,178	864,493	810,370
CHILD SUPPORT Open Accounts Payments	75,061 495,850 N OTES:		85,111 583,149		103,137 684,236		119,761 799,745		138,580 951,662		160,012 1,071,660	

NOTES:

***Beginning in FY 2000, traffic caseload does not include cases processed by the Fine Collection Center (FCC).

[@] Beginning January 1, 1999, started collecting probable cause petitions for sexually violent predators.

[#] Beginning January 1, 2012, projections calculated using the Simple Probate cases.

CASE TYPE	FY [*]	TUAL 1989 DISPOSED	FY [*]	TUAL 1990 DISPOSED	FY	TUAL 1991 DISPOSED	FY	TUAL 1992 DISPOSED	F	CTUAL / 1993 DISPOSED	FY [^]	TUAL 1994 DISPOSED
CIRCUIT Civil Domestic Relations Felony Misdemeanor Municipal	35,841 63,629 21,009 1,940 4,897 127,316	36,774 57,462 19,710 2,246 4,958 121,150	38,352 69,298 22,793 1,876 4,364 136,683	35,191 63,662 20,039 1,566 4,364 124,822	35,838 75,526 23,056 1,782 4,551 140,753	33,389 67,797 21,909 1,571 4,001 128,667	35,233 82,197 26,043 2,312 4,597	34,718 76,119 24,682 2,017 4,314 141,850	32,190 83,764 25,559 2,636 5,625	34,382 81,124 24,825 2,319 5,178 147,828	31,654 86,002 26,405 2,941 5,257	35,487 89,510 24,374 2,987 6,098 158,456
Total	127,310	121,150	130,083	124,822	140,753	128,007	150,382	141,850	149,774	147,020	152,259	156,456
JUVENILE	21,303	20,222	21,969	21,253	21,814	21,179	22,634	21,854	24,408	23,562	25,737	25,561
ASSOCIATE Civil Small Claims Felony Misdemeanor **** Traffic Ordinance Total	124,240 23,460 35,077 85,771 376,001 47,397 691,946	115,886 21,250 31,726 77,530 369,558 51,952 667,902	117,415 22,581 38,359 96,048 357,577 53,088 685,068	108,506 20,574 34,761 84,075 353,533 52,518 653,967	122,031 23,186 37,983 87,918 362,667 46,810 680,595	110,585 20,934 33,511 77,103 349,193 47,511 638,837	116,524 22,334 40,308 97,715 389,290 41,860 708,031	122,864 22,051 37,956 90,829 370,290 43,606 687,596	106,741 20,337 37,928 86,011 335,942 27,856 614,815	125,732 22,205 38,704 87,351 346,876 * 39,171 * 660,039	104,117 20,154 41,166 86,872 350,903 15,092 618,304	113,410 20,627 37,701 83,446 347,217 16,055 618,456
	031,340	007,302	000,000	000,007	000,000	000,007	700,001	007,000	014,010	000,000	010,004	010,400
PROBATE Decedents/Supv. Decedents/Indep. Minors - est. Incap/Disabled est. Mental Health Proc. @ Prob Cause Pet.	5,312 2,961 1,201 2,775 2,049 0	5,589 2,742 1,083 1,824 2,120	5,242 3,166 1,228 2,841 2,167	5,517 2,762 1,095 2,024 2,267	4,620 3,027 1,335 2,798 2,323 0	5,172 2,987 1,018 2,069 2,355 0	7,956 1,374 2,820 1,944 0	7,909 1,060 2,070 1,841 0	4,314 3,210 1,463 2,828 1,932 0	4,717 3,090 1,156 2,322 1,895	3,778 2,987 1,404 2,486 1,906	4,583 3,210 1,142 2,387 1,918
Total	14,298	13,358	14,644	13,665	14,103	13,601	14,094	12,880	13,747	13,180	12,561	13,240
# Simple Probate	0	0	0	0	0	0	0	0	0	0	0	0
GRAND TOTAL	854,863	822,632	858,364	813,707	857,265	802,284	895,141	864,180	802,744	844,609	808,861	815,713
CHILD SUPPORT Open Accounts Payments	186,375 1,212,110 <u>NOTES:</u>		214,182 1,349,621		242,579 1,455,520		252,774 1,666,839		280,008 1,811,975		308,309 1,894,932	

For FY 92, supervised and independent estates are shown combined.

^{*} About 55,000 traffic and ordinance cases were transferred to the new St. Louis County traffic court beginning in 1993.

^{***}Beginning in FY 2000, traffic caseload does not include cases processed by the Fine Collection Center (FCC).

[@] Beginning January 1, 1999, started collecting probable cause petitions for sexually violent predators. # Beginning January 1, 2012, projections calculated using the Simple Probate cases.

CASE TYPE	FY	TUAL 1995 DISPOSED	ACTI FY 1 FILED [ACTU FY 19 FILED 1		ACTU FY 19 FILED 1		ACT FY 1 FILED [ACTI FY 2 FILED [
CIRCUIT Civil Domestic Relations Felony Misdemeanor Municipal	32,813 92,264 31,126 3,132 4,230	35,885 87,857 28,871 2,841 4,710	33,849 96,199 31,255 3,320 3,717	32,561 89,705 29,803 2,920 3,645	33,379 99,623 32,719 3,780 3,924	32,887 94,996 31,745 3,555 4,014	33,377 100,400 33,814 3,700 3,627	32,366 97,132 32,727 3,567 3,541	32,046 94,573 32,904 2,698 3,552	30,741 91,450 31,616 2,734 3,375	31,828 100,468 31,944 2,523 3,850	29,091 93,878 30,352 2,366 3,419
Total	163,565	160,164	168,340	158,634	173,425	167,197	174,918	169,333	165,773	159,916	170,613	159,106
JUVENILE	27,052	25,610	26,822	26,231	28,656	27,507	29,185	28,244	33,261	31,918	36,820	34,387
ASSOCIATE Civil Small Claims Felony Misdemeanor *** Traffic Ordinance	109,353 20,203 45,783 94,821 365,633 17,771	111,580 20,794 38,078 82,720 362,708 17,014	117,286 21,028 49,943 104,994 366,539 19,358	109,967 19,491 45,850 96,361 357,340 18,820	127,698 22,255 51,412 111,199 360,016 21,258	122,292 21,741 48,354 102,364 353,473 20,312	126,219 19,822 53,989 120,236 385,513 18,808	126,569 20,160 49,686 107,856 372,969 18,484	128,138 19,388 47,985 120,689 414,574 20,180	123,455 18,619 48,015 114,819 405,564 19,284	128,695 19,854 49,567 123,014 379,848 17,811	127,012 19,134 46,200 114,739 368,683 17,677
Total	653,564	632,894	679,148	647,829	693,838	668,536	724,587	695,724	750,954	729,756	718,789	693,445
PROBATE Decedents/Supv. Decedents/Indep. Minors - est. Incap/Disabled est. Mental Health Proc. @ Prob Cause Pet.	3,354 2,686 1,528 2,566 1,822	3,867 2,876 1,339 2,087 1,985	3,192 2,716 1,533 2,554 1,877	3,534 2,768 1,133 2,266 1,902	3,241 2,746 1,695 2,409 2,050	3,114 2,687 1,365 2,105 2,047	3,039 2,810 1,926 2,510 2,233 0	3,053 2,581 1,341 2,169 2,197	2,862 2,939 2,098 2,709 2,377	3,025 2,686 1,337 2,182 2,360 3	2,808 2,817 2,343 2,658 2,330 38	2,978 2,813 1,501 2,273 2,216 21
Total	11,956	12,154	11,872	11,603	12,141	11,318	12,518	11,341	12,998	11,593	12,994	11,802
# Simple Probate	0	0	0	0	0	0	0	0	0	0	0	0
GRAND TOTAL	856,137	830,822	886,182	844,297	908,060	874,558	941,208	904,642	962,986	933,183	939,216	898,740
CHILD SUPPORT Open Accounts Payments	327,243 2,023,793 NOTES:		363,324 2,234,979		390,991 2,432,909		2,544,850		** 2,613,304		** 1,581,921	

^{**} With the transition to the Missouri Automated Child Support System, comparable data is not readily available.

^{***}Beginning in FY 2000, traffic caseload does not include cases processed by the Fine Collection Center (FCC).

[@] Beginning January 1, 1999, started collecting probable cause petitions for sexually violent predators.

[#] Beginning January 1, 2012, projections calculated using the Simple Probate cases.

CASE TYPE	ACT FY 2 FILED [ACT FY 2 FILED [UAL 2003 DISPOSED		UAL 2004 DISPOSED		UAL 2005 DISPOSED	ACTU FY 2 FILED	
CIRCUIT Civil Domestic Relations Felony Misdemeanor Municipal	31,792 99,808 32,228 2,688 4,308	31,189 100,465 30,405 2,492 3,484	33,087 102,956 36,519 2,418 3,856	29,873 101,297 33,521 2,480 3,699	35,124 106,358 38,298 2,644 4,106	31,237 105,917 36,604 2,591 3,576	35,275 109,753 39,231 1,601 3,321	33,702 106,552 37,885 1,621 3,255	36,197 109,646 38,619 1,394 2,765	35,729 109,349 37,645 1,431 2,451	41,619 109,987 41,361 1,494 2,909	36,710 107,743 39,767 1,516 2,753
Total	170,824	168,035	178,836	170,870	186,530	179,925	189,181	183,015	188,621	186,605	197,370	188,489
JUVENILE	37,411	35,530	36,920	36,609	37,198	25,325	32,650	26,874	31,471	27,783	27,484	25,936
ASSOCIATE Civil Small Claims Felony Misdemeanor *** Traffic Ordinance	132,435 18,966 52,240 122,617 303,711 19,820	130,294 19,070 46,582 113,332 296,313 18,398	146,648 18,356 57,762 125,227 255,469 18,652	140,446 18,403 52,555 121,820 260,240 18,202	162,388 17,466 55,216 128,506 257,189 21,105	155,532 17,457 54,217 124,134 252,769 20,601	177,442 16,122 54,617 133,882 239,645 18,888	175,898 16,415 54,009 125,848 232,557 17,771	175,443 16,057 54,607 132,302 231,890 18,138	177,960 15,895 53,390 125,787 230,576 18,189	15,704 58,775 137,690 214,153 18,518	18,316
Total	649,789	623,989	622,114	611,666	641,870	624,710	640,596	622,498	628,437	621,797	622,759	614,948
PROBATE Decedents/Supv. Decedents/Indep. Minors - est. Incap/Disabled est. Mental Health Proc. @ Prob Cause Pet.	2,670 2,791 2,952 2,893 2,669 46	2,770 2,586 1,735 2,332 2,577 24	2,555 2,829 2,721 2,931 2,388 18	2,619 2,641 1,852 2,335 2,697	2,602 2,827 3,052 2,800 2,431 26	2,688 2,756 2,168 2,457 2,386 16	2,358 2,847 3,274 3,102 2,103 20	2,711 3,140 2,472 2,655 2,180	2,349 2,758 3,518 2,986 2,195 36	2,928 2,797 2,226 2,790 1,986 12	2,314 2,609 4,743 3,068 2,264	2,350 2,716 3,069 2,525 1,962
Total	14,021	12,024	13,442	12,156	13,738	12,471	13,704	13,170	13,842	12,739	15,024	12,627
# Simple Probate	0	0	0	0	0	0	0	0	0	0	0	0
GRAND TOTAL	872,045	839,578	851,312	831,301	879,336	842,431	876,131	845,557	862,371	848,924	862,637	842,000
CHILD SUPPORT Open Accounts Payments	** 287,301 NOTES:		** **		** **		** **		** **		** **	

^{**} With the transition to the Missouri Automated Child Support System, comparable data is not readily available.

^{***}Beginning in FY 2000, traffic caseload does not include cases processed by the Fine Collection Center (FCC).

[@] Beginning January 1, 1999, started collecting probable cause petitions for sexually violent predators.

[#] Beginning January 1, 2012, projections calculated using the Simple Probate cases.

CASE TYPE		UAL 2007 DISPOSED		UAL 2008 DISPOSED		UAL 2009 DISPOSED	FY	UAL 2010 DISPOSED		UAL 2011 DISPOSED	ACTI FY 2 FILED	
CIRCUIT Civil Domestic Relations Felony Misdemeanor	33,394 103,472 42,177 1,855	35,670 101,390 39,852 1,682	34,870 106,021 42,043 2,092	34,425 103,113 41,984 2,122	35,722 108,638 41,302 2,102	35,559 112,274 43,705 2,313	34,788 110,286 41,273 2,158	35,767 112,120 41,511 2,315	34,253 110,536 40,879 1,573	33,733 108,180 40,537 1,855	33,284 111,922 44,207 1,331	33,424 108,940 41,956 1,537
Municipal Total	2,432 183,330	2,599 181.193	2,215 187,241	2,078 183,722	2,036 189,800	2,106 195,957	2,378 190.883	2,119 193,832	2,158 189,399	2,204 186,509	2,406 193.150	2,116 187,973
	,	,	·	,	,		17,358	14,868	17,470	14,294	,	
JUVENILE	23,230	21,289	18,006	15,660	17,588	14,757	17,336	14,000	17,470	14,294	17,687	14,373
ASSOCIATE Civil Small Claims Felony Misdemeanor *** Traffic Ordinance	199,855 15,493 57,721 133,017 178,646 18,375	185,116 15,027 58,185 131,957 183,105 18,389	233,444 14,332 56,537 129,012 157,628 20,481	218,221 14,501 56,817 129,007 157,831 20,291	243,192 13,697 53,267 122,254 158,506 18,575	248,341 13,968 55,641 125,252 156,716 18,560	228,188 12,301 54,126 113,691 150,977 17,219	230,117 12,326 54,254 119,121 157,815 18,042	222,572 10,886 54,427 109,052 141,922 20,247	227,028 11,050 53,403 111,428 140,311 19,037	211,413 11,193 58,524 112,879 144,716 20,990	213,808 10,896 56,158 110,973 140,081 20,511
Total	603,107	591,779	611,434	596,668	609,491	618,478	576,502	591,675	559,106	562,257	559,715	552,427
PROBATE Decedents/Supv. Decedents/Indep. Minors - est. Incap/Disabled est. Mental Health Proc. Prob Cause Pet.	2,041 2,805 3,751 3,169 2,297 21	2,174 2,563 3,252 2,361 2,425 7	2,038 2,761 3,547 3,006 2,151 23	2,109 2,582 2,794 2,420 1,997 15	1,917 2,556 3,307 3,038 2,082 23	2,022 2,650 2,944 2,378 1,731 21	1,810 2,622 3,391 3,104 2,044 20	1,909 2,529 2,995 2,351 2,032	1,812 2,559 3,612 3,093 1,548 20	1,872 2,473 2,882 2,389 1,777 29	1,771 2,588 3,788 3,212 1,377 30	1,848 2,372 3,090 2,455 1,301 16
Total	14,084	12,782	13,526	11,917	12,923	11,746	12,991	11,835	12,644	11,422	12,766	11,082
# Simple Probate	0	0	0	0	0	0	0	0	0	0	23,922	23,507
GRAND TOTAL	823,751	807,043	830,207	807,967	829,802	840,938	797,734	812,210	778,619	774,482	807,240	789,362
CHILD SUPPORT Open Accounts Payments	** **		** ** NOTES:		** **		** **		** **		** **	

NOTES:

^{**} With the transition to the Missouri Automated Child Support System, comparable data is not readily available.

^{***}Beginning in FY 2000, traffic caseload does not include cases processed by the Fine Collection Center (FCC).

[@] Beginning January 1, 1999, started collecting probable cause petitions for sexually violent predators.

[#] Beginning January 1, 2012, projections calculated using the Simple Probate cases.

CASE TYPE		2013	ACTU FY 2	014	FY	TUAL 2015		st Projection 2016 OISPOSED	7-yr Forecast for FY FILED [
CASETTPE	FILED D	ISPOSED	FILED D	ISPOSED	FILED	DISPOSED	FILED I	DISPOSED	FILED L	JISPUSED
CIRCUIT Civil Domestic Relations Felony Misdemeanor Municipal	30,135 105,109 45,363 987 2,192	30,446 104,841 44,754 1,163 2,779	29,050 101,398 44,298 888 1,958	28,745 100,186 44,527 979 1,981	36,675 98,803 42,066 849 2,050	29,748 98,570 42,918 957 1,806	31,596 99,141 44,602 429 2,059	27,523 96,685 43,971 527 2,073	31,545 95,681 45,020 162 1,940	26,000 93,606 44,984 231 2,001
Total	183,786	183,983	177,592	176,418	180,443	173,999	177,827	170,778	174,349	166,822
JUVENILE	17,073	14,236	16,772	13,586	16,445	15,126	16,485	14,246	16,244	14,249
ASSOCIATE Civil Small Claims Felony Misdemeanor *** Traffic Ordinance	201,814 10,457 56,060 111,976 139,462 19,504	205,409 10,803 57,179 113,687 140,120 19,872	178,370 9,737 55,250 111,206 130,519 20,566	184,633 9,656 54,988 108,648 127,253 19,733	157,657 9,378 53,071 101,154 117,508 19,158	162,106 9,598 52,931 103,470 122,426 19,116	152,315 8,448 55,431 102,409 116,749 20,566	157,164 8,514 54,524 101,221 117,220 20,108	137,405 8,053 54,974 101,579 110,877 20,812	143,198 8,181 54,590 99,515 110,692 20,285
Total	539,273	547,070	505,648	504,911	457,926	469,647	455,918	458,751	433,701	436,461
PROBATE Decedents/Supv. Decedents/Indep. Minors - est. Incap/Disabled est. Mental Health Proc. Prob Cause Pet.	1,741 2,526 3,942 3,125 1,570	1,766 2,321 2,843 2,470 1,278	1,714 2,576 3,748 3,164 1,715 21	1,658 2,351 2,845 2,386 1,622	1,763 2,709 4,189 3,233 1,767	1,821 2,469 3,482 2,555 1,600	1,686 2,639 4,238 3,244 1,503	1,669 2,302 3,194 2,524 1,376 9	1,682 2,651 4,366 3,261 1,525	1,647 2,301 3,269 2,559 1,283
Total	12,919	10,690	12,938	10,877	13,676	11,936	13,326	11,073	13,500	11,064
# Simple Probate	24,909	23,450	24,281	23,549	24,684	23,109	24,864	23,130	25,029	23,021
GRAND TOTAL	777,960	779,429	737,231	729,341	693,174	693,817	688,420	677,978	662,823	651,617
CHILD SUPPORT Open Accounts Payments	** **		** ** NOTES:		** **					

NOTES:

^{**} With the transition to the Missouri Automated Child Support System, comparable data is not readily available.

^{***}Beginning in FY 2000, traffic caseload does not include cases processed by the Fine Collection Center (FCC).

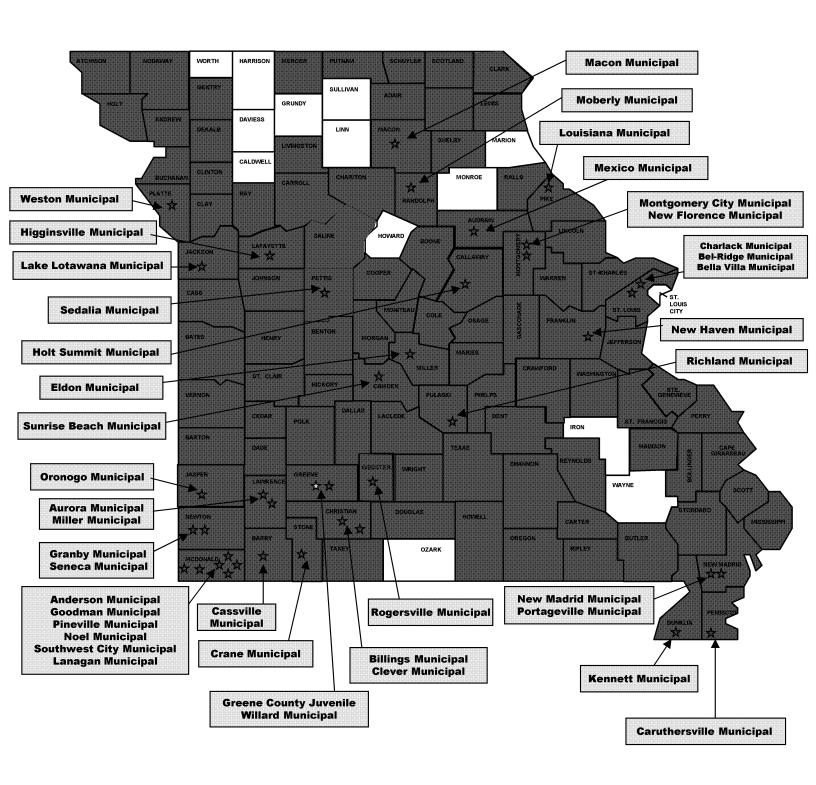
[@] Beginning January 1, 1999, started collecting probable cause petitions for sexually violent predators.

[#] Beginning January 1, 2012, projections calculated using the Simple Probate cases.

FINE COLLECTION CENTER

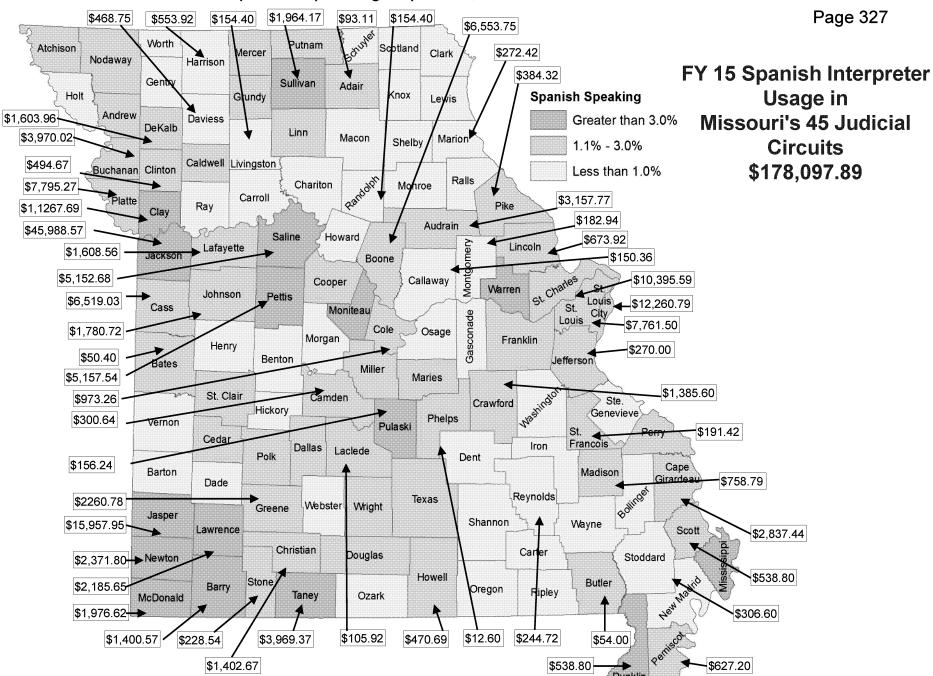
	FY 2000	FY 2001	FY 2002	FY 2003	FY 2004	FY 2005	FY 2006	FY 2007
Cases Filed	53,052	99,776	104,963	115,305	133,659	147,234	175,694	184,406
Cases Disposed by Guilty Plea	31,222	59,187	64,683	74,111	86,119	96,726	116,155	123,077
Cases Returned to County Due to Not Guilty Plea	9,710	16,288	20,663	25,064	30,042	34,373	39,351	38,890
Cases Returned to County Due to No Response	2,995	25,515	19,637	16,714	15,985	15,359	17,828	21,749
Total Cases Disposed	43,927	100,990	104,983	115,889	132,146	146,458	173,334	183,716
Cases Pending as of end of Fiscal Year	9,591	7,762	7,753	7,573	9,637	10,334	12,366	13,499
Clearance Rate	82.80%	101.22%	100.02%	100.51%	98.87%	99.47%	98.66%	99.63%
	<u>FY 2008</u>	FY 2009	FY 2010	FY 2011	FY 2012	FY 2013	FY 2014	FY 2015
Cases Filed	196,862	219,900	216,832	227,744	256,650	267,781	254,356	231,147
Cases Disposed by Guilty Plea	133,783	145,848	144,138	152,997	176,580	188,995	179,812	162,286
Cases Returned to County Due to Not Guilty Plea	39,742	43,691	44,831	42,835	46,496	45,901	43,491	39,956
Cases Returned to County Due to No Response	25,231	27,522	28,960	31,016	32,359	33,678	34,825	30,110
Total Cases Disposed	198,756	217,061	217,929	226,848	255,435	268,574	258,128	232,352
Cases Pending as of end of Fiscal Year	10,810	13,775	12,319	13,334	15,504	19,136	16,359	15,389
Clearance Rate	100.96%	98.71%	100.51%	99.61%	99.53%	100.30%	101.48%	100.52%

Counties Participating in Debt Collection As of 01/1/15



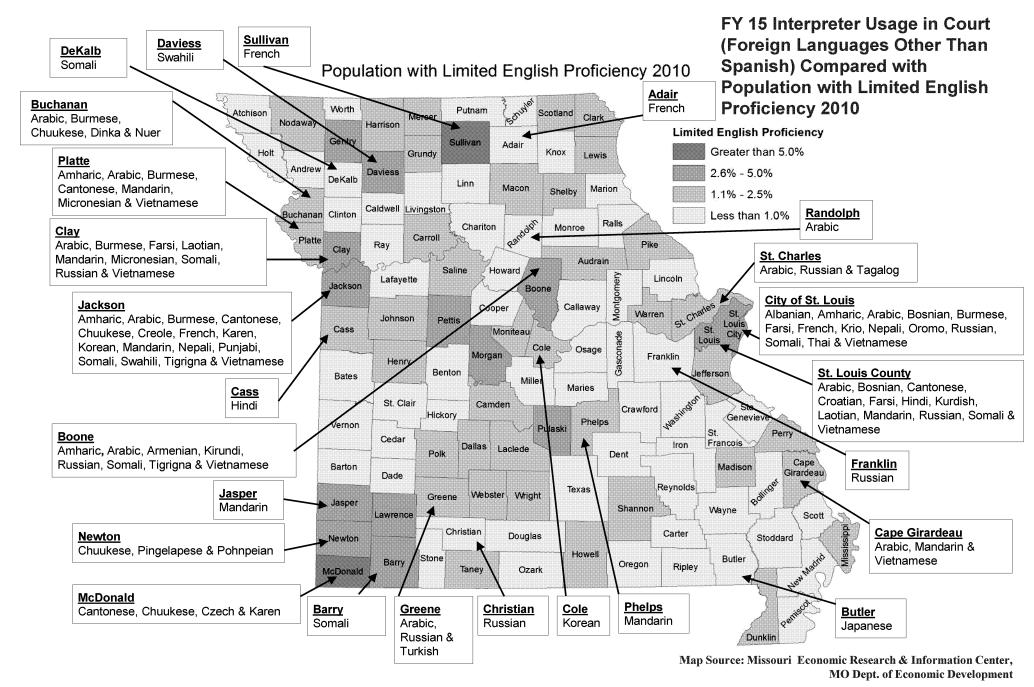


Spanish Speaking Population 2010



Map Source: Missouri Economic Research & Information Center, MO Dept. of Economic Development

Interpreter Information added by OSCA



Judiciary	
Circuit Courts	
Juvenile Justice	

	Circuit Courts	Total
GR	\$16,600,000	\$16,600,000
FEDERAL	\$150,000	\$150,000
OTHER	\$0	\$0
TOTAL	\$16,750,000	\$16,750,000

1. What does this program do?

- Missouri is composed of 45 circuits comprised of 114 counties and the City of St. Louis. Each circuit has a juvenile officer with deputy juvenile officers in many counties throughout the state. These 45 juvenile officers and their staff provide front line services for Missouri's juvenile courts and youth. The types of cases they deal with range from child abuse/neglect to violent juvenile delinquency.
- Juvenile staff are educated professionals performing supervisory level work in the enforcement and administration of juvenile justice activities for the judicial circuit. Juvenile staff are vested with the statutory authority to take charge of youth who come within the jurisdiction of the court. The Juvenile Officer is given the responsibility for the overall operation and administration of the juvenile office and detention center. Work involves administration activities such as caseload management and distribution, preparation of budget, payroll and grant applications, administering staff disciplinary procedures, conducting performance evaluations and acting as chief public relations officer.
- The juvenile staff are responsible for the supervision and programming for delinquent youth, for the protection of the community's public safety and the youth appearing for court hearings. Staff are also responsible for overseeing the protection of children from abuse and neglect from those who are providing care, custody and control of the child.
- Juvenile divisions report workload, assessment and outcome data for youth receiving informal and formal services. In addition, information on delinquency and the effectiveness of delinquency programming is reported.
- Standards for the Administration of Juvenile Justice require juvenile officers and support staff to screen and process juvenile court referrals and supervise youth.
- The Juvenile Detention Alternative Initiative (JDAI) is implemented within 16 circuits to promote change to policies, practices and programs in order to:
 - reduce reliance on secure confinement;
 - establish alternatives to detention:
 - improve public safety;
 - reduce racial disparities and bias;
 - save taxpayers' dollars; and
 - stimulate overall juvenile justice reforms.

Judiciary	
Circuit Courts	
Juvenile Justice	

1. What does this program do? Continued

- The Disproportionate Minority Contact (DMC) Initiative is a juvenile reform effort to reduce the over-representation of minority youth in the juvenile justice system. The program calculates the Office of Juvenile Justice and Delinquency Prevention (OJJDP) Relative Rate Index (RRI) to measure the over-representation of minorities in the juvenile justice system at 8 court contact points (referral, diverted, detention, charges filed, delinquency finding, probation, secure confinement, and transfer to adult court) for the 114 counties and the City of St. Louis.
- There are 19 secure juvenile detention centers in the state that are open 24 hours, 7 days per week. Nine centers are state funded and located in the 35 multi-county circuits, and require juvenile officers and detention aides to provide intake and supervision services at the youth/staff ratio established by Supreme Court Rule. Food service and clerical staff are also necessary for the daily operation of these facilities.
- 2. What is the authorization for this program, i.e., federal or state statute, etc.? (Include the federal program number, if applicable.)

Article V, MO Constitution; Chapters 211 and 487, RSMo; Family Preservation Support Act, 1993; Adoption and Safe Families Act, 1997

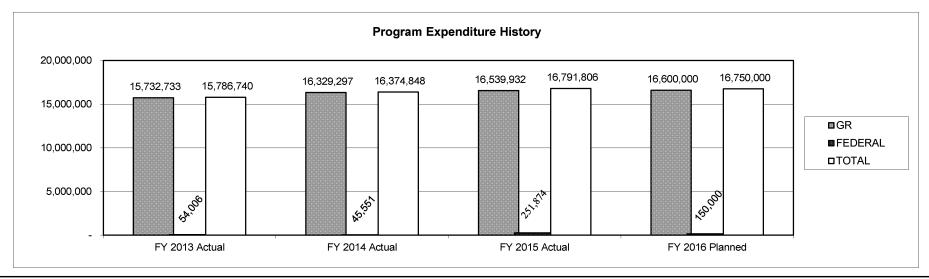
3. Are there federal matching requirements? If yes, please explain.

No.

4. Is this a federally mandated program? If yes, please explain.

No.

5. Provide actual expenditures for the prior three fiscal years.



Judiciary

Circuit Courts

Juvenile Justice

6. What are the sources of the "Other " funds?

N/A

7a. Provide an effectiveness measure.

FORMAL CASE FILINGS FOR ALL 45 CIRCUITS

(data combined by OSCA from the Justice Information System)

Cases Filed	CY 2009	CY 2010	CY 2011	CY 2012	CY 2013	CY 2014
Abuse and Neglect	5,957	6,582	6,424	6,810	6,950	7,671
Adoption	2,645	2,665	2,487	2,698	2,646	2,660
Termination of Parental Rights	1,004	1,021	1,060	1,157	1,092	1,224
Status Offenses	659	709	675	658	679	543
Delinquency	4,724	4,140	3,957	3,787	3,074	2,895
Jurisdiction Extended	2	1	2	0	5	1
Juvenile Other	0	3	8	8	9	8
Foster Care Re-Entry	n/a	n/a	n/a	n/a	n/a	10
**Motion to Modify	2,498	1,467	2,582	2,632	2,288	1,685
TOTALS	17,489	16,588	17,195	17,750	16,743	16,697

^{**} Missouri procedures do not allow a change to the case type within JIS when filing a Motion to Modify Previous Order of Disposition.

INFORMAL CASE PROCESS FOR ALL 45 CIRCUITS

(data compiled by OSCA from the Justice Information System)

Referral Received	CY 2009	CY 2010	CY 2011	CY 2012	CY 2013*	CY 2014*
Abuse and Neglect	14,486	15,038	15,374	17,013	16,021	17,059
Status Offenses'	14,479	14,946	13,875	13,990	14,878	14,971
Law Violations	37,783	32,149	27,987	28,592	21,111	19,504
Court Ordered Violations	1,343	1,673	1,337	1,295	1,235	1,131
TOTALS	68,091	63,806	58,573	60,890	53,245	52,665

^{*} Infractions, Municipal offenses and Court ordered violations are now listed as status offenses

RISK TO REOFFEND YOUTH CLASSIFICATION FOR ALL 45 CIRCUITS*

(data compiled by OSCA from the Justice Information System)

Level	CY 2010	CY 2011	CY 2012	CY 2013	CY 2014
High	2,800	2,437	2,299	2,090	2,011
Moderate	12,807	12,232	12,289	10,540	9,868
Low	4,402	4,227	4,325	3,663	3,413
TOTALS	20,009	18,896	18,913	16,293	16,293

Amounts refer to juveniles with referrals disposed in that calendar year.

RECIDIVISM RATE OF DELINQUENT YOUTH FOR ALL 45 CIRCUITS

(data compiled by OSCA from the Justice Information System)

CY 2010	CY 2011	CY 2012	CY 2013	CY 2014
29%	23%	24%	22%	21%

Judiciary	
Circuit Courts	
Juvenile Justice	

7b. Provide an efficiency measure.

The Missouri Department of Social Services (DSS) reimburses the county \$14/day for each juvenile held in detention. The number of detention days has decreased since JDAI was started in 2006.

	FY 2005*	FY 2011	FY 2012	FY 2013	FY 2014	FY 2015
Detention days	235,856	148,314	138,488	119,794	104,554	99,276
DSS payments	\$ 3,301,984	\$ 2,076,396	\$ 1,938,832	\$ 1,677,116	\$ 1,463,756	\$ 1,389,862

^{*}Year prior to the start of Juvenile Detention Alternative Initiative (JDAI) .

7c. Provide the number of clients/individuals served (if applicable)

Facility Program (CY 2014) State Funded

There are 9 multi-county secure detention facilities in Missouri (State Funded).

163 beds available for secure placement.

1,567 secure detention admissions.

Average daily population is **5.4** youth per secure detention facility.

Average length of stay is 13 days.

There are 3 multi-county non-secure court facilities in Missouri (State Funded).

70 beds available for non-secure placement.

132 non-secure admissions.

Average daily population is 14.3 youth per non-secure residential facility.

Average length of stay is 75.3 days.

Facility Program (CY 2014) County Funded

There are 10 county funded secure detention facilities in Missouri.

351 beds available for secure placement.

2.819 secure detention admissions.

Average daily population is 11.6 youth per secure detention facility.

Average length of stay is 14.4 days.

There are 3 county funded non-secure court facilities in Missouri.

101 beds available for non-secure placement.

*213 non-secure admissions.

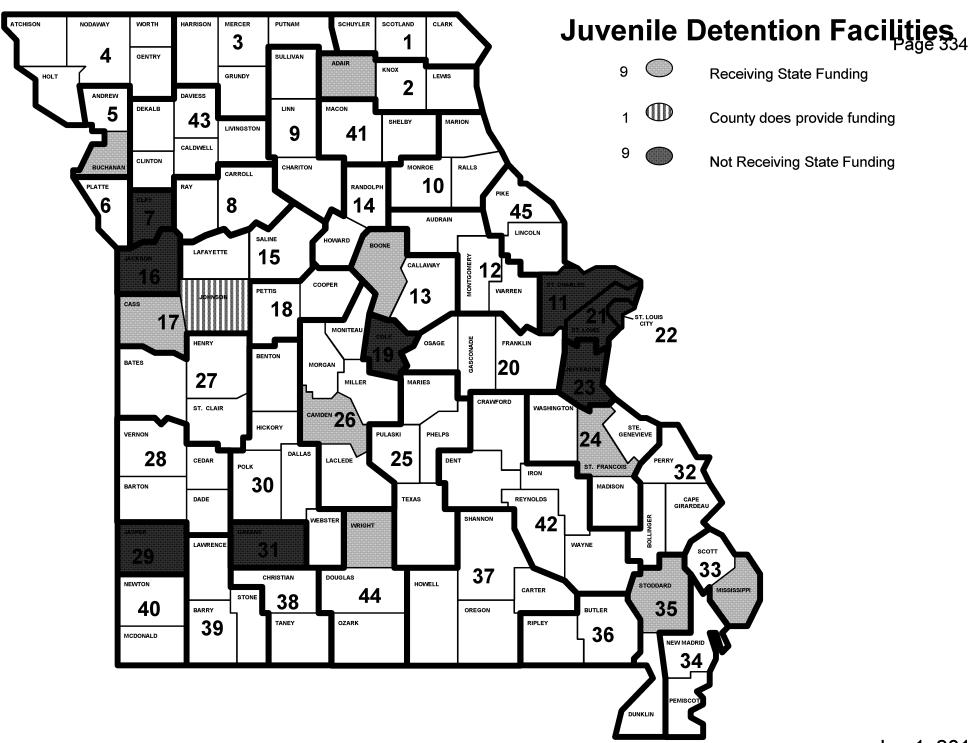
Average daily population is 14 youth per non-secure residential facility.

Average length of stay is 54 days.

*7th circuit does not enter data into JIS

7d. Provide a customer satisfaction measure, if available.

N/A



Judiciary

Circuit Courts

Permanency Planning

	Court Improvement	Total
GR	\$0	\$0
FEDERAL	\$495,000	\$495,000
OTHER	\$277,800	\$277,800
TOTAL	\$772,800	\$772,800

1. What does this program do?

The Missouri Permanency Planning Program started in 1997 in the 2nd and 23rd circuits and has developed into a statewide initiative. The program's mission is to provide for the safety and timely placement of abused and neglected children in permanent homes.

Congress has created three different grant programs to support juvenile court improvements for at-risk children and families to promote permanency. Each state's highest court is guaranteed a portion of these federal funds. Each grant program focuses in one area of permanency planning.

The Juvenile Court Improvement Project (JCIP) Steering Committee, Missouri's multidisciplinary task force, developed, implemented and monitors a strategic plan to progress towards outcomes and assist in developing future plans for Missouri's court improvement program.

Missouri courts participate in the Child and Family Services Review and the Title IV-E Foster Care Eligibility Review Process and assist in implementing any necessary related improvement plans. The goals of the strategic plans are:

- Improve court practice to increase engagement with foster parents, caregivers, and parties with language or distance barriers in court hearings; increase timeliness of these hearings and improve time to permanency.
- Promote court-agency collaborations in the use of data to ensure accountability for improved outcomes for children in the foster care system under the oversight of the Juvenile Court Improvement Project Steering Committee, including projects such as Fostering Court Improvement (FCI) in which each circuit focuses on their own local data and challenges.
- Evaluate data and outcomes to improve policy, procedure and initiatives for children in out-of-home placement and to prevent removal.
- Provide education on child welfare policy, procedures, and initiatives to multidisciplinary stakeholders that work with the œurts in the child welfare field.
- Provide education to attorneys who practice in child welfare cases and improve quality of legal representation for children, parents and agencies.
- Shorten the average length of stay for children in out-of-home care and reduce the amount of state and federal funds that would otherwise be necessary to support those children in out-of-home care.

Judiciary

Circuit Courts

Permanency Planning

2. What is the authorization for this program, i.e., federal or state statute, etc.? (Include the federal program number, if applicable.)

Adoption and Safe Families Act (1997) P.L. 105-89; Family Preservation and Support Act (1993); Promoting Safe and Stable Families Act (2001) P.L. 107-133; Chapter 211, RSMo. The Deficit Reduction Act of 2005 (P.L. 109-171) amends Section 438 to authorize the two new court improvement program grants for Federal FYs 2006 through 2010: Data Collection and Analysis Grant and Training Grant.

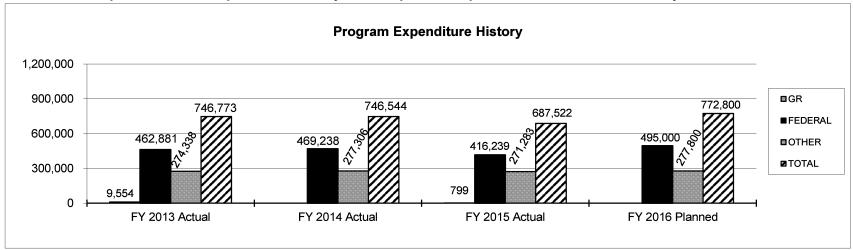
3. Are there federal matching requirements? If yes, please explain.

The grants require the State to provide a 25% match of the project budget.

4. Is this a federally mandated program? If yes, please explain.

No.

5. Provide actual expenditures for the prior three fiscal years and planned expenditures for the current fiscal year.



6. What are the sources of the "Other" funds?

Third Party Liability

Judiciary

Circuit Courts
Permanency Planning

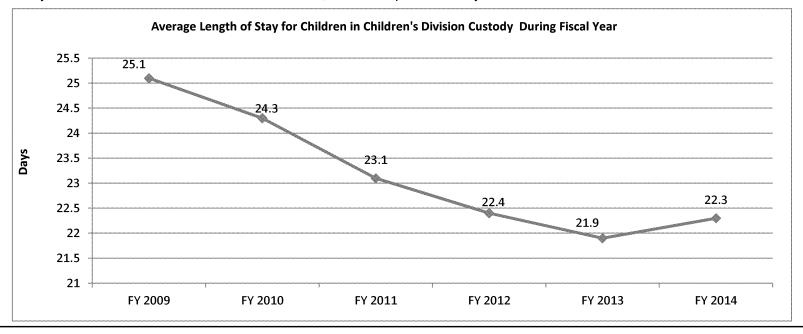
- -

7a. Provide an effectiveness measure.

PERCENTAGE OF CHILDREN IN CARE ON LAST DAY OF FISCAL YEAR						AR
Length of Stay	2010	2011	2012	2013	2014	2015
2 years or more	37%	29%	30%	30%	29%	30%
12-23 months	21%	27%	27%	29%	26%	30%
0-11 months	42%	44%	43%	41%	45%	40%

All FY15 data is preliminary as data is still being entered and may change once the Children's Division Annual Report is published.

Statewide, the percentage of children who had been in care two years or more continues to remain significantly low. Which is likely due, in part, to mandatory timeframes for court hearings in child abuse/neglect cases and other court and agency reform efforts. Many reforms were initiated as the result of HB 1453, which was passed in May 2004.



Judiciary

Circuit Courts

Permanency Planning

7b. Provide an efficiency measure.

The Permanency Award is given to circuits for successfully holding timely hearings in child abuse and neglect cases in which children removed from their homes are to be reunited with their families or are to be placed in another permanent home as soon as possible. The award started out going to those with at least 97% timeliness. Since 2010, the award was given to those averaging 100% for the entire year.

Permanency Award Data

FY	Total # Hearings	Hearings Held Timely	Percent	Number of Circuits Awarded
2006	34,762	32,051	92%	8
2007	36,212	34,380	95%	10
2008	36,619	35,520	97%	13
2009	37,691	36,874	98%	23
2010	38,211	37,525	98%	17
2011	40,144	39,298	98%	18
2012	41,761	40,820	98%	19
2013	43,240	42,334	98%	16
2014	46,962	45,883	98%	14

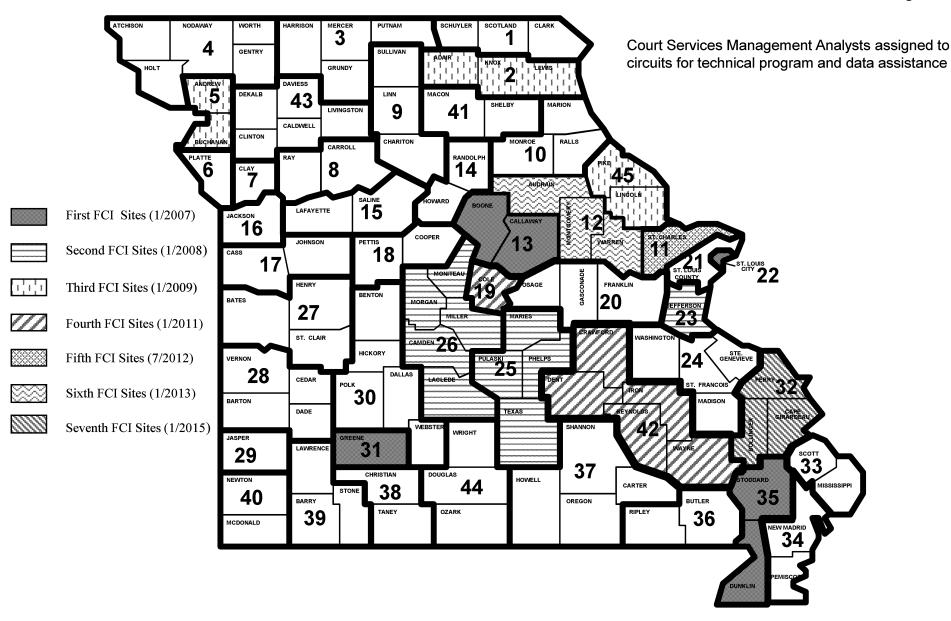
7c. Provide the number of clients/individuals served, if applicable.

	FY 2010	FY 2011	FY 2012	FY 2013	FY 2014	FY 2015
Children in the custody of the Children's Division and in out-of-home Care during the fiscal year	14,776	15,738	16,487	17,153	18,290	19,428
Children who entered care or re-entered care anytime during the fiscal year	5,937	6,216	6,273	6,436	7,035	7,121

Statewide, Missouri had experienced a steady decrease in the number of children and youth in care from 2002-2009. However, from 2009-2012, some circuits in Missouri saw a dramatic increase in the number of children entering care, as well as a decrease in the number of children who exit care. Missouri is working with state and national partners to address the factors associated with the increase in numbers and develop recommendations to enhance quality practices in order to reduce or limit the number of children in care.

7d. Provide a customer satisfaction measure, if available.

N/A



udiciary
Circuit Courts
Court Appointed Special Advocate (CASA)

	Circuit Court	Total
GR	\$300,000	\$300,000
STABILIZATION	\$0	\$0
OTHER	\$75,411	\$75,411
TOTAL	\$377,090	\$377,090

1. What does this program do?

Court Appointed Special Advocate (CASA) programs recruit, train, supervise and evaluate volunteer advocates for abused and neglected children. CASA volunteers, assigned to abuse or neglect cases by a judge, conduct thorough research on the background of the case, review documents, interview involved parties, report to the court with recommendations based on the best interest of the child and provide the judge with information that will help him or her make an informed decision. Funds are used to increase the number of children that can be served in the circuit court and community, thereby expediting the placement of children in safe and permanent homes and improving the quality of services offered directly to those children.

Each fiscal year, funding is distributed to approved CASA programs from the CASA fund with 15 percent of collections going to new programs and 85 percent going to existing programs. Also, Missouri CASA programs complete an application for funding from the state CASA office, which includes program policy reviews, financial reporting, and an accounting of past fund usage. Approved programs will receive at least \$5,000 from the state CASA office, but the goal is to at least give each program \$10,000 between the two awards. Programs can use these funds, as a match for Title IV-E funding for training of new volunteers; FY14 is our first year to use this match which will return 48.75% on eligible training dollars spent.

2. What is the authorization for this program, i.e., federal or state statute, etc.? (Include the federal program number, if applicable.)

The Missouri CASA Program is funded through a \$2.00 surcharge (deposited into the "Missouri CASA Fund") for domestic relations petitions filed in the circuit or associate circuit court as provided in §476.777, RSMo (2001).

3. Are there federal matching requirements? If yes, please explain.

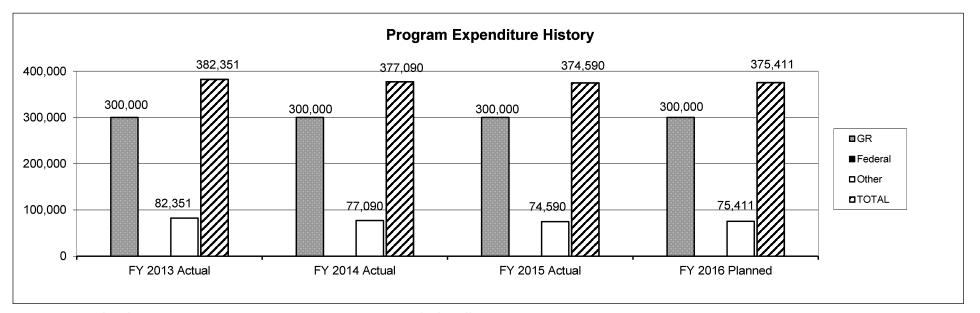
No.

4. Is this a federally mandated program? If yes, please explain.

No.

Judiciary	
Circuit Courts	
Court Appointed Special Advocate	(CASA)

5. Provide actual expenditures for the prior three fiscal years.



Note: The GR $\,$ funds represents a pass through to the statewide CASA office.

6. What are the sources of the "Other " funds?

Missouri CASA funds

Judiciary

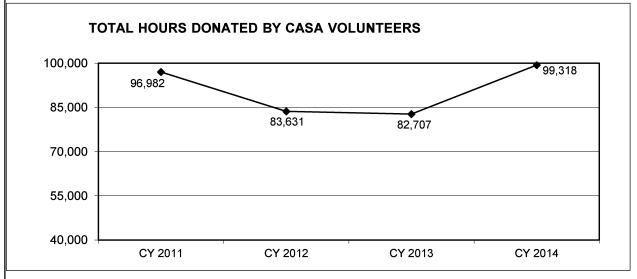
Circuit Courts

Court Appointed Special Advocate (CASA)

7a. Provide an effectiveness measure.

Fiscal Year	Number of Children Served by CASA	Number of Children in DSS Custody	Percentage of Children served by CASA in DSS Custody
2009	2,216	14,256	15.54%
2010	2,231	14,776	15.10%
2011	2,450	15,738	15.57%
2012	2,208	16,487	13.39%
2013	3,221	17,153	18.78%
2014	3,309	18,290	18.09%
2015	4.052	19 384	20.90%

7b. Provide an efficiency measure.



Note: In CY 2012 and CY 2013 there was a drop statewide in hours donated by volunteers. There also was a transition to the joint program in CY 2012 which led to new data collection methods.

Source: Missouri CASA Association

Judiciary	
Circuit Courts	
Court Appointed Special Advocate (CASA)	_

7c. Provide the number of clients/individuals served (if applicable).

CY2010 CY2011 CY2012 CY2013 CY 2014 Children Circuit/County Active Children Children Children Children Active Active Active Active Served Volunteers Serviced Served Volunteers Served Volunteers Served Volunteers Served Volunteers 3rd N/A 5th 11th 14th N/A 15th ** Adair S Cent MO 36th 37th **SEMO SWMO** Clay Douglass Heart 1.068 Jackson Mid-Ozark N/A N/A Voices St Louis County Dunklin Franklin Capital City N/A N/A New-Mac *** *** *** *** *** *** Jefferson 1,395 **Totals** 3,161 1,380 3,203 3.221 1,471 3.184 1,344

^{*}St. Louis County merged facilites with Voices in CY 2012.

^{**}Adair county stopped operations in CY 2013.

^{***}Jefferson county opened in CY 2013.

Judiciary	
Circuit Courts	
Court Appointed Special Advocate (CASA)	

- 7d. Provide a customer satisfaction measure, if applicable.
 - At least 80 percent of judges/commissioners, juvenile officers and CASA volunteers reported the CASA volunteer remains on the case until permanency is achieved.*
 - Nearly 80 percent of the CASA volunteers reported they usually interview foster parents, compared to 12 percent of guardians ad litem (GAL). Approximately 60 percent interview treatment providers, double the percentage reported by GALs. Close to 60 percent investigate alternative services, three times the percentage of GALs. About 70 percent find out how the child is doing in school, double the percentage of GALs.*
 - CASA volunteers reported they met with each child at least once a month. Close to 30 percent reported they met with the child weekly and a comparable number met with him/her twice a month.*
 - Nearly two-thirds of foster parents whose foster child(ren) had been assigned a CASA volunteer indicated CASA knew enough about the situation to make good recommendations.*

^{*} Reassessment of Court Proceedings in Foster Care and Adoption Cases, Office of State Courts Administrator, June 2004

Judiciary	
Circuit Court	
Domestic Relations Resolution	

1. What does this program do?

	Circuit Court	Total
GR	\$0	\$0
FEDERAL	\$0	\$0
OTHER	\$206,000	\$206,000
TOTAL	\$206,000	\$206,000

The "Domestic Relations Resolution Fund" is established through a \$3.00 surcharge assessed on civil cases as provided in §§452.554 and 452.552, RSMo. Moneys in this fund are used to pay costs for the following:

- The parenting handbook, created by §452.556, RSMo, helps to assure that parents receive basic, easy to read information regarding court processes and the court system. It is available in English, Spanish, Braille, large print and electronic format upon request. They are provided to each party of a dissolution or legal separation action, motion to modify, motion for family access order and motion for contempt.
- Helps with the creation and implementation of local circuit programs applicable to domestic relations cases. Examples of these programs include supervised
 visitation, exchange programs and alternative dispute resolution and education programs. The Missouri Family Court Committee oversees the Request for
 Proposals (RFP) process and allows circuits to apply for funds for more than one program.
- Funds partially support implementation and evaluation of unified family court projects in the 11th and 25th circuits. The programs are designed to provide unified case management to ensure that cases involving children and families are handled in a fair, timely, effective and cost-efficient manner.
- Funds partially support implementation of a child support court in the 11th, 40th and 45th circuits. This specialized court is focusing on the non-support offender and enhancing the parent/child relationship.
- Funds family court judicial bench book, which includes recent juvenile law changes, practice and procedures.

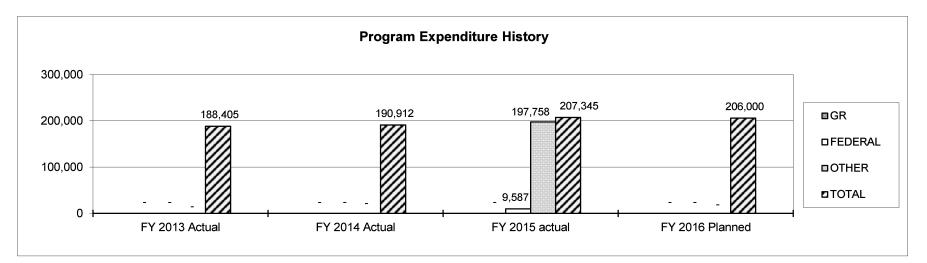
2. What is the authorization for this program, i.e., federal or state statute, etc.? (Include the federal program number, if applicable.) §§452.554, 452.556, and 452.552, RSMo

Judiciary

Circuit Court

Domestic Relations Resolution

- 3. Are there federal matching requirements? If yes, please explain. No.
- 4. Is this a federally mandated program? If yes, please explain. No.
- 5. Provide actual expenditures for the prior three fiscal years.



6. What are the sources of the "Other " funds?

Domestic Relations Resolution Fund

Judiciary	
Circuit Court	
Domestic Relations Resolution	

7a. Provide an effectiveness measure.

PROGRAMS AWARDED		FY 2	013	FY 20	014	FY 20	015
Program Name	Circuit	Projected to Serve	Actual	Projected to Serve	Actual	Projected to Serve	Actual
Education Programs for Parents and	7	NA	NA	600	1,376	NA	NA
Children	11	160	9	NA	NA	NA	NA
	28	NA NA	NA	25	0	NA	NA
	29	11	24	5	4	5	3
Self-Represented Litigants in Domestic Relations Cases	22	60	94	60	67	60	56
Supervised Access and Exchange	6	6	9	10	4	6	5
	11	25	6	NA	NA	NA	NA
	13	12	11	16	20	26	22
	15	41	59	NA	NA	65	212
	19	72	33	72	34	30	32
	22	101	115	24	91	24	70
	25	41	11	25	13	NA	NA
	29	6	8	50	9	30	13
	29 (#2)	28	26	8	5	5	7
	31 ′	NA	NA	73	41	NA	NA
	32	25	44	25	82	35	28
	45	24	20	20	16	20	14
Domestic Violence Programs	10	NA	NA	75	0	30	0
	21	500	581	800	1,618	600	937
	33	NA	NA	30	83	NA	NA
Publications	7	NA	NA	NA	NA	1320	1907
Other Programs and Services	11	160	9	18	23	15	16
	21	NA	NA	NA	NA	19	33
	23	80	119	67	113	52	51

N/A - Not Applicable (not funded) for that year.

Juai	ciary
Circ	uit Court
Dom	nestic Relations Resolution
7b.	Provide an efficiency measure.
	N/A
7c.	Provide the number of clients/individuals served (if applicable). See 7a.
7d.	Provide a customer satisfaction measure, if available. N/A

	d				

Circuit Courts

Single County Circuit Juvenile Court Personnel Reimbursement

	Circuit Court	Total
GR	\$7,575,441	\$7,575,441
FEDERAL	\$0	\$0
OTHER	\$0	\$0
TOTAL	\$7,575,441	\$7,575,441

1. What does this program do?

Juvenile and family court employees of the ten single county judicial circuits are paid by the county. Prior to this function being transferred to the judiciary, the office of administration reimbursed the 10 judicial circuits 25 percent of the expended 1997 personnel budgets. In accordance to §211.393, RSMo, the state may reimburse, subject to appropriation, the following percentages of such circuits' total juvenile court personnel budget expended for CY 1997, excluding the salary for the juvenile officer, and excluding all costs of retirement, health and other fringe benefits: thirty (30) percent beginning July 1, 2000 until June 30, 2001; forty (40) percent beginning July 1, 2001 until June 30, 2002; fifty (50) percent beginning July 1, 2002; however, no county shall receive any reimbursement from the state in an amount less than the greater of twenty-five (25) percent of their total juvenile court personnel budget expended for CY 1997. All reimbursements are pursuant to §211.393, RSMo. In FY 2007, this program was transferred in SB 870 from the Office of Administration to the judiciary.

			1997	2015				1997	2015
			Expended	Reimburse-				Expended	Reimburse-
	County	2014 Budget	Budget	ment		County	2014 Budget	Budget	ment
Circuit 6 -	Platte	\$448,017	\$198,813	\$68,837	Circuit 21 -	St. Louis Co	\$11,427,847	\$8,198,134	\$2,049,534
Circuit 7 -	Clay	\$2,164,259	\$1,381,736	\$345,434	Circuit 22 -	St. Louis City	\$10,416,741	\$7,370,946	\$1,842,737
Circuit 11 -	St. Charles	\$2,024,505	\$966,497	\$241,624	Circuit 23 -	Jefferson	\$961,092	\$530,183	\$132,546
Circuit 16 -	Jackson	\$13,280,759	\$9,952,482	\$2,488,121	Circuit 29 -	Jasper	\$822,591	\$390,811	\$97,703
Circuit 19 -	Cole	\$625,421	\$238,256	\$68,837	Circuit 31 -	Greene	\$2,022,299	\$960,277	\$240,069

2. What is the authorization for this program, i.e., federal or state statute, etc.? (Include the federal program number, if applicable.)

§§211.393 and 211.394, RSMo

3. Are there federal matching requirements? If yes, please explain.

No.

Jud	icia	ry
-----	------	----

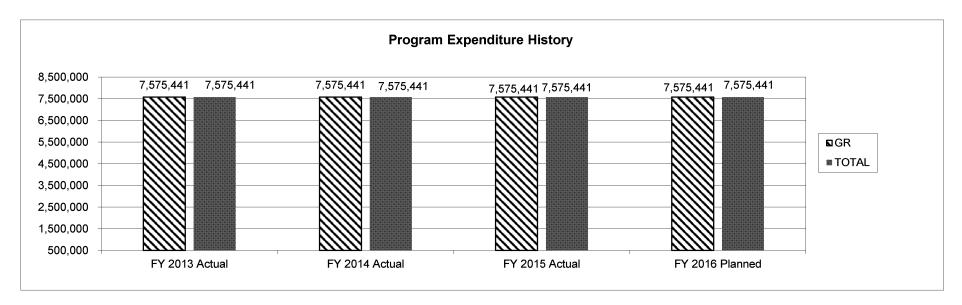
No.

Circuit Courts

Single County Circuit Juvenile Court Personnel Reimbursement

4. Is this a federally mandated program? If yes, please explain.
No.

5. Provide actual expenditures for the prior three fiscal years and planned expenditures for the current fiscal year.



6. What are the sources of the "Other " funds?

a. Provide an effectiveness measure.

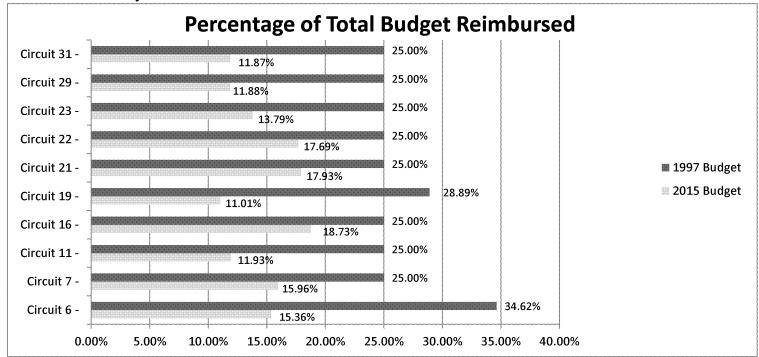
Compliance with statutes ensures counties receive authorized reimbursements.

Judiciary

Circuit Courts

Single County Circuit Juvenile Court Personnel Reimbursement

7b. Provide an efficiency measure.



County reimbursement has been completed by the statutory deadline for 16 years. This program is administered with less than .1 FTE. Coordination is required with the circuits to request, record and calculate the appropriate reimbursement amount, and to ensure reimbursements are processed by the statutory deadline.

7c. Provide the number of clients/individuals served, if applicable.

The 10 judicial circuits are: 6, 7, 11, 16, 19, 21, 22, 23, 29 and 31.

7d. Provide a customer satisfaction measure, if available.

N/A

JUDICIARY REPORT 9 FY2017 GOVERNOR RECOMMENDATION

DECISION ITEM SUMMARY

Budget Unit								
Decision Item	FY 2015	FY 2015	FY 2016	FY 2016	FY 2017	FY 2017	FY 2017	FY 2017
Budget Object Summary	ACTUAL	ACTUAL	BUDGET	BUDGET	DEPT REQ	DEPT REQ	GOV REC	GOV REC
Fund	DOLLAR	FTE	DOLLAR	FTE	DOLLAR	FTE	DOLLAR	FTE
COMM ON RETIR. DISCPL & REMOV								
CORE								
PERSONAL SERVICES								
GENERAL REVENUE	173,723	2.03	206,727	2.75	206,727	2.75	206,727	2.75
TOTAL - PS	173,723	2.03	206,727	2.75	206,727	2.75	206,727	2.75
EXPENSE & EQUIPMENT								
GENERAL REVENUE	32,899	0.00	42,667	0.00	42,667	0.00	42,667	0.00
TOTAL - EE	32,899	0.00	42,667	0.00	42,667	0.00	42,667	0.00
TOTAL	206,622	2.03	249,394	2.75	249,394	2.75	249,394	2.75
Pay Plan - 0000012								
PERSONAL SERVICES								
GENERAL REVENUE	0	0.00	0	0.00	0	0.00	1,203	0.00
TOTAL - PS	0	0.00	0	0.00	0	0.00	1,203	0.00
TOTAL	0	0.00	0	0.00	0	0.00	1,203	0.00
FY17 MCCCEO Salary Adjustment - 1100004								
PERSONAL SERVICES								
GENERAL REVENUE	0	0.00	0	0.00	3,358	0.00	3,358	0.00
TOTAL - PS	0	0.00	0	0.00	3,358	0.00	3,358	0.00
TOTAL	0	0.00	0	0.00	3,358	0.00	3,358	0.00
GRAND TOTAL	\$206,622	2.03	\$249,394	2.75	\$252,752	2.75	\$253,955	2.75

CORE DECISION ITEM

Judiciary					Budget Unit	15004C			
Commission on R	letirement, Rem	oval and Dis	cipline		_				
Core					House Bill	12.320			
1. CORE FINANC	IAL SUMMARY								
	FY	′ 2017 Budge	t Request			FY 2017	Governor's R	ecommenda	ition
	GR	Federal	Other	Total		GR	Federal	Other	Total
PS -	206,727	0	0	206,727	PS	206,727	0	0	206,727
EE	42,667	0	0	42,667	EE	42,667	0	0	42,667
PSD	0	0	0	0	PSD	0	0	0	0
Total =	249,394	0	0	249,394	Total	249,394	0	0	249,394
FTE	2.75	0.00	0.00	2.75	FTE	2.75	0.00	0.00	2.75
Est. Fringe	84,148	0	0	84,148	Est. Fringe	84,148	0	0	84,148
Note: Fringes bud	•	•	•		Note: Fringes b	-		•	-
budgeted directly to	o MoDOT, Highw	ay Patrol, and	l Conservatio	n.	budgeted direct	ly to MoDOT, F	lighway Patrol	, and Conser	vation.
Other Funds:					Other Funds:				
2 CODE DESCRI	OTION								

2. CORE DESCRIPTION

Article V, section 24(2) of the Missouri Constitution requires the retirement of a judge who is found to be unable to perform his or her duties because of permanent sickness or a physical or mental infirmity. Under article V, section 24(3) of the Missouri Constitution, a judge may be reprimanded, disciplined, suspended or removed for misconduct or incompetence in office.

Under Missouri Supreme Court Rule 12, the Commission on Retirement, Removal and Discipline must investigate all complaints and requests except those which are obviously unfounded or without merit.

The commission consists of two citizen (non-lawyers) appointed by the Governor, two lawyers appointed by the governing body of the Missouri Bar, one judge of the court of appeals chosen by a majority of the court's judges, and one circuit judge selected by a majority of the state's circuit judges. The number of judges under the commission's jurisdiction is approximately 750. An administrator/counsel, a part-time investigator and clerical support enable the commission to perform its constitutional responsibilities.

3. PROGRAM LISTING (list programs included in this core funding)

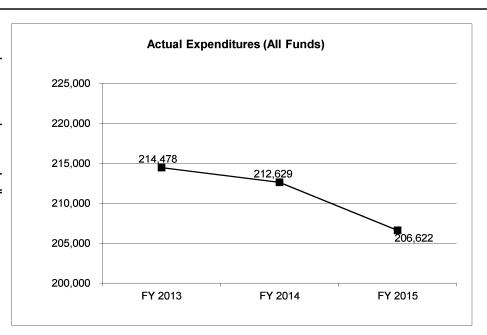
There are no programs included in this core funding.

CORE DECISION ITEM

Judiciary	Budget Unit 15004C
Commission on Retirement, Removal and Discipline	
Core	House Bill 12.320

4. FINANCIAL HISTORY

	FY 2013 Actual	FY 2014 Actual	FY 2015 Actual	FY 2016 Current Yr.
Appropriation (All Funds)	228,282	228,768	230,061	249,394
Less Reverted (All Funds)	0	0	0	N/A
Less Restricted (All Funds)	0	0	0	N/A
Budget Authority (All Funds)	228,282	228,768	230,061	N/A
Actual Expenditures (All Funds)	214,478	212,629	206,622	N/A
Unexpended (All Funds)	13,804	16,139	23,439	N/A
Unexpended, by Fund: General Revenue Federal	13,804	16,139 0	23,439	N/A N/A
Other	0	0	0	N/A



NOTES:

CORE RECONCILIATION

JUDICIARY

COMM ON RETIR. DISCPL & REMOV

5. CORE RECONCILIATION

	Budget						
	Class	FTE	GR	Federal	Other	Total	E
TAFP AFTER VETOES							
	PS	2.75	206,727	0	0	206,727	
	EE	0.00	42,667	0	0	42,667	
	Total	2.75	249,394	0	0	249,394	
DEPARTMENT CORE REQUEST							
	PS	2.75	206,727	0	0	206,727	
	EE	0.00	42,667	0	0	42,667	
	Total	2.75	249,394	0	0	249,394	
GOVERNOR'S RECOMMENDED	CORE						
	PS	2.75	206,727	0	0	206,727	
	EE	0.00	42,667	0	0	42,667	
	Total	2.75	249,394	0	0	249,394	

BUDGI	ET UNIT	NUMBER 15004C	;		DEPARTMENT: Judiciary							
BUDGI	ET UNIT	NAME: Comm.	on Retiremen	t, Removal, and Discipline	DIVISION: Comm. on Retirement, Removal, and Discipline							
reques	ting in d	lollar and percer	ntage terms	and explain why the flexib	ility is needed. If flo	expense and equipment flexibility you are exibility is being requested among divisions, ms and explain why the flexibility is needed.						
				DEPARTME	ENT REQUEST							
PS E&E	Gener \$ \$	al Revenue 206,727 42,667	100% 100%									
		w much flexibilit Please specify t	•		·	was used in the Prior Year Budget and the Current						
ACT	UAL AMO	PRIOR YEAR DUNT OF FLEXIBII	LITY USED	CURRENT Y ESTIMATED AM FLEXIBILITY THAT V	OUNT OF	BUDGET REQUEST ESTIMATED AMOUNT OF FLEXIBILITY THAT WILL BE USED						
No flexil	oility was u	used in FY 2015.		HB 12.320 language allows for between personal service and equipment. The Commission Removal, and Discipline do not the amount of flexibility that m 2016.	I expense and on Retirement, ot have an estimate of	100% flexibility is being requested for FY 2017. The Judiciar will use these funds to fulfill their constitutional and statutory responsibilities.						
3. Plea	se explai	n how flexibility w	as used in th	e prior and/or current years.								
			RIOR YEAR IN ACTUAL U	ISE		CURRENT YEAR EXPLAIN PLANNED USE						
No flexil	bility was ı	used in FY 2015.			Flex will be used by tresponsibilities.	he Judiciary to fulfill their constitutional and statutory						

COMMISSION ON RETIREMENT, REMOVAL, AND DISCIPLINE

	<u>FY07</u>	<u>FY08</u>	<u>FY09</u>	<u>FY10</u>	<u>FY11</u>	<u>FY12</u>	<u>FY13</u>	<u>FY14</u>	<u>FY15</u>
Complaints received in reported year (including ethic complaints and disability matters)	198	194	203	247	205	218	197	234	226
Complaints dismissed without investigation for lack of merit	165	152	206	206	191	165	196	199	199
Complaints dismissed after investigation	20	15	30	23	22	14	15	21	18
Complaints dismissed after judge resigned	0	2	1	3	2	1	0	1	3
Complaints dismissed with an informal reprimand or cease and desist order	10	4	4	4	4	5	5	4	4
Complaints dismissed after formal hearing	0	0	0	0	0	0	0	0	0
Formal hearing where suspension without pay or formal reprimand was final sanction	0	0	0	0	0	0	1	0	0
Formal hearing where judge retired on disability	0	0	0	0	0	0	0	0	0
Formal hearing where removal was final sanction	0	0	0	0	0	0	0	0	0
Consolidated complaints/dispositions	0	0	3	0	0	0	4	0	0
Formal Opinions issued	0	0	1	1	0	0	0	2	1
Informal Opinion issued	4	4	2	6	2	1	17	22	13

JUDICIARY REPORT 10 FY2017 GOVERNOR RECOMMENDATION

DECISION ITEM DETAIL

OODIOIAITI ITEI OITI IOI IEOI7 G								
Budget Unit	FY 2015	FY 2015	FY 2016	FY 2016	FY 2017	FY 2017	FY 2017	FY 2017
Decision Item	ACTUAL	ACTUAL	BUDGET	BUDGET	DEPT REQ	DEPT REQ	GOV REC	GOV REC
Budget Object Class	DOLLAR	FTE	DOLLAR	FTE	DOLLAR	FTE	DOLLAR	FTE
COMM ON RETIR. DISCPL & REMOV								
CORE								
ADMINISTRATIVE SECRETARY	44,916	1.00	45,385	1.25	45,385	1.25	45,385	1.25
CRRD COUNSEL	127,602	1.00	146,613	1.00	146,613	1.00	146,613	1.00
INVESTIGATOR	1,205	0.03	14,729	0.50	14,729	0.50	14,729	0.50
TOTAL - PS	173,723	2.03	206,727	2.75	206,727	2.75	206,727	2.75
TRAVEL, IN-STATE	629	0.00	4,000	0.00	4,000	0.00	4,000	0.00
TRAVEL, OUT-OF-STATE	0	0.00	200	0.00	200	0.00	200	0.00
SUPPLIES	3,425	0.00	5,607	0.00	5,607	0.00	5,607	0.00
PROFESSIONAL DEVELOPMENT	3,585	0.00	1,300	0.00	3,300	0.00	3,300	0.00
COMMUNICATION SERV & SUPP	1,414	0.00	6,404	0.00	3,404	0.00	3,404	0.00
PROFESSIONAL SERVICES	0	0.00	100	0.00	100	0.00	100	0.00
M&R SERVICES	673	0.00	1,000	0.00	1,000	0.00	1,000	0.00
COMPUTER EQUIPMENT	0	0.00	1,600	0.00	1,600	0.00	1,600	0.00
OFFICE EQUIPMENT	261	0.00	396	0.00	396	0.00	396	0.00
BUILDING LEASE PAYMENTS	20,000	0.00	20,652	0.00	20,652	0.00	20,652	0.00
EQUIPMENT RENTALS & LEASES	2,912	0.00	812	0.00	1,812	0.00	1,812	0.00
MISCELLANEOUS EXPENSES	0	0.00	596	0.00	596	0.00	596	0.00
TOTAL - EE	32,899	0.00	42,667	0.00	42,667	0.00	42,667	0.00
GRAND TOTAL	\$206,622	2.03	\$249,394	2.75	\$249,394	2.75	\$249,394	2.75
GENERAL REVENUE	\$206,622	2.03	\$249,394	2.75	\$249,394	2.75	\$249,394	2.75
FEDERAL FUNDS	\$0	0.00	\$0	0.00	\$0	0.00	\$0	0.00
OTHER FUNDS	\$0	0.00	\$0	0.00	\$0	0.00	\$0	0.00

INTRODUCTION

TO

DRUG COURTS COORDINATING COMMISSION

The Drug Courts Coordinating Commission was established by House Bill 471 (2001) and is composed of eight members representing the judiciary and the departments of corrections, social services, mental health and public safety. The legislation also established a Drug Court Resources Fund to be administered by the commission. The commission is to evaluate, secure, coordinate and allocate funding resources to the various treatment court programs around the state.

As of July 1, 2015, there were over 3,800 participants in 43 circuits that operate a total of 137 adult, juvenile, family, veterans and DWI treatment court programs. There have been more than 16,000 treatment court graduates in Missouri since the treatment courts began in 1993. Also, there have been over 700 babies born drug free to treatment court participants, saving the state hundreds of millions of dollars in lifetime costs in care for children who would have otherwise been prenatally exposed to drugs or alcohol.

Drug use drives crime in Missouri. Drug court programs provide a cost-effective alternative to incarceration and probation by addressing the increased rates in sentencing and new prison admissions for drug-involved offenders. Drug court programs add drug abuse treatment and intensive judicial supervision to traditional probation. Drug court participants learn discipline and sobriety skills and are returned to their families and communities as productive tax-paying citizens.

In 2010, the General Assembly passed legislation which reformed Missouri's DWI laws in an effort to reduce drunk driving. These statutes (478.007 and 302.309 RSMo) authorized circuit courts to establish DWI courts and allowed DWI court judges to grant a Limited Driving Privilege (LDP) to DWI court participants and graduates. Since 2010, there has been an overwhelming response to the legislation with an increase of more than 135% in the DWI court participant population. Due to the tremendous demand, many DWI courts have taken slots previously dedicated to drug court, causing some drug court participants to be placed on waiting lists or not be served. Additional funding would support the current DWI court population, provide additional monitoring with ignition interlock devices, instill long-term behavior change, reduce the incidence of DWIs and save lives.

Veterans treatment courts are hybrid drug and mental health courts that use the treatment court model to assist those who are serving or who have served in the U.S. military and are struggling with addiction, serious mental illness and co-occurring disorders. Veterans treatment courts promote sobriety, recovery and stability through a coordinated response that involves collaboration with the traditional partners found in drug and mental health courts, with the addition of the U.S. Department of Veterans Affairs health care networks, the Veterans Benefits Administration, U.S. Department of Defense, volunteer veteran mentors and veterans family support organizations.

JUDICIARY REPORT 9 FY2017 GOVERNOR RECOMMENDATION

DECISION ITEM SUMMARY

<u> </u>			7 111011					••••••
Budget Unit								
Decision Item	FY 2015	FY 2015	FY 2016	FY 2016	FY 2017	FY 2017	FY 2017	FY 2017
Budget Object Summary	ACTUAL	ACTUAL	BUDGET	BUDGET	DEPT REQ	DEPT REQ	GOV REC	GOV REC
Fund	DOLLAR	FTE	DOLLAR	FTE	DOLLAR	FTE	DOLLAR	FTE
DRUG COURTS TRANSFER								
CORE								
FUND TRANSFERS								
GENERAL REVENUE	6,735,387	0.00	6,736,778	0.00	6,736,778	0.00	6,736,778	0.00
TOTAL - TRF	6,735,387	0.00	6,736,778	0.00	6,736,778	0.00	6,736,778	0.00
TOTAL	6,735,387	0.00	6,736,778	0.00	6,736,778	0.00	6,736,778	0.00
Treatment Court Expansion - 1100024								
FUND TRANSFERS								
GENERAL REVENUE	0	0.00	0	0.00	1,298,784	0.00	0	0.00
TOTAL - TRF	0	0.00	0	0.00	1,298,784	0.00	0	0.00
TOTAL	0	0.00	0	0.00	1,298,784	0.00	0	0.00
FY 17 Transfer - 1100027								
FUND TRANSFERS								
GENERAL REVENUE	0	0.00	0	0.00	0	0.00	5,193	0.00
TOTAL - TRF	0	0.00	0	0.00	0	0.00	5,193	0.00
TOTAL	0	0.00	0	0.00	0	0.00	5,193	0.00
GRAND TOTAL	\$6,735,387	0.00	\$6,736,778	0.00	\$8,035,562	0.00	\$6,741,971	0.00

CORE DECISION ITEM

Judiciary Drug Courts Co	ordinating Commi	ssion			Budget Unit _	11115C			
Core - Transfer					House Bill _	12.325			
1. CORE FINAN	CIAL SUMMARY								
	FY	2017 Budge	et Request			FY 2017	Governor's R	ecommend	ation
	GR	Federal	Other	Total		GR	Federal	Other	Total
PS	0	0	0	0	PS	0	0	0	0
EE	0	0	0	0	EE	0	0	0	0
PSD	0	0	0	0	PSD	0	0	0	0
TRF	6,736,778	0	0	6,736,778	TRF	6,736,778	0	0	6,736,778
Total	6,736,778	0	0	6,736,778	Total _	6,736,778	0	0	6,736,778
FTE	0.00	0.00	0.00	0.00	FTE	0.00	0.00	0.00	0.00
Est. Fringe	0	0	0	0	Est. Fringe	0	0	0	0
Note: Fringes bu	dgeted in House B	ill 5 except fo	r certain fring	ges	Note: Fringes	budgeted in Ho	use Bill 5 exce	pt for certair	n fringes
budgeted directly	to MoDOT, Highwa	ay Patrol, and	d Conservation	on.	budgeted direc	tly to MoDOT, F	Highway Patrol	l, and Conse	ervation.
Other Funds:					Other Funds:				

2. CORE DESCRIPTION

See Drug Courts Coordinating Commission core description.

3. PROGRAM LISTING (list programs included in this core funding)

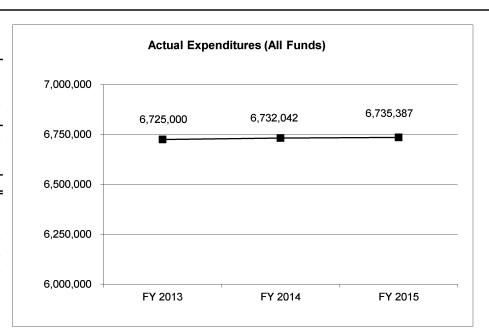
See Drug Courts Coordinating Commission program listing.

CORE DECISION ITEM

Judiciary	Budget Unit 11115C
Drug Courts Coordinating Commission	
Core - Transfer	House Bill 12.325

4. FINANCIAL HISTORY

	FY 2013 Actual	FY 2014 Actual	FY 2015 Actual	FY 2016 Current Yr.
Appropriation (All Funds)	6,725,000	6,732,042	6,735,387	6,736,778
Less Reverted (All Funds) Less Restricted (All Funds)	0 0	0	0	N/A N/A
Budget Authority (All Funds)	6,725,000	6,732,042	6,735,387	N/A
Actual Expenditures (All Funds)	6,725,000	6,732,042	6,735,387	N/A
Unexpended (All Funds)	0		0	N/A
Unexpended, by Fund: General Revenue Federal Other	0 0 0	0 0 0	0 0 0	N/A N/A N/A



Restricted includes any extraordinary expenditure restrictions (when applicable).

NOTES:

CORE RECONCILIATION

JUDICIARY

DRUG COURTS TRANSFER

5. CORE RECONCILIATION

	Budget					
	Class	FTE	GR	Federal	Other	Total
TAFP AFTER VETOES						
	TRF	0.00	6,736,778	0	0	6,736,778
	Total	0.00	6,736,778	0	0	6,736,778
DEPARTMENT CORE REQUEST						
	TRF	0.00	6,736,778	0	0	6,736,778
	Total	0.00	6,736,778	0	0	6,736,778
GOVERNOR'S RECOMMENDED	CORE					
	TRF	0.00	6,736,778	0	0	6,736,778
	Total	0.00	6,736,778	0	0	6,736,778

JUDICIARY REPO	ORT 10 FY2017 GO	OVERNOR R	ECOMMEN	DATION				DECISION ITE	EM DETAIL
Budget Unit		FY 2015	FY 2015	FY 2016	FY 2016	FY 2017	FY 2017	FY 2017	FY 2017
Decision Item		ACTUAL	ACTUAL	BUDGET	BUDGET	DEPT REQ	DEPT REQ	GOV REC	GOV REC
Budget Object Class	i	DOLLAR	FTE	DOLLAR	FTE	DOLLAR	FTE	DOLLAR	FTE
DRUG COURTS TRANSFE	ER .								
CORE									
TRANSFERS OUT		6,735,387	0.00	6,736,778	0.00	6,736,778	0.00	6,736,778	0.00
TOTAL - TRF		6,735,387	0.00	6,736,778	0.00	6,736,778	0.00	6,736,778	0.00
GRAND TOTAL		\$6,735,387	0.00	\$6,736,778	0.00	\$6,736,778	0.00	\$6,736,778	0.00
	GENERAL REVENUE	\$6,735,387	0.00	\$6,736,778	0.00	\$6,736,778	0.00	\$6,736,778	0.00
	FEDERAL FUNDS	\$0	0.00	\$0	0.00	\$0	0.00	\$0	0.00
	OTHER FUNDS	\$0	0.00	\$0	0.00	\$0	0.00	\$0	0.00

Judiciary					Budget Unit	11115C				
	oordinating Commi rt Expansion Trans		4)		House Bill	12.325				
1. AMOUNT OF	REQUEST									
	FY	2017 Budget	Request			FY 201	7 Governor's	Recommend	ation	
	GR	Federal	Other	Total		GR	Federal	Other	Total	
PS	0	0	0	0	PS	0	0	0	0	
EE	0	0	0	0	EE	0	0	0	0	
PSD	0	0	0	0	PSD	0	0	0	0	
TRF	1,298,784	0	0	1,298,784	TRF	0	0	0	0	
Total	1,298,784	0	0	1,298,784	Total	0	0	0	0	
FTE	0.00	0.00	0.00	0.00	FTE	0.00	0.00	0.00	0.00	
Est. Fringe	0 1	0	0	0	Est. Fringe	0	0	0	0	
	udgeted in House B	ill 5 except for	certain fring	ies	Note: Fringes	budgeted in F	House Bill 5 ex	cept for certa	in fringes	
budgeted directly	y to MoDOT, Highw	ay Patrol, and	Conservation	on.	budgeted dired	ctly to MoDOT	^Ր , Highway Pat	rol, and Cons	ervation.	
Other Funds:					Other Funds:					
2. THIS REQUE	ST CAN BE CATE	ORIZED AS								
	New Legislation				New Program		F	und Switch		
	Federal Mandate		_	Х	Program Expansion	_		Cost to Continu	ue	
	GR Pick-Up		_		Space Request	_	E	quipment Re	placement	
	Pay Plan		-		Other:					
	S FUNDING NEEDE				R ITEMS CHECKED IN #2.	INCLUDE T	HE FEDERAL	OR STATE S	STATUTORY C)R
See new decision	on item for treatmen	t court expans	sion.							

Judiciary	Budget Unit	11115C	
Drug Courts Coordinating Commission			
Treatment Court Expansion Transfer (#1100024)	House Bill	12.325	

4. DESCRIBE THE DETAILED ASSUMPTIONS USED TO DERIVE THE SPECIFIC REQUESTED AMOUNT. (How did you determine that the requested number of FTE were appropriate? From what source or standard did you derive the requested levels of funding? Were alternatives such as outsourcing or automation considered? If based on new legislation, does request tie to TAFP fiscal note? If not, explain why. Detail which portions of the request are one-times and how those amounts were calculated.)

See new decision item for treatment court expansion.

5. BREAK DOWN THE REQUEST BY BUDGI	ET OBJECT C	LASS, JOB	CLASS, AND	FUND SOUR	CE. IDENTIF	Y ONE-TIME	COSTS.		
	Dept Req	Dept Req	Dept Req	Dept Req	Dept Req	Dept Req	Dept Req	Dept Req	Dept Req
	GR	GR	FED	FED	OTHER	OTHER	TOTAL	TOTAL	One-Time
Budget Object Class/Job Class	DOLLARS	FTE	DOLLARS	FTE	DOLLARS	FTE	DOLLARS	FTE	DOLLARS
							0	0.0	
							0	0.0	
Total PS	0	0.0	0	0.0	0	0.0	0	0.0	0
							0		
							0		
							0		
Total EE	0		0		0		0		0
							_		
Program Distributions							0		
Total PSD	0		0		0		0		0
Transfera	1 200 704						1,298,784		
Transfers	1,298,784								
Total TRF	1,298,784		0		0		1,298,784		U
Grand Total	1,298,784	0.0	0	0.0	0	0.0	1,298,784	0.0	0

Judiciary			_	Budget Unit	11115C				
Drug Courts Coordinating Commission Treatment Court Expansion Transfer (- -	House Bill 12.325					
Budget Object Class/Job Class	Gov Rec GR DOLLARS	Gov Rec GR FTE	Gov Rec FED DOLLARS	Gov Rec FED FTE	Gov Rec OTHER DOLLARS	Gov Rec OTHER FTE	Gov Rec TOTAL DOLLARS	Gov Rec TOTAL FTE	Gov Rec One-Time DOLLARS
T-4-1 D0				0.0		0.0	0	0.0 0.0	
Total PS Total EE		0.0		0.0		0.0	0 0 0 0	0.0	
Program Distributions Total PSD	0		0		0		<u>0</u>		
Transfers Total TRF			0		0		0		
Grand Total	0	0.0	0	0.0	0	0.0	0	0.0	1

Judiciary	Budget Unit 11115C	
Drug Courts Coordinating Commission		
Treatment Court Expansion Transfer (#1100024)	House Bill 12.325	
6. PERFORMANCE MEASURES (If new decision item has an associated	core, separately identify projected performance with & without additional fund	ling.)
6a. Provide an effectiveness measure.	6b. Provide an efficiency measure.	
See new decision item for treatment court expansion.	See new decision item for treatment court expansion.	
6c. Provide the number of clients/individuals served, if See new decision item for treatment court expansion.	applicable. 6d. Provide a customer satisfaction measure available. See new decision item for treatment court expansion.	ure, if
7. STRATEGIES TO ACHIEVE THE PERFORMANCE MEASUREMENT TAI See new decision item for treatment court expansion.	RGETS:	

JUDICIARY REPORT 10 FY2017 GO	OVERNOR R	RECOMMEN	DATION				DECISION ITE	EM DETAIL
Budget Unit	FY 2015	FY 2015	FY 2016	FY 2016	FY 2017	FY 2017	FY 2017	FY 2017
Decision Item	ACTUAL	ACTUAL	BUDGET	BUDGET	DEPT REQ	DEPT REQ	GOV REC	GOV REC
Budget Object Class	DOLLAR	FTE	DOLLAR	FTE	DOLLAR	FTE	DOLLAR	FTE
DRUG COURTS TRANSFER								
Treatment Court Expansion - 1100024								
TRANSFERS OUT	0	0.00	0	0.00	1,298,784	0.00	0	0.00
TOTAL - TRF	0	0.00	0	0.00	1,298,784	0.00	0	0.00
GRAND TOTAL	\$0	0.00	\$0	0.00	\$1,298,784	0.00	\$0	0.00
GENERAL REVENUE	\$0	0.00	\$0	0.00	\$1,298,784	0.00		0.00
FEDERAL FUNDS	\$0	0.00	\$0	0.00	\$0	0.00		0.00
OTHER FUNDS	\$0	0.00	\$0	0.00	\$0	0.00		0.00

JUDICIARY REPORT 9 FY2017 GOVERNOR RECOMMENDATION

DECISION ITEM SUMMARY

Budget Unit								
Decision Item	FY 2015	FY 2015	FY 2016	FY 2016	FY 2017	FY 2017	FY 2017	FY 2017
Budget Object Summary	ACTUAL	ACTUAL	BUDGET	BUDGET	DEPT REQ	DEPT REQ	GOV REC	GOV REC
Fund	DOLLAR	FTE	DOLLAR	FTE	DOLLAR	FTE	DOLLAR	FTE
DRUG COURTS								
CORE								
PERSONAL SERVICES								
DRUG COURT RESOURCES	178,385	4.02	206,807	4.00	206,807	4.00	206,807	4.00
TOTAL - PS	178,385	4.02	206,807	4.00	206,807	4.00	206,807	4.00
EXPENSE & EQUIPMENT								
DRUG COURT RESOURCES	6,476,180	0.00	6,723,698	0.00	6,723,698	0.00	6,723,698	0.00
TOTAL - EE	6,476,180	0.00	6,723,698	0.00	6,723,698	0.00	6,723,698	0.00
TOTAL	6,654,565	4.02	6,930,505	4.00	6,930,505	4.00	6,930,505	4.00
Pay Plan - 0000012								
PERSONAL SERVICES								
DRUG COURT RESOURCES	0	0.00	0	0.00	0	0.00	4,136	0.00
TOTAL - PS	0	0.00	0	0.00	0	0.00	4,136	0.00
TOTAL	0	0.00	0	0.00	0	0.00	4,136	0.00
Treatment Court Expansion - 1100024								
EXPENSE & EQUIPMENT								
DRUG COURT RESOURCES	0	0.00	0	0.00	1,298,784	0.00	0	0.00
TOTAL - EE	0	0.00	0	0.00	1,298,784	0.00	0	0.00
TOTAL	0	0.00	0	0.00	1,298,784	0.00	0	0.00
GRAND TOTAL	\$6,654,565	4.02	\$6,930,505	4.00	\$8,229,289	4.00	\$6,934,641	4.00

CORE DECISION ITEM

Governor's Federal		
Federal	or's Recommend	dation
	al Other	Total
0	0 206,807	206,807
0	0 6,723,698	6,723,698
0	0 0	0
0	0 0	0
0	0 6,930,505	6,930,505
0.00	0.00 4.00	4.00
0	0 96,868	96,868
use Bill 5 exc	except for certain	in fringes
lighway Patr	Patrol, and Conse	ervation.
	Highway	0 96,868 ouse Bill 5 except for certain Highway Patrol, and Constitution sources Fund (0733) - \$6,9

2. CORE DESCRIPTION

Treatment courts provide alternatives to incarceration, juvenile detention and long-term foster care for individuals that have issues with drug and alcohol usage. The community based, team oriented programs provide an array of treatment and other services in order to meet the individual needs of the participants based upon a comprehensive assessment. The Drug Courts Coordinating Commission distributes funds from the Drug Court Resources Fund to the treatment court programs. As of July 1, 2015, there were over 3,800 participants in 43 circuits that operate a total of 137 adult, juvenile, family, veterans, reintegration and DWI treatment court programs.

3. PROGRAM LISTING (list programs included in this core funding)

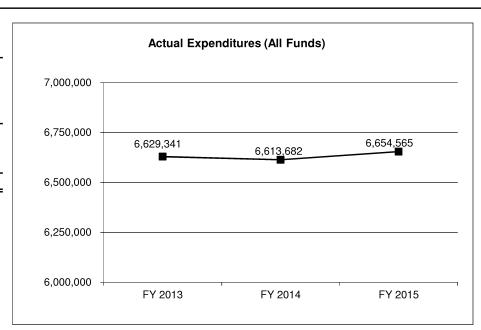
Adjudication and Treatment (page 384)

CORE DECISION ITEM

Judiciary	Budget Unit 11120C
Drug Courts Coordinating Commission	
Core	House Bill 12.330

4. FINANCIAL HISTORY

	FY 2013 Actual	FY 2014 Actual	FY 2015 Actual	FY 2016 Current Yr.
Appropriation (All Funds)	6,921,066	6,927,459	6,929,397	6,930,505
Less Reverted (All Funds)	0,021,000	0,027,100	0,020,007	N/A
Less Restricted (All Funds)	0	0	0	N/A
Budget Authority (All Funds)	6,921,066	6,927,459	6,929,397	N/A
Actual Expenditures (All Funds)	6,629,341	6,613,682	6,654,565	N/A
Unexpended (All Funds)	291,725	313,777	274,832	N/A
Unexpended, by Fund: General Revenue	0	0	0	N/A
Federal	0	0	0	N/A
Other	291,725	313,777	274,832	N/A



NOTES:

CORE RECONCILIATION

JUDICIARY

DRUG COURTS

5. CORE RECONCILIATION

	Budget							
	Class	FTE	GR	Federa	al	Other	Total	E
TAFP AFTER VETOES								
	PS	4.00	1	כ	0	206,807	206,807	
	EE	0.00	1)	0	6,723,698	6,723,698	
	Total	4.00	()	0	6,930,505	6,930,505	
DEPARTMENT CORE REQUEST								
	PS	4.00	1)	0	206,807	206,807	
	EE	0.00		כ	0	6,723,698	6,723,698	
	Total	4.00	-)	0	6,930,505	6,930,505	
GOVERNOR'S RECOMMENDED	CORE							
	PS	4.00)	0	206,807	206,807	
	EE	0.00)	0	6,723,698	6,723,698	
	Total	4.00	1)	0	6,930,505	6,930,505	

JUDICIARY REPORT 10 FY2017 GOVERNOR RECOMMENDATION

DECISION ITEM DETAIL

Budget Unit	FY 2015	FY 2015	FY 2016	FY 2016	FY 2017	FY 2017	FY 2017	FY 2017
Decision Item	ACTUAL	ACTUAL	BUDGET	BUDGET	DEPT REQ	DEPT REQ	GOV REC	GOV REC
Budget Object Class	DOLLAR	FTE	DOLLAR	FTE	DOLLAR	FTE	DOLLAR	FTE
DRUG COURTS								
CORE								
PROGRAM COORDINATOR II	6,719	0.13	331	0.00	0	0.00	0	0.00
PROGRAM SPECIALIST II	4,566	0.13	248	0.00	0	0.00	0	0.00
PROGRAM SPECIALIST III	5,096	0.13	281	0.00	0	0.00	0	0.00
SUPPORT SPECIALIST I	4,566	0.13	248	0.00	0	0.00	0	0.00
FISCAL MANAGEMENT ANALYST I	35,168	0.88	46,464	1.00	46,712	1.00	46,712	1.00
RESEARCH MANAGEMENT ANALYST I	34,447	0.86	49,548	1.00	49,829	1.00	49,829	1.00
COURT SERVICES MGMT ANALYST II	36,523	0.88	47,676	1.00	47,924	1.00	47,924	1.00
COURT SERVICES SUPERVISOR II	51,300	0.88	62,011	1.00	62,342	1.00	62,342	1.00
TOTAL - PS	178,385	4.02	206,807	4.00	206,807	4.00	206,807	4.00
TRAVEL, IN-STATE	8,641	0.00	1,500	0.00	10,000	0.00	10,000	0.00
TRAVEL, OUT-OF-STATE	319	0.00	500	0.00	500	0.00	500	0.00
FUEL & UTILITIES	0	0.00	1,000	0.00	1,000	0.00	1,000	0.00
SUPPLIES	76,431	0.00	26,300	0.00	76,300	0.00	76,300	0.00
PROFESSIONAL DEVELOPMENT	865	0.00	200	0.00	200	0.00	200	0.00
COMMUNICATION SERV & SUPP	0	0.00	3,000	0.00	3,000	0.00	3,000	0.00
PROFESSIONAL SERVICES	6,367,742	0.00	6,658,998	0.00	6,590,498	0.00	6,590,498	0.00
OFFICE EQUIPMENT	0	0.00	5,000	0.00	5,000	0.00	5,000	0.00
OTHER EQUIPMENT	0	0.00	5,800	0.00	5,800	0.00	5,800	0.00
BUILDING LEASE PAYMENTS	20,953	0.00	11,400	0.00	21,400	0.00	21,400	0.00
MISCELLANEOUS EXPENSES	1,229	0.00	10,000	0.00	10,000	0.00	10,000	0.00
TOTAL - EE	6,476,180	0.00	6,723,698	0.00	6,723,698	0.00	6,723,698	0.00
GRAND TOTAL	\$6,654,565	4.02	\$6,930,505	4.00	\$6,930,505	4.00	\$6,930,505	4.00
GENERAL REVENUE	\$0	0.00	\$0	0.00	\$0	0.00	\$0	0.00
FEDERAL FUNDS	\$0	0.00	\$0	0.00	\$0	0.00	\$0	0.00
OTHER FUNDS	\$6,654,565	4.02	\$6,930,505	4.00	\$6,930,505	4.00	\$6,930,505	4.00

Judiciary		liciary g Courts Coordinating Commission								
	Expansion (#11000				House Bill	12.330				
1. AMOUNT OF	REQUEST									
	FY 20)17 Budge	t Request			FY 2017	7 Governor's Recommendation			
		ederal	Other	Total		GR	Fed	Other	Total	
PS	0	0	0	0	PS	0	0	0	0	
EE	0	0	1,298,784	1,298,784	EE	0	0	0	0	
PSD	0	0	0	0	PSD	0	0	0	0_	
Total	0	0	1,298,784	1,298,784	Total =	0	0	0	0	
FTE	0.00	0.00	0.00	0.00	FTE	0.00	0.00	0.00	0.00	
Est. Fringe	0	0	0	0	Est. Fringe	0	0	0	0	
_	dgeted in House Bill	•	•		Note: Fringes	_		•	-	
budgeted directly	to MoDOT, Highway	Patrol, and	d Conservatio	on.	budgeted direc	tly to MoDOT,	Highway Pat	trol, and Cons	ervation.	
Other Funds:	Drug Court Resourc	es Fund (0	733) - \$7,428	3,000						
2. THIS REQUES	T CAN BE CATEGO	RIZED AS	:							
	New Legislation				New Program		S	Supplemental		
				Program Expansion			Cost to Continu	ue		
	GR Pick-Up		_		Space Request	_	E	Equipment Rep	placement	
	Pay Plan		-		Other:					

Judiciary	Budget Unit	11120C	
Drug Courts Coordinating Commission			
Treatment Court Expansion (#1100024)	House Bill	12.330	

3. WHY IS THIS FUNDING NEEDED? PROVIDE AN EXPLANATION FOR ITEMS CHECKED IN #2. INCLUDE THE FEDERAL OR STATE STATUTORY OR CONSTITUTIONAL AUTHORIZATION FOR THIS PROGRAM.

In 2010 the General Assembly passed legislation which reformed Missouri's DWI laws in an effort to reduce drunk driving. This legislation authorized circuit courts to establish DWI courts and allowed DWI court judges to grant participants and graduates a Limited Driving Privilege (LDP). Since 2010, there has been an overwhelming response to the legislation with an increase of more than 135% in the DWI court participant population, with no additional funding. Due to the tremendous demand, many DWI court programs have adopted a self-pay model to cover program costs which has prevented some of entering the program. In FY 14 DWI court participants paid an average of \$105 per month for court fees in addition to SATOP, Ignition Interlock and electroinic monitoring, compared to an average of \$59 per month for adult drug court program fees. Additional funding would support the current population, instill long-term behavior change, reduce the incidence of DWIs and save lives.

4. DESCRIBE THE DETAILED ASSUMPTIONS USED TO DERIVE THE SPECIFIC REQUESTED AMOUNT. (How did you determine that the requested number of FTE were appropriate? From what source or standard did you derive the requested levels of funding? Were alternatives such as outsourcing or automation considered? If based on new legislation, does request tie to TAFP fiscal note? If not, explain why. Detail which portions of the request are one-times and how those amounts were calculated.)

Like drug courts, DWI courts effectively divert offenders from the state prison system, resulting in cost avoidance to the state correctional budget. The Missouri Department of Mental Health currently provides \$3,000 per participant towards the treatment of each DWI court offender through the Serious and Repeat Offender (SROP) Program to offset the cost of treatment for DWI court participants. With SROP funding, in FY 2015, the average yearly cost per DWI court participant from the Drug Court Resource Fund was \$978. With additional funding of \$1,298,784, the current population of DWI court participants can be funded.

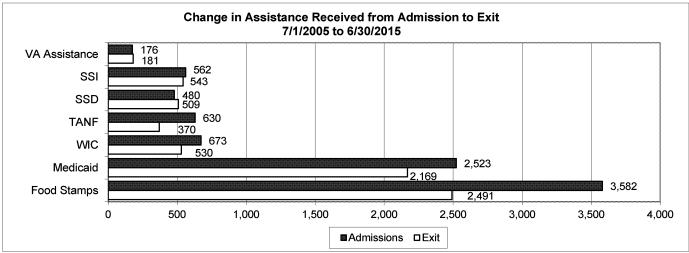
1,328 current DWI court participants x \$978 = \$1,298,784

Judiciary				Budget Unit	11120C				
Drug Courts Coordinating Commission									
Treatment Court Expansion (#1100024)				House Bill	12.330				
5. BREAK DOWN THE REQUEST BY BUDGI	ET OBJECT C	LASS, JOB	CLASS. AND	FUND SOUR	CE. IDENTIF	Y ONE-TIME	COSTS.		
	Dept Req	Dept Req	Dept Req	Dept Req	Dept Req	Dept Req	Dept Req	Dept Req	Dept Req
	GR	GR	FED	FED	OTHER	OTHER	TOTAL	TOTAL	One-Time
Budget Object Class/Job Class	DOLLARS	FTE	DOLLARS	FTE	DOLLARS	FTE	DOLLARS	FTE	DOLLARS
Total PS	0	0.0	0	0.0	0	0.0	0	0.0	0
Professional Services					1 200 704		1 200 704		
Total EE		,	0		1,298,784 1,298,784	,	1,298,784 1,298,784		0
Total EE	· ·		J		1,230,704		1,230,704		Ū
Program Distributions							0		
Total PSD			0				0	•	0
Grand Total	0	0.0	0	0.0	1,298,784	0.0	1,298,784	0.0	0
	Gov Rec	Gov Rec	Gov Rec	Gov Rec	Gov Rec	Gov Rec	Gov Rec	Gov Rec	Gov Rec
	GR	GR	FED	FED	OTHER	OTHER	TOTAL	TOTAL	One-Time
Budget Object Class/Job Class	DOLLARS	FTE	DOLLARS	FTE	DOLLARS	FTE	DOLLARS	FTE	DOLLARS
Total PS	0	0.0	0	0.0	0	0.0	0	0.0	0
Professional Services							0		
Total EE			0			,		•	0
	· ·		J		· ·		Ū		ŭ
Program Distributions							0		
Total PSD	0	,	0		0	,	0	•	0
Count Total									
Grand Total	0	0.0	0	0.0	0	0.0	0	0.0	0

Judiciary	Budget Unit	11120C		
Drug Courts Coordinating Commission				
Treatment Court Expansion (#1100024)	House Bill	12.330		
<u> </u>				

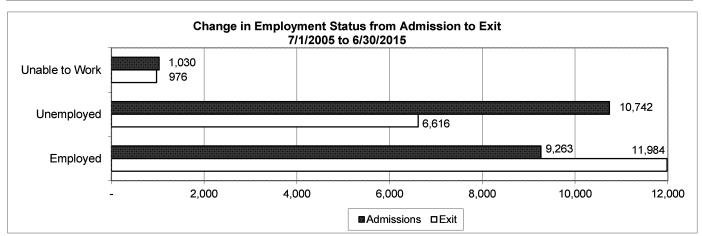
6. PERFORMANCE MEASURES (If new decision item has an associated core, separately identify projected performance with & without additional funding.)

6a. Provide an effectiveness measure.



SSI - Social Security Income Benefits SSD - Social Security Disability TANF - Temporary Assistance to Needy Families

WIC - Women, Infant and Children Services



Unable to work - is either on disability, incarcerated or injured Unemployed - is employable, but not working Employed - working full or part time

Judiciary	Budget Unit 11120C
Drug Courts Coordinating Commission	
Treatment Court Expansion (#1100024)	House Bill 12.330
	

Treatment Court Program Statistics Totals represent all programs statewide	Inception of Program to 6/30/15	FY15
Amount of Restitution Paid	\$465,219	\$30,501
Number of Community Service Hours Performed	259,561	76,174
Number of Limited Driving Privileges Issued to DWI Court Participants and Graduates	923	218
Number of Graduates	15,770	1,367
Percentage of Drug Free Babies	90%	96%
Children reunified with parents after completion of program	1,938	335
FY15 Participant Profile 65% Male 35% Female		

76% entered program through probation track 24% entered program through diversion track
FY15 Average Age of Participants

Under 18 years old: 3% 36-45 years old: 17% 18-25 years old: 27% 46-55 years old: 11% 26-35 years old: 38% 55+ years old: 4%

NEW DECISION ITEM RANK: 5

Judiciary			Budget Unit 11120C		
Drug Courts	Coordinating Commission			_	
Treatment Co	ourt Expansion (#1100024)		House Bill 12.330	_	
6b.	Provide an efficiency measure.				
	Number of FY15 DWI Court C DWI Court Participants 24 mor		Incarceration Costs for 24 months		Savings to the State
	510	\$4,057,560	\$6,2	27,100	\$2,169,540
	sts are estimated at \$3,978 per year per participalth and an FY 2015 average of \$978 from the D Provide the number of clients/individuals.	rug Court Resource Fund.	Department of Corrections		
Funds will trea	at approximately 1,328 participants.		N/A		
7. STRATEG	SIES TO ACHIEVE THE PERFORMANCE MEA	SUREMENT TARGETS:			
Expand the improve pub	funds available to the Drug Courts Coordinating blic safety.	Commission to focus on lo	cal DWI court programs, f	und the current capac	city for DWI offenders and

JUDICIARY REPORT 10 FY2017 GO	OVERNOR R	RECOMMEN	DATION				DECISION ITE	EM DETAIL
Budget Unit	FY 2015	FY 2015	FY 2016	FY 2016	FY 2017	FY 2017	FY 2017	FY 2017
Decision Item	ACTUAL	ACTUAL	BUDGET	BUDGET	DEPT REQ	DEPT REQ	GOV REC	GOV REC
Budget Object Class	DOLLAR	FTE	DOLLAR	FTE	DOLLAR	FTE	DOLLAR	FTE
DRUG COURTS								
Treatment Court Expansion - 1100024								
PROFESSIONAL SERVICES	0	0.00	0	0.00	1,298,784	0.00	0	0.00
TOTAL - EE	0	0.00	0	0.00	1,298,784	0.00	0	0.00
GRAND TOTAL	\$0	0.00	\$0	0.00	\$1,298,784	0.00	\$0	0.00
GENERAL REVENUE	\$0	0.00	\$0	0.00	\$0	0.00		0.00
FEDERAL FUNDS	\$0	0.00	\$0	0.00	\$0	0.00		0.00
OTHER FUNDS	\$0	0.00	\$0	0.00	\$1,298,784	0.00		0.00

	2 8	В	С		D		E	F
1	F¥16	Recommended Allocation						
2	Page	County	Type of Drug Court		FY16 Request	FY1	5 DCCC Allocations	FY16 Allocation
3	_							
4	1	Clark, Scotland, Schyler	Adult	\$	139,186.96	\$	67,710.00	\$ 67,710.00
5	1	Clark, Scotland, Schyler	DWI	\$	33,454.04	\$	2,500.00	\$ 2,500.00
6	2	Adair, Lewis, Knox	Adult	\$	131,813.48	\$	82,268.00	\$ 82,268.00
7	3	Grundy, Harrison, Mercer, Putnam	Adult	\$	83,567.16	\$	47,250.00	\$ 47,250.00
8		Atchison, Gentry, Holt, Nodaway, Worth	Adult	\$	49,175.04	\$	38,042.00	\$ 38,042.00
9		Buchanan	Adult	\$	330,864.52	\$	296,898.00	\$ 296,898.00
10	5	Buchanan	DWI	\$	51,955.20	\$	15,000.00	\$ 15,000.00
11	6	Platte	DWI	\$	55,877.00	\$	10,000.00	\$ 10,000.00
12	7	Clay	Adult	\$	63,847.00	\$	17,545.00	\$ 17,545.00
13	7	Clay	Veterans	\$	51,091.95			\$ 2,500.00
14	9	Linn, Sullivan, Chariton	Adult	\$	233,595.20	\$	57,750.00	\$ 57,750.00
15	10	Marion, Ralls	Adult	\$	122,225.66	\$	37,800.00	\$ 37,800.00
16	11	St. Charles	Adult	\$	396,714.00	\$	396,714.00	\$ 396,714.00
17	11	St. Charles	DWI	\$	741,178.27	\$	15,000.00	\$ 15,000.00
18	11	St. Charles	Family	\$	361,982.00	\$	43,713.00	\$ 43,713.00
19	12	Audrain, Montgomery, Warren	Adult	\$	170,163.00	\$	95,913.00	\$ 95,913.00
20		Audrain, Montgomery, Warren	DWI	\$	170,163.00	\$	5,000.00	\$ 5,000.00
21		Audrain, Montgomery, Warren	Family	\$	47,925.00			\$ 2,500.00
22		Boone, Callaway	Adult	\$	421,063.64	\$	353,745.00	\$ 353,745.00
23		Boone	DWI	\$	48,792.00	\$	5,000.00	\$ 5,000.00
24	13	Boone	Veterans	\$	23,003.00	\$	3,402.00	\$ 3,402.00
25	13	Callaway	DWI	\$	15,420.00	\$	5,000.00	\$ 5,000.00
26	14	Randolph	Adult	\$	49,360.12	\$	37,023.00	\$ 37,023.00
27		Lafayette, Saline	Adult	\$	150,282.00	\$	94,938.00	\$ 94,938.00
28		Jackson	Adult	\$	319,891.20	\$	275,000.00	\$ 275,000.00
29		Jackson	Veterans	\$	26,469.00	\$	12,434.00	\$ 12,434.00
30		Jackson	Family	\$	126,022.00	\$	86,744.00	\$ 86,744.00
31		Cass	Adult	\$	176,236.80	\$	80,644.00	\$ 80,644.00
32		Cass	DWI	\$	132,390.00	\$	10,000.00	\$ 10,000.00
33		Pettis	Juvenile	\$	-	\$	5,000.00	
34		Cole	Adult	\$	98,256.00	\$	89,033.00	\$ 89,033.00
35	19	Cole	DWI	\$	29,000.00	\$	10,000.00	\$ 10,000.00
36		Cole	Juvenile	\$	26,827.67	\$	26,827.00	\$ 26,827.00
37		Cole	Veterans	\$	10,400.00	Ψ	20,027.00	\$ 2,500.00
38		Franklin, Osage, Gasconade	Adult/DWI	\$	525,846.00	\$	204,093.00	\$ 204,093.00
39		St. Louis	Adult	\$	239,214.00	\$	237,344.00	\$ 237,344.00
40		St. Louis	Veterans	\$	52,140.00	Ψ	201,044.00	\$ 2,500.00
41		St. Louis	DWI	\$	382,612.50	\$	15,000.00	\$ 15,000.00
42		St. Louis	Family	\$	70,400.00	\$	44,000.00	\$ 44,000.00
43		St. Louis City	Consolidated	\$	826,664.00	\$	750,137.00	\$ 750,137.00
44		Jefferson	Adult	\$	156,178.00	\$	76,209.00	\$ 76,209.00
45		Jefferson	DWI	\$	78,079.20	\$	5,000.00	\$ 70,209.00
46		Jefferson	Family	\$	94,820.16	\$	52,852.00	\$ 52,852.00
47		Madison, St. Francois, St. Genevieve, Washington	Adult	\$	960,788.73	\$	58,905.00	\$ 58,905.00
47		Madison, St. Francois, St. Genevieve, Washington	DWI	\$	129,994.19	\$	2,500.00	\$ 2,500.00
49		Phelps, Pulaski. Texas	Adult/DWI	\$	320,558.00	\$	100,000.00	\$ 100,000.00
50		Pulaski	Veterans	\$	30,400.00	\$	5,000.00	,
50	20	ruidoni	veterans	ΙΦ	30,400.00	ĮΨ	5,000.00	φ 5,000.00

	88	В	С	D	E	F
51		Henry, Bates, St. Clair	Adult	\$ 253,176.04	\$ 49,713.00	\$ 49,713.00
52		Barton, Cedar, Vernon, Dade	Adult	\$ 157,335.52	\$ 150,915.00	\$ 150,915.00
53		Barton, Cedar, Vernon, Dade	DWI	\$ -	\$ 5,000.00	\$ -
54		Jasper	Adult	\$ 167,286.00	\$ 41,383.00	\$ 41,383.00
55		Jasper	DWI	\$ 28,000.00	\$ 5,000.00	\$ 5,000.00
56		Benton	Adult	\$ 900.00	\$ 600.00	\$ 600.00
57	30	Webster	Adult	\$ 81,452.00	\$ 47,936.00	\$ 47,936.00
58	31	Greene	Adult	\$ 1,395,241.00	\$ 569,786.00	\$ 569,786.00
59	31	Greene	DWI	\$ 386,942.00	\$ 15,000.00	\$ 15,000.00
60	31	Greene	Family	\$ 249,634.00	\$ 121,057.00	\$ 121,057.00
61	32	Cape Girardeau	Adult/Family	\$ 263,564.00	\$ 103,820.00	\$ 103,890.00
62	32	Cape Girardeau	DWI	\$ 7,430.00	\$ 10,000.00	\$ 7,430.00
63		Mississippi, Scott	Adult/Family	\$ 239,960.00	\$ 84,000.00	\$ 84,000.00
64	33	Mississippi, Scott	DWI	\$ 11,000.00	\$ 2,500.00	\$ 2,500.00
65	34	New Madrid	Adult	\$ 44,200.00	\$ 20,000.00	\$ 20,000.00
66		Dunklin, Stoddard	Adult/Family	\$ 243,610.60	\$ 203,406.00	\$ 203,406.00
67	35	Dunklin, Stoddard	DWI	\$ 69,170.00	\$ 10,000.00	\$ 10,000.00
68	36	Butler, Ripley	Adult	\$ 157,544.90	\$ 106,685.00	\$ 106,685.00
69		Butler, Ripley	DWI	\$ 31,507.50	\$ 5,000.00	\$ 5,000.00
70	36	Butler	Veterans	\$ 14,469.40	\$ 12,000.00	\$ 12,000.00
71	37	Howell	Adult/Juvenile	\$ 68,445.00	\$ 18,300.00	\$ 18,300.00
72	38	Christian, Taney	Adult	\$ 312,620.00	\$ 151,870.00	\$ 151,870.00
73	39	Stone, Barry, Lawrence	Adult	\$ 373,382.00	\$ 238,558.00	\$ 238,558.00
74	39	Stone	DWI	\$ 49,024.00	\$ 5,000.00	\$ 5,000.00
75		Lawrence	Veterans	\$ 37,092.00		\$ 2,500.00
76	40	McDonald, Newton	Adult	\$ 96,711.20	\$ 81,671.00	\$ 81,671.00
77	40	McDonald, Newton	DWI	\$ 42,662.40	\$ 5,000.00	\$ 5,000.00
78	40	McDonald, Newton	Juvenile	\$ 74,822.40	\$ 53,965.00	\$ 53,965.00
79	40	McDonald, Newton	Family	\$ 34,285.44	\$ 5,000.00	\$ 5,000.00
80	41	Macon, Shelby	Adult	\$ 71,220.00	\$ 34,455.00	\$ 34,455.00
81		Crawford, Dent, Iron, Wayne, Reynolds	Adult	\$ 361,195.80	\$ 174,250.00	\$ 174,250.00
82	42	Crawford, Dent, Iron, Wayne, Reynolds	DWI	\$ 96,940.00	\$ 5,000.00	\$ 5,000.00
83	44	Douglas, Ozark, Wright	Adult	\$ 201,159.94	\$ 111,434.00	\$ 111,434.00
84		Douglas, Ozark, Wright	DWI	\$ 37,860.50	\$ 5,000.00	\$ 5,000.00
85	45	Pike	Adult	\$ 82,943.80	\$ 10,000.00	\$ 10,000.00
86	45	Lincoln	Adult	\$ 173,856.50	\$ 78,750.00	\$ 78,750.00
87	45	Lincoln, Pike	DWI	\$ 139,937.00	\$ 10,000.00	\$ 10,000.00
88		Lincoln, Pike	Misd. DWI	\$,	\$ -	\$ -
89	45	Lincoln, Pike	Family	\$ 40,080.00	\$ -	\$
90		Total		\$ 14,876,937.63	\$ 6,426,987.00	\$ 6,426,987.00
91		Available				\$ 6,426,987.00

Judiciary

Drug Courts Coordinating Commission

Adjudication and Treatment

	Court Improvement Projects	Circuit Courts	Drug Courts Coordinating Commission	Total
GR	\$0	\$2,060,311	\$0	\$2,060,311
FEDERAL	\$365,000	\$0	\$0	\$365,000
OTHER	\$0	\$0	\$6,620,000	\$6,620,000
TOTAL	\$365,000	\$2,060,311	\$6,620,000	\$9,045,311

1. What does this program do?

Treatment courts:

- Provide a cost effective method to allow drug and alcohol users to be diverted from incarceration in the state's prison system;
- Have a proven track record of improved program outcomes compared to regular probation or incarceration resulting in immediate cost avoidance and resulting in a lower recidivism rate;
- Allow offenders to remain active taxpayers in their communities;
- Allow offenders to obtain training or education so they are more employable at the time of graduation;
- With repeat drunk drivers as a target, DWI court programs provide intensive court supervision, provide treatment and monitor ignition interlock device for offenders who receive a Limited Driving Privilege to reduce drunk driving incidents and protect public safety;
- Reduce the number of drug addicted babies being born;
- Decrease the negative consequences of drug and alcohol abuse such as a reduction in the number of cases filed involving family disputes, abuse and neglect, truancy, property crimes, domestic violence and crimes of violence;
- Increase child support payments, number of families reunited, employment of those participating in court treatment plans, community service activity and number of GEDs earned;
- Reduce participant reliance on state and federal assistance programs like: women, infant and children services (WIC), temporary assistance to needy families (TANF), food stamps, and social security income benefits (SSI);
- Assist the Drug Courts Coordinating Commission in the administration of the treatment court programs throughout the state; administer the methods and systems adopted by the Commission; and process the payment of state monies appropriated for the treatment programs.

Judiciary

Drug Courts Coordinating Commission

Adjudication and Treatment

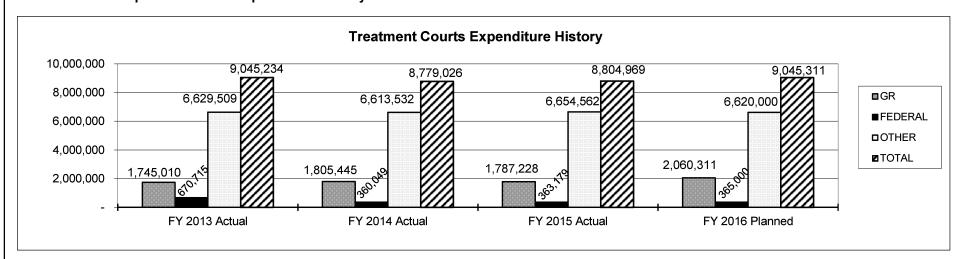
- 2. What is the authorization for this program, i.e., federal or state statute, etc? (Include the federal program number, if applicable.) §478.001 §478.009, RSMo
- 3. Are there federal matching requirements? If yes, please explain.

No.

4. Is this a federally mandated program? If yes, please explain.

No.

5. Provide actual expenditures for the prior three fiscal years.



6. What are the sources of the "Other" funds?

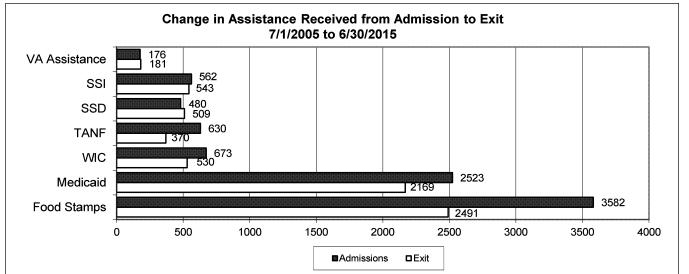
Drug Court Resources Fund

Judiciary

Drug Courts Coordinating Commission

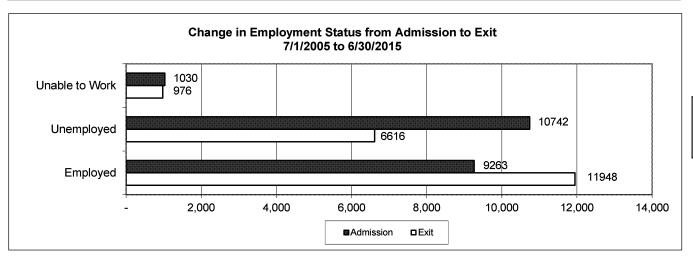
Adjudication and Treatment

7a. Provide an effectiveness measure.



SSI - Social Security Income Benefits

SSD - Social Security Disability
TANF - Temporary Assistance to Needy Families
WIC - Women, Infant and Children Services



Unable to work - is either on disability, incarcerated or injured Unemployed - is employable, but not working Employed - working full or part time

Judiciary

Drug Courts Coordinating Commission
Adjudication and Treatment

6/30/15	FY15						
\$465,219	\$30,501						
259,561	76,174						
923	218						
15,770	1,367						
90%	96%						
1,938	335						
FY15 Participant Profile 65% Male 35% Female 76% entered program through probation track 24% entered program through diversion track FY15 Average Age of Participants							
Under 18 years old 3% 36-45 years old 17% 46-55 years old 11%							
1	\$465,219 259,561 923 15,770 90% 1,938 le ation track rision track rise 5 years old 17%						

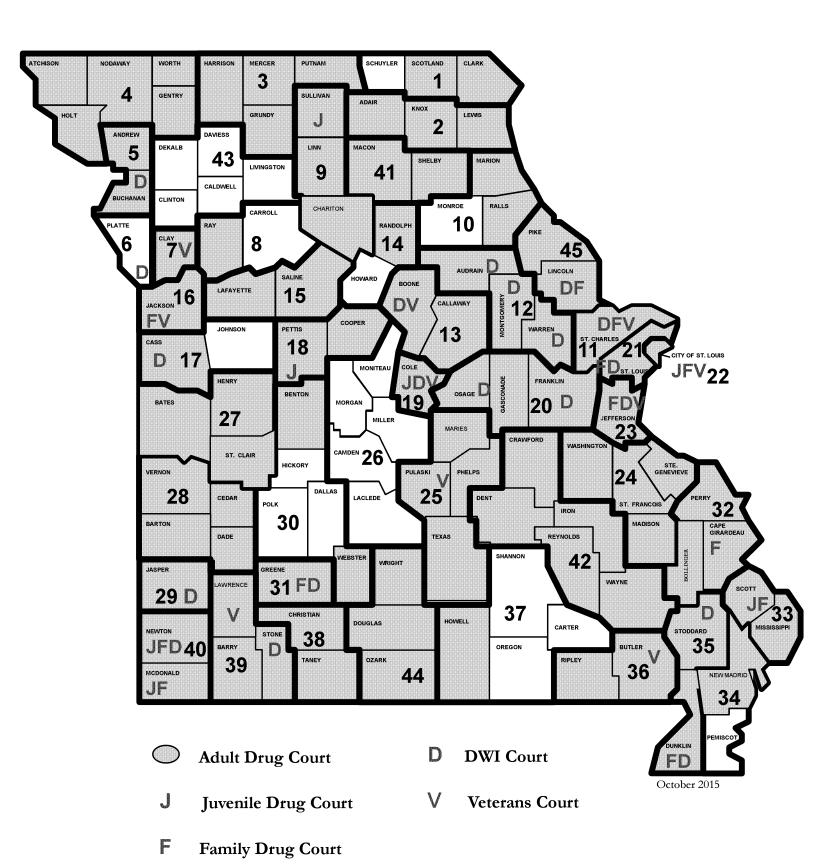
7b. Provide an efficiency measure.

Number of FY15 Treatment Court Graduates	Treatment Court Cost for 24 months	Incarceration Costs for 24 months	Savings to the State
1.367	\$6 777 586	\$16 691 070	\$9 913 484

The FY 2015 average annual cost from the Drug Court Resource Fund for an adult offender was \$2,766 (includes DWI, adult and family drug court programs). Department of Corrections FY 2015 cost per inmate is \$6,105.

Judiciary								
Drug Courts Coordinating Commission								
Adjudication and Treatment								
7c. Provide the number of clients/indiv	viduals served (if a	applicable)						
	Actual	Actual	Actual	Actual	Actual	Actual	Actual	Projected
	<u>FY09</u>	<u>FY10</u>	<u>FY11</u>	<u>FY12</u>	<u>FY13</u>	<u>FY14</u>	<u>FY15</u>	<u>FY16</u>
Adult Drug Courts								
Number of Participants	2,216	2,324	2,228	2,266	2,140	2,265	3,833	3,900
Number of Court Programs	83	83	87	90	90	90	90	90
DWI Courts								
Number of Participants	185	336	479*	829*	891	872	1,328	1,400
Number of Court Programs	9	10	14	19	18	19	20	25
Juvenile/ Family Drug Courts								
Number of Participants	405	362	364	411	401	414	710	750
Number of Court Programs	30	30	29	25	19	21	21	23
Veterans Courts								
Number of Participants	0	0	0	39	59	67	197	250
Number of Court Programs	0	0	1	3	4	7	9	12
Number of drug free babies	58	48	54	42	48	46	64	65
*The American Recovery and Reinvestmen	it Act (ARRA) grant	received to he	elp start progra	ms.				
7d. Provide a customer satisfaction me	easure, if available	е.						
N/A								

Missouri Treatment Courts



Budget Unit								
Decision Item	SUPPL DEPT	SUPPL DEPT	SUPPL GOV	SUPPL GOV	SUPPL GOV	SUPPL GOV	SUPPL	SUPPL
Budget Object Summary	REQUEST	REQUEST	RECOMMENDED	RECOMMENDED	REL RESERVE	REL RESERVE	MONTHS FOR	POSITION
Fund	DOLLAR	FTE	DOLLAR	FTE	DOLLAR	FTE		
JUDICIAL PROCEEDINGS & REVIEW								
MCCCEO Judges/Commissioners - 2100001								
PERSONAL SERVICES								
GENERAL REVENUE	11,730	0.00	C	0.00		0.00	0	0.00
TOTAL - PS	11,730	0.00	C	0.00	(0.00	0	0.00
TOTAL	11,730	0.00	0	0.00	(0.00	0	0.00
GRAND TOTAL	\$11,730	0.00	\$0	0.00	\$(0.00	\$0	0.00

Budget Unit								
Decision Item	SUPPL DEPT	SUPPL DEPT	SUPPL GOV	SUPPL GOV	SUPPL GOV	SUPPL GOV	SUPPL	SUPPL
Budget Object Summary	REQUEST	REQUEST	RECOMMENDED	RECOMMENDED	REL RESERVE	REL RESERVE	MONTHS FOR	POSITION
Fund	DOLLAR	FTE	DOLLAR	FTE	DOLLAR	FTE		
COURT OF APPEALS-WESTERN DIST								
MCCCEO Judges/Commissioners - 2100001								
PERSONAL SERVICES								
GENERAL REVENUE	16,863	0.00		0.00		0.00	0	0.00
TOTAL - PS	16,863	0.00	(0.00		0.00	0	0.00
TOTAL	16,863	0.00	0	0.00		0.00	0	0.00
GRAND TOTAL	\$16,863	0.00	\$0	0.00	\$	0.00	\$0	0.00

Budget Unit								
Decision Item	SUPPL DEPT	SUPPL DEPT	SUPPL GOV	SUPPL GOV	SUPPL GOV	SUPPL GOV	SUPPL	SUPPL
Budget Object Summary	REQUEST	REQUEST	RECOMMENDED	RECOMMENDED	REL RESERVE	REL RESERVE	MONTHS FOR	POSITION
Fund	DOLLAR	FTE	DOLLAR	FTE	DOLLAR	FTE		
COURT OF APPEALS-EASTERN DIST								
MCCCEO Judges/Commissioners - 2100001								
PERSONAL SERVICES								
GENERAL REVENUE	21,462	0.00)	0.00		0.00	0	0.00
TOTAL - PS	21,462	0.00)	0.00	(0.00	0	0.00
TOTAL	21,462	0.00)	0.00		0.00	0	0.00
GRAND TOTAL	\$21,462	0.00	\$	0.00	\$(0.00	\$0	0.00

GRAND TOTAL	\$10,731	0.00) \$0	0.00	\$(0.00	\$0	0.00
TOTAL	10,731	0.00		0.00		0.00	0	0.00
TOTAL - PS	10,731	0.00	0	0.00		0.00	0	0.00
PERSONAL SERVICES GENERAL REVENUE	10,731	0.00)	0.00	(0.00	0	0.00
COURT OF APPEALS-SOUTHERN DIS MCCCEO Judges/Commissioners - 2100001								
	DOLLAN	112	DOLLAR	115	DOLLAR	115		
Budget Object Summary Fund	REQUEST DOLLAR	REQUEST FTE	RECOMMENDED DOLLAR	RECOMMENDED FTE	REL RESERVE DOLLAR	REL RESERVE FTE	MONTHS FOR	POSITION
Decision Item	SUPPL DEPT	SUPPL DEPT	SUPPL GOV	SUPPL GOV	SUPPL GOV	SUPPL GOV	SUPPL	SUPPL
Budget Unit								

Budget Unit								
Decision Item	SUPPL DEPT	SUPPL DEPT	SUPPL GOV	SUPPL GOV	SUPPL GOV	SUPPL GOV	SUPPL	SUPPL
Budget Object Summary	REQUEST	REQUEST	RECOMMENDED I	RECOMMENDED	REL RESERVE	REL RESERVE	MONTHS FOR	POSITION
Fund	DOLLAR	FTE	DOLLAR	FTE	DOLLAR	FTE		
CIRCUIT PERSONNEL								
MCCCEO Judges/Commissioners - 2100001								
PERSONAL SERVICES GENERAL REVENUE	520,590	0.00	0	0.00		0.00	0	0.00
TOTAL - PS	520,590	0.00	0	0.00		0.00	0	0.00
EXPENSE & EQUIPMENT GENERAL REVENUE	892	0.00	0	0.00		0.00	0	0.00
TOTAL - EE	892	0.00	0	0.00		0.00	0	0.00
TOTAL	521,482	0.00	0	0.00		0.00	0	0.00
Tax Offset - 2100003								
PROGRAM-SPECIFIC								
CIRCUIT COURTS ESCROW FUND	462,589	0.00	462,589	0.00		0.00	0	0.00
TOTAL - PD	462,589	0.00	462,589	0.00		0.00	0	0.00
TOTAL	462,589	0.00	462,589	0.00		0.00	0	0.00
GRAND TOTAL	\$984,071	0.00	\$462,589	0.00	\$	0.00	\$0	0.00

Judiciary					Original FY 2016	6 House Bill	Section, if a	applicable 12	2.300, 12.315,
Judiciary									
<u> Missouri Citizen</u>	s' Commission Sa	alary Adjustr	<u>nent - Judge</u>	s (#21	00001)				
1. AMOUNT OF	REQUEST								
	FY 2016 St	upplemental	Budget Requ	uest	FY 20	016 Suppler	nental Gove	rnor's Recor	nmendation
	GR	Federal	Other	Total		GR	Federal	Other	Total
PS	581,376	0	0	581,376	PS	0	0	0	0
EE	892	0	0	892	EE	0	0	0	0
PSD	0	0	0	0	PSD	0	0	0	0
TRF	0	0	0	0	TRF	0	0	0	0
Total =	582,268	0	0	582,268	Total	0	0	0	0
FTE	0.00	0.00	0.00	0.00	FTE	0.00	0.00	0.00	0.00
POSITIONS	0	0	0	0	POSITIONS	0	0	0	0
NUMBER OF MO	ONTHS POSITION	S ARE NEED	ED:	12	NUMBER OF MO	ONTHS POS	SITIONS ARE	NEEDED: _	
Est. Fringe	340,336	0	0	340,336	Est. Fringe	0	0	0	0
-	dgeted in House B	•	_		Note: Fringes bu	idgeted in H	ouse Bill 5 ex	cept for certa	in fringes
budgeted directly	to MoDOT, Highwa	ay Patrol, and	l Conservatio	n.	budgeted directly	to MoDOT,	Highway Pat	rol, and Cons	servation.
Other Funds:					Other Funds:				

2. WHY IS THIS SUPPLEMENTAL FUNDING NEEDED? INCLUDE THE FEDERAL OR STATE STATUTORY OR CONSTITUTIONAL AUTHORIZATION FOR THIS PROGRAM.

Article XIII, section 3 of the Missouri Constitution establishes the Missouri Citizens' Commission on Compensation for Elected Officials for state elected officials, general assembly and judges. The commission issued their report on compensation on November 24, 2010, and the 96th general assembly failed to disapprove it. This is to fund the constitutionally mandated salaries of the judges and commissioners (whose salaries are statutory tied to Judges) as of July 1, 2015.

Judiciary	_	Original FY 2016 House Bill Section, if applicable 12	.300, 12.315, 12.320
Judiciary	_		
Missouri Citizens' Commission Salary Adjustment - Judges	(#2100001)	_	
		_	

3. DESCRIBE THE DETAILED ASSUMPTIONS USED TO DERIVE THE SPECIFIC REQUESTED AMOUNT. (How did you determine that the requested number of FTE were appropriate? How many positions do the requested FTE equal and for how many months do you need the supplemental funding? From what source or standard did you derive the requested levels of funding? Were alternatives such as outsourcing or automation considered? If based on new legislation, does request tie to TAFP fiscal note? If not, explain why.)

	Agency	# of	FY15	Total for	# of	FY16	Total for	Difference
	Org. No.	Judges	Salary	Current Sal.	Judges	Salary	New Salary	in Salaries
Supreme CtChief Justice	1002112	1	\$176,295	\$176,295	1	\$178,089	\$178,089	\$1,794
Supreme CtJudges	1002112	6	\$168,636	\$1,011,816	6	\$170,292	\$1,021,752	\$9,936
Western District	1003120	11	\$154,176	\$1,695,936	11	\$155,709	\$1,712,799	\$16,863
Eastern District	1003121	14	\$154,176	\$2,158,464	14	\$155,709	\$2,179,926	\$21,462
Southern District	1003122	7	\$154,176	\$1,079,232	7	\$155,709	\$1,089,963	\$10,731
Cir. Cts-Circuit Judges	1002130	142	\$145,343	\$20,638,706	142	\$146,803	\$20,846,026	\$207,320
Cir. Cts-Assoc. Cir. Judges	1002130	201	\$133,716	\$26,876,916	201	\$135,059	\$27,146,859	\$269,943
Cir. Cts-Probate Commissioner	1002130	3	\$145,343	\$436,029	3	\$146,803	\$440,409	\$4,380
Cir. Cts-Probate Commissioner	1002130	1	\$133,716	\$133,716	1	\$135,059	\$135,059	\$1,343
Cir. Cts-Deputy Probate Comm.	1002130	3	\$133,716	\$401,148	3	\$135,059	\$405,177	\$4,029
Cir. Cts-Family Court Comm.	1002130	17	\$133,716	\$2,273,172	17	\$135,059	\$2,296,003	\$22,831
Cir. Cts-Drug Court Comm.	1002130	8	\$133,716	\$1,069,728	8	\$135,059	\$1,080,472	\$10,744
Cir. Cts-Traffic Comm.	1002130	2	\$44,572	\$89,144	2	\$45,018	\$90,036	\$892
Total		416		\$58,040,302	416		\$58,622,570	\$582,268

Judiciary			_	Original FY 2	016 House B	ill Section, if	f applicable 1	2.300, 12.31	5, 12.320
Judiciary		,	-				_		
Missouri Citizens' Commission Salary Adjus	stment - Judge	es	(#2100001)						
4 DDEAK DOMNITHE DECHECT BY BUDG	ET OD IEOT O	1 400 IOD	01 400 410	FUND COUR	OF IDENTIFY	CONE TIME			
4. BREAK DOWN THE REQUEST BY BUDG	Dept Req	Dept Req	Dept Req	Dept Req	Dept Req	Dept Req	Dept Req	Dept Req	Dept Req
	GR	GR	FED	FED	OTHER	OTHER	TOTAL	TOTAL	One-Time
Budget Object Class/Joh Class	DOLLARS	FTE	DOLLARS	FTE	DOLLARS	FTE	DOLLARS	FTE	DOLLARS
Budget Object Class/Job Class	DOLLARS	FIE .	DOLLARS	FIE	DULLARS	rie_	0	0.0	DOLLARS
Judges Salary	581,376						581,376	0.0	581,376
Total PS	581,376	0.0	0	0.0	0	0.0		0.0	
Total F3	301,376	0.0	U	0.0	U	0.0	301,376	0.0	301,376
							0		0
Professional Services	892						892		892
Total EE	892						892		892
Total EE	092		U		U		092		092
Program Distributions							0		0
Total PSD									
Total F3D	U		U		U		U		U
Transfers							0		0
Total TRF						•			
Total III	U		U		U		U		U
Grand Total	582,268	0.0	0	0.0	0	0.0	582,268	0.0	582,268
									,,

Judiciary				Original FY 2	2016 House B	ill Section, i	f applicable 1	2.300, 12.31	5, 12.320
Judiciary Missouri Citizens' Commission Salary Ad	ljustment - Judge	es	- (#2100001)				-		
Budget Object Class/Job Class	Gov Rec GR DOLLARS	Gov Rec GR FTE	Gov Rec FED DOLLARS	Gov Rec FED FTE	Gov Rec OTHER DOLLARS	Gov Rec OTHER FTE	Gov Rec TOTAL DOLLARS	Gov Rec TOTAL FTE	Gov Rec One-Time DOLLARS
,							0	0.0 0.0	
Total PS	0	0.0	0	0.0	0	0.0	0	0.0	0
Total EE	0		0		0		0		0 0
Program Distributions Total PSD	0		0		0		0		0 0
Transfers Total TRF	0		0		0		0 0		0 0
Grand Total	0	0.0	0	0.0	0	0.0	0	0.0	0

Judiciary		Original F	Y 2016 House Bill Section, if applicable 1 <u>2.300, 12.315, 12.320</u>
Judiciary			
Missouri Ci	itizens' Commission Salary Adjustment - Judges (#21	00001)	
5. PERFOR	RMANCE MEASURES (If new decision item has an associated c	ore, separately ide	ntify projected performance with & without additional funding.)
5a.	Provide an effectiveness measure.	5b.	Provide an efficiency measure.
	N/A		N/A
5c.	Provide the number of clients/individuals served, if	5d.	Provide a customer satisfaction measure, if available.
	applicable.		,
	N/A		
	N/A		N/A
6. STRATE	GIES TO ACHIEVE THE PERFORMANCE MEASUREMENT TAR	GETS:	
N/A			

Budget Unit	SUPPL DEPT	SUPPL DEPT	SUPPL GOV	SUPPL GOV	SUPPL GOV	SUPPL GOV	SUPPL	SUPPL
Decision Item	REQUEST	REQUEST	RECOMMENDED	RECOMMENDED	REL RESERVE	REL RESERVE	MONTHS FOR	POSITION
Budget Object Class	DOLLAR	FTE	DOLLAR	FTE	DOLLAR	FTE		
JUDICIAL PROCEEDINGS & REVIEW								
MCCCEO Judges/Commissioners - 2100001								
SUPREME COURT JUDGE (CH)	1,794	0.00	0	0.00	0	0.00	0	0.00
SUPREME COURT JUDGE	9,936	0.00	0	0.00	0	0.00	0	0.00
TOTAL - PS	11,730	0.00	0	0.00	0	0.00	0	0.00
GRAND TOTAL	\$11,730	0.00	\$0	0.00	\$0	0.00	\$0	0.00
GENERAL REVENUE	\$11,730	0.00	\$0	0.00	\$0	0.00		0.00
FEDERAL FUNDS	\$0	0.00	\$0	0.00	\$0	0.00		0.00
OTHER FUNDS	\$0	0.00	\$0	0.00	\$0	0.00		0.00

Budget Unit	SUPPL DEPT	SUPPL DEPT	SUPPL GOV	SUPPL GOV	SUPPL GOV	SUPPL GOV	SUPPL	SUPPL
Decision Item	REQUEST	REQUEST	RECOMMENDED	RECOMMENDED	REL RESERVE	REL RESERVE	MONTHS FOR	POSITION
Budget Object Class	DOLLAR	FTE	DOLLAR	FTE	DOLLAR	FTE		
COURT OF APPEALS-WESTERN DIST								
MCCCEO Judges/Commissioners - 2100001								
APPELLATE JUDGE	16,863	0.00	(0.00	C	0.00	0	0.00
TOTAL - PS	16,863	0.00		0.00	C	0.00	0	0.00
GRAND TOTAL	\$16,863	0.00	\$0	0.00	\$0	0.00	\$0	0.00
GENERAL REVENUE	\$16,863	0.00	\$(0.00	\$0	0.00		0.00
FEDERAL FUNDS	\$0	0.00	\$0	0.00	\$0	0.00		0.00
OTHER FUNDS	\$0	0.00	\$0	0.00	\$0	0.00		0.00

Budget Unit	SUPPL DEPT	SUPPL DEPT	SUPPL GOV	SUPPL GOV	SUPPL GOV	SUPPL GOV	SUPPL	SUPPL
Decision Item	REQUEST	REQUEST	RECOMMENDED	RECOMMENDED	REL RESERVE	REL RESERVE	MONTHS FOR	POSITION
Budget Object Class	DOLLAR	FTE	DOLLAR	FTE	DOLLAR	FTE		
COURT OF APPEALS-EASTERN DIST								
MCCCEO Judges/Commissioners - 2100001								
APPELLATE JUDGE	21,462	0.00	(0.00	C	0.00	0	0.00
TOTAL - PS	21,462	0.00		0.00		0.00	0	0.00
GRAND TOTAL	\$21,462	0.00	\$0	0.00	\$0	0.00	\$0	0.00
GENERAL REVENUE	\$21,462	0.00	\$(0.00	\$0	0.00		0.00
FEDERAL FUNDS	\$0	0.00	\$0	0.00	\$0	0.00		0.00
OTHER FUNDS	\$0	0.00	\$0	0.00	\$0	0.00		0.00

Budget Unit	SUPPL DEPT	SUPPL DEPT	SUPPL GOV	SUPPL GOV	SUPPL GOV	SUPPL GOV	SUPPL	SUPPL
Decision Item	REQUEST	REQUEST	RECOMMENDED	RECOMMENDED	REL RESERVE	REL RESERVE	MONTHS FOR	POSITION
Budget Object Class	DOLLAR	FTE	DOLLAR	FTE	DOLLAR	FTE		
COURT OF APPEALS-SOUTHERN DIS								
MCCCEO Judges/Commissioners - 2100001								
APPELLATE JUDGE	10,731	0.00	1	0.00	0	0.00	0	0.00
TOTAL - PS	10,731	0.00		0.00	0	0.00	0	0.00
GRAND TOTAL	\$10,731	0.00	\$	0.00	\$0	0.00	\$0	0.00
GENERAL REVENUE	\$10,731	0.00	\$	0.00	\$0	0.00		0.00
FEDERAL FUNDS	\$0	0.00	\$	0.00	\$0	0.00		0.00
OTHER FUNDS	\$0	0.00	\$	0.00	\$0	0.00		0.00

Budget Unit	SUPPL DEPT	SUPPL DEPT	SUPPL GOV	SUPPL GOV	SUPPL GOV	SUPPL GOV	SUPPL	SUPPL
Decision Item	REQUEST	REQUEST	RECOMMENDED	RECOMMENDED	REL RESERVE	REL RESERVE	MONTHS FOR	POSITION
Budget Object Class	DOLLAR	FTE	DOLLAR	FTE	DOLLAR	FTE		
CIRCUIT PERSONNEL								
MCCCEO Judges/Commissioners - 2100001								
CIRCUIT JUDGE	207,320	0.00	C	0.00	0	0.00	0	0.00
PROBATE COMMISSIONER	5,723	0.00	C	0.00	0	0.00	0	0.00
ASSOCIATE CIRCUIT JUDGE	269,943	0.00	C	0.00	0	0.00	0	0.00
DEPUTY PROBATE COMMISSIONER	4,029	0.00	C	0.00	0	0.00	0	0.00
FAMILY COURT COMMISSIONER	22,831	0.00	C	0.00	0	0.00	0	0.00
DRUG COURT COMMISSIONER	10,744	0.00	C	0.00	0	0.00	0	0.00
TOTAL - PS	520,590	0.00		0.00	0	0.00	0	0.00
PROFESSIONAL SERVICES	892	0.00	C	0.00	0	0.00	0	0.00
TOTAL - EE	892	0.00		0.00	0	0.00	0	0.00
GRAND TOTAL	\$521,482	0.00	\$0	0.00	\$0	0.00	\$0	0.00
GENERAL REVENUE	\$521,482	0.00	\$0	0.00	\$0	0.00		0.00
FEDERAL FUNDS	\$0	0.00	\$0	0.00	\$0	0.00		0.00
OTHER FUNDS	\$0	0.00	\$0	0.00	\$0	0.00		0.00

			SU	PPLEMENTAL N	IEW DECISION ITEM				
Judiciary									
Circuit Court	s								
Tax Offset			DI	(#2100003)	Original FY 2	016 House E	Bill Section, if	applicable _	12.320
1. AMOUNT	OF REQUEST	•							
F	Y 2016 Suppl	emental Bud	get Request		FY 2016	Supplement	al Governor's	Recommen	dation
	GR	Federal	Other	Total		GR	Federal	Other	Total
PS	0	0	0	0	PS	0	0	0	0
EE	0	0	0	0	EE	0	0	0	0
PSD	0	0	462,589	462,589	PSD	0	0	462,589	462,589
TRF	0	0	0	0	TRF	0	0	0	0
Total	0	0	462,589	462,589	Total	0	0	462,589	462,589
FTE	0.00	0.00	0.00	0.00	FTE	0.00	0.00	0.00	0.00
POSITIONS	0	0	0	0	POSITIONS	0	0	0	0
NUMBER OF	MONTHS PO	SITIONS ARE	NEEDED: _	3	NUMBER OF	MONTHS PO	OSITIONS AR	E NEEDED:_	3
Est. Fringe	0	0	0	0	Est. Fringe	0	0	0	0
Note: Fringes budgeted dire	-	, Highway Pai	rol, and Cons	-	Note: Fringes budgeted direct Other Funds: C	ctly to MoDO	T, Highway Pa	atrol, and Con	_

2. WHY IS THIS SUPPLEMENTAL FUNDING NEEDED? INCLUDE THE FEDERAL OR STATE STATUTORY OR CONSTITUTIONAL AUTHORIZATION FOR THIS PROGRAM.

Section 488.5028 authorizes courts to collect delinquent court costs, fines, and other sums due to the state or a political subdivision by offsetting an individual's Missouri tax refund. The Department of Revenue transfers tax refunds from general revenue into the Circuit Court Escrow fund to be distributed to the Circuit Courts. The collections in FY15 exceed the transfer authority for the Department of Revenue by \$462,588.54. These funds were transferred to the Circuit Court Escrow fund and paid out to the Circuit Courts in FY16.

3. DESCRIBE THE DETAILED ASSUMPTIONS USED TO DERIVE THE SPECIFIC REQUESTED AMOUNT. (How did you determine that the requested number of FTE were appropriate? From what source or standard did you derive the requested levels of funding? Were alternatives such as outsourcing or automation considered? If based on new legislation, does request tie to TAFP fiscal note? If not, explain why.

The amount transferred to the Circuit Court Escrow fund in FY16 for collection in FY15 was \$462.589.

	S	UPPLEMENT	AL NEW DE	CISION ITEM					
Judiciary									_
Circuit Courts									
Tax Offset	D	I (#2100003)		Original FY	2016 House E	Bill Section,	if applicable _.	12.320	_
4. BREAK DOWN THE REQUEST BY	BUDGET OBJ	IECT CLASS	JOB CLASS	, AND FUND	SOURCE.				
	Dept Req	Dept Req	Dept Req	Dept Req	Dept Req	Dept Req	Dept Req	Dept Req	
	GR	GR	FED	FED	OTHER	OTHER	TOTAL	TOTAL	
Budget Object Class/Job Class	DOLLARS	FTE	DOLLARS	FTE	DOLLARS	FTE	DOLLARS	FTE	Е
							0	0.0	0
							0	0.0	0
Total PS	0	0.0	0	0.0	0	0.0	0	0.0	0
							0		
							0		
							0		
Total EE	0	•	0		0	•	0		
Program Distributions					462,589		462,589		
Total PSD	0	•	0		462,589	•	462,589		
Transfers							0		
Total TRF	0	•	0		0	•	0		
Grand Total	0	0.0	0	0.0	462,589	0.0	462,589	0.0	<u>-</u>

Judiciary									
Circuit Courts Tax Offset	n	I (#2100003)		Original EV	2016 Hausa E	Rill Contion	if applicable	12 220	
Tax Offset	<u> </u>	1 (#2100003)		Original F1	2016 House E	om Section,	п аррпсавіе_	12.320	_
Product Object Object (Joh Object	Gov Rec GR	Gov Rec GR	Gov Rec FED	Gov Rec FED	Gov Rec OTHER	Gov Rec OTHER	Gov Rec TOTAL	Gov Rec TOTAL	
Budget Object Class/Job Class	DOLLARS	FTE	DOLLARS	FTE	DOLLARS	FTE	DOLLARS	FTE 0.0	_
							0	0.0	
Total PS	0	0.0	0	0.0	0	0.0	0	0.0	
							0		
							0		
							0		
	- <u></u>				_		0		
Total EE	0		0		0		0		
Program Distributions					462,589		462,589		
Total PSD	0	•	0	•	462,589	•	462,589		
Transfers							0		
Total TRF	0		0	•	0		0		
Grand Total	0	0.0	0	0.0	462,589	0.0	462,589	0.0	<u>)</u>

	SUPPLEMENTAL NE	W DECISION ITE	EM
udiciary ircuit Cou	urts		
ax Offset		Original F	Y 2016 House Bill Section, if applicable 12.320
. PERFOI	RMANCE MEASURES (If new decision item has an associate funding.)	ed core, separat	ely identify projected performance with & without
5a.	Provide an effectiveness measure.	5b.	Provide an efficiency measure.
	N/A		N/A
5 c.	Provide the number of clients/individuals served, if applicable.	5d.	Provide a customer satisfaction measure, if available.
	N/A		N/A
	EGIES TO ACHIEVE THE PERFORMANCE MEASUREMENT	TARGETS:	
N/A			

Budget Unit		SUPPL DEPT	SUPPL DEPT	SUPPL GOV	SUPPL GOV	SUPPL GOV	SUPPL GOV	SUPPL	SUPPL
Decision Item		REQUEST	REQUEST	RECOMMENDED	RECOMMENDED	REL RESERVE	REL RESERVE	MONTHS FOR	POSITION
Budget Object Class		DOLLAR	FTE	DOLLAR	FTE	DOLLAR	FTE		
CIRCUIT PERSONNEL									
Tax Offset - 2100003									
REFUNDS		462,589	0.00	462,589	0.00	0	0.00	0	0.00
TOTAL - PD		462,589	0.00	462,589	0.00	0	0.00	0	0.00
GRAND TOTAL		\$462,589	0.00	\$462,589	0.00	\$0	0.00	\$0	0.00
	GENERAL REVENUE	\$0	0.00	\$0	0.00	\$0	0.00		0.00
	FEDERAL FUNDS	\$0	0.00	\$0	0.00	\$0	0.00		0.00
	OTHER FUNDS	\$462,589	0.00	\$462,589	0.00	\$0	0.00		0.00

FUND FINANCIAL SUMMARIES

STATE OF MISSOURI FUND FINANCIAL SUMMARY

X Federal Fund

DEPARTMENT: Judiciary

FUND NAME: Judiciary - Federal

FUND NUMBER: 0137

Statutory		X Administratively Create	ed	Subject To Biennial S	Sweep			
Constitutional		Interest Deposited To I	-und	Subject to Other Sweeps (see No				
ELIND ODERATIONS	FY 2015 ADJUSTED APPROP	FY 2015 ACTUAL SPENDING	FY 2016 ADJUSTED APPROP	FY 2017 REQUESTED	FY 2017 GOVERNOR RECOMMEND			
FUND OPERATIONS BEGINNING CASH BALANCE				· ·				
RECEIPTS:	9,428,811	9,428,811	9,329,394	8,863,121	8,863,121			
REVENUE (Cash Basis: July 1 - June 30)	6,941,873	6,941,873	6,803,300	6,803,300	6,803,300			
TRANSFERS IN	0,941,073	0,941,075	0,000,000	0,000,000	0,000,000			
TOTAL RECEIPTS	6,941,873	6,941,873	6,803,300	6,803,300	6,803,300			
TOTAL RESOURCES AVAILABLE	16,370,684	16,370,684	16,132,694	15,666,421	15,666,421			
APPROPRIATIONS (INCLUDES REAPPRO	PS):							
OPERATING APPROPS	10,664,106	6,036,409	10,720,742	10,808,186	10,900,503			
TRANSFER APPROPS	1,048,361	1,004,881	1,127,677	1,127,677	1,127,677			
CAPITAL IMPROVEMENTS APPROPS	0	0	0	0	0			
TOTAL APPROPRIATIONS	11,712,467	7,041,290	11,848,419	11,935,863	12,028,180			
BUDGET BALANCE	4,658,217	9,329,394	4,284,275	3,730,558	3,638,241			
UNEXPENDED APPROPRIATION *	4,671,177	0	4,578,846	4,578,846	4,578,849			
OTHER ADJUSTMENTS	0	0	0	0	0			
ENDING CASH BALANCE	9,329,394	9,329,394	8,863,121	8,309,404	8,217,090			
FUND OBLIGATIONS								
ENDING CASH BALANCE	9,329,394	9,329,394	8,863,121	8,309,404	8,217,090			
OTHER OBLIGATIONS								
OUTSTANDING PROJECTS	0	0	0	0	0			
CASH FLOW NEEDS	2,000,000	2,000,000	2,000,000	2,000,000	2,000,000			
TOTAL OTHER OBLIGATIONS	2,000,000	2,000,000	2,000,000	2,000,000	2,000,000			
UNOBLIGATED CASH BALANCE	7,329,394	7,329,394	6,863,121	6,309,404	6,217,090			

^{*} Do not include in the Prior Year Actual column as doing so would double count lapse & reserve.

STATE OF MISSOURI FUND FINANCIAL SUMMARY

500,000

500,000

491,196

STATE OF MISSOURI FUND FINANCIAL SUMMARY

Federal Fund

DEPARTMENT: Judiciary

OUTSTANDING PROJECTS

TOTAL OTHER OBLIGATIONS

UNOBLIGATED CASH BALANCE

CASH FLOW NEEDS

FUND NAME: Statewide Court Automation

FUND NUMBER: 0270

0....

X Statutory <u>473.055 and 488.5025 RSMo</u>		Administratively Create		Subject To Biennial Sweep			
Constitutional	Interest Deposited To Fund			Subject to Other Sweeps (see Notes)			
FUND OPERATIONS	FY 2015 ADJUSTED APPROP	FY 2015 ACTUAL SPENDING	FY 2016 ADJUSTED APPROP	FY 2017 REQUESTED	FY 2017 GOVERNOR RECOMMEND		
BEGINNING CASH BALANCE	1,249,509	1,249,509	1,427,768	1,225,711	1,225,711		
RECEIPTS:	4 554 110	4 554 110	4 000 000	4 000 000	4 000 000		
REVENUE (Cash Basis: July 1 - June 30) TRANSFERS IN	4,554,113	4,554,113	4,636,690	4,636,690	4,636,690		
TOTAL RECEIPTS	4,554,113	4,554,113	4,636,690	4,636,690	4,636,690		
TOTAL RESOURCES AVAILABLE	5,803,622	5,803,622	6,064,458	5,862,401	5,862,401		
APPROPRIATIONS (INCLUDES REAPPROP	,						
OPERATING APPROPS	5,209,330	3,748,691	5,218,031	5,218,031	5,250,489		
TRANSFER APPROPS	703,298	627,162	696,069	696,069	696,069		
CAPITAL IMPROVEMENTS APPROPS _	0	0	0	0	0		
TOTAL APPROPRIATIONS	5,912,628	4,375,853	5,914,100	5,914,100	5,946,558		
BUDGET BALANCE	(109,006)	1,427,768	150,358	(51,699)	(84,157)		
UNEXPENDED APPROPRIATION *	1,536,775	0	1,075,353	1,075,353	1,075,353		
OTHER ADJUSTMENTS	0	0	0	0	0		
ENDING CASH BALANCE 1,427,769		1,427,768	1,225,711	1,023,654	991,196		
FUND OBLIGATIONS							
ENDING CASH BALANCE OTHER OBLIGATIONS	1,427,769	1,427,768	1,225,711	1,023,654	991,196		

0

500,000

500,000

725,711

500,000

500,000

523,654

500,000

500,000

927,768

0

500,000

500,000

927,769

^{*} Do not include in the Prior Year Actual column as doing so would double count lapse & reserve.

DEPARTMENT:	Judiciary
FUND NAME:	Statewide Court Automation
FUND NUMBER:	0270
DEVENUE COUE	NOTe. Consequently and the second for
REVENUE SOUP	RCE: Seven dollar court fee.
FIIND DIIRDOSE	To account for an additional court cost to be assessed in all civil cases filed in circuit courts and all criminal cases including municipal
or county ordinan	ce violations heard by an associate judge and violations of traffic laws of the state. Monies collected are to be used to develop and for statewide court automation system.
EXPLANATION being available for	OF UNEXPENDED APPROPRIATION AMOUNT: Unexpended appropriation amount is based on the other funding sources potentially
being available it	in L-court needs.
EYPI ANATION	OF OTHER ADJUSTMENTS: N/A
LAFLANATION	OTTIER ADDOCTMENTS. WA
EXPLANATION	OF OUTSTANDING PROJECTS: N/A
EXPLANATION	OF CASH FLOW NEEDS: Cash flow needs were estimated based on the ongoing operational cost of the judiciary infrastructure.
OTHER NOTES:	NI/A
OTHER NOTES:	

DEPARTMENT: Judiciary

FUND NAME: Supreme Court Publication Revolving Fund

			FY 2015	FY 2015	FY 2016	FY 2017	FY 2017
X	Statutory Constitutional	477.235 RSMo		Administratively Created Interest Deposited To Fund		Subject To Biennial S Subject to Other Swe	•
				Federal Fund			

	FY 2015 ADJUSTED	FY 2015 ACTUAL	FY 2016 ADJUSTED	FY 2017	FY 2017 GOVERNOR
FUND OPERATIONS	APPROP	SPENDING	APPROP	REQUESTED	RECOMMEND
BEGINNING CASH BALANCE	79,552	79,552	147,813	55,550	55,550
RECEIPTS:					
REVENUE (Cash Basis: July 1 - June 30)	126,309	126,309	90,550	90,550	90,550
TRANSFERS IN _	0	0	0	0	0
TOTAL RECEIPTS	126,309	126,309	90,550	90,550	90,550
TOTAL RESOURCES AVAILABLE	205,861	205,861	238,363	146,100	146,100
APPROPRIATIONS (INCLUDES REAPPROP	PS):				
OPERATING APPROPS	150,000	58,048	150,000	150,000	150,000
TRANSFER APPROPS	0	0	97,813	0	0
CAPITAL IMPROVEMENTS APPROPS	0	0	0	0	0
TOTAL APPROPRIATIONS	150,000	58,048	247,813	150,000	150,000
BUDGET BALANCE	55,861	147,813	(9,450)	(3,900)	(3,900)
UNEXPENDED APPROPRIATION *	91,952	0	65,000	55,000	55,000
OTHER ADJUSTMENTS	0	0	0	0	0
ENDING CASH BALANCE	147,813	147,813	55,550	51,100	51,100
FUND OBLIGATIONS					
ENDING CASH BALANCE	147,813	147,813	55,550	51,100	51,100
OTHER OBLIGATIONS					
OUTSTANDING PROJECTS	0	0	0	0	0
CASH FLOW NEEDS	50,000	50,000	50,000	50,000	50,000
TOTAL OTHER OBLIGATIONS	50,000	50,000	50,000	50,000	50,000
UNOBLIGATED CASH BALANCE	97,813	97,813	5,550	1,100	1,100

^{*} Do not include in the Prior Year Actual column as doing so would double count lapse & reserve.

STATE OF MISSOURI

	FUND FINANCIAL SUMMARY
DEPARTMENT:	Judiciary
FUND NAME:	Supreme Court Publication Revolving Fund
FUND NUMBER:	0525
REVENUE SOUR	ICE: The sale of publications, opinion summaries, pending issues digests and subscriptions available to the public.
	: The monies are to be spent to cover the cost of compiling, publishing and mailing of updates to rules and guidelines, opinion
summaries and pe	ending issues digests.
EXPLANATION (OF UNEXPENDED APPROPRIATION AMOUNT: Expenditures are based on request for the publications which vary from year to year.
EVEL ANATION A	OF OTHER ADJUSTMENTS: N/A
EXPLANATION	OF OTHER ADJUSTMENTS: N/A
EXPLANATION (OF OUTSTANDING PROJECTS: N/A
EXPLANATION	OF CASH FLOW NEEDS: Equals amount exempted from Section 33.080 RSMo transfer.

OTHER NOTES: As per Section 477.235.3 RSMo, \$50,000 is exempt from the provision of Section 33.080 RSMo.

DEPARTMENT: Judiciary
FUND NAME: CASA Fund
FUND NUMBER: 0590

FUNL	NOMBER:	0590			
				Federal Fund	_
X s	tatutory	476.777 RSMo		Administratively Created	Subject To Biennial Sweep
	onstitutional		Χ	Interest Deposited To Fund	Subject to Other Sweeps (see Notes)

	FY 2015 ADJUSTED	FY 2015 ACTUAL	FY 2016 ADJUSTED	FY 2017	FY 2017 GOVERNOR
FUND OPERATIONS	APPROP	SPENDING	APPROP	REQUESTED	RECOMMEND
BEGINNING CASH BALANCE	74,590	74,590	75,411	79,010	79,010
RECEIPTS:					
REVENUE (Cash Basis: July 1 - June 30)	76,167	76,167	76,167	76,167	76,167
TRANSFERS IN	0	0	0	0	0
TOTAL RECEIPTS	76,167	76,167	76,167	76,167	76,167
TOTAL RESOURCES AVAILABLE	150,757	150,757	151,578	155,177	155,177
APPROPRIATIONS (INCLUDES REAPPROF	PS):				
OPERATING APPROPS	100,000	74,590	100,000	100,000	100,000
TRANSFER APPROPS	757	756	748	748	0
CAPITAL IMPROVEMENTS APPROPS	0_	0	0	0	0
TOTAL APPROPRIATIONS	100,757	75,346	100,748	100,748	100,000
BUDGET BALANCE	50,000	75,411	50,830	54,429	55,177
UNEXPENDED APPROPRIATION *	25,411	0	28,180	20,990	20,990
OTHER ADJUSTMENTS	0_	0	0	0	0
ENDING CASH BALANCE	75,411	75,411	79,010	75,419	76,167
FUND OBLIGATIONS					
ENDING CASH BALANCE	75,411	75,411	79,010	75,419	76,167
OTHER OBLIGATIONS					
OUTSTANDING PROJECTS	71,820	71,820	79,010	75,419	76,167
CASH FLOW NEEDS	0_	0	0	0	0
TOTAL OTHER OBLIGATIONS	71,820	71,820	79,010	75,419	76,167
UNOBLIGATED CASH BALANCE	3,591	3,591	0	0	0

^{*} Do not include in the Prior Year Actual column as doing so would double count lapse & reserve.

DEPARTMENT: Judiciary
FUND NAME: CASA Fund
ELIND NUMBER: 0500

FUND NUMBER: 0590
REVENUE SOURCE: Is a two dollar surcharge on domestic relations' case collected by circuit court clerks.
FUND PURPOSE: To account for monies appropriated by the General Assembly, gifts, contributions, grants, bequests or other aid received from federal,
private, or other sources, and a surcharge of two dollars per domestic relations case collected by the circuit courts clerks.
EVEL ANATION OF UNEVERNEED APPROPRIATION ANOUNT. The control of the difference of the difference of the control of the cont
EXPLANATION OF UNEXPENDED APPROPRIATION AMOUNT: The unexpended appropriation amount is the difference between the CASA appropriation and the prior year cash balance, which is distributed to the local CASA offices each year.
EXPLANATION OF OTHER ADJUSTMENTS: Outstanding project equals the amount that needs to be paid out to the local CASA office during the following year.
EXPLANATION OF OUTSTANDING PROJECTS: N/A
EVELANATION OF CACH FLOW NEEDS. NVA
EXPLANATION OF CASH FLOW NEEDS: N/A
OTHER NOTES: The ending cash balance is distributed each year to the local CASA office at a rate of 15% to the newly established CASA offices and
85% to the existing CASA offices.

DEPARTMENT: Judiciary

FUND NAME: Circuit Court Escrow Fund

		Federal Fund			
X Statutory 488.5028 RSMo		Administratively Crea	ated	Subject To Biennia	al Sweep
Constitutional	L	X Interest Deposited T	Interest Deposited To Fund		weeps (see Notes)
	FY 2015 ADJUSTED	FY 2015 ACTUAL	FY 2016 ADJUSTED	FY 2017	FY 2017 GOVERNOI

	FY 2015 ADJUSTED	FY 2015 ACTUAL	FY 2016 ADJUSTED	FY 2017	FY 2017 GOVERNOR
FUND OPERATIONS	APPROP	SPENDING	APPROP	REQUESTED	RECOMMEND
BEGINNING CASH BALANCE	98,542	98,542	935	23,137	23,137
RECEIPTS:					
REVENUE (Cash Basis: July 1 - June 30)	1,603,980	1,603,980	2,490,291	2,520,040	2,520,040
TRANSFERS IN	0	0	0	0	0
TOTAL RECEIPTS	1,603,980	1,603,980	2,490,291	2,520,040	2,520,040
TOTAL RESOURCES AVAILABLE	1,702,522	1,702,522	2,491,226	2,543,177	2,543,177
APPROPRIATIONS (INCLUDES REAPPROP	PS):				
OPERATING APPROPS	2,005,500	1,701,587	2,468,089	2,524,249	2,524,249
TRANSFER APPROPS	0	0	0	0	0
CAPITAL IMPROVEMENTS APPROPS	0	0	0	0	0
TOTAL APPROPRIATIONS	2,005,500	1,701,587	2,468,089	2,524,249	2,524,249
BUDGET BALANCE	(302,978)	935	23,137	18,928	18,928
UNEXPENDED APPROPRIATION *	303,913	0	0	0	0
OTHER ADJUSTMENTS	0	0	0	0	0
ENDING CASH BALANCE	935	935	23,137	18,928	18,928
FUND OBLIGATIONS					
ENDING CASH BALANCE	935	935	23,137	18,928	18,928
OTHER OBLIGATIONS					
OUTSTANDING PROJECTS	0	0	23,137	18,928	18,928
CASH FLOW NEEDS	0	0	0	0	0
TOTAL OTHER OBLIGATIONS	0	0	23,137	18,928	18,928
UNOBLIGATED CASH BALANCE	935	935	(0)	(0)	(0)

^{*} Do not include in the Prior Year Actual column as doing so would double count lapse & reserve.

DEPARTMENT:	Judiciary
FUND NAME:	Circuit Court Escrow Fund
FUND NUMBER:	0718
REVENUE SOUF	RCE: Money setoff of an income tax refund.
	: To account for monies setoff of an income tax refund for the purpose of paying delinquent court costs, fines, fees, or other sums
ordered by a cou	rt. Monies are disbursed to the state, other political subdivision or refunded back to the taxpayer or taxpayer's spouse.
EVEL ANATION	OF LINEYDENDED ADDRODDIATION AMOUNT. Expanditures are based on tay refunds denosited into the fund which yarry from year
to year.	OF UNEXPENDED APPROPRIATION AMOUNT: Expenditures are based on tax refunds deposited into the fund which vary from year
to year.	
EXPLANATION	OF OTHER ADJUSTMENTS: N/A
EXPLANATION (OF OUTSTANDING PROJECTS: Equals the amount in the funds that needs to be distributed to the counties.
LXI LANATION	OF OCTOTARDING FROM THE Equals the amount in the runds that needs to be distributed to the counties.
EXPLANATION	OF CASH FLOW NEEDS: N/A
[a=::== ::a===	N/A
OTHER NOTES:	: N/A

DEPARTMENT:

Judiciary Drug Court Resources Fund FUND NAME:

_		EV 001E	EV 001E EV 0	0010	EV 0017	EV 0017
	Constitutional		Interest Deposited To Fund		Subject to Other Swe	eps (see Notes)
	X Statutory 478.009 RSMo		Administratively Created		Subject To Biennial S	Sweep
_	<u></u>		Federal Fund	_		

	FY 2015 ADJUSTED	FY 2015 ACTUAL	FY 2016 ADJUSTED	FY 2017	FY 2017 GOVERNOR
FUND OPERATIONS	APPROP	SPENDING	APPROP	REQUESTED	RECOMMEND
BEGINNING CASH BALANCE	425,611	425,611	421,844	370,113	370,113
RECEIPTS:					
REVENUE (Cash Basis: July 1 - June 30)	0	0	0	0	0
TRANSFERS IN	6,735,387	6,735,387	6,736,778	8,035,562	6,741,971
TOTAL RECEIPTS	6,735,387	6,735,387	6,736,778	8,035,562	6,741,971
TOTAL RESOURCES AVAILABLE	7,160,998	7,160,998	7,158,622	8,405,675	7,112,084
APPROPRIATIONS (INCLUDES REAPPROP	PS):				
OPERATING APPROPS	6,929,397	6,654,562	6,930,505	8,229,289	6,934,641
TRANSFER APPROPS	86,034	84,592	83,004	83,004	83,004
CAPITAL IMPROVEMENTS APPROPS	0	0	0	0	0
TOTAL APPROPRIATIONS	7,015,431	6,739,154	7,013,509	8,312,293	7,017,645
BUDGET BALANCE	145,567	421,844	145,113	93,382	94,439
UNEXPENDED APPROPRIATION *	276,277	0	225,000	225,000	225,000
OTHER ADJUSTMENTS	0	0	0	0	0
ENDING CASH BALANCE	421,844	421,844	370,113	318,382	319,439
FUND OBLIGATIONS					
ENDING CASH BALANCE	421,844	421,844	370,113	318,382	319,439
OTHER OBLIGATIONS					
OUTSTANDING PROJECTS	200,000	200,000	200,000	200,000	200,000
CASH FLOW NEEDS	50,000	50,000	50,000	50,000	50,000
TOTAL OTHER OBLIGATIONS	250,000	250,000	250,000	250,000	250,000
UNOBLIGATED CASH BALANCE	171,844	171,844	120,113	68,382	69,439

^{*} Do not include in the Prior Year Actual column as doing so would double count lapse & reserve.

DEPARTMENT:	Judiciary
FUND NAME:	Drug Court Resources Fund
FUND NUMBER:	0733
DEVENUE SOUR	CE: General revenue transfer.
REVENUE 300h	CE. General revenue transier.
FUND PURPOSE	: This fund will account for monies available for allocation or distribution by the Drug Court Coordinating Commission.
	OF UNEXPENDED APPROPRIATION AMOUNT: Treatment court cost vary depending on the number of participant and the type of
treatment service	s they need.
EXPLANATION (OF OTHER ADJUSTMENTS: N/A
EXPLANATION (OF OUTSTANDING PROJECTS: Represents the estimated amount of June services that are paid for in July.
	OF CASH FLOW NEEDS: Cash flow needs are estimated based on amounts needed to meet payroll cost until the first quarter general
revenue transfer	is completed.
OTHER NOTES:	N/A

DEPARTMENT:

Judiciary Basic Civil Legal Services Fund FUND NAME:

		Federal Fund		_	
X Statutory 478.009 RSMo		Administratively Created		Subject To Biennial S	weep
Constitutional		Interest Deposited To Fund		Subject to Other Swe	eps (see Notes)
	EV 2015	EV 2015 EV	2016	EV 2017	EV 2017

	FY 2015 ADJUSTED	FY 2015 ACTUAL	FY 2016 ADJUSTED	FY 2017	FY 2017 GOVERNOR
FUND OPERATIONS	APPROP	SPENDING	APPROP	REQUESTED	RECOMMEND
BEGINNING CASH BALANCE	223,277	223,277	260,916	200,483	200,483
RECEIPTS:					
REVENUE (Cash Basis: July 1 - June 30)	4,229,087	4,229,087	4,136,586	4,134,877	4,134,877
TRANSFERS IN	0	0	0	0	0
TOTAL RECEIPTS	4,229,087	4,229,087	4,136,586	4,134,877	4,134,877
TOTAL RESOURCES AVAILABLE	4,452,364	4,452,364	4,397,502	4,335,360	4,335,360
APPROPRIATIONS (INCLUDES REAPPROP	PS):				
OPERATING APPROPS	5,096,200	4,131,084	5,096,662	5,096,662	5,098,498
TRANSFER APPROPS	68,421	60,365	75,357	75,357	75,357
CAPITAL IMPROVEMENTS APPROPS	0_	0	0	0	0
TOTAL APPROPRIATIONS	5,164,621	4,191,449	5,172,019	5,172,019	5,173,855
BUDGET BALANCE	(712,257)	260,916	(774,517)	(836,659)	(838,495)
UNEXPENDED APPROPRIATION *	973,172	0	975,000	975,000	975,000
OTHER ADJUSTMENTS	0_	0	0	0	0
ENDING CASH BALANCE	260,915	260,916	200,483	138,341	136,505
FUND OBLIGATIONS					
ENDING CASH BALANCE	260,915	260,916	200,483	138,341	136,505
OTHER OBLIGATIONS					
OUTSTANDING PROJECTS	225,915	225,915	165,482	103,340	101,504
CASH FLOW NEEDS	35,000	35,000	35,000	35,000	35,000
TOTAL OTHER OBLIGATIONS	260,915	260,915	200,482	138,340	136,504
UNOBLIGATED CASH BALANCE	0	0	1	1	1

^{*} Do not include in the Prior Year Actual column as doing so would double count lapse & reserve.

FUND FINANCIAL SUMMARY
DEPARTMENT: Judiciary
FUND NAME: Basic Civil Legal Services Fund
FUND NUMBER: 0757
REVENUE SOURCE: Filing fee on certain civil and criminal actions of \$20 in the Missouri Supreme Court and Courts of Appeals, \$10 in the Circuit Courts and \$8 in the Associate Circuit Courts.
FUND PURPOSE: Moneys shall be disbursed to legal services organizations in this state to provide legal representation to eligible low-income persons in this state in civil matters.
EXPLANATION OF UNEXPENDED APPROPRIATION AMOUNT: Expenditures are based on court fee collections which are down due to new court case filings being down.
EVELANATION OF OTHER AR HIGTMENTO. N/A
EXPLANATION OF OTHER ADJUSTMENTS: N/A
EXPLANATION OF OUTSTANDING PROJECTS: Represents the estimated amount of funds to be distributed to the legal aid offices.
EXPLANATION OF CASH FLOW NEEDS: Cash flow needs are estimated based on payroll for two months and start up cost each fiscal year.
OTHER NOTES: N/A

DEPARTMENT: Judiciary

FUND NAME: State Court Administration Revolving Fund

	_			Federal Fund		
Х	Statutory	476.058 RSMo		Administratively Created		Subject To Biennial Sweep
	Constitutional			Interest Deposited To Fund	Χ	Subject to Other Sweeps (see Notes)

	FY 2015 ADJUSTED	FY 2015 ACTUAL	FY 2016 ADJUSTED	FY 2017	FY 2017 GOVERNOR
FUND OPERATIONS	APPROP	SPENDING	APPROP	REQUESTED	RECOMMEND
BEGINNING CASH BALANCE	110,376	110,376	193,742	100,000	100,000
RECEIPTS:					
REVENUE (Cash Basis: July 1 - June 30)	173,440	173,440	155,000	155,000	155,000
TRANSFERS IN	0	0	0	0	0
TOTAL RECEIPTS	173,440	173,440	155,000	155,000	155,000
TOTAL RESOURCES AVAILABLE	283,816	283,816	348,742	255,000	255,000
APPROPRIATIONS (INCLUDES REAPPROF	PS):				
OPERATING APPROPS	230,000	90,074	230,000	230,000	230,000
TRANSFER APPROPS	0	0	143,742	0	0
CAPITAL IMPROVEMENTS APPROPS	0	0	0	0	0
TOTAL APPROPRIATIONS	230,000	90,074	373,742	230,000	230,000
BUDGET BALANCE	53,816	193,742	(25,000)	25,000	25,000
UNEXPENDED APPROPRIATION *	139,926	0	125,000	125,000	125,000
OTHER ADJUSTMENTS	0	0	0	0	0
ENDING CASH BALANCE	193,742	193,742	100,000	150,000	150,000
FUND OBLIGATIONS					
ENDING CASH BALANCE	193,742	193,742	100,000	150,000	150,000
OTHER OBLIGATIONS					
OUTSTANDING PROJECTS	0	0	0	0	0
CASH FLOW NEEDS	50,000	50,000	50,000	50,000	0
TOTAL OTHER OBLIGATIONS	50,000	50,000	50,000	50,000	0
UNOBLIGATED CASH BALANCE	143,742	143,742	50,000	100,000	150,000

^{*} Do not include in the Prior Year Actual column as doing so would double count lapse & reserve.

DEPARTMENT: Judiciary

FUND NAME: State Court Administration Revolving Fund

FUND NUMBER: 0831

REVENUE SOURCE: Money received by or on behalf of the state court administrator for registration fees, grants, transcripts fees or other sources in connection with the training and education of court personnel and for the payment of transcription services.

FUND PURPOSE: To account for moneys received by or on behalf of the state court administrator for registration fees, grants, transcripts fees or other sources in connection with the training of court personnel and for the payment of transcription services.

EXPLANATION OF UNEXPENDED APPROPRIATION AMOUNT: Expenditures are based on transcript request received and vary from year to year.

EXPLANATION OF OTHER ADJUSTMENTS: N/A

EXPLANATION OF OUTSTANDING PROJECTS: N/A

EXPLANATION OF CASH FLOW NEEDS: Cash flows needs represent funds transferred from Fund 0137 in FY 2004 to start up transcript payments.

OTHER NOTES: Any unexpended balance remaining in the fund at the end of each biennium shall be exempt until the amount in the fund exceeds the greater of either one-half of the expenditures from the fund during the previous year, or fifty thousand dollars.

DEPARTMENT: Judiciary

FUND NAME: Judiciary Education Training

	Federal Fund		_
X Statutory 476.057 RSMo	Administratively Created		Subject To Biennial Sweep
Constitutional	Interest Deposited To Fund	Χ	Subject to Other Sweeps (see Notes)

 -	<u></u>	-			
	FY 2015 ADJUSTED	FY 2015 ACTUAL	FY 2016 ADJUSTED	FY 2017	FY 2017 GOVERNOR
FUND OPERATIONS	APPROP	SPENDING	APPROP	REQUESTED	RECOMMEND
BEGINNING CASH BALANCE	670,138	670,138	557,849	450,977	450,977
RECEIPTS:					
REVENUE (Cash Basis: July 1 - June 30)	62,004	62,004	62,000	0	0
TRANSFERS IN	1,369,040	1,369,040	1,372,957	1,372,957	1,387,567
TOTAL RECEIPTS	1,431,044	1,431,044	1,434,957	1,372,957	1,387,567
TOTAL RESOURCES AVAILABLE	2,101,182	2,101,182	1,992,806	1,823,934	1,838,544
APPROPRIATIONS (INCLUDES REAPPROP	PS):				
OPERATING APPROPS	1,550,433	1,314,692	1,547,820	1,547,820	1,559,457
TRANSFER APPROPS	230,907	228,641	229,009	229,009	229,009
CAPITAL IMPROVEMENTS APPROPS	0	0	0	0	0
TOTAL APPROPRIATIONS	1,781,340	1,543,333	1,776,829	1,776,829	1,788,466
BUDGET BALANCE	319,842	557,849	215,977	47,105	50,078
UNEXPENDED APPROPRIATION *	238,007	0	235,000	235,000	235,000
OTHER ADJUSTMENTS	0	0	0	0	0
ENDING CASH BALANCE	557,849	557,849	450,977	282,105	285,078
FUND OBLIGATIONS					
ENDING CASH BALANCE	557,849	557,849	450,977	282,105	285,078
OTHER OBLIGATIONS					
OUTSTANDING PROJECTS	0	0	0	0	0
CASH FLOW NEEDS	50,000	50,000	50,000	50,000	50,000
TOTAL OTHER OBLIGATIONS	50,000	50,000	50,000	50,000	50,000
UNOBLIGATED CASH BALANCE	507,849	507,849	400,977	232,105	235,078

^{*} Do not include in the Prior Year Actual column as doing so would double count lapse & reserve.

DEPARTMENT: Judiciary

FUND NAME: Judiciary Education Training

FUND NUMBER: 0847

FUND PURPOSE: To account for the proceeds from adjusted fees collected and deposited to the general revenue fund, subject to a transfer of no more than two percent (2%) of the amount expended for personal service by state and local government entities for judicial personnel. The state treasurer shall administer the fund and, pursuant to appropriations, shall disburse moneys from the fund to the state courts administrator in order to provide training and to purchase goods and services determined appropriate by the state court administrator related to the training and education of judicial personnel.

EXPLANATION OF UNEXPENDED APPROPRIATION AMOUNT: Unexpended appropriation is due to vacancy savings and training cost being lower than projections.

EXPLANATION OF OTHER ADJUSTMENTS: N/A

EXPLANATION OF OUTSTANDING PROJECTS: N/A

EXPLANATION OF CASH FLOW NEEDS: Cash flow needs are estimated based on amounts needed to meet payroll cost until the first quarter general revenue transfer is completed.

OTHER NOTES: Any unexpended balance remaining in the fund at the end of each biennium shall be exempt from the provisions of Section 33.080 RSMO relating to the transfer of unexpended balances to the state general revenue fund, until the amount in the fund exceeds two percent of the amounts expended for personal service by state and local government for judicial personnel.

DEPARTMENT: Judiciary

FUND NAME: Domestic Relations Resolution Fund

	_	Federal Fund	_
Х	Statutory 452.554 RSMo	Administratively Created	Subject To Biennial Sweep
	Constitutional	Interest Deposited To Fund	Subject to Other Sweeps (see Notes)

	FY 2015 ADJUSTED	FY 2015 ACTUAL	FY 2016 ADJUSTED	FY 2017	FY 2017 GOVERNOR
FUND OPERATIONS	APPROP	SPENDING	APPROP	REQUESTED	RECOMMEND
BEGINNING CASH BALANCE	189,601	189,601	150,688	111,299	111,299
RECEIPTS:					
REVENUE (Cash Basis: July 1 - June 30)	210,476	210,476	210,000	210,000	210,000
TRANSFERS IN	0	0	0	0	0
TOTAL RECEIPTS	210,476	210,476	210,000	210,000	210,000
TOTAL RESOURCES AVAILABLE	400,077	400,077	360,688	321,299	321,299
APPROPRIATIONS (INCLUDES REAPPROP	PS):				
OPERATING APPROPS	300,000	247,269	300,000	300,000	300,000
TRANSFER APPROPS	2,121	2,120	2,121	2,121	2,121
CAPITAL IMPROVEMENTS APPROPS	0	0	0	0	0
TOTAL APPROPRIATIONS	302,121	249,389	302,121	302,121	302,121
BUDGET BALANCE	97,956	150,688	58,567	19,178	19,178
UNEXPENDED APPROPRIATION *	52,732	0	52,732	52,732	52,732
OTHER ADJUSTMENTS	0	0	0	0	0
ENDING CASH BALANCE	150,688	150,688	111,299	71,910	71,910
FUND OBLIGATIONS					
ENDING CASH BALANCE	150,688	150,688	111,299	71,910	71,910
OTHER OBLIGATIONS					
OUTSTANDING PROJECTS	0	0	0	0	0
CASH FLOW NEEDS	50,000	50,000	50,000	50,000	50,000
TOTAL OTHER OBLIGATIONS	50,000	50,000	50,000	50,000	50,000
UNOBLIGATED CASH BALANCE	100,688	100,688	61,299	21,910	21,910

^{*} Do not include in the Prior Year Actual column as doing so would double count lapse & reserve.

DEPARTMENT:	Judiciary
FUND NAME:	Domestic Relations Resolution Fund
FUND NUMBER:	0852
DEVENUE COUR	
REVENUE SOUP	RCE: A three dollar surcharge shall be paid by the person filing on civil cases.
	: To account for all moneys received from a three dollar surcharge paid by the person filing civil cases. These moneys will be used to
	ciated with creating and approving a handbook as created in section 452.556 and to reimburse local judicial circuits for the costs
associated with th	ne implementation of this act.
EXPLANATION	OF UNEXPENDED APPROPRIATION AMOUNT: Unexpended appropriation amounts represent the amount awarded to local courts for
domestic relation	programs that was not spent.
EXPLANATION :	OF OTHER ADJUSTMENTS: N/A
LXI LANATION	OTTIER ADDOCTMENTS. N/A
EVDI ANIATIONI	OF OUTSTANDING PROJECTS: N/A
EXPLANATION	OF OUTSTANDING PROJECTS: N/A
EXPLANATION	OF CASH FLOW NEEDS: Cash flow needs represent the amount needed in the fund to start the next fiscal year.
OTHER NOTES:	: N/A

Federal Fund

DEPARTMENT: Judiciary

FUND NAME: Fine Collections Center Interest Revolving Fund

X Statutory <u>476.385 and 488.200 RS</u>	Mo	Administratively Create	ed X	X Subject To Biennial Sweep				
Constitutional		Interest Deposited To F	-und	Subject to Other Sweeps (see Notes)				
FUND OPERATIONS	FY 2015 ADJUSTED APPROP	FY 2015 ACTUAL SPENDING	FY 2016 ADJUSTED APPROP	FY 2017 REQUESTED	FY 2017 GOVERNOR RECOMMEND			
BEGINNING CASH BALANCE RECEIPTS:	0	0	0	0	0			
REVENUE (Cash Basis: July 1 - June 30) TRANSFERS IN	0 0	0 0	0	0	0			
TOTAL RECEIPTS TOTAL RESOURCES AVAILABLE	0	0	0	0	0			
APPROPRIATIONS (INCLUDES REAPPROF OPERATING APPROPS TRANSFER APPROPS CAPITAL IMPROVEMENTS APPROPS TOTAL APPROPRIATIONS BUDGET BALANCE	PS): 0 0 0 0 0	0 0 0 0	0 0 0 0	0 0 0 0	0 0 0			
UNEXPENDED APPROPRIATION * OTHER ADJUSTMENTS ENDING CASH BALANCE	0 0 0	0 0 0	0 0	0 0	0 0			
FUND OBLIGATIONS								
ENDING CASH BALANCE OTHER OBLIGATIONS	0	0	0	0	0			
OUTSTANDING PROJECTS CASH FLOW NEEDS	0	0	0	0	0			
TOTAL OTHER OBLIGATIONS LINOBLIGATED CASH BALANCE	0	0	0	0	0			

^{*} Do not include in the Prior Year Actual column as doing so would double count lapse & reserve.

DEPARTMENT:	Judiciary
FUND NAME:	Fine Collections Center Interest Revolving Fund
FUND NUMBER:	0888
REVENUE SOUF	OCE: N/A
REVENUE 300F	ICE. N/A
FUND PURPOSE	: To account for all interest earned on funds deposited into the Central Violation Bureau Fund. The state treasurer shall be the
custodian of the r	evolving fund, and shall make disbursements, as allowed by lawful appropriations, only to the judicial branch of state government for
goods and service	es related to the administration of the judicial system.
EXPLANATION	OF UNEXPENDED APPROPRIATION AMOUNT: N/A
L	
EXPLANATION	OF OTHER ADJUSTMENTS: N/A
EVDL ANIATION	OF OUTOTANDING DDG IFOTO, N/A
EXPLANATION	OF OUTSTANDING PROJECTS: N/A
EXPLANATION	OF CASH FLOW NEEDS: N/A
OTHER NOTES:	No funds were appropriated in Fiscal 2015 and 2016 and no appropriation is requested for Fiscal 2017.
1	

DEPARTMENT: Judiciary

FUND NAME: Criminal Non-Support Court Resources Fund

	Federal Fund	_
X Statutory 478.1000 RSMo	Administratively Created	Subject To Biennial Sweep
Constitutional	Interest Deposited To Fund	Subject to Other Sweeps (see Notes)
Constitutional	 Interest Deposited To Fund	Subject to Other Sweeps (see

	FY 2015 ADJUSTED	FY 2015 ACTUAL	FY 2016 ADJUSTED	FY 2017	FY 2017 GOVERNOR
FUND OPERATIONS	APPROP	SPENDING	APPROP	REQUESTED	RECOMMEND
BEGINNING CASH BALANCE	0	0	0	0	0
RECEIPTS:					
REVENUE (Cash Basis: July 1 - June 30)	0	0	0	0	0
TRANSFERS IN	0	0	0	0	0
TOTAL RECEIPTS	0	0	0	0	0
TOTAL RESOURCES AVAILABLE	0	0	0	0	0
APPROPRIATIONS (INCLUDES REAPPROP	PS):				
OPERATING APPROPS	0	0	0	0	0
TRANSFER APPROPS	0	0	0	0	0
CAPITAL IMPROVEMENTS APPROPS _	0	0	0	0	0
TOTAL APPROPRIATIONS	0	0	0	0	0
BUDGET BALANCE	0	0	0	0	0
UNEXPENDED APPROPRIATION *	0	0	0	0	0
OTHER ADJUSTMENTS	0_	0_	0_	0	0
ENDING CASH BALANCE	0	0	0	0	0
FUND OBLIGATIONS					
ENDING CASH BALANCE	0	0	0	0	0
OTHER OBLIGATIONS					
OUTSTANDING PROJECTS	0	0	0	0	0
CASH FLOW NEEDS	0	0	0	0	0
TOTAL OTHER OBLIGATIONS	0	0	0	0	0
UNOBLIGATED CASH BALANCE	0	0	0	0	0

^{*} Do not include in the Prior Year Actual column as doing so would double count lapse & reserve.

DEPARTMENT:	Judiciary
FUND NAME:	Criminal Non-Support Court Resources Fund
FUND NUMBER:	0936
REVENUE SOUF	CE: N/A
ELIND DUDDOSE	. Those funds shall be administered by the Criminal Nensunnert Courts Coordinating Commission, who shall allocate funds to
	: These funds shall be administered by the Criminal Nonsupport Courts Coordinating Commission, who shall allocate funds to nal nonsupport courts.
EXPLANATION	OF UNEXPENDED APPROPRIATION AMOUNT: N/A
EXPLANATION	OF OTHER ADJUSTMENTS: N/A
EXPLANATION (OF OUTSTANDING PROJECTS: N/A
EXPLANATION	OF CASH FLOW NEEDS: N/A
OTHER NOTES:	No funds were appropriated in Fiscal 2015 and 2016 and no appropriation is requested for Fiscal 2017.

FY 2017 Judiciary's Flexibility Request

HB Section	Fund	Agency	Org	Org name	Approp	Approp Name	PS & E&E Flex %	HB Section Flex %
12.300	0101	100	2112	Judicial Proceed & Review	0030	Jud Proceed & Review PS - 0101	100%	100%
12.300	0101	100	2112	Judicial Proceed & Review	0033	Jud Proceed & Review E&E - 0101	100%	100%
12.300	0101	100	2112	Judicial Proceed & Review	0907	Sup Court Judges Salaries - 0101	100%	100%
12.300	0137	100	2112	Judicial Proceed & Review	6755	Jud Proceed & Review PS - 0137	100%	100%
12.300	0525	100	2112	Judicial Proceed & Review	4506	Jud Proceed & Review E&E - 0525	100%	100%
12.300	0101	100	2112	Judicial Proceed & Review	4211	Appellate Judicial Comm - 0101	100%	100%
12.305	0101	100	2116	Office of State Courts Admin.	0039	State Courts Admin E&E - 0101	100%	100%
12.305	0101	100	2116	Office of State Courts Admin.	0524	State Courts Admin PS - 0101	100%	100%
12.305	0831	100	2116	Office of State Courts Admin.	3031	State Court Admin E&E - 0831	100%	100%
12.305	0101	100	2116	Office of State Courts Admin.	7083	ICM Support E&E - 0101	100%	100%
12.305	0681	100	2116	Office of State Courts Admin.	7087	ICM Support E&E - 0681	100%	100%
12.305	0137	100	2116	Office of State Courts Admin.	8378	Court Improve Proj PS - 0137	100%	100%
12.305	0137	100	2116	Office of State Courts Admin.	0734	Court Improve Proj E&E - 0137	100%	100%
12.305	0757	100	2116	Office of State Courts Admin.	6845	Basic Legal Serv CIP PS - 0757	100%	100%
12.305	0757	100	2116	Office of State Courts Admin.	6846	Basic Legal Serv CIP E&E - 0757	100%	100%
12.305	0757	100	2116	Judicial Proceed & Review	9167	Basic Legal Services - 0757	100%	100%
12.305	0270	100	2116	Office of State Courts Admin.	0735	Court Automation PS - 0270	100%	100%
12.305	0270	100	2116	Office of State Courts Admin.	3137	Court Automation E&E - 0270	100%	100%
12.305	0847	100	2116	Office of State Courts Admin.	4186	Judicial Trng & Ed PS - 0847	100%	100%
12.305	0847	100	2116	Office of State Courts Admin.	4187	Judicial Trng & Ed E&E - 0847	100%	100%
12.305	0137	100	2116	Office of State Courts Admin.	6915	Judicial Trng & Ed E&E - 0137	100%	100%
12.305	0101	100	2116	Office of State Courts Admin.	8689	OPD Transcript Costs - 0101	0%	0%
12.310	0101	100	2116	Office of State Courts Admin.	T524	Judicial Training & Ed TRF - 0101	0%	100%
12.315	0101	100	3120	Western District	0041	Appeals West Dist PS - 0101	100%	100%
12.315	0101	100	3120	Western District	0044	Appeals West Dist E&E - 0101	100%	100%
12.315	0101	100	3120	Western District	0847	Judges Salaries West Dist - 0101	100%	100%
12.315	0101	100	3121	Eastern District	0046	Appeals East Dist PS - 0101	100%	100%
12.315	0101	100	3121	Eastern District	0050	Appeals East Dist E&E - 0101	100%	100%
12.315	0101	100	3121	Eastern District	0848	Judges Salaries East Dist - 0101	100%	100%
12.315	0101	100	3122	Southern District	0052	Appeals South Dist PS - 0101	100%	100%
12.315	0101	100	3122	Southern District	0054	Appeals South Dist E&E - 0101	100%	100%
12.315	0101	100	3122	Southern District	0849	Judges Salaries South PS - 0101	100%	100%

FY 2017 Judiciary's Flexibility Request

HB Section	Fund	Agency	Org	Org name	Approp	Approp Name	PS & E&E Flex %	HB Section Flex %
12.320	0101	100	2130	Circuit Courts	0853	CP - Judges-Comm PS - 0101	100%	100%
12.320	0101	100	2130	Circuit Courts	0856	CP - Statutory PS - 0101	100%	100%
12.320	0101	100	2130	Circuit Courts	3354	CP - Non-Statutory PS - 0101	100%	100%
12.320	0101	100	2130	Circuit Courts	5274	Circuit Personnel E&E - 0101	100%	100%
12.320	0137	100	2130	Circuit Courts	0950	Circuit Personnel PS - 0137	100%	100%
12.320	0137	100	2130	Circuit Courts	2003	Circuit Personnel E&E - 0137	100%	100%
12.320	0120	100	2130	Circuit Courts	3754	Circuit Personnel PS - 0120	100%	100%
12.320	0120	100	2130	Circuit Courts	3805	Circuit Personnel E&E - 0120	100%	100%
12.320	0831	100	2130	Circuit Courts	6239	Circuit Personnel E&E - 0831	100%	100%
12.320	0101	100	2130	Circuit Courts	4366	CASA Programs - 0101	100%	100%
12.320	0590	100	2130	Circuit Courts	5196	CASA Programs - 0590	100%	100%
12.320	0852	100	2130	Circuit Courts	4618	Domestic Relations - 0852	100%	100%
12.320	0718	100	2130	Circuit Courts	1209	Circuit Court Debt Offset - 0718	100%	100%
12.320	0718	100	2130	Circuit Courts	1210	Circuit Court Debt Offset E&E - 0718	100%	100%
12.320	0101	100	2130	Circuit Courts	2902	Juvenile Personnel - 0101	100%	100%
12.320	0101	100	3230	Comm. Retire Removal & Disc.	2204	Retire Discpl & Remove PS - 0101	100%	100%
12.320	0101	100	3230	Comm. Retire Removal & Disc.	2205	Retire Discpl & Remove E&E - 0101	100%	100%
12.320	0101	100	3230	Comm. Retire Removal & Disc.	1208	Crrd-Investigator PS - 0101	100%	100%
12.320	0101	100	2140	Drug Courts	T884	Drug Courts TRF - 0101	0%	100%
12.330	0733	100	2140	Drug Courts	5902	Drug Courts PS - 0733	100%	100%
12.330	0733	100	2140	Drug Courts	5197	Drug Courts E&E - 0733	100%	100%

FY 2017 CORE RECONCILIATION - GENERAL REVENUE

		\$s	\$s	FTE	FTE
Appropriations Less Vetoes (including transfers to Judicial Education and Training Fund and Drug Court Resources Fund)		183,058,930		3,260.30	
FY 2016 One-Time Expenditures					
Reimbursable Family Court Adminstrator 13th Circuit Drug Court Commissioner Jasper County Juvenile Detention Center	_	(1,448) (1,448) (100,000)	_	0.00 0.00 0.00	
	Total One-Times	(102,896)	(102,896)		0.00
Approps - Vetoes - One-Times		_	182,956,034	_	3,260.30
Core Transfers In		240 544		F 00	
Juvenile Officers from Department of Social Services	Total Transfers In	210,541	210,541	5.00	5.00
Core Transfers Out		0		0.00	0.00
'	otal Transfers Out		0		0.00
Net Core Transfers			210,541		5.00
Judiciary Core Reductions					
				0.00	
Total Agenc	y Core Reductions		0 —		0.00
Governor Core Reduction		_		_	
Judicial Conference		(146,000)			
Total Governo	r Core Reductions		(146,000)		0.00
Requested Core Base		<u> </u>	183,020,575	_	3,265.30

Judiciary

FY 2017 CORE RECONCILIATION - FEDERAL FUNDS

		\$s	\$s	FTE	FTE
Appropriations Less Vetoes		10,692,756		103.25	_
FY 2016 One-Time Expenditures					
	Total One-Times	0	0 —	0.00	0.00
Approps - Vetoes - One-Times		_	10,692,756		103.25
Core Transfers In		0		0.00	0.00
	Total Transfers In		0		0.00
Core Transfers Out	Total Transfers Out	0	0 —	0.00	0.00
Net Core Transfers			0		0.00
Judiciary Core Reductions		0		0.00	
	Total Agency Core Reductions		0		0.00
Governor Core Reduction					
	Total Governor Core Reductions	<u> </u>	0		0.00
Requested Core Base		_	10,692,756	_	103.25

Judiciary

FY 2017 CORE RECONCILIATION - ALL OTHER FUNDS

	\$s	\$ s	FTE	FTE
Appropriations* Less Vetoes	22,735,380		58.50	
FY 2016 One-Time Expenditures	0		0.00	
Total One-Times		0		0.00
Approps - Vetoes - One-Times	_	22,735,380	_	58.50
Core Transfers In	0		0.00	
Total Transfers In		0 —		0.00
Core Transfers Out	0		0.00	
Total Transfers Out		0 _		0.00
Net Core Transfers		0		0.00
Judiciary Core Reductions	0.00		0.00	
Total Agency Core Reductions	_	0		0.00
Governor Core Reductions	0.00		_	
Total Governor Core Reductions Requested Core Base	_ =	0.00 22,735,380	_	- 58.50

MISSOURI COURT OF APPEALS

Missouri's 45 Judicial Circuits

