# Department of Social Services Family Support Division

# Fiscal Year 2023 Budget Request Book 2 of 7

Robert Knodell, Acting Director Printed with Governor's Recommendation

#### **TABLE OF CONTENTS**

#### **FAMILY SUPPORT DIVISION**

Governor's Recommendation Summary	1
Core – Family Support Division Administration	8
Core – Income Maintenance Field Staff and Operation	22
NDI – Public Health Emergency (PHE) Ending	40
NDI – HB 432 Implementation SNAP Farmer's Market	49
NDI – IM Centralized Mail	56
NDI – Customer Kiosks	69
NDI – SNAP Cost to Continue- ARPA	81
Core – Family Support Division Staff Training	89
Core – Electronic Benefits Transfer (EBT)	101
NDI – Pandemic EBT Authority Cost to Continue	111
Core – Polk County Trust	117
Core – FAMIS	124
Core – Missouri Eligibility and Determination System (MEDES)	135
NDI – IM Document Artificial Intelligence (AI)	168
Core – Eligibility Verification	
Core – Community Partnerships	195
Core – Community Partnerships- Operation Restart	210
Core – Missouri Mentoring Partnership	216
Core – Adolescent Program	228
Core – Food Nutrition	236
Core – Missouri Work Programs- Healthcare Industry Training (HITE)	249
Core – Missouri Work Programs- SkillUp	260
Core - Missouri Work Programs- Adult High School	270
Core – Missouri Work Programs- Jobs League	
Core – Missouri Work Programs- Jobs for America's Graduates (JAG)	291
NDI – Jobs for America's Graduate	300
Core - Missouri Work Programs- Community Work Support	305
Core – Missouri Work Programs- Fathers and Families Support Center	319
Core – Missouri Work Programs- Foster Care Jobs	325
Core - Missouri Work Programs- ArtsTech	332

#### **TABLE OF CONTENTS**

# FAMILY SUPPORT DIVISION (CONTINUED)

Core - Missouri Work Programs- Save Our Sons	339
Core – Missouri Work Programs- Total Man Program	349
Core – Missouri Work Programs- The Geek Foundation	355
Core – Missouri Work Programs- Employment Connection	362
Core – Temporary Assistance- Cash Assistance	369
Core – Temporary Assistance- Food Banks	378
Core – Temporary Assistance- ABC Today	383
Core – Temporary Assistance- Before and After School	390
Core – Temporary Assistance- Out of School Support	396
Core – Temporary Assistance- Mattie Rhodes	402
Core – Temporary Assistance- Midtown Youth	406
Core – Temporary Assistance- Cochran Youth	410
Core – Temporary Assistance- Integrated Student Support Service (ISSS)	414
Core – Temporary Assistance- Drew Lewis Foundation	423
NDI – TANF Pandemic Assistance Cost to Continue- ARPA	431
Book 2	40=
Governor's Recommendation Summary	
Core – Alternatives to Abortion	
Core – Healthy Marriage/Fatherhood	
Core – Adult Supplementation	
Core – Supplemental Nursing Care	
Core – Blind Pension	
NDI – Blind Pension Rate Increase	
Core – Community Service Block Grant	
Core – Emergency Solutions Grant Program	
Core – Emergency Solutions Grant Program CARES	
Core – Food Distribution Programs	
NDI – Food Distribution Cost to Continue- ARPA	
Core – Energy Assistance	
NDI – Low Income Household Water Assistance Program (LIHWAP) Cost to Continue- ARPA	
NDI – Energy Assistance (LIHEAP) Cost to Continue- ARPA	570

#### **TABLE OF CONTENTS**

## FAMILY SUPPORT DIVISION (CONTINUED)

Core – Habitat for Humanity	578
Core – Domestic Violence	585
NDI – Domestic Violence Cost to Continue- ARPA	596
Core – Emergency Shelter Domestic Violence	607
Core – Victims of Crime Act (VOCA)	618
Core – Assist Victims of Sexual Assault	631
Core – Blind Administration	640
Core – Services for the Visually Impaired	651
NDI – Randolph Sheppard Cost to Continue- FRRP	663
Core – Business Enterprise	668
Core – Child Support Field Staff and Operations	675
Core – Child Support Federal Grants	686
Core – Child Support Reimbursement to Counties	701
Core – Debt Offset Escrow Transfer	708

H.B.			20	)23 Department Reque	est				2023 Gov Rec		
Sec.	Decision Item Name	FTE	GR	FF	OF	Total	FTE	GR	FF	OF	Total
11.100	Family Support Administration	<u> </u>		1					•		
	Core	161.90	1,603,815	14,790,346	573,655	16,967,816	161.90	1,603,815	14,790,346	573,655	16,967,816
	NDI - Pay Plan FY22 Cost to Continue	0.00	30,965	46,108	-	77,073	0.00	30,965	46,108	-	77,073
	NDI - Pay Plan FY23	0.00		<u>-</u>	-	-	0.00	187,564	275,890	-	463,454
	Total	161.90	1,634,780	14,836,454	573,655	17,044,889	161.90	1,822,344	15,112,344	573,655	17,508,343
11.105	IM Field Staff and Operations										
	Core	2,048.24	33,300,726	52,390,417	890,475	86,581,618	2,048.24	33,300,726	52,390,417	890,475	86,581,618
	NDI - MHC CTC	55.00	5,440,681	16,322,043	-	21,762,724	55.00	5,440,681	16,322,043	-	21,762,724
	NDI - Public Health Emergency (PHE)	-	2,781,669	8,345,008	-	11,126,677	-	2,781,669	8,345,008	-	11,126,677
	NDI - Pay Plan FY22 Cost to Continue	0.00	287,657	424,619	8,538	720,814	-	287,657	424,619	8,538	720,814
	NDI - HB 432 SNAP Farmer's Market	0.00	4,193,000	-	-	4,193,000	-	-	-	-	-
	NDI - IM Centralized Mail	0.00	985,568	1,098,205	-	2,083,773	-	985,568	1,098,205	-	2,083,773
	NDI - Customer Kiosks	0.00	40,201	44,795	-	84,996	-	-	-	-	-
	NDI - Pay Plan FY23	0.00	-	-	-	-	-	1,792,145	2,901,266	59,155	4,752,566
	Total	2103.24	47,029,502	78,625,087	899,013	126,553,602	2103.24	44,588,446	81,481,558	958,168	127,028,172
11.105	SNAP										
	NDI - SNAP CTC - ARPA	-	-	6,249,049	-	6,249,049	0.00	-	6,249,049	-	6,249,049
	Total	0.00	-	6,249,049	-	6,249,049	0.00	-	6,249,049	-	6,249,049
11.110	Family Support Staff Training										
	Core	0.00	103,209	126,389	-	229,598	0.00	103,209	126,389	-	229,598
	Total	0.00	103,209	126,389	-	229,598	0.00	103,209	126,389	-	229,598
11.115	Electronic Benefits Transfer (EBT)										
11.113	Core	0.00	1,696,622	1,499,859	_	3,196,481	0.00	1,696,622	1,499,859	_	3,196,481
	NDI- Pandemic Authority	0.00	1,030,022	1,133,033		3,130,101	0.00	-	3,513,136	_	3,513,136
	Total	0.00	1,696,622	1,499,859	-	3,196,481	0.00	1,696,622	5,012,995	-	6,709,617
11.120	Polk County Trust										
11.120	Core	0.00	-	-	10,000	10,000	0.00	-	<u>-</u>	10,000	10,000
	Total	0.00	-		10,000	10,000	0.00			10,000	10,000
		<u> </u>	<u> </u>								
11.125	FAMIS										
	Core	0.00	517,908	1,157,454	-	1,675,362	0.00	517,908	1,157,454	-	1,675,362
	NDI - Public Health Emergency (PHE)	0.00	7,421	12,369	<u>-</u>	19,790		7,421	12,369	- T	19,790
	Total	0.00	525,329	1,169,823	-	1,695,152	0.00	525,329	1,169,823	-	1,695,152

H.B.			20	23 Department Request	<u> </u>				2023 Gov Rec			
Sec.	Decision Item Name	FTE	GR	FF	OF	Total	FTE	GR	FF	OF	Total	
11.130	MEDES MAGI											
11.100	Core	0.00	2,537,271	25,510,128	1,000,000	29,047,399	0.00	2,537,271	25,510,128	1,000,000	29,047,399	
	NDI - Public Health Emergency (PHE)	0.00	47,869	143,606	-	191,475	0.00	47,869	143,606	<u>-</u>	191,475	
	NDI - MDC CTC	0.00	-	-	-	-	0.00	500,000	4,500,000	-	5,000,000	
	Total	0.00	2,585,140	25,653,734	1,000,000	29,238,874	0.00	3,085,140	30,153,734	1,000,000	34,238,874	
11.130	MEDES SNAP											
11.150	Core	0.00	2,688,120	26,728,652	<u>-</u>	29,416,772	0.00	2,688,120	26,728,652	-	29,416,772	
	Total	0.00	2,688,120	26,728,652		29,416,772	0.00	2,688,120	26,728,652		29,416,772	
	Total	0.00	2,088,120	20,728,032	<u>- I</u>	29,410,772	0.00	2,088,120	20,728,032	-	29,410,772	
11.130	MEDES TANF											
	Core	0.00	-	200,000	-	200,000	0.00	-	200,000	-	200,000	
	Total	0.00	-	200,000	-	200,000	0.00	-	200,000	-	200,000	
11.130	MEDES Child Care											
	Core	0.00	=	200,000	-	200,000	0.00	<del>-</del>	200,000	-	200,000	
	Total	0.00	-	200,000	-	200,000	0.00	-	200,000	-	200,000	
11.130	MEDES IV&V											
11.100	Core	0.00	352,983	970,537	-	1,323,520	0.00	352,983	970,537	-	1,323,520	
	Total	0.00	352,983	970,537	-	1,323,520	0.00	352,983	970,537	-	1,323,520	
11.130	MEDES ECM											
11.150	Core	0.00	400,000	2,100,000	_	2,500,000	0.00	400,000	2,100,000	=	2,500,000	
	NDI - IM Artificial Intelligence	0.00	53,867	139,810	-	193,677	0.00	53,867	139,810	-	193,677	
	Total	0.00	453,867	2,239,810	-	2,693,677	0.00	453,867	2,239,810	-	2,693,677	
11 120	MEDES PMO											
11.130	Core	0.00	713,897	1,962,583	_	2,676,480	0.00	713,897	1,962,583	_	2,676,480	
	Total	0.00	713,897	1,962,583		2,676,480	0.00	713,897	1,962,583		2,676,480	
			. ==,==	_,,,,,,,,	L	_,,,,,,,,,		1 = 0,00 1	_,,,,,,,,	L	_,	
11.135	Third Party Eligibility Services											
	Core	0.00	2,407,190	4,392,810	-	6,800,000	0.00	2,407,190	4,392,810	-	6,800,000	
	NDI - MHD CTC	0.00	1,154,781	7,964,343	-	9,119,124	0.00	654,781	3,464,343	-	4,119,124	
	NDI - Public Health Emergency (PHE)	0.00	1,547,676	3,871,862	-	5,419,538	0.00	1,547,676	3,871,862	-	5,419,538	
	Total	0.00	5,109,647	16,229,015	-	21,338,662	0.00	4,609,647	11,729,015	-	16,338,662	

H.B.			20	023 Department Request			2023 Gov Rec					
Sec.	Decision Item Name	FTE	GR	FF	OF	Total	FTE	GR	FF	OF	Total	
11.140	Community Partnerships	•					•					
	Core	0.00	632,328	7,603,799	=	8,236,127	0.00	632,328	7,603,799	-	8,236,127	
	Total	0.00	632,328	7,603,799	-	8,236,127	0.00	632,328	7,603,799	-	8,236,127	
11.140	Missouri Mentoring Partnership											
	Core	0.00	-	1,443,700	-	1,443,700	0.00	-	1,443,700	-	1,443,700	
	Total	0.00	-	1,443,700	-	1,443,700	0.00	-	1,443,700	-	1,443,700	
11.140	Adolescent Program											
	Core	0.00	-	600,000	-	600,000	0.00	-	600,000	-	600,000	
	Total	0.00	-	600,000	-	600,000	0.00	-	600,000	-	600,000	
11.145	Food Nutrition											
	Core	0.00	-	14,343,755	-	14,343,755	0.00	-	14,343,755	-	14,343,755	
	Total	0.00	-	14,343,755	-	14,343,755	0.00	-	14,343,755	-	14,343,755	
11.150	Work Programs HITE											
	Core	0.00	-	3,000,000	-	3,000,000	0.00	-	3,000,000	-	3,000,000	
	Total	0.00	-	3,000,000	-	3,000,000	0.00	-	3,000,000	-	3,000,000	
11.150	Work Programs SNAP employment											
	Core	0.00	=	13,391,575	-	13,391,575	0.00	-	13,391,575	-	13,391,575	
	Total	0.00	-	13,391,575	-	13,391,575	0.00	-	13,391,575	-	13,391,575	
11.150	Work Programs SNAP Adult High School											
	Core	0.00	-	3,150,000	-	3,150,000	0.00	-	3,150,000	-	3,150,000	
	Total	0.00	-	3,150,000	-	3,150,000	0.00	-	3,150,000	-	3,150,000	
11.150	Work Programs Adult High School											
	Core	0.00	2,000,000	4,900,000	-	6,900,000	0.00	2,000,000	4,900,000	-	6,900,000	
	NDI - Adult High Schools	0.00	-	-	-	-	0.00	-	-	-	-	
	Total	0.00	2,000,000	4,900,000	-	6,900,000	0.00	2,000,000	4,900,000	-	6,900,000	
11.150	Work Programs TANF Summer Jobs											
	Core	0.00	-	850,000	-	850,000	0.00	-	850,000	-	850,000	
	Total	0.00	-	850,000		850,000	0.00	_	850,000	_	850,000	

H.B.			20	23 Department Request					2023 Gov Rec		
Sec.	Decision Item Name	FTE	GR	FF	OF	Total	FTE	GR	FF	OF	Total
11.150	Work Programs Jobs For America's Grads	•				•					
	Core	0.00	-	2,750,000	-	2,750,000	0.00	-	2,750,000	-	2,750,000
	NDI - JAG	0.00	-	=	-	-	0.00	-	300,000	-	300,000
	Total	0.00	-	2,750,000	-	2,750,000	0.00	-	3,050,000	-	3,050,000
11.150	Work Programs Community Work Support										
	Core	0.00	1,855,554	18,800,605	-	20,656,159	0.00	1,855,554	18,800,605	-	20,656,159
	Total	0.00	1,855,554	18,800,605	-	20,656,159	0.00	1,855,554	18,800,605	-	20,656,159
11.150	Work Programs TANF Foster Care Jobs Program										
	Core	0.00	-	1,000,000	-	1,000,000	0.00	-	1,000,000	-	1,000,000
	Total	0.00	-	1,000,000	-	1,000,000	0.00	-	1,000,000	-	1,000,000
11.150	Save Our Sons										
	Core	0.00	-	500,000	-	500,000	0.00	-	500,000	-	500,000
	Total	0.00	-	500,000	-	500,000	0.00	-	500,000	-	500,000
11.150	The GEEK Foundation										
	Core	0.00	-	450,000	-	450,000	0.00	-	450,000	-	450,000
	Total	0.00	-	450,000	-	450,000	0.00	-	450,000	-	450,000
11.150	Employment Connection										
	Core	0.00	-	250,000	-	250,000	0.00	-	250,000	-	250,000
	Total	0.00	-	250,000	-	250,000	0.00	-	250,000	-	250,000
11.155	Temporary Assistance										
	Core	0.00	3,856,800	37,648,631	-	41,505,431	0.00	3,856,800	37,648,631	-	41,505,431
	Total	0.00	3,856,800	37,648,631	-	41,505,431	0.00	3,856,800	37,648,631	-	41,505,431
11.155	Communities in Schools										
	Core	0.00	-	600,000	-	600,000	0.00	-	600,000	-	600,000
	Total	0.00	-	600,000	-	600,000	0.00	-	600,000	-	600,000
11.155	Rise Drew Lewis SPFLD										
	Core	0.00	-	700,000	-	700,000	0.00	-	700,000	-	700,000
	Total	0.00	-	700,000	-	700,000	0.00	-	700,000	-	700,000

H.B.			2023 Department Request					2023 Gov Rec					
Sec.	Decision Item Name	FTE	GR	FF	OF	Total	FTE	GR	FF	OF	Total		
11.160	TANF Pandemic Assistance Arpa	•				•	•						
	NDI - TANF Pandemic Assistance CTC	0.00	-	14,530,873	-	14,530,873	0.00	-	14,530,873	-	14,530,873		
	Total	0.00	-	14,530,873	-	14,530,873	0.00	-	14,530,873	-	14,530,873		
11.160	Alternatives to Abortion												
	Core	0.00	2,108,561	4,350,000	-	6,458,561	0.00	2,108,561	4,350,000	-	6,458,561		
	Total	0.00	2,108,561	4,350,000	-	6,458,561	0.00	2,108,561	4,350,000	-	6,458,561		
11.160	Healthy Marriage/Fatherhood												
11.100	Core	0.00	-	2,500,000	-	2,500,000	0.00	-	2,500,000	-	2,500,000		
	Total	0.00	-	2,500,000	-	2,500,000	0.00	-	2,500,000	-	2,500,000		
11 165	Adult Supplementation												
11.165	Core	0.00	10,872	-	_	10,872	0.00	10,872	<u>-</u>		10,872		
	Total	0.00	10,872			10,872	0.00	10,872	<u>-</u>		10,872		
	rotar	0.00	10,872	-		10,872	0.00	10,872	- 1	-	10,872		
11.170	Supplemental Nursing Care												
	Core	0.00	25,420,885	-	-	25,420,885	0.00	25,420,885			25,420,885		
	Total	0.00	25,420,885	-	-	25,420,885	0.00	25,420,885	-	-	25,420,885		
11.175	Blind Pension												
	Core	0.00	-	-	37,262,368	37,262,368	0.00	-	-	37,262,368	37,262,368		
	NDI - Blind Pension Rate Increase	0.00	-	-	665,640	665,640	0.00	-	-	-	-		
	Total	0.00	-	-	37,928,008	37,928,008	0.00	-	-	37,262,368	37,262,368		
11.180	Community Services Block Grant												
	Core	0.00	-	42,747,096	-	42,747,096	0.00	-	39,963,084	-	39,963,084		
	Total	0.00	-	42,747,096	-	42,747,096	0.00	-	39,963,084	-	39,963,084		
11.185	Emergency Solutions Program												
	Core	0.00	-	10,796,622	-	10,796,622	0.00	-	8,137,510	=	8,137,510		
	Total	0.00	-	10,796,622	-	10,796,622	0.00	-	8,137,510	-	8,137,510		
11.190	Food Distribution Programs												
	Core	0.00	-	3,675,029	-	3,675,029	0.00	-	5,398,210	-	5,398,210		
	NDI - Food Distribution CTC - ARPA	0.00	-	1,723,181	-	1,723,181	0.00	-	-	-	-		
	Total	0.00	-	5,398,210	-	5,398,210	0.00	-	5,398,210	-	5,398,210		
				, , -		, , -			, , -		,, :=-		

H.B.			20	)23 Department Reque	est				2023 Gov Rec		
Sec.	Decision Item Name	FTE	GR	FF	OF	Total	FTE	GR	FF	OF	Total
11.195	Energy Assistance	•				•	•				•
	Core	0.00	-	111,925,056	-	111,925,056	0.00	-	111,674,407	-	111,674,407
	NDI - LIHWAP CTC - ARPA	0.00	-	9,687,425	=	9,687,425	0.00	-	9,687,425	=	9,687,425
	Total	0.00	-	121,612,481	-	121,612,481	0.00	-	121,361,832	-	121,361,832
11 105	Francis Assistance Cours Ast Stimulus										
11.195	Energy Assistance Cares Act Stimulus	0.00		10.200.202		10.200.202	0.00		0.012.201		0.012.201
	Core	0.00	-	18,269,392	-	18,269,392	0.00	-	8,013,201	-	8,013,201
	NDI - LIHEAP CTC - ARPA	0.00	-	93,459,077	-	93,459,077	0.00	-	93,459,077	-	93,459,077
	Total	0.00	-	111,728,469	-	111,728,469	0.00	-	101,472,278	-	101,472,278
11.197	Habitat for Humanity - STL										
	Core	0.00	250,000	-	-	250,000	0.00	250,000	-	-	250,000
	Total	0.00	250,000	-	-	250,000	0.00	250,000	-	-	250,000
11.200	Domestic Violence		5 000 000	0.746.504		0.746.504	0.00	5 000 000	2746524		0.746.504
	Core	0.00	5,000,000	3,716,524	-	8,716,524	0.00	5,000,000	3,716,524	-	8,716,524
	NDI - Domestic Violence CTC - ARPA	0.00	-	8,600,000	-	8,600,000	0.00	-	11,249,804	-	11,249,804
	Total	0.00	5,000,000	12,316,524	-	17,316,524	0.00	5,000,000	14,966,328	-	19,966,328
11.200	Emergency Shelter Dom Viol Victims										
	Core	0.00	-	562,137	-	562,137	0.00	-	562,137	-	562,137
	Total	0.00	-	562,137	-	562,137	0.00	-	562,137	-	562,137
44 205	Martin of Care Adults										
11.205	Victims of Crime Admin	0.00		2 004 404		2 004 404	0.00		2 004 404		2 004 404
	Core	8.00	-	2,001,191	-	2,001,191	8.00	-	2,001,191	-	2,001,191
	NDI - Pay Plan FY22 Cost to Continue NDI - Pay Plan FY23	0.00 0.00	-	3,972	-	3,972	0.00 0.00	-	3,972 22,284	-	3,972 22,284
	Total	8.00		2,005,163		2,005,163	8.00	-	2,027,447	-	2,027,447
	Total	8.00	<u> </u>	2,005,103	- 1	2,005,163	8.00	<u> </u>	2,027,447	-	2,027,447
11.210	Victims of Crime Program										
	Core	0.00	-	65,035,217	-	65,035,217	0.00	-	65,035,217	-	65,035,217
	Total	0.00	-	65,035,217	-	65,035,217	0.00	-	65,035,217	-	65,035,217
11.215	Assist Victims of Sexual Assault										
11.215	Core	0.00	750,000	_		750,000	0.00	750,000	_	_	750,000
	Total	0.00	750,000			750,000	0.00	750,000		<u>-</u>	750,000
	Total	0.00	730,000	-		730,000	0.00	730,000	<u>- L</u>	-	730,000

H.B.				2023 Department Requ	est				2023 Gov Rec		
Sec.	Decision Item Name	FTE	GR	FF	OF	Total	FTE	GR	FF	OF	Total
11.220	Blind Admin	•					•				
	Core	102.69	1,012,506	4,003,471	-	5,015,977	102.69	1,012,506	4,003,471	-	5,015,977
	NDI - Pay Plan FY22 Cost to Continue	0.00	8,696	32,226	-	40,922	0.00	8,696	32,226	-	40,922
	NDI - Pay Plan FY23	0.00	-	-	-	-	0.00	55,921	207,194	-	263,115
	Total	102.69	1,021,202	4,035,697	-	5,056,899	102.69	1,077,123	4,242,891	-	5,320,014
11.225	Rehab Services for the Blind (SVI)										
	Core	0.00	1,491,125	6,675,067	448,995	8,615,187	0.00	1,491,125	6,675,067	448,995	8,615,187
	NDI - Randolph Sheppard CTC - CRRSA	0.00	-	3,198	-	3,198	0.00	-	3,198	-	3,198
	Total	0.00	1,491,125	6,678,265	448,995	8,618,385	0.00	1,491,125	6,678,265	448,995	8,618,385
11.230	Business Enterprises										
	Core	0.00	-	42,003,034	-	42,003,034	0.00	-	42,003,034	-	42,003,034
	Total	0.00	-	42,003,034	-	42,003,034	0.00	-	42,003,034	-	42,003,034
11.235	Child Support Field Staff & Operations										
	Core	651.24	6,865,440	25,417,996	2,761,555	35,044,991	651.24	6,865,440	25,417,996	2,761,555	35,044,991
	NDI - Pay Plan FY22 Cost to Continue	0.00	55,983	168,055	-	224,038	0.00	55,983	168,055	-	224,038
	NDI - Pay Plan FY23						0.00	395,807	1,122,614	-	1,518,421
	Total	651.24	6,921,423	25,586,051	2,761,555	35,269,029	651.24	7,317,230	26,708,665	2,761,555	36,787,450
11.240	CSE Reimbursement to Counties										
	Core	0.00	2,240,491	14,886,582	400,212	17,527,285	0.00	2,240,491	14,886,582	400,212	17,527,285
	Total	0.00	2,240,491	14,886,582	400,212	17,527,285	0.00	2,240,491	14,886,582	400,212	17,527,285
11.245	Distribution Pass Through										
	Core	0.00	-	51,500,000	9,000,000	60,500,000	0.00	-	51,500,000	9,000,000	60,500,000
	Total	0.00	-	51,500,000	9,000,000	60,500,000	0.00	-	51,500,000	9,000,000	60,500,000
11.250	CSE Debt Offset Escrow Transfer										
	Core	0.00	-	_	1,200,000	1,200,000	0.00	-	-	1,200,000	1,200,000
	Total	0.00	-	-	1,200,000	1,200,000	0.00	-	-	1,200,000	1,200,000
				T	1						
	Family Support Core Total	2,972.07	99,816,303	654,075,654	53,547,260	807,439,217	2,972.07	99,816,303	639,848,871	53,547,260	793,212,434
	Family Support NDI Total	55.00	16,636,034	172,869,824	674,178	190,180,036	55.00	14,834,270	182,094,036	67,693	196,995,999
	Less Family Support Non Counts		-	(51,500,000)	(10,200,000)	(61,700,000)	0.00	-	(51,500,000)	(10,200,000)	(61,700,000)
	Total Family Support	3,027.07	116,452,337	775,445,478	44,021,438	935,919,253	3,027.07	114,650,573	770,442,907	43,414,953	928,508,433

#### **CORE DECISION ITEM**

**Department: Social Services** 

Budget Unit: 90065C

**Division: Family Support** 

HB Section: 11.100

1. CORE FINANCIAL SUMMARY

**Core: Family Support Administration** 

FY 2023 Budget Request						FY 20	023 Governor's	Recommendat	ion
	GR	Federal	Other	Total		GR	Federal	Other	Total
PS	1,587,156	5,623,731	573,655	7,784,542	PS	1,587,156	5,623,731	573,655	7,784,542
EE	16,659	8,771,813	0	8,788,472	EE	16,659	8,771,813	0	8,788,472
PSD	0	394,802	0	394,802	PSD	0	394,802	0	394,802
TRF	0	0	0	0	TRF	0	0	0	0
Total	1,603,815	14,790,346	573,655	16,967,816	Total	1,603,815	14,790,346	573,655	16,967,816
FTE	27.86	121.31	12.73	161.90	FTE	27.86	121.31	12.73	161.90
Est. Fringe	944,259	3,680,099	380,655	5,005,013	Est. Fringe	944,259	3,680,099	380,655	5,005,013
Note: Fringes	s budgeted in House	e Bill 5 except for	certain fringes bud	geted directly to	Note: Fringes	s budgeted in Hous	se Bill 5 except fo	or certain fringe:	s budgeted
MoDOT, High	way Patrol, and Co	nservation.			directly to Mol	DOT, Highway Pai	trol, and Conserv	⁄ation.	

Other Funds: Child Support Enforcement Collections Fund (0169) - \$573,655

Other Funds: Child Support Enforcement Collections Fund (0169) - \$573,655

#### 2. CORE DESCRIPTION

The Department of Social Services, Family Support Administration provides leadership, oversight, direction, and general customer support to help the Family Support Division's statewide income maintenance, child support, and services to the blind programs, by providing funding for the salaries, and associated expenses and equipment for the Central Office management and support staff. Funding from this appropriation is also used to support field office expense and equipment costs.

#### 3. PROGRAM LISTING (list programs included in this core funding)

**Family Support Administration** 

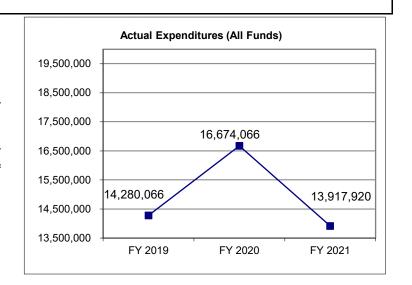
#### **CORE DECISION ITEM**

Department: Social Services Budget Unit: 90065C

**Division: Family Support** 

Core: Family Support Administration HB Section: 11.100

4. FINANCIAL HISTORY				
	FY 2019 Actual	FY 2020 Actual	FY 2021 Actual	FY 2022 Current Yr.
Appropriations (All Funds)	18,233,243	18,532,789	17,306,593	16,967,816
Less Reverted (All Funds)	(41,471)	(45,389)	(49,439)	(48,115)
Less Restricted (All Funds)	0	0	0	0
•	18,191,772	18,487,400	17,257,154	16,919,701
Actual Expenditures (All Funds)	14,280,066	16,674,066	13,917,920	N/A
Unexpended (All Funds)	3,911,706	1,813,334	3,339,234	N/A
Unexpended, by Fund:				
General Revenue	7	345,286	49,346	N/A
Federal	3,911,699	1,468,048	3,222,281	N/A
Other	0	0	67,607	N/A
	(1)	(2)	(3)	(4)



Reverted includes the statutory three- percent reserve (when applicable).

Restricted includes any Governor's Expenditure Restriction (when applicable).

#### **NOTES:**

- (1) FY 2019 There was a transfer out of .11 FTE and \$5,697 GR PS to the Governor's Office. There was an increase of \$58,714 (\$10,417 GR, \$43,801 FF, \$4,496 Other Funds) for pay plan.
- (2) FY 2020 There were three different pay plan increases for a total of \$314,546 (\$145,415 GR, \$164,635 FF, \$4,496 Other Funds). There was a \$15,000 GR PS reduction for a Justice Reinvestment Coordinator (Office of the Governor). There was a GR lapse that can be attributed to the Department limiting all nonessential expense and equipment purchases due to revenue shortfalls as a result of the COVID-19 pandemic.
- (3) FY 2021 There were two different pay plan increases for a total of \$255,832 (\$134,998 GR, \$120,834 FF). There was a core reallocation increase of \$17,972 Federal Funds for mileage reimbursement and a core reallocation decrease of \$1,500,000 Federal Funds to new VOCA Admin. HB Section 11.199.
- (4) FY 2022 There was a pay plan increase of \$77,073 (\$30,965 GR; \$46,108 FF) and a mileage reimbursement increase of \$26,036 (\$8,252 GR; \$17,784 FF). There was a transfer of \$34,126 FF PS dollars and 1.2 FTE to the DESE Early Childhood Office. There were core reductions of 3.0 FTE and \$157,760 PS dollars (\$83,376 GR; \$74,384 FF) and \$250,000 E&E FF.

<sup>\*</sup>Current Year restricted amount is as of January 15, 2022.

#### **CORE RECONCILIATION DETAIL**

# DEPARTMENT OF SOCIAL SERVICES FAMILY SUPPORT ADMINISTRATION

#### **5. CORE RECONCILIATION DETAIL**

			Budget Class	FTE	GR	Federal	Other	Total	Explanation
TAFP AFTER VETO	ES								
			PS	161.90	1,587,156	5,623,731	573,655	7,784,542	
			EE	0.00	16,659	8,771,813	0	8,788,472	
			PD	0.00	0	394,802	0	394,802	
			Total	161.90	1,603,815	14,790,346	573,655	16,967,816	- -
DEPARTMENT COR	RE ADJ	USTME	ENTS						
Core Reallocation	621	6271	PS	0.00	0	0	0	0	Reallocating between job classes to align to FY22 actuals.
Core Reallocation	621	6273	PS	0.00	0	0	0	0	Reallocating between job classes to align to FY22 actuals.
Core Reallocation	621	6275	PS	0.00	0	0	0	0	Reallocating between job classes to align to FY22 actuals.
Core Reallocation	621	6269	PS	0.00	0	0	0	(0)	Reallocating between job classes to align to FY22 actuals.
NET DE	PARTI	MENT (	CHANGES	0.00	0	0	0	0	
DEPARTMENT COR	RE REQ	UEST							
			PS	161.90	1,587,156	5,623,731	573,655	7,784,542	
			EE	0.00	16,659	8,771,813	0	8,788,472	
			PD	0.00	0	394,802	0	394,802	
			Total	161.90	1,603,815	14,790,346	573,655	16,967,816	-
GOVERNOR'S REC	ОММЕ	NDED (	CORE						
<del></del> -			PS	161.90	1,587,156	5,623,731	573,655	7,784,542	
			EE	0.00	16,659	8,771,813	0	8,788,472	

#### **CORE RECONCILIATION DETAIL**

# DEPARTMENT OF SOCIAL SERVICES FAMILY SUPPORT ADMINISTRATION

#### **5. CORE RECONCILIATION DETAIL**

	Budget Class	FTE	GR	Federal	Other	Total	E
GOVERNOR'S RECOMMENDED	CORE						
	PD	0.00	0	394,802	0	394,802	2
	Total	161.90	1,603,815	14,790,346	573,655	16,967,816	<u> </u>

# **DECISION ITEM SUMMARY**

Budget Unit								
Decision Item	FY 2021	FY 2021	FY 2022	FY 2022	FY 2023	FY 2023	GOV AS	GOV AS
Budget Object Summary	ACTUAL	ACTUAL	BUDGET	BUDGET	DEPT REQ	DEPT REQ	AMENDED REC	AMENDED REC
Fund	DOLLAR	FTE	DOLLAR	FTE	DOLLAR	FTE	DOLLAR	FTE
FAMILY SUPPORT ADMINISTRATION								
CORE								
PERSONAL SERVICES								
GENERAL REVENUE	1,541,034	30.79	1,587,156	27.86	1,587,156	27.86	1,587,156	27.86
CHILD CARE AND DEVELOPMENT FED	0	0.00	420,033	10.91	420,033	10.91	420,033	10.91
TEMP ASSIST NEEDY FAM FEDERAL	1,114,990	23.06	966,843	26.80	966,843	26.80	966,843	26.80
DEPT OF SOC SERV FEDERAL & OTH	4,071,916	81.94	4,236,855	83.60	4,236,855	83.60	4,236,855	83.60
CHILD SUPPORT ENFORCEMENT FUND	506,048	10.24	573,655	12.73	573,655	12.73	573,655	12.73
TOTAL - PS	7,233,988	146.03	7,784,542	161.90	7,784,542	161.90	7,784,542	161.90
EXPENSE & EQUIPMENT								
GENERAL REVENUE	8,155	0.00	16,659	0.00	16,659	0.00	16,659	0.00
CHILD CARE AND DEVELOPMENT FED	0	0.00	25,000	0.00	25,000	0.00	25,000	0.00
TEMP ASSIST NEEDY FAM FEDERAL	2,342,233	0.00	3,012,110	0.00	3,012,110	0.00	3,012,110	0.00
DEPT OF SOC SERV FEDERAL & OTH	3,913,329	0.00	5,734,703	0.00	5,734,703	0.00	5,734,703	0.00
TOTAL - EE	6,263,717	0.00	8,788,472	0.00	8,788,472	0.00	8,788,472	0.00
PROGRAM-SPECIFIC								
TEMP ASSIST NEEDY FAM FEDERAL	167,568	0.00	19,208	0.00	19,208	0.00	19,208	0.00
DEPT OF SOC SERV FEDERAL & OTH	252,647	0.00	375,594	0.00	375,594	0.00	375,594	0.00
TOTAL - PD	420,215	0.00	394,802	0.00	394,802	0.00	394,802	
TOTAL	13,917,920	146.03	16,967,816	161.90	16,967,816	161.90	16,967,816	161.90
Dev Blass EVOS Constitute Constitute Constitute Constitute								
Pay Plan FY22-Cost to Continue - 0000013								
PERSONAL SERVICES	0	0.00	0	0.00	00.005	0.00	00.005	0.00
GENERAL REVENUE	0	0.00	0	0.00	30,965	0.00	30,965	
CHILD CARE AND DEVELOPMENT FED DEPT OF SOC SERV FEDERAL & OTH	0	0.00	0	0.00	4,159	0.00	4,159	
	0	0.00	0	0.00	41,949	0.00	41,949	
TOTAL - PS	0	0.00	0	0.00	77,073	0.00	77,073	
TOTAL	0	0.00	0	0.00	77,073	0.00	77,073	0.00
Pay Plan - 0000012								
PERSONAL SERVICES								
GENERAL REVENUE	0	0.00	0	0.00	0	0.00	187,564	0.00
CHILD CARE AND DEVELOPMENT FED	0	0.00	0	0.00	0	0.00	23,331	
CHILD CARE AND DEVELOPMENT FED	U	0.00	U	0.00	U	0.00	23,331	

1/12/22 9:11

im\_disummary

Budget Unit	FY 2021	FY 2021	FY 2022	FY 2022	FY 2023	FY 2023	GOV AS	GOV AS
Decision Item	ACTUAL	ACTUAL	BUDGET	BUDGET	DEPT REQ	DEPT REQ	AMENDED REC	AMENDED REC
Budget Object Class	DOLLAR	FTE	DOLLAR	FTE	DOLLAR	FTE	DOLLAR	FTE
FAMILY SUPPORT ADMINISTRATION								
CORE								
ADMIN OFFICE SUPPORT ASSISTANT	9,112	0.29	0	0.00	0	0.00	0	0.00
OFFICE SUPPORT ASSISTANT	1,311	0.04	0	0.00	0	0.00	0	0.00
SR OFFICE SUPPORT ASSISTANT	5,743	0.19	0	0.00	0	0.00	0	0.00
BUYER III	602	0.01	0	0.00	0	0.00	0	0.00
BUYER IV	737	0.01	0	0.00	0	0.00	0	0.00
PROCUREMENT OFCR I	2,571	0.06	0	0.00	0	0.00	0	0.00
PROCUREMENT OFCR II	3,209	0.06	0	0.00	0	0.00	0	0.00
OFFICE SERVICES COOR	4,810	0.10	0	0.00	0	0.00	0	0.00
ACCOUNTING GENERALIST I	693	0.02	0	0.00	0	0.00	0	0.00
HUMAN RELATIONS OFCR I	1,735	0.04	0	0.00	0	0.00	0	0.00
PERSONNEL ANAL II	5,357	0.13	0	0.00	0	0.00	0	0.00
PUBLIC INFORMATION SPEC II	3,001	0.07	0	0.00	0	0.00	0	0.00
PUBLIC INFORMATION ADMSTR	2,311	0.04	0	0.00	0	0.00	0	0.00
STAFF TRAINING & DEV COOR	2,715	0.04	0	0.00	0	0.00	0	0.00
TRAINING TECH II	3,731	0.08	0	0.00	0	0.00	0	0.00
TRAINING TECH III	6,740	0.12	0	0.00	0	0.00	0	0.00
EXECUTIVE I	1,422	0.04	0	0.00	0	0.00	0	0.00
EXECUTIVE II	4,951	0.13	0	0.00	0	0.00	0	0.00
MANAGEMENT ANALYSIS SPEC II	10,351	0.21	0	0.00	0	0.00	0	0.00
PERSONNEL CLERK	1,300	0.04	0	0.00	0	0.00	0	0.00
TELECOMMUN ANAL II	950	0.02	0	0.00	0	0.00	0	0.00
ADMINISTRATIVE ANAL I	1,342	0.04	0	0.00	0	0.00	0	0.00
ADMINISTRATIVE ANAL II	3,119	0.08	0	0.00	0	0.00	0	0.00
CASE ANALYST	11,821	0.34	0	0.00	0	0.00	0	0.00
PROGRAM DEVELOPMENT SPEC	83,109	1.79	0	0.00	0	0.00	0	0.00
FISCAL & ADMINISTRATIVE MGR B1	8,031	0.11	0	0.00	0	0.00	0	0.00
HUMAN RESOURCES MGR B1	8,785	0.14	0	0.00	0	0.00	0	0.00
SOCIAL SERVICES MGR, BAND 1	55,476	0.91	0	0.00	0	0.00	0	0.00
DIVISION DIRECTOR	111,608	1.01	112,723	1.00	112,723	1.00	112,723	1.00
DEPUTY DIVISION DIRECTOR	177,042	2.00	178,813	2.00	178,813	2.00	178,813	2.00
DESIGNATED PRINCIPAL ASST DIV	0	0.00	89,410	1.00	89,410	1.00	89,410	1.00
LEGAL COUNSEL	15,264	0.20	0	0.00	0	0.00	0	0.00

1/12/22 9:13

Budget Unit	FY 2021	FY 2021	FY 2022	FY 2022	FY 2023	FY 2023	GOV AS	GOV AS
Decision Item	ACTUAL	ACTUAL	BUDGET	BUDGET	DEPT REQ	DEPT REQ	AMENDED REC	AMENDED REC
Budget Object Class	DOLLAR	FTE	DOLLAR	FTE	DOLLAR	FTE	DOLLAR	FTE
FAMILY SUPPORT ADMINISTRATION								
CORE								
MISCELLANEOUS TECHNICAL	15,491	0.46	341	0.01	341	0.01	341	0.01
MISCELLANEOUS PROFESSIONAL	120,673	2.40	6,536	0.14	6,536	0.14	6,536	0.14
SPECIAL ASST PROFESSIONAL	490,360	7.60	293,441	4.10	293,441	4.10	293,441	4.10
SPECIAL ASST OFFICE & CLERICAL	130,994	2.64	100,017	1.92	100,017	1.92	100,017	1.92
ADMINISTRATIVE SUPPORT CLERK	30,297	0.96	31,937	1.00	0	0.00	0	0.00
ADMIN SUPPORT ASSISTANT	144,197	4.89	136,815	4.63	136,815	4.63	136,815	4.63
LEAD ADMIN SUPPORT ASSISTANT	172,563	5.54	140,642	5.22	140,642	5.22	140,642	5.22
ADMIN SUPPORT PROFESSIONAL	201,441	4.83	298,355	7.24	298,355	7.24	298,355	7.24
PROGRAM SPECIALIST	1,710,364	36.88	2,438,556	59.62	2,269,461	54.55	2,269,461	54.55
PROGRAM COORDINATOR	855,425	15.55	829,906	15.75	829,906	15.75	829,906	15.75
PROGRAM MANAGER	490,753	6.76	1,047,897	14.57	1,047,897	14.57	1,047,897	14.57
ASSOC RESEARCH/DATA ANALYST	140,586	3.91	145,950	4.00	145,950	4.00	145,950	4.00
RESEARCH/DATA ANALYST	234,402	4.76	248,752	5.00	248,752	5.00	248,752	5.00
SENIOR RESEARCH/DATA ANALYST	108,413	1.92	114,258	2.00	114,258	2.00	114,258	3 2.00
PUBLIC RELATIONS SPECIALIST	53,830	1.36	80,544	2.00	80,544	2.00	80,544	2.00
PUBLIC RELATIONS COORDINATOR	53,140	0.96	56,005	1.00	56,005	1.00	56,005	1.00
STAFF DEVELOPMENT TRAINER	0	0.00	40,546	1.00	0	(0.00)	0	(0.00)
STAFF DEV TRAINING SPECIALIST	86,549	1.93	71,289	1.56	71,289	1.56	71,289	1.56
SR STAFF DEV TRAINING SPEC	156,150	2.91	115,722	2.05	115,722	2.05	115,722	2.05
STAFF DEVELOPMENT TRAINING MGR	62,439	0.96	65,804	1.00	65,804	1.00	65,804	1.00
AGENCY BUDGET SENIOR ANALYST	46,076	0.88	0	0.00	53,711	1.00	53,711	1.00
SENIOR ACCOUNTS ASSISTANT	122,748	3.54	63,333	1.76	141,357	4.00	141,357	4.00
ACCOUNTS SUPERVISOR	48,818	0.93	34,500	0.63	0	(0.00)	0	(0.00)
SENIOR ACCOUNTANT	57,972	1.13	7,357	0.20	80,567	2.32	80,567	2.32
ACCOUNTANT MANAGER	108,816	1.33	85,304	1.00	85,304	1.00	85,304	1.00
AUDITOR MANAGER	46,642	0.57	47,655	0.55	0	0.00	0	0.00
GRANTS SPECIALIST	33,808	0.53	0	0.00	58,905	1.00	58,905	1.00
PROCUREMENT ANALYST	74,202	1.81	71,243	1.76	111,819	2.76	111,819	2.76
PROCUREMENT SPECIALIST	144,543	2.83	112,011	2.25	112,011	2.25	112,011	2.25
PROCUREMENT SUPERVISOR	16,189	0.29	0	0.00	0	0.00	0	0.00
HUMAN RESOURCES ASSISTANT	28,175	0.90	6,816	0.28	32,342	1.00	32,342	1.00
HUMAN RESOURCES GENERALIST	142,435	3.23	132,502	3.00	132,502	3.00	132,502	3.00
HUMAN RESOURCES GENERALIST	142,435	3.23	132,502	3.00	132,502	3.00	132,502	. 3.0

1/12/22 9:13

Budget Unit Decision Item Budget Object Class	FY 2021 ACTUAL DOLLAR	FY 2021 ACTUAL FTE	FY 2022 BUDGET DOLLAR	FY 2022 BUDGET FTE	FY 2023 DEPT REQ DOLLAR	FY 2023 DEPT REQ FTE	GOV AS AMENDED REC DOLLAR	GOV AS AMENDED REC FTE
FAMILY SUPPORT ADMINISTRATION								
CORE								
HUMAN RESOURCES SPECIALIST	24,614	0.45	43,540	0.83	43,540	0.83	43,540	0.83
HUMAN RESOURCES MANAGER	202,081	2.87	212,976	3.00	212,976	3.00	212,976	3.00
BENEFIT PROGRAM SPECIALIST	273,354	7.72	286,558	8.00	286,558	8.00	286,558	8.00
NETWORK INFRASTRUCTURE SPEC	39,339	0.87	36,488	0.83	0	(0.00)	0	(0.00)
LEGAL ASSISTANT	17,160	0.57	0	0.00	30,269	1.00	30,269	1.00
TOTAL - PS	7,233,988	146.03	7,784,542	161.90	7,784,542	161.90	7,784,542	161.90
TRAVEL, IN-STATE	19,593	0.00	792,252	0.00	792,252	0.00	792,252	0.00
TRAVEL, OUT-OF-STATE	0	0.00	72,625	0.00	72,625	0.00	72,625	0.00
SUPPLIES	2,375,741	0.00	3,511,106	0.00	3,511,106	0.00	3,511,106	0.00
PROFESSIONAL DEVELOPMENT	25,461	0.00	75,809	0.00	75,809	0.00	75,809	0.00
COMMUNICATION SERV & SUPP	935,680	0.00	528,769	0.00	528,769	0.00	528,769	0.00
PROFESSIONAL SERVICES	2,844,284	0.00	3,497,942	0.00	3,497,942	0.00	3,497,942	0.00
HOUSEKEEPING & JANITORIAL SERV	953	0.00	5,006	0.00	5,006	0.00	5,006	0.00
M&R SERVICES	27,795	0.00	57,573	0.00	57,573	0.00	57,573	0.00
OFFICE EQUIPMENT	12,747	0.00	80,438	0.00	80,438	0.00	80,438	0.00
OTHER EQUIPMENT	15,298	0.00	4,629	0.00	4,629	0.00	4,629	0.00
PROPERTY & IMPROVEMENTS	119	0.00	93,883	0.00	93,883	0.00	93,883	0.00
BUILDING LEASE PAYMENTS	2,616	0.00	29,699	0.00	29,699	0.00	29,699	0.00
EQUIPMENT RENTALS & LEASES	32	0.00	6,353	0.00	6,353	0.00	6,353	0.00
MISCELLANEOUS EXPENSES	3,398	0.00	32,388	0.00	32,388	0.00	32,388	0.00
TOTAL - EE	6,263,717	0.00	8,788,472	0.00	8,788,472	0.00	8,788,472	0.00
PROGRAM DISTRIBUTIONS	350,520	0.00	394,802	0.00	394,802	0.00	394,802	0.00
REFUNDS	69,695	0.00	0	0.00	0	0.00	0	0.00
TOTAL - PD	420,215	0.00	394,802	0.00	394,802	0.00	394,802	0.00
GRAND TOTAL	\$13,917,920	146.03	\$16,967,816	161.90	\$16,967,816	161.90	\$16,967,816	161.90
GENERAL REVENUE	\$1,549,189	30.79	\$1,603,815	27.86	\$1,603,815	27.86	\$1,603,815	27.86
FEDERAL FUNDS	\$11,862,683	105.00	\$14,790,346	121.31	\$14,790,346	121.31	\$14,790,346	
OTHER FUNDS	\$506,048	10.24	\$573,655	12.73	\$573,655	12.73	\$573,655	12.73

1/12/22 9:13

Department: Social Services HB Section(s): 11.100

**Program Name: Family Support Administration** 

Program is found in the following core budget(s): Family Support Administration

#### 1a. What strategic priority does this program address?

Manage with performance informed strategies to develop high-performing teams

#### 1b. What does this program do?

The Department of Social Services, Family Support Administration provides leadership, oversight, direction, and general customer support to help the Family Support Division's statewide income maintenance, child support, and services to the blind programs, by providing funding for the salaries, associated expenses and equipment for the Central Office management and support staff. This includes staff from the Office of the Director, Human Resources, Communications, Strategic Initiatives, Workflow and Data Management, Work and Community Initiatives, Program and Policy and Field Operations. The Family Support Administration oversees implementation and support of new technology, such as document imaging, as well as field office operating and equipment expenses.

Programs that are administered include: Child Support, Temporary Assistance, Missouri Work Programs, SNAP (Food Stamps), Food Distribution, Food Nutrition, Emergency Solutions Grant, Community Services Block Grant (CSBG), Energy Assistance, Services for the Blind and Visually Impaired, MO HealthNet Eligibility, State Children's Health Insurance Program (SCHIP) Eligibility, Adult Supplementation, Supplemental Nursing Care, Supplemental Aid to the Blind, Blind Pension, Victims of Crime and Domestic Violence.

#### Office of the Director:

The Family Support Division Director's Office provides leadership and direction for income maintenance, child support, and blind services programs. This office is responsible for the coordination of human resources functions with the Department's Human Resource Center, legislative affairs, coordination of legal support with Division of Legal Services and coordination of fiscal functions with the Division of Finance and Administrative Services. In coordination with the Department's Communications Team, focus is placed on proactive internal and external communications to enhance the division's relationships with staff, customers, partners, and the public to improve efficiencies and performance that enhance customer service.

The Directors Office initiates and monitors projects that improve efficiencies and performance and works to enhance customer service. Projects include: Missouri Eligibility Determination and Enrollment System (MEDES), Electronic Content Management (ECM), Third Party Eligibility Services (EVS), regionalized mail and call center initiatives, training initiatives for staff, evaluating statistical data for FSD programs, and responding to inquiries from federal and state agencies as well as elected/appointed officials.

#### Income Maintenance (IM) Unit:

The IM Unit is responsible for IM Program and Policy and IM Field Operations.

The Income Maintenance Program and Policy unit works closely with federal partners to develop and issue policy according to federal and state statutes, rules and regulations, identifies error trends and assists in training staff. The unit also monitors compliance and the quality of the IM Programs which ensures recipients are receiving timely and accurate benefits.

IM Field Operations provides management and oversight of IM Field offices statewide including the FSD merit-staffed Call Center. These staff have direct interactions with field staff to ensure that policy and procedures are followed per federal and state guidelines. Please refer to the Income Maintenance Field Staff and Operations Program Description for further explanation.

Department: Social Services HB Section(s): 11.100

**Program Name: Family Support Administration** 

Program is found in the following core budget(s): Family Support Administration

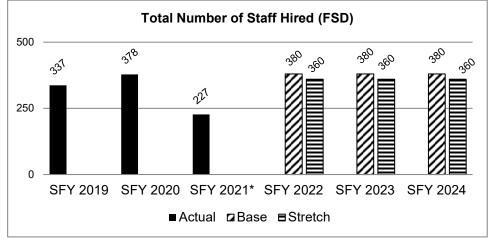
#### **Child Support (CS) Unit:**

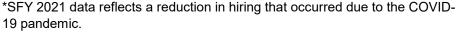
The CS Unit is responsible for CS Program and Policy and CS Field Operations.

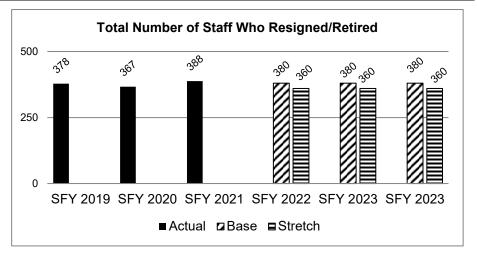
The Child Support (CS) Unit is responsible for providing direction and customer support to help ensure that children have the financial and medical support of both parents by providing policy direction, staff training, and automated system development. This unit also oversees customer relations providing responses to legislative and customer inquiries, maintenance of contracted services as well as compliance and quality control to ensure CS Program services are provided timely and accurately. CS outreach projects include a pilot project with the Department of Corrections aimed at decreasing recidivism due to child support issues, presentations, specialized case management and mentoring.

CS Field Operations is responsible for management and oversight of the field offices statewide including the CS Customer Service Center brought in-house on April 1, 2021. These staff oversee Office Managers for Child Support and directly interact with field staff to provide support and direction. Please refer to the Child Support Field Staff and Operations Program Description for further explanation.

#### 2a. Provide an activity measure(s) for the program.





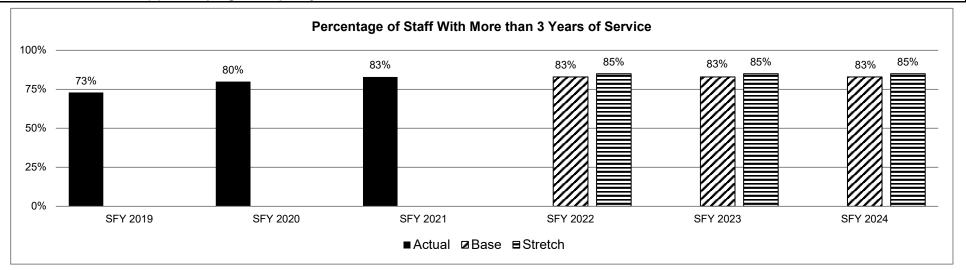


Department: Social Services HB Section(s): 11.100

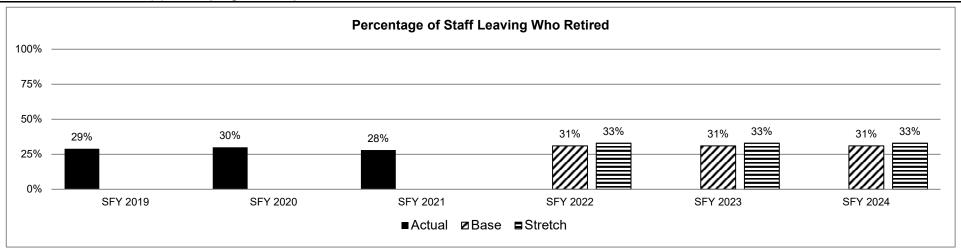
**Program Name: Family Support Administration** 

Program is found in the following core budget(s): Family Support Administration

#### 2b. Provide a measure(s) of the program's quality.



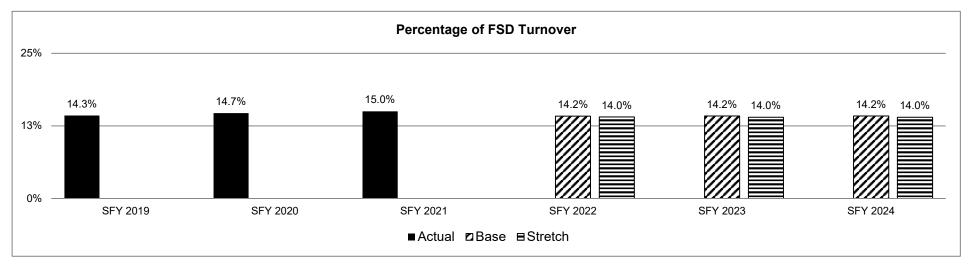
#### 2c. Provide a measure(s) of the program's impact.

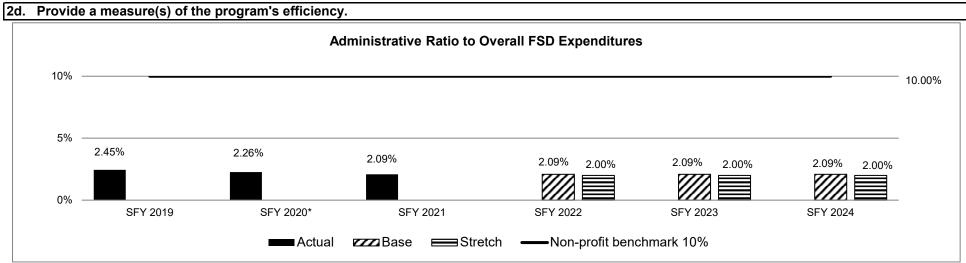


Department: Social Services HB Section(s): 11.100

**Program Name: Family Support Administration** 

Program is found in the following core budget(s): Family Support Administration





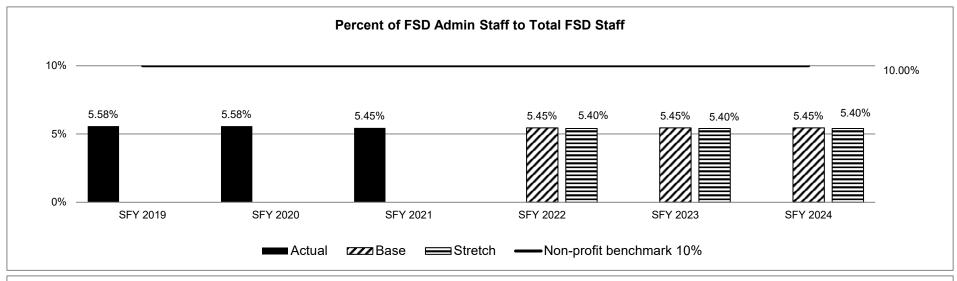
Note: This ratio does not include Medicaid expenditures, and the ratio drops considerably when Medicaid is considered.

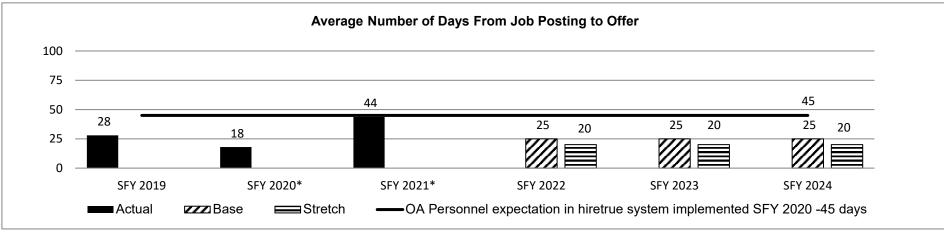
\*SFY 2020 actual was updated to reflect more accurate data.

Department: Social Services HB Section(s): 11.100

**Program Name: Family Support Administration** 

Program is found in the following core budget(s): Family Support Administration





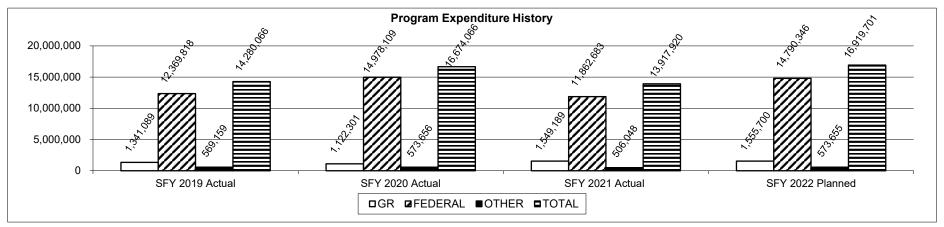
<sup>\*</sup>SFY 2020 and 2021 reflect changes in processes that occurred during the COVID-19 pandemic.

Department: Social Services HB Section(s): 11.100

**Program Name: Family Support Administration** 

Program is found in the following core budget(s): Family Support Administration

# 3. Provide actual expenditures for the prior three fiscal years and planned expenditures for the current fiscal year. (Note: Amounts do not include fringe benefit costs.)



SFY 2022 Planned expenditures are net of reverted.

#### 4. What are the sources of the "Other " funds?

Child Support Enforcement Collections Fund (0169)

#### 5. What is the authorization for this program, i.e., federal or state statute, etc.? (Include the federal program number, if applicable.)

State Statute: Sections 207.010 and 207.020, RSMo. Federal: 45 CFR Chapter 111.

#### 6. Are there federal matching requirements? If yes, please explain.

Family Support Administration federal fund (FF) reimbursement is based on the type of expenditure. Some expenditures are reimbursable at the Income Maintenance time study rate of around (55% FF and 45% State Match) or at the level as specified under federal law, such as Child Support IV-D (66% FF and 34% State Match) or Food Stamp Administration (50% FF and 50% State Match) if expenditures are allowable under the program. The time study rate is determined by polling a select number of Income Maintenance staff to determine the amount of time spent on particular programs. The time spent on each program and the earnings for these programs are used to determine a federal reimbursement rate. In addition, some administrative expenditures may be used as Maintenance of Effort (MOE) to earn other federal grants.

#### 7. Is this a federally mandated program? If yes, please explain.

Resources used to support federally mandated programs such as SNAP (Food Stamps) and MO HealthNet are federally mandated.

#### **CORE DECISION ITEM**

Department: Social Services Budget Unit: 90070C

**Division: Family Support** 

Core: Income Maintenance Field Staff and Operations HB Section: 11.105

1. CORE FINA	NCIAL SUMMAR	Y								
		FY 2023 Budge	et Request			FY 2023 Governor's Recommendation				
	GR	Federal	Other	Total		GR	Federal	Other	Total	
PS	27,960,169	43,979,390	862,558	72,802,117	PS	27,960,169	43,979,390	862,558	72,802,117	
EE	5,327,365	8,395,941	27,917	13,751,223	EE	5,327,365	8,395,941	27,917	13,751,223	
PSD	13,192	15,086	0	28,278	PSD	13,192	15,086	0	28,278	
TRF	0	0	0	0	TRF	0	0	0	0	
Total	33,300,726	52,390,417	890,475	86,581,618	Total	33,300,726	52,390,417	890,475	86,581,618	
FTE	744.22	1,280.54	23.48	2,048.24	FTE	744.22	1,280.54	23.48	2,048.24	
Est. Fringe	20,384,472	33,690,042	636,563	54,711,077	Est. Fringe	20,384,472	33,690,042	636,563	54,711,077	
Note: Fringes k	oudgeted in House	e Bill 5 except for a	certain fringes bu	dgeted directly	Note: Fringes	budgeted in Hous	se Bill 5 except fo	r certain fringes	budgeted	
to MoDOT, Higi	hway Patrol, and (	Conservation.			directly to MoE	OOT, Highway Pat	trol, and Conserva	ation.		

Other Funds: Health Initiatives Fund (0275) - \$890,475

Other Funds: Health Initiatives Fund (0275) - \$890,475

#### 2. CORE DESCRIPTION

The Family Support Division, Income Maintenance Field Staff Operations determine eligibility for assistance programs to help low-income and vulnerable Missouri citizens, by ensuring accurate and timely eligibility determinations and reinvestigations are completed while documenting and monitoring benefit amounts, referring recipients to employment and training, and partnering with stakeholders and providers to enhance access to programs and services. Field staff include Benefit Program Technicians, Benefit Program Specialists, supervisors, managers, and clerical. This appropriation provides funding for front-line staff and support staff to operate the Income Maintenance (IM) programs in all of Missouri's 114 counties and the City of St. Louis. This appropriation supports expenses and equipment, and communication and technology costs for all IM staff and FSD's merit-staffed Call Center operation.

#### 3. PROGRAM LISTING (list programs included in this core funding)

Income Maintenance Field Staff Operations

#### **CORE DECISION ITEM**

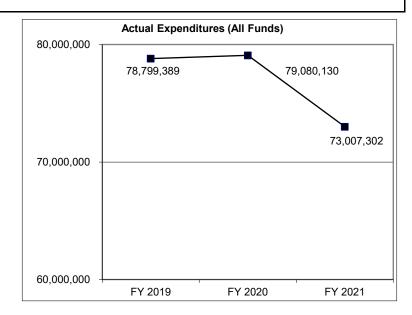
Department: Social Services Budget Unit: 90070C

Division: Family Support

Core: Income Maintenance Field Staff and Operations HB Section: 11.105

#### 4. FINANCIAL HISTORY

	FY 2019 Actual	FY 2020 Actual	FY 2021 Actual	FY 2022 Current Yr.
Appropriation (All Funds)	83,054,635	84,935,176	86,063,592	87,932,121
Less Reverted (All Funds)	(121,701)	(597,326)	(1,564,536)	(1,025,737)
Less Restricted (All Funds)	0	0	0	0
Budget Authority (All Funds)	82,932,934	84,337,850	84,499,056	86,906,384
Actual Expenditures (All Funds)	78,799,389	79,080,130	73,007,302	N/A
Unexpended (All Funds)	4,133,545	5,257,720	11,491,754	N/A
Unexpended, by Fund:				
General Revenue	488,820	2,874,877	63,858	N/A
Federal	3,644,725	2,377,032	11,423,313	N/A
Other	0	5,811	4,583	N/A
<b>*</b> 0 ()/ ( ) ( )	(1)	(2,3)	(4)	(5)



Reverted includes the statutory three-percent reserve (when applicable).

Restricted includes any Governor's Expenditure Restriction (when applicable).

#### **NOTES:**

- (1) FY 2019 There was a pay plan increase of \$718,546 (\$117,223 GR, \$593,095 FF and \$8,228 HIF). There was a transfer of \$488,820 to Legal Expense Fund.
- (2) FY 2020 There were three different pay plan increases for a total of \$1,927,433 (\$872,515 GR, \$1,034,252 FF, \$20,666 Other Funds). There was a core reallocation of federal authority to VOCA in the amount of \$46,892 PS.
- (3) FY 2020 -There was a GR lapse that can be attributed to the Department limiting all nonessential expense and equipment purchases due to revenue shortfalls as a result of the COVID-19 pandemic.
- (4) FY 2021- There were two pay plan increases for a total of \$1,208,887 (\$755,292 GR, \$441,157 FF, \$12,438 Other Funds) an increased SNAP benefit of \$189,080 FF. There was a core allocation increase of \$18,391 (\$5,389 GR, \$13,002 FF) for mileage reimbursement. There was a core reallocation of \$200,000 GR to STAT and a core reallocation of 3.49 FTE and \$87,942 FF to VOCA Admin and VOCA Grants.
- (5) FY 2022- There was a transfer of \$34,214 FF PS dollars and 1 FTE to the DESE Early Childhood Office. There was a pay plan increase of \$720,814 (\$287,657 GR; \$424,619 FF, \$8,538 Other Funds), mileage reimbursement increase of \$20,506 (\$8,961 GR; \$11,545 FF) and an increased SNAP Benefit of \$1,350,503 FF.

<sup>\*</sup>Current Year restricted amount is as of January 15, 2022.

#### **CORE RECONCILIATION DETAIL**

# DEPARTMENT OF SOCIAL SERVICES IM FIELD STAFF/OPS

#### 5. CORE RECONCILIATION DETAIL

PS			Budo Clas		GR	Federal	Other	Total	Explanation
PS	TAFP AFTER VETO	FS							·
Figure   F	IAIT AI IER VEIO		PS	5 2,048.24	27,960,169	43,979,390	862,558	72,802,117	
Total   2,048.24   33,300,726   53,740,920   890,475   87,932,121			E	•	, ,		•		
DEPARTMENT CORE   ADJUSTMENTS   EE   0.00   0   (1,350,503)   0   (1,350,503)   Core reduction of stimulus fund 2355.			PE	0.00	13,192	15,086	0	28,278	
Core Reduction         1080 7567         EE         0.00         0 (1,350,503)         0 (1,350,503)         Core reduction of stimulus fund 2355.           Core Reallocation         624 6287         PS         (0.00)         0         0         0         Reallocating between job classes to align to FY22 actuals.           Core Reallocation         624 6280         PS         0.00         0         0         0         Reallocating between job classes to align to FY22 actuals.           NET DEPARTMENT CHANGES         (0.00)         0         0         0         (1,350,503)         Reallocating between job classes to align to FY22 actuals.           DEPARTMENT CHANGES         (0.00)         0         (1,350,503)         0         (1,350,503)         Reallocating between job classes to align to FY22 actuals.           DEPARTMENT CHANGES         (0.00)         0         (1,350,503)         0         (1,350,503)         Reallocating between job classes to align to FY22 actuals.           DEPARTMENT CHANGES         (0.00)         0         (1,350,503)         0         (1,350,503)         72,802,117           DEPARTMENT CHANGES         PS         2,048.24         27,960,169         43,979,390         862,558         72,802,117           DEPARTMENT CHANGES         PS <th></th> <th></th> <th>Tot</th> <th>al 2,048.24</th> <th>33,300,726</th> <th>53,740,920</th> <th>890,475</th> <th>87,932,121</th> <th></th>			Tot	al 2,048.24	33,300,726	53,740,920	890,475	87,932,121	
Core Reallocation   624   6287   PS   (0.00)   0   0   0   0   0   0   Reallocating between job classes to align to FY22 actuals.    Core Reallocation   624   6282   PS   0.00   0   0   0   0   0   Reallocating between job classes to align to FY22 actuals.    Core Reallocation   624   6280   PS   (0.00)   0   0   0   0   0   Reallocating between job classes to align to FY22 actuals.    NET DEPARTMENT CHANGES   (0.00)   0   (1,350,503)   0   (1,350,503)   0   (1,350,503)	DEPARTMENT COF	RE ADJUS	TMENTS						<u>.</u>
Core Reallocation   624   6282   PS   0.00   0   0   0   0   0   0   Reallocating between job classes to align to FY22 actuals.	Core Reduction	1080 7	567 EE	0.00	0	(1,350,503)	0	(1,350,503)	
Core Reallocation   624   6280   PS   (0.00)   0   0   0   0   0   0   Reallocating between job classes to align to FY22 actuals.    NET DEPARTMENT CHANGES   (0.00)   0   (1,350,503)   0   (1,350,503)	Core Reallocation	624 6	287 PS	6 (0.00)	0	0	0	0	,
NET DEPARTMENT CHANGES   (0.00)   0 (1,350,503)   0 (1,350,503)	Core Reallocation	624 6	282 PS	0.00	0	0	0	0	
DEPARTMENT CORE REQUEST    PS   2,048.24   27,960,169   43,979,390   862,558   72,802,117     EE   0.00   5,327,365   8,395,941   27,917   13,751,223     PD   0.00   13,192   15,086   0   28,278     Total   2,048.24   33,300,726   52,390,417   890,475   86,581,618     GOVERNOR'S RECOMMENDED CORE   PS   2,048.24   27,960,169   43,979,390   862,558   72,802,117	Core Reallocation	624 6	280 PS	(0.00)	0	0	0	0	
PS 2,048.24 27,960,169 43,979,390 862,558 72,802,117 EE 0.00 5,327,365 8,395,941 27,917 13,751,223 PD 0.00 13,192 15,086 0 28,278  Total 2,048.24 33,300,726 52,390,417 890,475 86,581,618  GOVERNOR'S RECOMMENDED CORE PS 2,048.24 27,960,169 43,979,390 862,558 72,802,117	NET DE	EPARTME	NT CHAN	GES (0.00)	0	(1,350,503)	0	(1,350,503)	
EE 0.00 5,327,365 8,395,941 27,917 13,751,223 PD 0.00 13,192 15,086 0 28,278  Total 2,048.24 33,300,726 52,390,417 890,475 86,581,618  GOVERNOR'S RECOMMENDED CORE PS 2,048.24 27,960,169 43,979,390 862,558 72,802,117	DEPARTMENT COF	RE REQU	ST						
PD         0.00         13,192         15,086         0         28,278           Total         2,048.24         33,300,726         52,390,417         890,475         86,581,618           GOVERNOR'S RECOMMENDED CORE           PS         2,048.24         27,960,169         43,979,390         862,558         72,802,117			PS	3 2,048.24	27,960,169	43,979,390	862,558	72,802,117	
Total 2,048.24 33,300,726 52,390,417 890,475 86,581,618  GOVERNOR'S RECOMMENDED CORE  PS 2,048.24 27,960,169 43,979,390 862,558 72,802,117			E	0.00	5,327,365	8,395,941	27,917	13,751,223	
GOVERNOR'S RECOMMENDED CORE  PS 2,048.24 27,960,169 43,979,390 862,558 72,802,117			P[	0.00	13,192	15,086	0	28,278	_
PS 2,048.24 27,960,169 43,979,390 862,558 72,802,117			Tot	al 2,048.24	33,300,726	52,390,417	890,475	86,581,618	
PS 2,048.24 27,960,169 43,979,390 862,558 72,802,117	GOVERNOR'S REC	OMMEND	ED CORE						-
					27,960,169	43,979,390	862,558	72,802,117	
			E	•	, ,		•		

#### **CORE RECONCILIATION DETAIL**

# DEPARTMENT OF SOCIAL SERVICES IM FIELD STAFF/OPS

#### 5. CORE RECONCILIATION DETAIL

	Budget Class	FTE	GR	Federal	Other	Total	Е
GOVERNOR'S RECOMMENDED	CORE						
	PD	0.00	13,192	15,086	0	28,278	3
	Total	2,048.24	33,300,726	52,390,417	890,475	86,581,618	- <u>3</u>

## **DECISION ITEM SUMMARY**

Budget Unit								
Decision Item	FY 2021	FY 2021	FY 2022	FY 2022	FY 2023	FY 2023	GOV AS	GOV AS
Budget Object Summary	ACTUAL	ACTUAL	BUDGET	BUDGET	DEPT REQ	DEPT REQ	AMENDED REC	AMENDED RE
Fund	DOLLAR	FTE	DOLLAR	FTE	DOLLAR	FTE	DOLLAR	FTE
IM FIELD STAFF/OPS								
CORE								
PERSONAL SERVICES								
GENERAL REVENUE	15,091,765	431.08	27,960,169	744.22	27,960,169	744.22	27,960,169	744.22
CHILD CARE AND DEVELOPMENT FED	0	0.00	3,399,444	103.51	3,399,444	103.51	3,399,444	103.51
TEMP ASSIST NEEDY FAM FEDERAL	20,412,947	579.80	1,092,847	34.88	1,092,847	34.88	1,092,847	34.88
DEPT OF SOC SERV FEDERAL & OTH	29,947,200	859.10	39,487,099	1,142.15	39,487,099	1,142.15	39,487,099	1,142.15
HEALTH INITIATIVES	823,816	23.55	862,558	23.48	862,558	23.48	862,558	23.48
TOTAL - PS	66,275,728	1,893.53	72,802,117	2,048.24	72,802,117	2,048.24	72,802,117	2,048.24
EXPENSE & EQUIPMENT								
GENERAL REVENUE	2,860,258	0.00	5,327,365	0.00	5,327,365	0.00	5,327,365	0.00
CHILD CARE AND DEVELOPMENT FED	0	0.00	525,000	0.00	525,000	0.00	525,000	0.00
TEMP ASSIST NEEDY FAM FEDERAL	2,101,906	0.00	340,038	0.00	340,038	0.00	340,038	0.00
DEPT OF SOC SERV FEDERAL & OTH	1,681,495	0.00	7,530,903	0.00	7,530,903	0.00	7,530,903	0.00
DSS FEDERAL STIMULUS	0	0.00	1,350,503	0.00	0	0.00	0	0.00
HEALTH INITIATIVES	27,079	0.00	27,917	0.00	27,917	0.00	27,917	0.00
TOTAL - EE	6,670,738	0.00	15,101,726	0.00	13,751,223	0.00	13,751,223	0.00
PROGRAM-SPECIFIC								
GENERAL REVENUE	48,098	0.00	13,192	0.00	13,192	0.00	13,192	0.00
TEMP ASSIST NEEDY FAM FEDERAL	0	0.00	79	0.00	79	0.00	79	0.00
DEPT OF SOC SERV FEDERAL & OTH	12,738	0.00	15,007	0.00	15,007	0.00	15,007	0.00
TOTAL - PD	60,836	0.00	28,278	0.00	28,278	0.00	28,278	0.00
TOTAL	73,007,302	1,893.53	87,932,121	2,048.24	86,581,618	2,048.24	86,581,618	2,048.24
Pay Plan FY22-Cost to Continue - 0000013								
PERSONAL SERVICES								
GENERAL REVENUE	0	0.00	0	0.00	287,657	0.00	287,657	0.00
CHILD CARE AND DEVELOPMENT FED	0	0.00	0	0.00	33,658	0.00	33,658	0.00
DEPT OF SOC SERV FEDERAL & OTH	0	0.00	0	0.00	390,961	0.00	390,961	
HEALTH INITIATIVES	0	0.00	0	0.00	8,538	0.00	8,538	
TOTAL - PS	0	0.00	0	0.00	720,814	0.00	720,814	
TOTAL	0	0.00	0	0.00	720,814	0.00	720,814	0.00
MHD CTC - 1886029								
PERSONAL SERVICES								

1/12/22 9:11

im\_disummary

Budget Unit	FY 2021	FY 2021	FY 2022	FY 2022	FY 2023	FY 2023	GOV AS	GOV AS
Decision Item	ACTUAL	ACTUAL	BUDGET	BUDGET	DEPT REQ	DEPT REQ	AMENDED REC	AMENDED REC
Budget Object Class	DOLLAR	FTE	DOLLAR	FTE	DOLLAR	FTE	DOLLAR	FTE
IM FIELD STAFF/OPS								
CORE								
ADMIN OFFICE SUPPORT ASSISTANT	18,502	0.59	0	0.00	0	0.00	0	0.00
OFFICE SUPPORT ASST (STENO)	1,339	0.04	0	0.00	0	0.00	0	0.00
OFFICE SUPPORT ASSISTANT	18,167	0.68	0	0.00	0	0.00	0	0.00
SR OFFICE SUPPORT ASSISTANT	124,663	4.40	0	0.00	0	0.00	0	0.00
PROCUREMENT OFCR I	1,647	0.04	0	0.00	0	0.00	0	0.00
ACCOUNTING SUPERVISOR	1,172	0.02	0	0.00	0	0.00	0	0.00
PERSONNEL ANAL II	236	0.01	0	0.00	0	0.00	0	0.00
TRAINING TECH I	6,424	0.18	0	0.00	0	0.00	0	0.00
TRAINING TECH II	25,313	0.59	0	0.00	0	0.00	0	0.00
TRAINING TECH III	6,218	0.13	0	0.00	0	0.00	0	0.00
EXECUTIVE I	4,278	0.13	0	0.00	0	0.00	0	0.00
MANAGEMENT ANALYSIS SPEC II	5,800	0.13	0	0.00	0	0.00	0	0.00
ADMINISTRATIVE ANAL I	1,459	0.04	0	0.00	0	0.00	0	0.00
ADMINISTRATIVE ANAL II	34,422	0.92	0	0.00	0	0.00	0	0.00
ADMINISTRATIVE ANAL III	1,734	0.04	0	0.00	0	0.00	0	0.00
CASE ANALYST	96,833	2.72	0	0.00	0	0.00	0	0.00
FAMILY SUPPORT ELIGIBILITY SPC	1,570,279	48.27	0	0.00	0	0.00	0	0.00
FAMILY SUPPORT ELIGIBILITY SPV	232,233	5.99	0	0.00	0	0.00	0	0.00
PROGRAM DEVELOPMENT SPEC	80,931	1.75	0	0.00	0	0.00	0	0.00
CORRESPONDENCE & INFO SPEC I	355,532	9.41	0	0.00	0	0.00	0	0.00
CORRESPONDENCE & INFO SPEC II	1,734	0.04	0	0.00	0	0.00	0	0.00
FISCAL & ADMINISTRATIVE MGR B1	2,726	0.04	0	0.00	0	0.00	0	0.00
SOCIAL SERVICES MGR, BAND 1	182,728	3.39	0	0.00	0	0.00	0	0.00
DESIGNATED PRINCIPAL ASST DIV	57,003	0.65	89,406	1.00	89,406	1.00	89,406	1.00
LEGAL COUNSEL	128,947	1.87	201,925	3.00	201,925	3.00	201,925	3.00
CLERK	11,373	0.52	222	0.00	222	0.00	222	0.00
MISCELLANEOUS PROFESSIONAL	32,818	0.86	772	0.02	772	0.02	772	0.02
SPECIAL ASST PROFESSIONAL	221,773	3.94	197,838	3.31	197,838	3.31	197,838	3.31
ADMINISTRATIVE SUPPORT CLERK	425,865	15.91	472,829	17.50	0	0.00	0	0.00
ADMIN SUPPORT ASSISTANT	2,862,341	100.97	2,969,856	104.00	3,490,236	120.00	3,490,236	120.00
LEAD ADMIN SUPPORT ASSISTANT	379,294	11.98	452,531	14.00	452,531	14.00	452,531	14.00
ADMIN SUPPORT PROFESSIONAL	99,855	2.86	103,668	3.00	103,668	3.00	103,668	3.00

1/12/22 9:13

Budget Unit	FY 2021	FY 2021	FY 2022	FY 2022	FY 2023	FY 2023	GOV AS	GOV AS
Decision Item	ACTUAL	ACTUAL	BUDGET	BUDGET	DEPT REQ	DEPT REQ	AMENDED REC	AMENDED REC
Budget Object Class	DOLLAR	FTE	DOLLAR	FTE	DOLLAR	FTE	DOLLAR	FTE
IM FIELD STAFF/OPS								
CORE								
PROGRAM SPECIALIST	1,911,833	41.30	1,961,791	42.00	1,961,791	42.00	1,961,791	42.00
PROGRAM COORDINATOR	3,366,056	63.93	3,487,196	66.00	3,487,196	66.00	3,487,196	66.00
PROGRAM MANAGER	739,266	11.60	701,506	11.00	701,506	11.00	701,506	11.00
RESEARCH/DATA ASSISTANT	33,537	0.96	35,346	1.00	35,346	1.00	35,346	1.00
ASSOC RESEARCH/DATA ANALYST	793,549	21.16	795,234	21.00	795,234	21.00	795,234	21.00
RESEARCH/DATA ANALYST	120,848	2.60	140,967	3.00	140,967	3.00	140,967	3.00
SENIOR RESEARCH/DATA ANALYST	39,887	0.96	42,037	1.00	42,037	1.00	42,037	1.00
STAFF DEV TRAINING SPECIALIST	752,974	17.32	769,300	18.00	769,300	18.00	769,300	18.00
SR STAFF DEV TRAINING SPEC	147,365	2.96	150,715	3.00	150,715	3.00	150,715	3.00
SENIOR ACCOUNTS ASSISTANT	12,011	0.32	0	0.00	0	0.00	0	0.00
SENIOR ACCOUNTANT	26,106	0.56	35,353	0.82	35,353	0.82	35,353	0.82
GRANTS SPECIALIST	28,252	0.45	66,081	1.00	66,081	1.00	66,081	1.00
PROCUREMENT ANALYST	38,501	0.96	40,576	1.00	40,576	1.00	40,576	1.00
HUMAN RESOURCES GENERALIST	5,514	0.12	10,405	0.16	10,405	0.16	10,405	0.16
BENEFIT PROGRAM TECHNICIAN	35,542,972	1,092.76	43,627,631	1,302.43	43,438,797	1,300.93	43,438,797	1,300.93
BENEFIT PROGRAM SPECIALIST	10,382,099	278.54	10,852,512	288.00	10,852,512	288.00	10,852,512	288.00
BENEFIT PROGRAM SR SPECIALIST	1,574	0.04	0	0.00	141,283	3.00	141,283	3.00
BENEFIT PROGRAM SUPERVISOR	5,338,362	137.84	5,596,420	143.00	5,596,420	143.00	5,596,420	143.00
YOUTH SERVICES WORKER	1,383	0.04	0	0.00	0	0.00	0	0.00
TOTAL - PS	66,275,728	1,893.53	72,802,117	2,048.24	72,802,117	2,048.24	72,802,117	2,048.24
TRAVEL, IN-STATE	21,421	0.00	288,404	0.00	288,404	0.00	288,404	0.00
FUEL & UTILITIES	0	0.00	2,480	0.00	2,480	0.00	2,480	0.00
SUPPLIES	1,018,331	0.00	1,316,870	0.00	1,316,870	0.00	1,316,870	0.00
PROFESSIONAL DEVELOPMENT	23	0.00	17,861	0.00	17,861	0.00	17,861	0.00
COMMUNICATION SERV & SUPP	2,509,111	0.00	5,360,280	0.00	5,360,280	0.00	5,360,280	0.00
PROFESSIONAL SERVICES	2,876,544	0.00	7,222,759	0.00	5,872,256	0.00	5,872,256	0.00
HOUSEKEEPING & JANITORIAL SERV	10,454	0.00	14,730	0.00	14,730	0.00	14,730	0.00
M&R SERVICES	23,940	0.00	319,095	0.00	319,095	0.00	319,095	0.00
OFFICE EQUIPMENT	64,077	0.00	102,746	0.00	102,746	0.00	102,746	0.00
OTHER EQUIPMENT	65,645	0.00	178,587	0.00	178,587	0.00	178,587	0.00
PROPERTY & IMPROVEMENTS	8,845	0.00	36,469	0.00	36,469	0.00	36,469	0.00
BUILDING LEASE PAYMENTS	47,145	0.00	199,501	0.00	199,501	0.00	199,501	0.00

1/12/22 9:13

Budget Unit	FY 2021	FY 2021	FY 2022	FY 2022	FY 2023	FY 2023	GOV AS	GOV AS
Decision Item	ACTUAL	ACTUAL	BUDGET	BUDGET	DEPT REQ	DEPT REQ	AMENDED REC	AMENDED REC
Budget Object Class	DOLLAR	FTE	DOLLAR	FTE	DOLLAR	FTE	DOLLAR	FTE
IM FIELD STAFF/OPS								
CORE								
<b>EQUIPMENT RENTALS &amp; LEASES</b>	16,804	0.00	21,675	0.00	21,675	0.00	21,675	0.00
MISCELLANEOUS EXPENSES	8,398	0.00	20,269	0.00	20,269	0.00	20,269	0.00
TOTAL - EE	6,670,738	0.00	15,101,726	0.00	13,751,223	0.00	13,751,223	0.00
PROGRAM DISTRIBUTIONS	35,360	0.00	1,894	0.00	1,894	0.00	1,894	0.00
DEBT SERVICE	25,476	0.00	26,384	0.00	26,384	0.00	26,384	0.00
TOTAL - PD	60,836	0.00	28,278	0.00	28,278	0.00	28,278	0.00
GRAND TOTAL	\$73,007,302	1,893.53	\$87,932,121	2,048.24	\$86,581,618	2,048.24	\$86,581,618	2,048.24
GENERAL REVENUE	\$18,000,121	431.08	\$33,300,726	744.22	\$33,300,726	744.22	\$33,300,726	744.22
FEDERAL FUNDS	\$54,156,286	1,438.90	\$53,740,920	1,280.54	\$52,390,417	1,280.54	\$52,390,417	1,280.54
OTHER FUNDS	\$850,895	23.55	\$890,475	23.48	\$890,475	23.48	\$890,475	23.48

Page 68 of 359

Department: Social Services HB Section(s): 11.105

**Program Name: Income Maintenance Field Staff and Operations** 

Program is found in the following core budget(s): Income Maintenance Field Staff and Operations

### 1a. What strategic priority does this program address?

Move families to economic independence

### 1b. What does this program do?

The Family Support Division, Income Maintenance Field Staff Operations determine eligibility for assistance programs to help low-income and vulnerable Missourians, by ensuring accurate and timely eligibility determinations and reinvestigations are completed while documenting and monitoring benefit amounts, referring recipients to employment and training, and partnering with stakeholders and providers to enhance access to programs and services. This program provides funding for front-line and support staff to operate the Income Maintenance Programs. Field staff include Benefit Program Technicians, Benefit Program Specialists, supervisors, managers, and clerical.

Income Maintenance (IM) serves Missourians through customer service centers across the state. These service centers consist of locations where individuals can walk in for assistance, processing centers that focus on processing applications to determine eligibility for benefits, and call centers. Online services are also offered for individuals to check if they may be eligible, submit applications and upload verification documents, check the status of any pending applications for benefits, and report changes.

Missouri continues to implement a new eligibility and enrollment system for Income Maintenance Programs called the Missouri Eligibility Determination and Enrollment System (MEDES) along with the Enterprise Content Management (ECM) system.

MEDES allows for streamlined workflows and business processes. MEDES users have reported improved usability, accuracy and efficiency in the system. Project 1 of MEDES focused on MO HealthNet programs for families and was completed October 31, 2018.

The ECM system captures, manages, preserves, and delivers content and documents related to public assistance eligibility and enrollment processes. The ECM allows FSD workers to process applications and perform casework activities statewide, regardless of their physical location. It enables electronic file storage that will eventually eliminate the need to maintain paper files.

In the month of May 2021, FSD implemented a new tasking system. Current will track applications, change in circumstance and annual renewals completed by eligibility staff and will determine productivity and timeliness for each staff. This will also assist in determining accurate benefit levels in a timely manner. Key Performance Indicators or KPI's were developed and shared with all FSD-IM field staff. These indicators allow staff to more clearly understand the expectations of their daily activities, while empowering management to more readily understand the output of their staff, compare it across all areas of work, and hold all staff to a similar accountability.

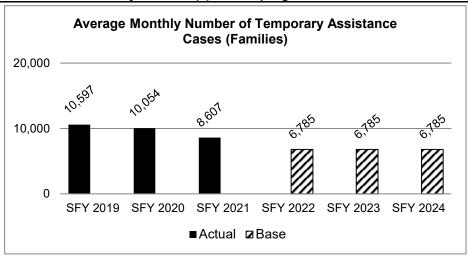
In FY 2021 and FY 2022 federal stimulus appropriation and/or authority was granted to administer increased Supplemental Nutrition Assistance Program (SNAP) benefits.

Department: Social Services HB Section(s): 11.105

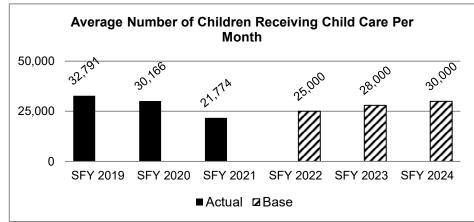
**Program Name: Income Maintenance Field Staff and Operations** 

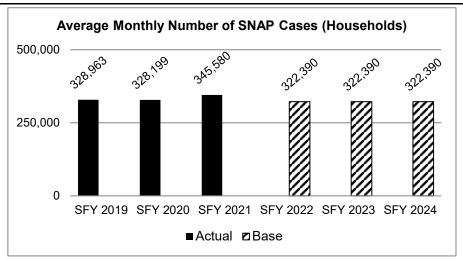
Program is found in the following core budget(s): Income Maintenance Field Staff and Operations

### 2a. Provide an activity measure(s) for the program.

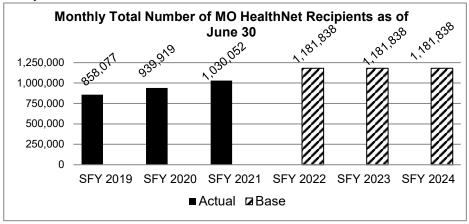


Projections are based on current caseload numbers.





Projections are based on current caseload numbers.



Note: Includes Modified Adjusted Gross Income (MAGI), Permanently and Totally Disabled, and Elderly populations. Projections are based on current caseload numbers. SFY 2020 and SFY 2021 numbers reflect the Families First Coronavirus Relief Act where Medicaid cases were to remain open.

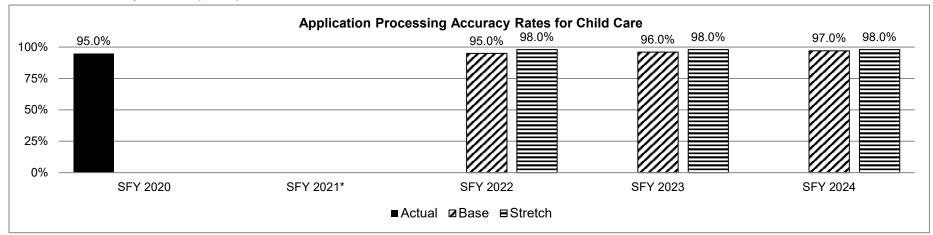
Department: Social Services HB Section(s): 11.105

**Program Name: Income Maintenance Field Staff and Operations** 

Program is found in the following core budget(s): Income Maintenance Field Staff and Operations

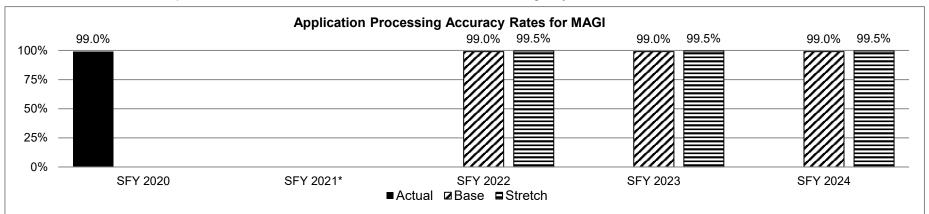
### 2b. Provide a measure(s) of the program's quality.

FSD has developed measures to quantify processing error rates for child care, MO HealthNet Aged, Blind, and Disabled (MHABD), MAGI and Temporary Assistance for Needy Families (TANF).



SFY 2019 data is unavailable due to reporting systems limitations.

<sup>\*</sup>Case reviews were not completed in SFY 2021 due to the COVID-19 Public Health Emergency.



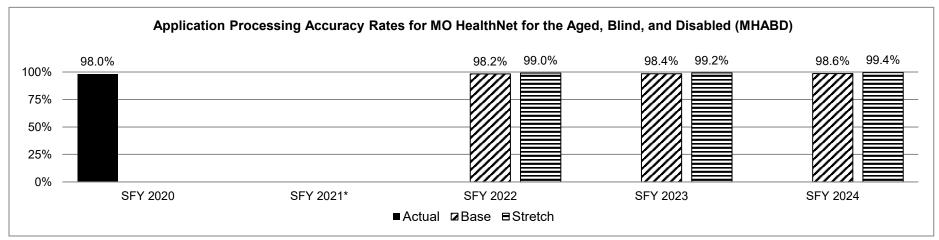
SFY 2019 data is unavailable due to reporting systems limitations.

<sup>\*</sup>Case reviews were not completed in SFY 2021 due to the COVID-19 Public Health Emergency.

Department: Social Services HB Section(s): 11.105

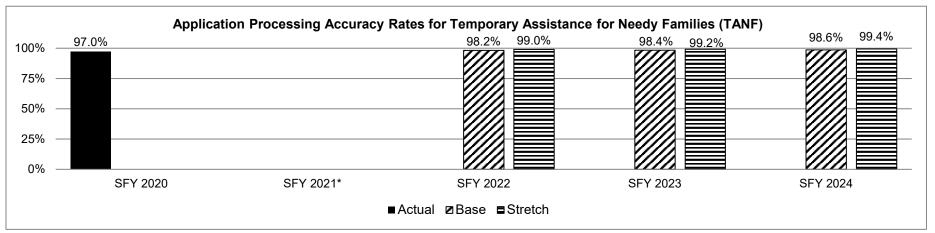
**Program Name: Income Maintenance Field Staff and Operations** 

Program is found in the following core budget(s): Income Maintenance Field Staff and Operations



SFY 2019 data is unavailable due to reporting systems limitations.

<sup>\*</sup>Case reviews were not completed in SFY 2021 due to the COVID-19 Public Health Emergency.



SFY 2019 data is unavailable due to reporting systems limitations.

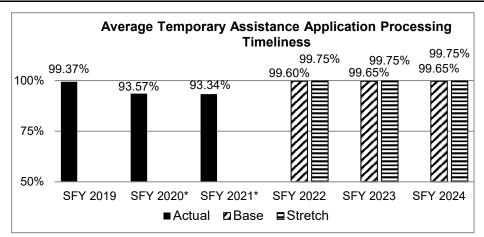
<sup>\*</sup>Case reviews were not completed in SFY 2021 due to the COVID-19 Public Health Emergency.

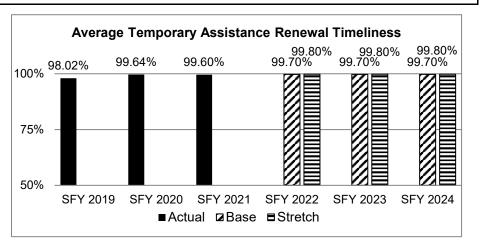
Department: Social Services HB Section(s): 11.105

**Program Name: Income Maintenance Field Staff and Operations** 

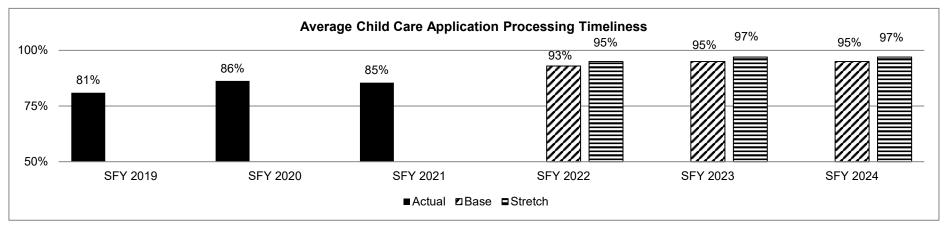
Program is found in the following core budget(s): Income Maintenance Field Staff and Operations

### 2c. Provide a measure(s) of the program's impact.





<sup>\*</sup>SFY 2020 and SFY 2021 data reflect a decrease that occurred as a result of changes due to the COVID-19 pandemic.

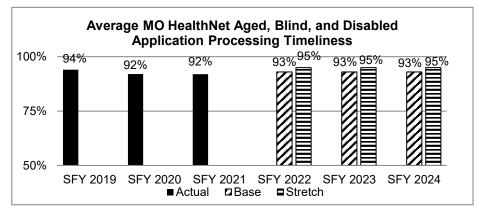


The Child Care program has a certification period. Certification period means the time period that a case is eligible for benefits. Recipients must reapply annually to continue to receive benefits.

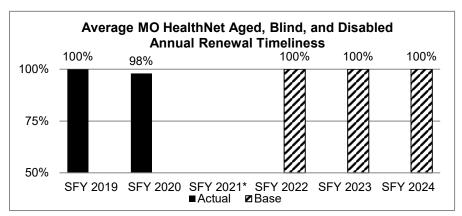
Department: Social Services HB Section(s): 11.105

**Program Name: Income Maintenance Field Staff and Operations** 

Program is found in the following core budget(s): Income Maintenance Field Staff and Operations

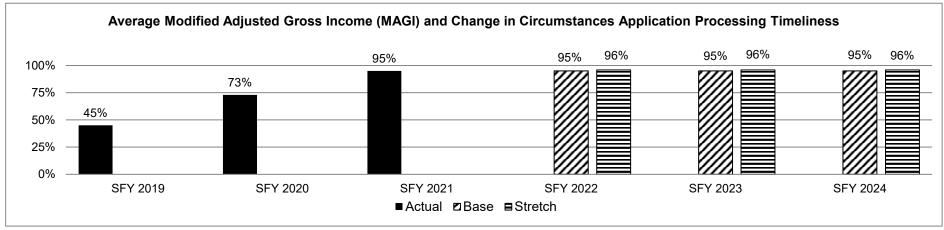


There was a slight decrease in timeliness for SFY 2020 and SFY 2021 due to COVID-19 processing challenges. When the Public Health Emergency (PHE) ends FSD will resume the processing of annual renewals, and will no longer have the other flexibilities allowed during the COVID-19 PHE. This transition may result in a decrease in application timeliness in the next fiscal year.



There was a slight decrease in timeliness for SFY 2020 due to COVID-19 processing challenges.

\*In SFY 2021, there was no data to report as COVID-19 Public Health Emergency guidelines suspended requirements for Annual Renewals.

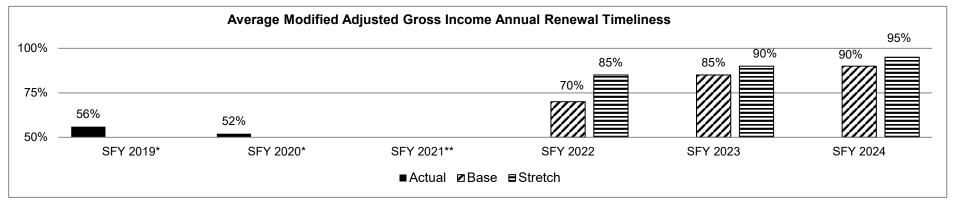


Beginning in SFY 2020, FSD implemented the ability to distinguish between initial applications and change in circumstance requests (active cases with address or household changes). COVID-19 flexibilities allowed FSD to accept participant's attestation on most eligibility factors during the Public Health Emergency. This resulted in a large increase in timeliness that may not be able to be maintained in SFY 2022.

Department: Social Services HB Section(s): 11.105

**Program Name: Income Maintenance Field Staff and Operations** 

Program is found in the following core budget(s): Income Maintenance Field Staff and Operations

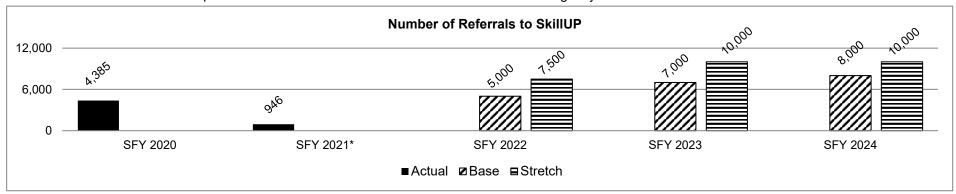


FSD worked with the Centers for Medicare and Medicaid Services while developing and improving functionality.

\*During prior years, many system issues caused the Annual Review backlog to rise. With system enhancements and because of some flexibilities around COVID-19, a large number of staff were able to be dedicated to the backlog of Annual Reviews. The reporting numbers only account for the annual reviews when they are completed. Because of this, the timeliness for SFY 2019 and SFY 2020 are much lower than projected. However, with the Annual Reviews now current, FSD can expect to remain at a much higher standard moving forward.

NOTE: Starting in March 2020 to current, annual renewals were not completed during this time period due to the COVID-19 Public Health Emergency.

\*\*Case reviews were not completed in SFY 2021 due to the COVID-19 Public Health Emergency.



The FSD Resource Centers and Call Centers are referring clients interested in employment and training to SkillUP providers. The formalized referral process will soon include referrals from Vocational Rehabilitation, the Child Support Call Center, and Responsible Fatherhood programs. This referral process will be offered to other agencies. This was a new measure in SFY 2020; therefore, there is no data to report prior to SFY 2020.

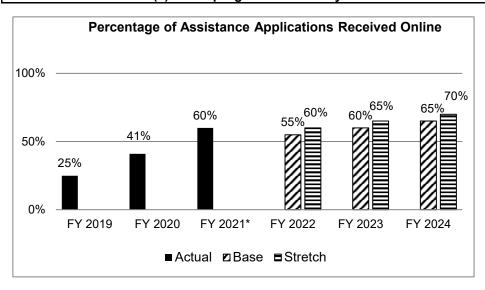
\*In SFY 2021, there was a decrease due to the COVID-19 pandemic. This trend is not expected to continue.

Department: Social Services HB Section(s): 11.105

**Program Name: Income Maintenance Field Staff and Operations** 

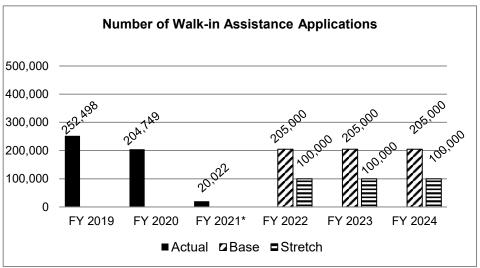
Program is found in the following core budget(s): Income Maintenance Field Staff and Operations

### 2d. Provide a measure(s) of the program's efficiency.



FSD implemented the online application system for Food Stamps, Child Care, Temporary Assistance and MO HealthNet (Aged, Blind, Disabled) on a statewide level in April 2017. There is a positive correlation between the increase in the percentage of online applications and a decrease in walk-in applications.

\*In FY 2021, there was an increase of online applications received due to the COVID-19 Public Health Emergency. In-person applications are expected to increase as offices reopen.



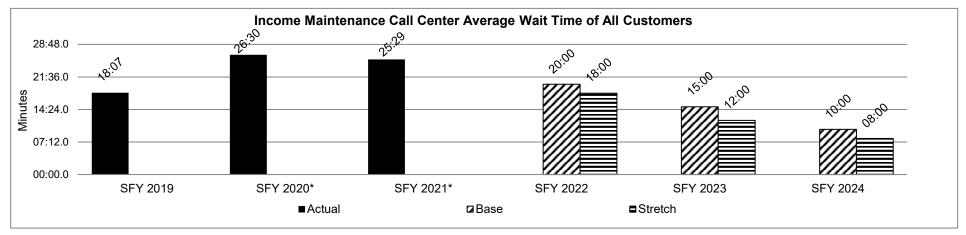
FSD implemented the online application system for Food Stamps, Child Care, Temporary Assistance and MO HealthNet (Aged, Blind, Disabled) on a statewide level in April 2017. There is a positive correlation between the increase in the percentage of online applications and a decrease in walk-in applications.

\*In FY 2021, for most of the year offices were open by appointment only due to the COVID-19 Public Health Emergency.

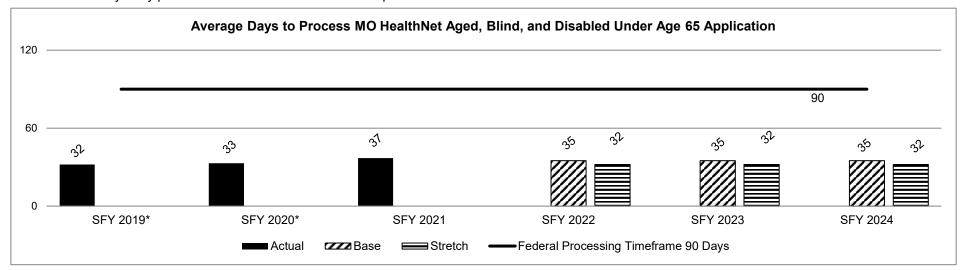
Department: Social Services HB Section(s): 11.105

**Program Name: Income Maintenance Field Staff and Operations** 

Program is found in the following core budget(s): Income Maintenance Field Staff and Operations



\*In SFY 2020 and SFY 2021, the wait time for all customers increased due to the COVID-19 Public Health Emergency. All customers had to contact the call center virtually or by phone which increased the number of phone calls to the state.



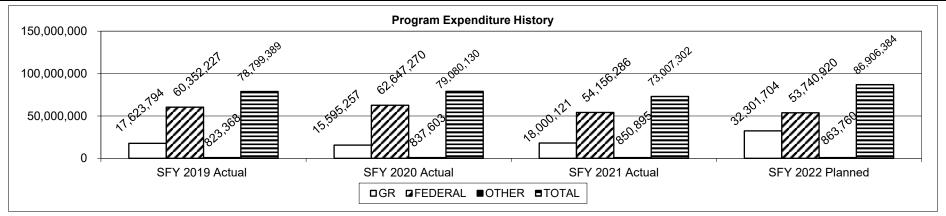
<sup>\*</sup>SFY 2019 and SFY 2020 data was updated to reflect accurate information.

Department: Social Services HB Section(s): 11.105

**Program Name: Income Maintenance Field Staff and Operations** 

Program is found in the following core budget(s): Income Maintenance Field Staff and Operations

# 3. Provide actual expenditures for the prior three fiscal years and planned expenditures for the current fiscal year. (Note: Amounts do not include fringe benefit costs.)



SFY 2022 Planned expenditures are net of reverted.

### 4. What are the sources of the "Other " funds?

Health Initiatives Fund (0275)

### 5. What is the authorization for this program, i.e., federal or state statute, etc.? (Include the federal program number, if applicable.)

State Statute: Sections 207.010, 207.020, and 208.400, RSMo.

### 6. Are there federal matching requirements? If yes, please explain.

IM Field Staff and Operations federal fund (FF) reimbursement is based on the Income Maintenance time study rate of around (55% FF and 45% State Match) or at the level as specified under a specific grant such as MO HealthNet Administration (75% FF and 25% State Match) or Food Stamp Administration (50% FF and 50% State Match) if expenditures are reimbursable under the particular grant. The time study rate is determined by polling a select number of Income Maintenance staff. In addition, some expenditures may be used as Maintenance of Effort (MOE) to earn other federal grants.

### 7. Is this a federally mandated program? If yes, please explain.

Resources used to support federal mandated programs such as Food Stamps and MO HealthNet are considered federally mandated.

**Department: Social Services** 

Budget Unit:

**Various** 

I. AMOUNT	OF REQUES		dest Desuset			EV 2	000 Carramania	Decemberdation	
	0.0		dget Request	T-4-1				Recommendation	
-	GR	Federal	Other	Total		GR	Federal	Other	Total
PS 	0	0	0	10.757.400	PS	0	0	0	0
E	4,384,635	12,372,845	0	16,757,480	EE	4,384,635	12,372,845	0	16,757,480
PSD	0	0	0	0	PSD	0	0	0	0
ΓRF _	0	0	0	0	TRF	0	0	0	0
Γotal -	4,384,635	12,372,845	0	16,757,480	Total	4,384,635	12,372,845	0	16,757,480
TE	0.00	0.00	0.00	0.00	FTE	0.00	0.00	0.00	0.00
Est. Fringe	0	0	0	0	Est. Fringe	0	0	0	0
Note: Fringe	es budgeted ir	n House Bill 5 exc	ept for certain frin	nges	Note: Fringes b	oudgeted in Hous	e Bill 5 except fo	r certain fringes b	udgeted
	-		ol, and Conservat	_	directly to MoDO	OT, Highway Pati	rol, and Conserv	ation.	
Other Funds:	:				Other Funds:				
Non-Counts:					Non-Counts:				
		BE CATEGORIZE	ED AS:						
	New Legislati		-		Program	_		und Switch	
	Federal Mand	date	-		gram Expansion	_	XC	ost to Continue	
	GR Pick-Up			Spa	ce Request		E	quipment Replace	ement
	Pay Plan		·	Othe	er:		_		

Funding is needed for FAMIS and MEDES to roll back the coding changes that were needed during Public Health emergency (PHE) to ensure Medicaid cases did not close. The call center contractor will be expected to answer more calls due to changes in cases after PHE is rolled back. FSD will need assistance from contract staff to assist with Annual Renewals once PHE ends as the volume will be significant. Funding will be needed for notices that will be required to be mailed once PHE ends, these notices will notify participant of any change, closing notice or request for information associated with each case. Eligibility Verification Services will be used to assist in verifying eligibility and/or ineligibility as the PHE comes to an end.

**Department: Social Services** 

Budget Unit: **Various** 

**Division: Family Support** 

DI Name: Public Health Emergency (PHE) Ending

DI#1886053

**HB Section** 

**Various** 

4. DESCRIBE THE DETAILED ASSUMPTIONS USED TO DERIVE THE SPECIFIC REQUESTED AMOUNT. (How did you determine that the requested number of FTE were appropriate? From what source or standard did you derive the requested levels of funding? Were alternatives such as outsourcing or automation considered? If based on new legislation, does request tie to TAFP fiscal note? If not, explain why. Detail which portions of the request are one-times and how those amounts were calculated.)

	GR	FED	IOIAL	
FAMIS System Updates (120 Contractor hours x \$93/hour plus 180 ITSD hours x \$47.94/hour)	\$ 7,421	\$ 12,369	\$ 19,790	
MEDES System Updates (930 Contractor hours x an average of \$206/hour)	\$ 47,869	\$ 143,606	\$ 191,475	
Call Center (Estimated 345,889 households (HH) x 2 calls per HH x \$5.51 cost per call)	\$ 952,924	\$ 2,858,773	\$ 3,811,697	
Contracted Annual Renewals (Estimated 345,889 HH x 30 minutes per renewal equates to 90 FTE + 15% overhead)	\$ 1,707,447	\$ 5,122,342	\$ 6,829,789	
Postage for (PHE) Rollback Notices (Estimated 1.5 notices per unduplicated caseload of 718,800)	\$ 121,298	\$ 363,893	\$ 485,191	
Electronic Verification Services*	\$ 1,547,676	\$ 3,871,862	\$ 5,419,538	
Total FY 2023 Request:	\$ 4.384.635	\$ 12.372.845	\$ 16.757.480	

<sup>\*</sup> EVS costs include: Universal caseload runs to identify deaths, incarceration & out of state at cost of \$1,461,946; \$760,092 for current estimated expenditures over authority; \$1,697,500 (350K hits x \$4.85) for verification of employment and income; and \$1.5 m to add paid electronic resources to the current contract.

5. BREAK DOWN THE REQUEST BY	BUDGET OBJECT	CLASS, JOB	CLASS, AND	<b>FUND SOUR</b>	CE. IDENTIFY C	NE-TIME COST	S.		
									Dept
	Dept Req	Dept Req	Dept Req	Dept Req	Dept Req	Dept Req	Dept Req	Dept Req	Req One-
									Time
									DOL
		GR	FED	FED	OTHER	OTHER	TOTAL	TOTAL	LAR
Budget Object Class/Job Class	<b>GR DOLLARS</b>	FTE	<b>DOLLARS</b>	FTE	<b>DOLLARS</b>	FTE	DOLLARS	FTE	S
Professional Services (BOBC 400)	4,384,635		12,372,845		0		16,757,480		0
Total EE	4,384,635		12,372,845	-	0	·	16,757,480		0
Grand Total	4,384,635	0.0	12,372,845	0.0	0	0.0	16,757,480	0	.0

**Department: Social Services** 

Budget Unit: **Various** 

**Division: Family Support** 

DI Name: Public Health Emergency (PHF) Ending DI#1886053 HR Section Various

Di Name. Public nealth Emergency (F	-ne) Enaing	DI# 1000033		nd Section	various				
	Gov Rec	Gov Rec	Gov Rec	Gov Rec	Gov Rec	Gov Rec	Gov Rec	Gov Rec	Gov Rec One-
									Time DOL
	GR	GR	FED	FED	OTHER	OTHER	TOTAL	TOTAL	LAR
Budget Object Class/Job Class	DOLLARS	FTE	<b>DOLLARS</b>	FTE	<b>DOLLARS</b>	FTE	<b>DOLLARS</b>	FTE	S
Professional Services (BOBC 400)	4,384,635		12,372,845				16,757,480		
Total EE	4,384,635		12,372,845		0	,	16,757,480		0
Grand Total	4,384,635	0.0	12,372,845	0.0	0	0.0	16,757,480	0	.0 0

### 6. PERFORMANCE MEASURES (If new decision item has an associated core, separately identify projected performance with & without additional funding.)

6a. Provide an activity measure(s) for the program.

Number of cases reviewed for continued eligibility after PHE rollback.

Provide a measure(s) of the program's quality. 6b.

PHE renewal processing accuracy rates for Medicaid.

6c. Provide a measure(s) of the program's impact.

Individual results of PHE eligibility reviews: Number of individuals eligible and number of individuals ineligible for continued benefits.

6d. Provide a measure(s) of the program's efficiency.

Medicaid cost savings from individuals determined to be ineligible for continued benefits.

### 7. STRATEGIES TO ACHIEVE THE PERFORMANCE MEASUREMENT TARGETS:

Complete eligibility reviews on the entire Medicaid caseload

Utilize electronic verification services to complete the reviews

Complete case reviews to measure accuracy

Track the number of individuals determined eligible and ineligible at the completion of each review

### **DECISION ITEM SUMMARY**

Budget Unit										
Decision Item	FY 2021	FY 202	21	FY 2022		FY 2022	FY 2023	FY 2023	GOV AS	GOV AS
Budget Object Summary	ACTUAL	ACTU	<b>AL</b>	BUDGET		BUDGET	DEPT REQ	DEPT REQ	AMENDED REC	AMENDED REC
Fund	DOLLAR	FTE		DOLLAR		FTE	DOLLAR	FTE	DOLLAR	FTE
IM FIELD STAFF/OPS										
MHD CTC - 1886029										
PERSONAL SERVICES										
GENERAL REVENUE		0	0.00	(	0	0.00	1,021,961	13.75	1,021,961	13.75
DEPT OF SOC SERV FEDERAL & OTH		0	0.00		0	0.00	3,065,883	41.25	3,065,883	41.25
TOTAL - PS		0	0.00		0	0.00	4,087,844	55.00	4,087,844	55.00
EXPENSE & EQUIPMENT										
GENERAL REVENUE		0	0.00	(	0	0.00	4,418,720	0.00	4,418,720	0.00
DEPT OF SOC SERV FEDERAL & OTH		0	0.00		0	0.00	13,256,160	0.00	13,256,160	0.00
TOTAL - EE		0	0.00		0	0.00	17,674,880	0.00	17,674,880	0.00
TOTAL		0	0.00		0	0.00	21,762,724	55.00	21,762,724	55.00
Public Health Emergency (PHE) - 1886053										
EXPENSE & EQUIPMENT										
GENERAL REVENUE		0	0.00	(	0	0.00	2,781,669	0.00	2,781,669	0.00
DEPT OF SOC SERV FEDERAL & OTH		0	0.00		0	0.00	8,345,008	0.00	8,345,008	0.00
TOTAL - EE		0	0.00		0 —	0.00	11,126,677	0.00	11,126,677	0.00
TOTAL		0	0.00	-	0	0.00	11,126,677	0.00	11,126,677	0.00
HB 432 - SNAP Farmer's Market - 1886025										
EXPENSE & EQUIPMENT										
GENERAL REVENUE		0	0.00	(	0	0.00	228,000	0.00	0	0.00
TOTAL - EE		0	0.00		0	0.00	228,000	0.00	0	0.00
PROGRAM-SPECIFIC										
GENERAL REVENUE		0	0.00	(	0	0.00	3,965,000	0.00	0	0.00
TOTAL - PD		0	0.00		0 _	0.00	3,965,000	0.00	0	0.00
TOTAL		0	0.00		0	0.00	4,193,000	0.00	0	0.00
IM Centralized Mail - 1886026										
EXPENSE & EQUIPMENT										
GENERAL REVENUE		0	0.00	(	0	0.00	985,568	0.00	985,568	0.00

1/12/22 9:11

im\_disummary

### **DECISION ITEM SUMMARY**

Budget Unit								
Decision Item	FY 2021	FY 2021	FY 2022	FY 2022	FY 2023	FY 2023	GOV AS	GOV AS
Budget Object Summary	ACTUAL	ACTUAL	BUDGET	BUDGET	DEPT REQ	DEPT REQ	AMENDED REC	AMENDED REC
Fund	DOLLAR	FTE	DOLLAR	FTE	DOLLAR	FTE	DOLLAR	FTE
IM FIELD STAFF/OPS								
IM Centralized Mail - 1886026								
EXPENSE & EQUIPMENT								
DEPT OF SOC SERV FEDERAL & OTH	C	0.00	0	0.00	1,098,205	0.00	1,098,205	0.00
TOTAL - EE	C	0.00	0	0.00	2,083,773	0.00	2,083,773	0.00
TOTAL	0	0.00	0	0.00	2,083,773	0.00	2,083,773	0.00
Customer Kiosk - 1886027								
EXPENSE & EQUIPMENT								
GENERAL REVENUE	C	0.00	0	0.00	40,201	0.00	0	0.00
DEPT OF SOC SERV FEDERAL & OTH	C	0.00	0	0.00	44,795	0.00	0	0.00
TOTAL - EE	C	0.00	0	0.00	84,996	0.00	0	0.00
TOTAL	0	0.00	0	0.00	84,996	0.00	0	0.00
Pay Plan - 0000012								
PERSONAL SERVICES								
GENERAL REVENUE	C	0.00	0	0.00	0	0.00	1,792,145	0.00
CHILD CARE AND DEVELOPMENT FED	C	0.00	0	0.00	0	0.00	188,821	0.00
DEPT OF SOC SERV FEDERAL & OTH	C	0.00	0	0.00	0	0.00	2,712,445	0.00
HEALTH INITIATIVES		0.00	0	0.00	0	0.00	59,155	0.00
TOTAL - PS	C	0.00	0	0.00	0	0.00	4,752,566	0.00
TOTAL		0.00	0	0.00	0	0.00	4,752,566	0.00
GRAND TOTAL	\$73,007,302	1,893.53	\$87,932,121	2,048.24	\$126,553,602	2,103.24	\$127,028,172	2,103.24

im\_disummary

Budget Unit	FY 2021	FY 2021	FY 2022	FY 2022	FY 2023	FY 2023	GOV AS	GOV AS
Decision Item	ACTUAL	ACTUAL	BUDGET	BUDGET	DEPT REQ	DEPT REQ	AMENDED REC	AMENDED REC
Budget Object Class	DOLLAR	FTE	DOLLAR	FTE	DOLLAR	FTE	DOLLAR	FTE
IM FIELD STAFF/OPS								
Public Health Emergency (PHE) - 1886053								
PROFESSIONAL SERVICES	0	0.00	0	0.00	11,126,677	0.00	11,126,677	0.00
TOTAL - EE	0	0.00	0	0.00	11,126,677	0.00	11,126,677	0.00
GRAND TOTAL	\$0	0.00	\$0	0.00	\$11,126,677	0.00	\$11,126,677	0.00
GENERAL REVENUE	\$0	0.00	\$0	0.00	\$2,781,669	0.00	\$2,781,669	0.00
FEDERAL FUNDS	\$0	0.00	\$0	0.00	\$8,345,008	0.00	\$8,345,008	0.00
OTHER FUNDS	\$0	0.00	\$0	0.00	\$0	0.00	\$0	0.00

Budget Unit	FY 2021	FY 2021	FY 2022	FY 2022	FY 2023	FY 2023	GOV AS	GOV AS
Decision Item	ACTUAL	ACTUAL	BUDGET	BUDGET	DEPT REQ	DEPT REQ	AMENDED REC	AMENDED REC
Budget Object Class	DOLLAR	FTE	DOLLAR	FTE	DOLLAR	FTE	DOLLAR	FTE
FAMIS								
Public Health Emergency (PHE) - 1886053								
PROFESSIONAL SERVICES	0	0.00	0	0.00	19,790	0.00	19,790	0.00
TOTAL - EE	0	0.00	0	0.00	19,790	0.00	19,790	0.00
GRAND TOTAL	\$0	0.00	\$0	0.00	\$19,790	0.00	\$19,790	0.00
GENERAL REVENUE	\$0	0.00	\$0	0.00	\$7,421	0.00	\$7,421	0.00
FEDERAL FUNDS	\$0	0.00	\$0	0.00	\$12,369	0.00	\$12,369	0.00
OTHER FUNDS	\$0	0.00	\$0	0.00	\$0	0.00	\$0	0.00

Page 82 of 359

Budget Unit	FY 2021	FY 2021	FY 2022	FY 2022	FY 2023	FY 2023	GOV AS	GOV AS
Decision Item	ACTUAL	ACTUAL	BUDGET	BUDGET	DEPT REQ	DEPT REQ	AMENDED REC	AMENDED REC
Budget Object Class	DOLLAR	FTE	DOLLAR	FTE	DOLLAR	FTE	DOLLAR	FTE
MEDES MAGI								
Public Health Emergency (PHE) - 1886053								
PROFESSIONAL SERVICES	0	0.00	0	0.00	191,475	0.00	191,475	0.00
TOTAL - EE	0	0.00	0	0.00	191,475	0.00	191,475	0.00
GRAND TOTAL	\$0	0.00	\$0	0.00	\$191,475	0.00	\$191,475	0.00
GENERAL REVENUE	\$0	0.00	\$0	0.00	\$47,869	0.00	\$47,869	0.00
FEDERAL FUNDS	\$0	0.00	\$0	0.00	\$143,606	0.00	\$143,606	0.00
OTHER FUNDS	\$0	0.00	\$0	0.00	\$0	0.00	\$0	0.00

Budget Unit	FY 2021	FY 2021	FY 2022	FY 2022	FY 2023	FY 2023	GOV AS	GOV AS
Decision Item	ACTUAL	ACTUAL	BUDGET	BUDGET	DEPT REQ	DEPT REQ	AMENDED REC	AMENDED REC
Budget Object Class	DOLLAR	FTE	DOLLAR	FTE	DOLLAR	FTE	DOLLAR	FTE
FSD ELIGIBILITY VERIFICATION								
Public Health Emergency (PHE) - 1886053								
PROFESSIONAL SERVICES	0	0.00	0	0.00	5,419,538	0.00	5,419,538	0.00
TOTAL - EE	0	0.00	0	0.00	5,419,538	0.00	5,419,538	0.00
GRAND TOTAL	\$0	0.00	\$0	0.00	\$5,419,538	0.00	\$5,419,538	0.00
GENERAL REVENUE	\$0	0.00	\$0	0.00	\$1,547,676	0.00	\$1,547,676	0.00
FEDERAL FUNDS	\$0	0.00	\$0	0.00	\$3,871,862	0.00	\$3,871,862	0.00
OTHER FUNDS	\$0	0.00	\$0	0.00	\$0	0.00	\$0	0.00

Department: Social Services Budget Unit: 90070C
Division: Family Support

DI Name: SNAP Farmer's Market Implementation (HB 432) DI#1886025 HB Section 11.105

		FY 2023 B	udget Request			FY 2023 G	overnor's Re	commendat	ion
	GR	Federal	Other	Total		GR	Federal	Other	Total
PS	0	0	0	0	PS	0	0	0	0
E	228,000	0	0	228,000	EE	0	0	0	0
PSD	3,965,000	0	0	3,965,000	PSD	0	0	0	0
RF	0	0	0	0	TRF	0	0	0	0
Γotal	4,193,000	0	0	4,193,000	Total	0	0	0	0
TE	0.00	0.00	0.00	0.00	FTE	0.00	0.00	0.00	0.00
st. Fring	<b>e</b> 0	0	0	0	Est. Fringe	0	0	0	0
	-	House Bill 5 exce By Patrol, and Cor	ept for certain fringes bu servation.	dgeted	Note: Fringes bud budgeted directly to	•	•		_
	ds:				Other Funds:				
Other Fund					Non-Counts:				
	ts:								
lon-Coun		BE CATEGORIZE	D AS:						
Ion-Coun			D AS:	New	Program		F	und Switch	
lon-Coun	QUEST CAN E	on	D AS:		Program ram Expansion			und Switch	nue
Other Fund Non-Count 2. THIS RI	EQUEST CAN E  New Legislati	on	D AS: - -	Prog	=		X		

# 3. WHY IS THIS FUNDING NEEDED? PROVIDE AN EXPLANATION FOR ITEMS CHECKED IN #2. INCLUDE THE FEDERAL OR STATE STATUTORY OR CONSTITUTIONAL AUTHORIZATION FOR THIS PROGRAM.

HB 432 (2021) amended Section 208.018 to extend the sunshine date for an additional six years of the pilot program for Supplemental Nutrition Assistance Program (SNAP) participants to purchase fresh food at farmers' markets with a dollar-for-dollar match up to ten dollars per week until August 28, 2027.

Previously, DSS FSD partnered with a nonprofit organization, who had a grant from the United States Department of Agriculture (USDA), to implement this program. If there is not a nonprofit organization administering this program, DSS FSD will assume the administration of the program directly.

State Statute: Section 208.018, RSMo.

Mid-America Regional Council (MARC) has been awarded funding through FY 24 to administer this program. Therefore, this New Decision Item for funding is no longer needed for the administration of this program in FY 23.

Department: Social Services Budget Unit: 90070C

**Division: Family Support** 

DI Name: SNAP Farmer's Market Implementation (HB 432) DI#1886025 HB Section 11.105

4. DESCRIBE THE DETAILED ASSUMPTIONS USED TO DERIVE THE SPECIFIC REQUESTED AMOUNT. (How did you determine that the requested number of FTE were appropriate? From what source or standard did you derive the requested levels of funding? Were alternatives such as outsourcing or automation considered? If based on new legislation, does request tie to TAFP fiscal note? If not, explain why. Detail which portions of the request are one-times and how those amounts were calculated.)

FSD currently utilizes a third party vendor to administer SNAP benefits to participants on Electronic Benefit Transfer (EBT) cards. The current EBT vendor estimates the necessary programming changes will cost approximately \$150,000 to implement and approximately \$6,500 per month to maintain. Due to necessary programming changes required, the EBT vendor estimates implementation would take approximately 2-3 months. The funding for this pilot program is subject to appropriations. With approval of the FY 2022 supplemental request, DSS FSD will work with the third party vendor to begin implementation with benefits anticipated to begin approximately July 2022.

The pilot program will be administered in no more than one urban area and one rural area. FSD determined the number of households receiving SNAP in the most populated urban area and the least populated rural area to estimate the fiscal impact. In November 2020, there were 50,743 households receiving SNAP in St. Louis County, the greatest populated urban area in Missouri and 90 households receiving SNAP in Worth County, the smallest populated rural area. FSD assumes 15% of the 50,833 (50,743 + 90) SNAP households in these areas will participate in the program for a total of 7,625 SNAP households (50,833 \* .15 = 7,625).

Based on the assumption that DSS FSD will administer a pilot to 7,625 households in St. Louis County and Worth County, each household will receive an additional \$10 in weekly benefits to use at farmers' markets. With benefits anticipated to be administered beginning July 2022, each household will receive up to an additional \$520 (52 weeks \* \$10) each year. Therefore, the total additional benefits administered to SNAP participants to use at farmers' market could be up to \$3,965,000 (7,625 \* \$520) in FY 2023.

### FY 2023 Need

Estimated one-time implementation costs for EBT contract 150,000 150,000
Ongoing EBT Maintenance contract costs 12 months at \$6,500/mo. 78,000
Additional benefits for SNAP participants in St Louis County and Worth County 3,965,000 3,965,000
Total FY 2023 estimated implementation and ongoing cost 4,193,000 - 4,193,000

Mid-America Regional Council (MARC) has been awarded funding through FY 24 to administer this program. Therefore, this New Decision Item for funding is no longer needed for the administration of this program in FY 23.

90070C

Department: Social Services
Division: Family Support
DI Name: SNAP Farmer's Market Implementation (HB 432) **Budget Unit:** 

**HB Section** 11.105 DI#1886025

5. BREAK DOWN THE REQUEST BY	BUDGET OBJECT CLASS	, JOB CLAS	S, AND FUND	SOURCE.	IDENTIFY ONE-T	IME COSTS.			
	Dept Req	Dept Req	Dept Req	Dept Req	Dept Req	Dept Req	Dept Req	Dept Req	Dept Req
Program Services (BOBC 400)  Total EE	228,000 <b>228,000</b>		<u>0</u>		<u>0</u>		228,000 <b>228,000</b>		<u>0</u>
Program Distributions Total PSD	3,965,000 <b>3,965,000</b>		0		<u>0</u>		3,965,000 <b>3,965,000</b>		0
Grand Total	4,193,000	0.0	0	0	.0 0	0.0	4,193,000	0.0	0

	Gov Rec	Gov Rec	Gov Rec	Gov Rec	Gov Rec	Gov Rec	Gov Rec	Gov Rec	Gov Rec
Budget Object Class/Job Class	GR DOLLARS	GR FTE	FED DOLLARS	FED FTE	OTHER DOLLARS	OTHER FTE	TOTAL DOLLARS	TOTAL FTE	One-Time DOLLARS
Total EE		0	<u>0</u>		<u>0</u>		0		<u>0</u>
Program Distributions  Total PSD		<u>0</u>	<u>0</u>		<u>0</u>		0 0		<u>0</u>
Grand Total =		0 0.	0 0	0.0	0 0	0.0	0	0.0	0 0

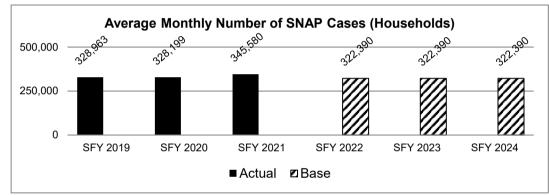
Department: Social Services Budget Unit: 90070C

**Division: Family Support** 

DI Name: SNAP Farmer's Market Implementation (HB 432) DI#1886025 HB Section 11.105

### 6. PERFORMANCE MEASURES (If new decision item has an associated core, separately identify projected performance with & without additional funding.)

### 6a. Provide an activity measure(s) for the program.

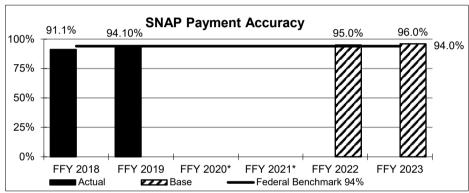


Projections are based on current caseload numbers.

6c. Provide a measure(s) of the program's impact.

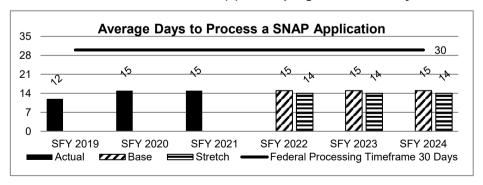
Number of SNAP Households in Pilot Program Areas Who Participated in the Program

### 6b. Provide a measure(s) of the program's quality.



\*In FFY 2020 and FFY 2021, there was no data to report as COVID-19 Public Health Emergency guidelines suspended requirements for Quality Control reviews.

### 6d. Provide a measure(s) of the program's efficiency.



### 7. STRATEGIES TO ACHIEVE THE PERFORMANCE MEASUREMENT TARGETS:

Strategies are in development.

### **DECISION ITEM SUMMARY**

Budget Unit										
Decision Item	FY 2021	F	Y 2021	FY 2022		FY 2022	FY 2023	FY 2023	GOV AS	GOV AS
Budget Object Summary	ACTUAL	A	CTUAL	BUDGET		BUDGET	DEPT REQ	DEPT REQ	AMENDED REC	AMENDED REC
Fund	DOLLAR		FTE	DOLLAR		FTE	DOLLAR	FTE	DOLLAR	FTE
IM FIELD STAFF/OPS										
MHD CTC - 1886029										
PERSONAL SERVICES										
GENERAL REVENUE		0	0.00	(	)	0.00	1,021,961	13.75	1,021,961	13.75
DEPT OF SOC SERV FEDERAL & OTH		0	0.00		) _	0.00	3,065,883	41.25	3,065,883	41.25
TOTAL - PS	•	0	0.00		5	0.00	4,087,844	55.00	4,087,844	55.00
EXPENSE & EQUIPMENT										
GENERAL REVENUE		0	0.00	(	)	0.00	4,418,720	0.00	4,418,720	0.00
DEPT OF SOC SERV FEDERAL & OTH		0	0.00		) _	0.00	13,256,160	0.00	13,256,160	0.00
TOTAL - EE		0	0.00		5 _	0.00	17,674,880	0.00	17,674,880	0.00
TOTAL		0	0.00		)	0.00	21,762,724	55.00	21,762,724	55.00
Public Health Emergency (PHE) - 1886053										
EXPENSE & EQUIPMENT										
GENERAL REVENUE		0	0.00	C	)	0.00	2,781,669	0.00	2,781,669	0.00
DEPT OF SOC SERV FEDERAL & OTH		0	0.00	(	)	0.00	8,345,008	0.00	8,345,008	0.00
TOTAL - EE		0	0.00		5	0.00	11,126,677	0.00	11,126,677	0.00
TOTAL		0	0.00		) _	0.00	11,126,677	0.00	11,126,677	0.00
HB 432 - SNAP Farmer's Market - 1886025										
EXPENSE & EQUIPMENT										
GENERAL REVENUE		0	0.00	C	)	0.00	228,000	0.00	0	0.00
TOTAL - EE		0	0.00	0	)	0.00	228,000	0.00	0	0.00
PROGRAM-SPECIFIC										
GENERAL REVENUE		0	0.00	(	)	0.00	3,965,000	0.00	0	0.00
TOTAL - PD		0	0.00		5 _	0.00	3,965,000	0.00	0	0.00
TOTAL		0	0.00	(	<u> </u>	0.00	4,193,000	0.00	0	0.00
IM Centralized Mail - 1886026										
EXPENSE & EQUIPMENT										
GENERAL REVENUE		0	0.00	C	)	0.00	985,568	0.00	985,568	0.00

1/12/22 9:11

im\_disummary

### **DECISION ITEM SUMMARY**

Budget Unit								
Decision Item	FY 2021	FY 2021	FY 2022	FY 2022	FY 2023	FY 2023	GOV AS	GOV AS
Budget Object Summary	ACTUAL	ACTUAL	BUDGET	BUDGET	DEPT REQ	DEPT REQ	AMENDED REC	AMENDED REC
Fund	DOLLAR	FTE	DOLLAR	FTE	DOLLAR	FTE	DOLLAR	FTE
IM FIELD STAFF/OPS								
IM Centralized Mail - 1886026								
EXPENSE & EQUIPMENT								
DEPT OF SOC SERV FEDERAL & OTH	0	0.00	0	0.00	1,098,205	0.00	1,098,205	0.00
TOTAL - EE	0	0.00	0	0.00	2,083,773	0.00	2,083,773	0.00
TOTAL	0	0.00		0.00	2,083,773	0.00	2,083,773	0.00
Customer Kiosk - 1886027								
EXPENSE & EQUIPMENT								
GENERAL REVENUE	0	0.00	0	0.00	40,201	0.00	0	0.00
DEPT OF SOC SERV FEDERAL & OTH	0	0.00	0	0.00	44,795	0.00	0	0.00
TOTAL - EE	0	0.00	0	0.00	84,996	0.00	0	0.00
TOTAL	0	0.00	0	0.00	84,996	0.00	0	0.00
Pay Plan - 0000012								
PERSONAL SERVICES								
GENERAL REVENUE	0	0.00	0	0.00	0	0.00	1,792,145	0.00
CHILD CARE AND DEVELOPMENT FED	0	0.00	0	0.00	0	0.00	188,821	0.00
DEPT OF SOC SERV FEDERAL & OTH	0	0.00	0	0.00	0	0.00	2,712,445	
HEALTH INITIATIVES	0	0.00	0	0.00	0	0.00	59,155	0.00
TOTAL - PS	0	0.00	0	0.00	0	0.00	4,752,566	0.00
TOTAL	0	0.00	0	0.00	0	0.00	4,752,566	0.00
GRAND TOTAL	\$73,007,302	1,893.53	\$87,932,121	2,048.24	\$126,553,602	2,103.24	\$127,028,172	2,103.24

im\_disummary

Budget Unit	FY 2021	FY 2021	FY 2022	FY 2022	FY 2023	FY 2023	GOV AS	GOV AS
Decision Item	ACTUAL	ACTUAL	BUDGET	BUDGET	DEPT REQ	DEPT REQ	AMENDED REC	AMENDED REC
Budget Object Class	DOLLAR	FTE	DOLLAR	FTE	DOLLAR	FTE	DOLLAR	FTE
IM FIELD STAFF/OPS								
HB 432 - SNAP Farmer's Market - 1886025								
PROFESSIONAL SERVICES	C	0.00	0	0.00	228,000	0.00	C	0.00
TOTAL - EE	0	0.00	0	0.00	228,000	0.00	0	0.00
PROGRAM DISTRIBUTIONS	C	0.00	0	0.00	3,965,000	0.00	C	0.00
TOTAL - PD	0	0.00	0	0.00	3,965,000	0.00		0.00
GRAND TOTAL	\$0	0.00	\$0	0.00	\$4,193,000	0.00	\$0	0.00
GENERAL REVENUE	\$0	0.00	\$0	0.00	\$4,193,000	0.00		0.00
FEDERAL FUNDS	\$0	0.00	\$0	0.00	\$0	0.00		0.00
OTHER FUNDS	\$0	0.00	\$0	0.00	\$0	0.00		0.00

**Budget Unit** 

90070C

Est. Fringe

**Division: Family Support DI Name: IM Centralized Mail CTC** DI# 1886026 11.105 **HB Section** 1. AMOUNT OF REQUEST FY 2023 Budget Request FY 2023 Governor's Recommendation GR GR **Federal** Other **Federal** Other Total Total PS 0 0 PS 0 EE 985,568 1,098,205 2,083,773 EE 985,568 1,098,205 2,083,773 **PSD** 0 0 0 **PSD** 0 0 0 TRF 0 TRF 0 0 0 985,568 1,098,205 2,083,773 Total 985,568 1,098,205 2,083,773 Total FTE 0.00 0.00 0.00 0.00 FTE 0.00 0.00 0.00 0.00

 Est. Fringe
 0
 0
 0
 0

 Note: Fringes budgeted in House Bill 5 except for certain fringes budgeted directly to MoDOT, Highway Patrol, and Conservation.

**Department: Social Services** 

Note: Fringes budgeted in House Bill 5 except for certain fringes budgeted directly to MoDOT, Highway Patrol, and Conservation.

Other Funds: Other Funds: Non-Counts: Non-Counts:

 2. THIS REQUEST CAN BE CATEGORIZED AS:

 New Legislation
 New Program
 Fund Switch

 Federal Mandate
 Program Expansion
 X
 Cost to Continue

 GR Pick-Up
 Space Request
 Equipment Replacement

 Pay Plan
 Other:

Department: Social Services Budget Unit 90070C

**Division: Family Support** 

DI Name: IM Centralized Mail CTC DI# 1886026 HB Section 11.105

## 3. WHY IS THIS FUNDING NEEDED? PROVIDE AN EXPLANATION FOR ITEMS CHECKED IN #2. INCLUDE THE FEDERAL OR STATE STATUTORY OR CONSTITUTIONAL AUTHORIZATION FOR THIS PROGRAM.

The Department of Social Services (DSS) Family Support Division (FSD) struggles to process postal mail and Resource Center drop-box documents timely to meet Federal processing guidelines and causes delays in issuance of benefits which results in poor customer service. Prior to the Public Health Emergency, DSS FSD received over 1.7 million documents annually through postal mail and Resource Center drop-boxes. It is unknown what the volume of documents will be when the Public Health Emergency is ended. DSS FSD seeks to gain efficiency and reliability in processing incoming and outgoing mail for Income Maintenance by centralizing these processes through a contracted mail processing vendor.

FSD mail and drop-box documents are currently received in all 114 counties across the state, as well as St. Louis City. However, mail is primarily received at multiple regional office "hubs" throughout the state. From these locations, documents are scanned into an electronic document system for processing statewide. The agency struggles to maintain consistent procedures and timely mail handling across the multiple hubs. The agency lacks the expertise necessary to fully centralize processes using existing internal staff and facilities. This request includes the opening, scanning, indexing, and tasking of mail. FSD currently contracts for temporary staff to assist state staff with opening, scanning, and indexing the incoming mail, at a cost of approximately \$3.8 million annually. Implementing contracted centralized mail and IM document artificial intelligence (AI) should decrease the need for temporary staff by 75% which will produce \$2,884,331 in annual savings in FY 2024. There is a FY 2023 NDI Cost to Continue request for IM Document AI.

On March 11, 2021 HR 1319 (American Rescue Plan) was signed into law.

Section 1101(b) of the American Rescue Plan Act (ARPA) of 2021 provides an additional \$1.15 billion of appropriated funds for SNAP administrative expenses to assist State agencies in carrying out legislative provisions and administering SNAP. Missouri's allocation for FFY 2022/2023 is \$6,249,049. DSS will use part of this allocation to fund the SNAP portion of this project. The SNAP portion is determined by the IM Random Moment Time Study (RMTS). The FFY 2022 funds are available at a 100 percent reimbursement rate through September 30, 2022. The FFY 2023 funds are available at a 100 percent reimbursement rate through September 30, 2023.

State statute: Sections 207.010, 207.020, and 208.400 RSMo.

Department: Social Services Budget Unit 90070C

**Division: Family Support** 

DI Name: IM Centralized Mail CTC DI# 1886026 HB Section 11.105

4. DESCRIBE THE DETAILED ASSUMPTIONS USED TO DERIVE THE SPECIFIC REQUESTED AMOUNT. (How did you determine that the requested number of FTE were appropriate? From what source or standard did you derive the requested levels of funding? Were alternatives such as outsourcing or automation considered? If based on new legislation, does request tie to TAFP fiscal note? If not, explain why. Detail which portions of the request are one-times and how those amounts were calculated.)

### FY 2023 Need

The Centralized Mail contracted service will include the opening, scanning, indexing, and tasking of mail.

	GR	Federal	Total
Estimated one-time implementation costs for contract	350,000	1,650,000	2,000,000
Estimated 12 months on-going contract costs	635,568	2,996,250	3,631,818
Total FY 2023 estimated implementation and ongoing cost	985,568	4,646,250	5,631,818
Less SNAP ARPA dollars requested in a separate NDI		(3,548,045)	(3,548,045)
FY2023 request	985,568	1,098,205	2,083,773

Beginning in FY 2024, an increased portion of GR funding for ongoing costs will be needed as the SNAP ARPA funding will no longer be available.

# FY 2024 Need GR Federal Total Estimated annual on-going costs 1,779,590 1,852,228 3,631,818 Total FY 2024 ongoing cost 1,779,590 1,852,228 3,631,818

### FY 2024 Return on Investment (ROI) Estimated Core Cut

Currently, FSD contracts for temporary staff to assist state staff with opening, scanning, and indexing the incoming mail at a cost of approximately \$3.8 million annually. Implementing contracted centralized mail and IM document artificial intelligence (AI) should decrease the need for temporary staff by 75% which will produce \$2,884,331 in annual savings.

Estimated core cut savings from reduced need for temporary labor (2,884,331)

Total estimated ongoing funding need 747,487

**Department: Social Services** 

**Budget Unit** 90070C

Division: Family Support
DI Name: IM Centralized Mail CTC

DI# 1886026 **HB Section** 11.105

	Dept Req GR	Dept Req GR	Dept Req FED	Dept Req FED	Dept Req OTHER	Dept Req OTHER	Dept Req TOTAL	Dept Req TOTAL	Dept Req One-Time
Budget Object Class/Job Class	DOLLARS	FTE	<b>DOLLARS</b>	FTE	<b>DOLLARS</b>	FTE	<b>DOLLARS</b>	FTE	<b>DOLLARS</b>
Professional Services (BOBC 400)	985,568		1,098,205		0		2,083,773		0
	0		0		0		0		0
Total EE	985,568		1,098,205		0		2,083,773		0
Grand Total	985,568	0.0	1,098,205	0.0	0	0.0	2,083,773	0.0	0

Budget Object Class/Job Class	Gov Rec GR DOLLARS	Gov Rec GR FTE	Gov Rec FED DOLLARS	Gov Rec FED FTE	Gov Rec OTHER DOLLARS	Gov Rec OTHER FTE	Gov Rec TOTAL DOLLARS	Gov Rec TOTAL FTE	Gov Rec One-Time DOLLARS
Professional Services (BOBC 400)	985,568		1,098,205		0		2,083,773		0
	0		0		0		0		0
Total EE	985,568		1,098,205		0		2,083,773		0
Grand Total	985,568	0.0	1,098,205	0.0	0	0.0	2,083,773	0.0	0

Department: Social Services Budget Unit 90070C

**Division: Family Support** 


DI Name: IM Centralized Mail CTC DI# 1886026 HB Section 11.105

# 6. PERFORMANCE MEASURES (If new decision item has an associated core, separately identify projected performance with & without additional funding.)

### 6a. Provide an activity measure(s) for the program.

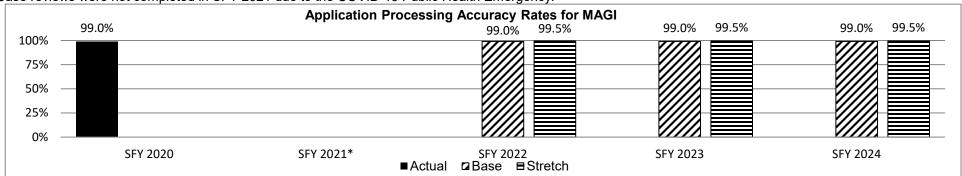
Number of documents processed through Centralized Mail

### 6b. Provide a measure(s) of the program's quality.



SFY 2019 data is unavailable due to reporting systems limitations.

\*Case reviews were not completed in SFY 2021 due to the COVID-19 Public Health Emergency.

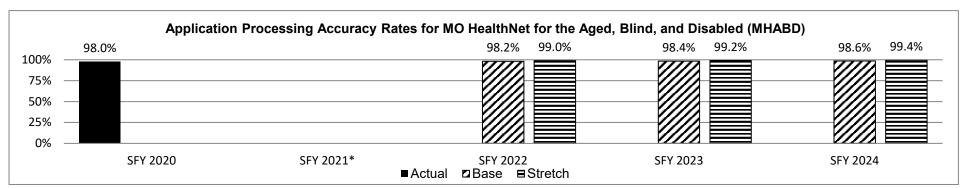


SFY 2019 data is unavailable due to reporting systems limitations.

<sup>\*</sup>Case reviews were not completed in SFY 2021 due to the COVID-19 Public Health Emergency.

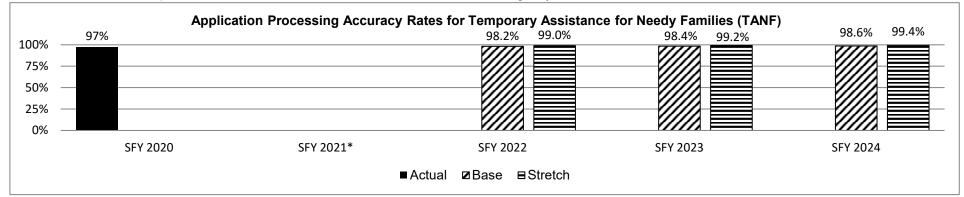
Department: Social Services Budget Unit 90070C

Division: Family Support
DI Name: IM Centralized Mail CTC
DI# 1886026
HB Section 11.105



SFY 2019 data is unavailable due to reporting systems limitations.

<sup>\*</sup>Case reviews were not completed in SFY 2021 due to the COVID-19 Public Health Emergency.



SFY 2019 data is unavailable due to reporting systems limitations.

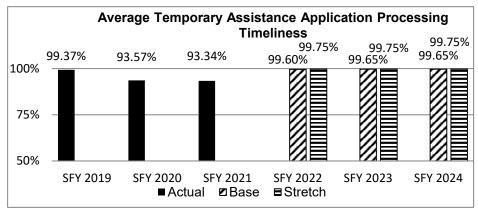
<sup>\*</sup>Case reviews were not completed in SFY 2021 due to the COVID-19 Public Health Emergency.

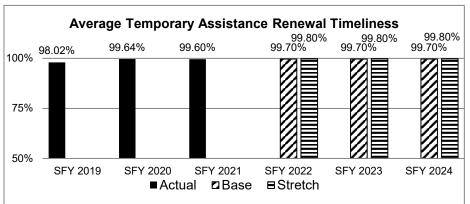
Department: Social Services Budget Unit 90070C

**Division: Family Support** 

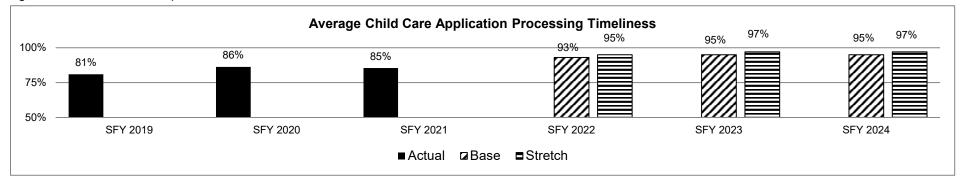
DI Name: IM Centralized Mail CTC DI# 1886026 HB Section 11.105

## 6c. Provide a measure(s) of the program's impact.





\*SFY 2020 and SFY 2021 data reflect a decrease that occurred as a result of changes due to the COVID-19 pandemic.



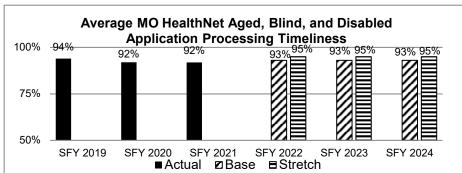
The Child Care program has a certification period. Certification period means the time period that a case is eligible for benefits. Recipients must reapply annually to continue to receive benefits.

**Budget Unit** 

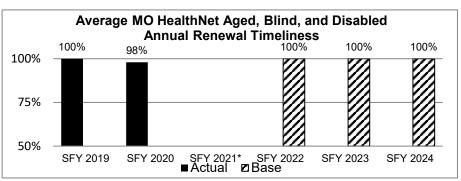
90070C

Department: Social Services
Division: Family Support

DI Name: IM Centralized Mail CTC DI# 1886026 HB Section 11.105

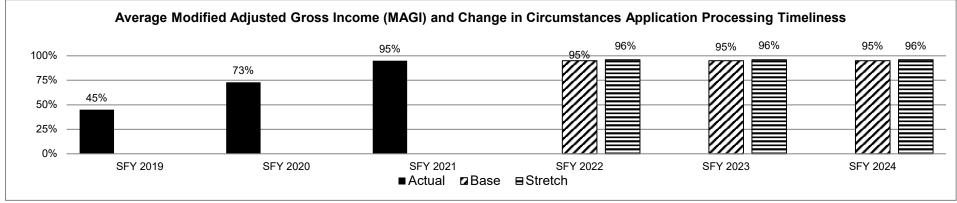


There was a slight decrease in timeliness for SFY 2020 and SFY 2021 due to COVID-19 processing challenges. When the Public Health Emergency (PHE) ends FSD will resume the processing of annual renewals, and will no longer have the other flexibilities allowed during the COVID-19 PHE. This transition may result in a decrease in application timeliness in the next fiscal year.



There was a slight decrease in timeliness for SFY 2020 due to COVID-19 processing challenges.


\*In SFY 2021, there was no data to report as COVID-19 Public Health Emergency guidelines suspended requirements for Annual Renewals.



Beginning in SFY 2020, FSD implemented the ability to distinguish between initial applications and change in circumstance requests (active cases with address or household changes). COVID-19 flexibilities allowed FSD to accept participant's attestation on most eligibility factors during the Public Health Emergency. This resulted in a large increase in timeliness that may not be able to be maintained in SFY 2022.

Department: Social Services Budget Unit 90070C
Division: Family Support

DI Name: IM Centralized Mail CTC DI# 1886026 HB Section 11.105



FSD worked with the Centers for Medicare and Medicaid Services while developing and improving functionality.

NOTE: Starting in March of 2020 to current, annual renewals were not completed during this time period due to the COVID Public Health Emergency.

<sup>\*</sup>During prior years, many system issues caused the Annual Review backlog to rise. With system enhancements and because of some flexibilities around COVID-19, a large number of staff were able to be dedicated to the backlog of Annual Reviews. The reporting numbers only account for the annual reviews when they are completed. Because of this, the timeliness for SFY 2019 and SFY 2020 are much lower than projected. However, with the Annual Reviews now current, FSD can expect to remain at a much higher standard moving forward.

<sup>\*\*</sup>Case reviews were not completed in SFY 2021 due to the COVID-19 Public Health Emergency.

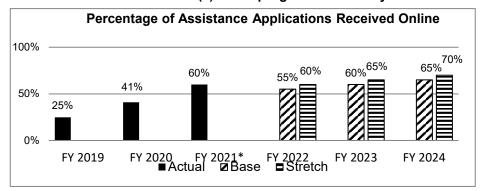
**Budget Unit** 

90070C

Department: Social Services
Division: Family Support

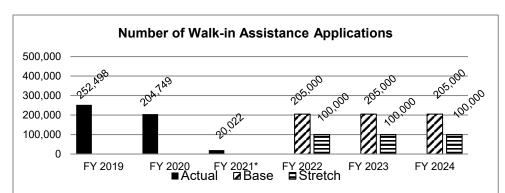
DI Name: IM Centralized Mail CTC DI# 1886026 HB Section 11.105

### 6d. Provide a measure(s) of the program's efficiency.



FSD implemented the online application system for Food Stamps, Child Care, Temporary Assistance and MO HealthNet (Aged, Blind, Disabled) on a statewide level in April 2017. There is a positive correlation between the increase in the percentage of online applications and a decrease in walk-in applications.

\*In FY 2021, there was an increase of online applications received due to the COVID-19 Public Health Emergency. In-person applications are expected to increase as offices reopen.



FSD implemented the online application system for Food Stamps, Child Care, Temporary Assistance and MO HealthNet (Aged, Blind, Disabled) on a statewide level in April 2017. There is a positive correlation between the increase in the percentage of online applications and a decrease in walk-in applications.

\*In FY 2021, for most of the year offices were open by appointment only due to the COVID-19 Public Health Emergency. In-person applications are expected to increase as offices open.

## 7. STRATEGIES TO ACHIEVE THE PERFORMANCE MEASUREMENT TARGETS:

Out-source the mail processing functions, with all mail received in one central location to include the opening, scanning, indexing and tasking of mail.

# **DECISION ITEM SUMMARY**

Budget Unit								
Decision Item	FY 2021	FY 2021	FY 2022	FY 2022	FY 2023	FY 2023	GOV AS	GOV AS
Budget Object Summary	ACTUAL	ACTUAL	BUDGET	BUDGET	DEPT REQ	DEPT REQ	AMENDED REC	AMENDED REC
Fund	DOLLAR	FTE	DOLLAR	FTE	DOLLAR	FTE	DOLLAR	FTE
IM FIELD STAFF/OPS								
MHD CTC - 1886029								
PERSONAL SERVICES								
GENERAL REVENUE		0.00	0	0.00	1,021,961	13.75	1,021,961	13.75
DEPT OF SOC SERV FEDERAL & OTH		0.00	0	0.00	3,065,883	41.25	3,065,883	41.25
TOTAL - PS	•	0.00	0	0.00	4,087,844	55.00	4,087,844	55.00
EXPENSE & EQUIPMENT								
GENERAL REVENUE		0.00	0	0.00	4,418,720	0.00	4,418,720	0.00
DEPT OF SOC SERV FEDERAL & OTH		0.00	0	0.00	13,256,160	0.00	13,256,160	0.00
TOTAL - EE		0.00	0	0.00	17,674,880	0.00	17,674,880	0.00
TOTAL		0.00	0	0.00	21,762,724	55.00	21,762,724	55.00
Public Health Emergency (PHE) - 1886053								
EXPENSE & EQUIPMENT								
GENERAL REVENUE		0.00	0	0.00	2,781,669	0.00	2,781,669	0.00
DEPT OF SOC SERV FEDERAL & OTH		0.00	0	0.00	8,345,008	0.00	8,345,008	0.00
TOTAL - EE		0.00	0	0.00	11,126,677	0.00	11,126,677	0.00
TOTAL		0.00	0	0.00	11,126,677	0.00	11,126,677	0.00
HB 432 - SNAP Farmer's Market - 1886025								
EXPENSE & EQUIPMENT								
GENERAL REVENUE		0.00	0	0.00	228,000	0.00	0	0.00
TOTAL - EE		0.00	0	0.00	228,000	0.00	0	0.00
PROGRAM-SPECIFIC								
GENERAL REVENUE		0.00	0	0.00	3,965,000	0.00	0	0.00
TOTAL - PD		0.00	0	0.00	3,965,000	0.00	0	0.00
TOTAL		0.00	0	0.00	4,193,000	0.00	0	0.00
IM Centralized Mail - 1886026								
EXPENSE & EQUIPMENT								
GENERAL REVENUE		0.00	0	0.00	985.568	0.00	985.568	0.00

1/12/22 9:11

im\_disummary

# **DECISION ITEM SUMMARY**

Budget Unit								
Decision Item	FY 2021	FY 2021	FY 2022	FY 2022	FY 2023	FY 2023	GOV AS	GOV AS
Budget Object Summary	ACTUAL	ACTUAL	BUDGET	BUDGET	DEPT REQ	DEPT REQ	AMENDED REC	AMENDED REC
Fund	DOLLAR	FTE	DOLLAR	FTE	DOLLAR	FTE	DOLLAR	FTE
IM FIELD STAFF/OPS								
IM Centralized Mail - 1886026								
EXPENSE & EQUIPMENT								
DEPT OF SOC SERV FEDERAL & OTH	C	0.00	0	0.00	1,098,205	0.00	1,098,205	0.00
TOTAL - EE	C	0.00	0	0.00	2,083,773	0.00	2,083,773	0.00
TOTAL	0	0.00	0	0.00	2,083,773	0.00	2,083,773	0.00
Customer Kiosk - 1886027								
EXPENSE & EQUIPMENT								
GENERAL REVENUE	C	0.00	0	0.00	40,201	0.00	0	0.00
DEPT OF SOC SERV FEDERAL & OTH	C	0.00	0	0.00	44,795	0.00	0	0.00
TOTAL - EE	C	0.00	0	0.00	84,996	0.00	0	0.00
TOTAL	0	0.00	0	0.00	84,996	0.00	0	0.00
Pay Plan - 0000012								
PERSONAL SERVICES								
GENERAL REVENUE	C	0.00	0	0.00	0	0.00	1,792,145	0.00
CHILD CARE AND DEVELOPMENT FED	C	0.00	0	0.00	0	0.00	188,821	0.00
DEPT OF SOC SERV FEDERAL & OTH	C	0.00	0	0.00	0	0.00	2,712,445	0.00
HEALTH INITIATIVES		0.00	0	0.00	0	0.00	59,155	0.00
TOTAL - PS	C	0.00	0	0.00	0	0.00	4,752,566	0.00
TOTAL		0.00	0	0.00	0	0.00	4,752,566	0.00
GRAND TOTAL	\$73,007,302	1,893.53	\$87,932,121	2,048.24	\$126,553,602	2,103.24	\$127,028,172	2,103.24

im\_disummary

# **DECISION ITEM DETAIL**

Budget Unit	FY 2021	FY 2021	FY 2022	FY 2022	FY 2023	FY 2023	GOV AS	GOV AS
Decision Item	ACTUAL	ACTUAL	BUDGET	BUDGET	DEPT REQ	DEPT REQ	AMENDED REC	AMENDED REC
Budget Object Class	DOLLAR	FTE	DOLLAR	FTE	DOLLAR	FTE	DOLLAR	FTE
IM FIELD STAFF/OPS								
IM Centralized Mail - 1886026								
PROFESSIONAL SERVICES	0	0.00	0	0.00	2,083,773	0.00	2,083,773	0.00
TOTAL - EE	0	0.00	0	0.00	2,083,773	0.00	2,083,773	0.00
GRAND TOTAL	\$0	0.00	\$0	0.00	\$2,083,773	0.00	\$2,083,773	0.00
GENERAL REVENUE	\$0	0.00	\$0	0.00	\$985,568	0.00	\$985,568	0.00
FEDERAL FUNDS	\$0	0.00	\$0	0.00	\$1,098,205	0.00	\$1,098,205	0.00
OTHER FUNDS	\$0	0.00	\$0	0.00	\$0	0.00	\$0	0.00

**Department: Social Services Budget Unit** 90070C **Division: Family Support DI Name: Customer Kiosks CTC** DI#1886027 **HB Section** 11.105 1. AMOUNT OF REQUEST FY 2023 Budget Request FY 2023 Governor's Recommendation GR Other GR **Federal** Other **Federal** Total Total PS 0 PS 0 0 0 0 0 0 0 EE 44,795 84,996 ΕE 40,201 0 0 0 0 0 **PSD** 0 0 0 0 0 0 **PSD** 0 **TRF** 0 0 **TRF** 0 0 0 0 0 Total 40,201 44,795 0 84,996 **Total** 0 FTE 0.00 0.00 0.00 0.00 FTE 0.00 0.00 0.00 0.00 Est. Fringe Est. Fringe 0 Note: Fringes budgeted in House Bill 5 except for certain fringes Note: Fringes budgeted in House Bill 5 except for certain fringes budgeted directly to MoDOT, Highway Patrol, and Conservation. budgeted directly to MoDOT, Highway Patrol, and Conservation. Other Funds: Other Funds: Non-Counts: Non-Counts: 2. THIS REQUEST CAN BE CATEGORIZED AS: New Legislation New Program Fund Switch Federal Mandate Program Expansion Cost to Continue Χ GR Pick-Up Space Request **Equipment Replacement** Pay Plan Other:

Department: Social Services Budget Unit 90070C

**Division: Family Support** 

DI Name: Customer Kiosks CTC DI#1886027 HB Section 11.105

# 3. WHY IS THIS FUNDING NEEDED? PROVIDE AN EXPLANATION FOR ITEMS CHECKED IN #2. INCLUDE THE FEDERAL OR STATE STATUTORY OR CONSTITUTIONAL AUTHORIZATION FOR THIS PROGRAM.

Before COVID-19 prompted temporary offices closures, customers utilized drop boxes, both inside and outside, to submit verification documents or applications. Clerical and/or temporary staff worked the information dropped off by identifying the customer, creating a cover sheet and scanning and indexing the information into the ECM system. This manual handling was slow and prone to cause delays in processing the information. As offices have reopened, the agency has sought better ways to serve the customer using available technology.

The customer kiosks are needed to provide our customers with an easy to use mechanism to provide applications for assistance or information needed to process their application or case action. The kiosks will also document the clients visiting the office to drop information off.

Utilizing a combination of self-serve scanning kiosks and "intelligent" electronic document recognition will result in fewer contracted temporary employment clerical staff needed at each location to manually process the documents, faster and more accurate processing of the information for the customer, and fewer calls to the agency call center regarding processing delays or lost documents.

On March 11, 2021 HR 1319 (American Rescue Plan) was signed into law.

Section 1101(b) of the American Rescue Plan Act (ARPA) of 2021 provides an additional \$1.15 billion of appropriated funds for SNAP administrative expenses to assist State agencies in carrying out legislative provisions and administering SNAP. Missouri's allocation for FFY 2022/2023 is \$6,249,049. DSS will use part of this allocation to fund the SNAP portion of this project. The SNAP portion is determined by the IM Random Moment Time Study (RMTS). The FFY 2022 funds are available at a 100 percent reimbursement rate through September 30, 2022. The FFY 2023 funds are available at a 100 percent reimbursement rate through September 30, 2023.

There is also a FY 2022 Supplemental request and a FY 2023 NDI Cost to Continue request for Centralized Mail and IM Document Artificial Intelligence (AI). FSD will be able to reduce temporary staff need by 75% in FY 2024 with the combined approval for funding of these initiatives. This reduction is noted in the FY 2023 NDI Cost to Continue request for Centralized Mail.

State statute: Sections 207.010, 207.020, and 208.400 RSMo.

The Customer Kiosk project did not receive federal approval from the Food and Nutrition Service (FNS). FSD continues to explore other projects to use this ARPA grant.

Department: Social Services Budget Unit 90070C

**Division: Family Support** 

DI Name: Customer Kiosks CTC DI#1886027 HB Section 11.105

4. DESCRIBE THE DETAILED ASSUMPTIONS USED TO DERIVE THE SPECIFIC REQUESTED AMOUNT. (How did you determine that the requested number of FTE were appropriate? From what source or standard did you derive the requested levels of funding? Were alternatives such as outsourcing or automation considered? If based on new legislation, does request tie to TAFP fiscal note? If not, explain why. Detail which portions of the request are one-times and how those amounts were calculated.)

#### **Department Request**

FY 2023 Need	GR	Federal	Total
Estimated one-time implementation costs for hardware			
and software/licenses	33,250	156,750	190,000
Estimated annual on-going costs	6,951	32,769	39,720
Total FY 2023 remaining implementation and ongoing cost	40,201	189,519	229,720
Less SNAP ARPA dollars requested in a separate NDI		(144,724)	(144,724)
FY2023 request	40,201	44,795	84,996

Beginning in FY 2024, an increased portion of GR funding for ongoing costs will be needed as the SNAP ARPA funding will no longer be available.

FY 2024 Need	GR	Federal	Total
Estimated annual on-going costs	19,463	20,257	39,720
Total FY 2024 ongoing cost	19,463	20,257	39,720

#### Governor's Recommendation:

The Customer Kiosk project did not receive federal approval from FNS, therefore this request is being rescinded. FSD continues to explore other projects to use this ARPA grant.

**Department: Social Services Budget Unit** 90070C

Division: Family Support
DI Name: Customer Kiosks CTC DI#1886027 **HB Section** 11.105

5. BREAK DOWN THE REQUEST BY	DODOL: ODOLO	· · · · · · · · · · · · · · · · · · ·	OB OLAGO, A	IND I CIND OC	JONOL. IDEN	tin i Oite i	- IIII		Dept
	Dept Req	Dept Req	Dept Req	Dept Req	Dept Req	Dept Req	Dept Req	Dept Req	Req One- Time
	GR	GR	FED	FED	OTHER	OTHER	TOTAL	TOTAL	DOLL
Budget Object Class/Job Class	DOLLARS	FTE	DOLLARS	FTE	DOLLARS	FTE	DOLLARS	FTE	ARS
Professional Services (BOBC 400)	40,201		44,795				84,996		
Total EE	40,201		44,795		0		84,996		0
Grand Total	40,201	0.0	44,795	0.0	0	0.0	84,996	0.0	0

	Gov Rec	Gov Rec	Gov Rec	Gov Rec	Gov Rec	Gov Rec	Gov Rec	Gov Rec	Gov Rec One- Time
	GR	GR	FED	FED	OTHER	OTHER	TOTAL	TOTAL	DOLL
Budget Object Class/Job Class	DOLLARS	FTE	<b>DOLLARS</b>	FTE	DOLLARS	FTE	DOLLARS	FTE	ARS
Professional Services (BOBC 400)	0		0		0		0		
	0		0		0		0		
Total EE	0		0		0		0		0
Grand Total	0	0.0	0	0.	.0 0	0.0	0	0.0	0
		_							

Department: Social Services Budget Unit 90070C

**Division: Family Support** 


DI Name: Customer Kiosks CTC DI#1886027 HB Section 11.105

# 6. PERFORMANCE MEASURES (If new decision item has an associated core, separately identify projected performance with & without additional funding.)

6a. Provide an activity measure(s) for the program.

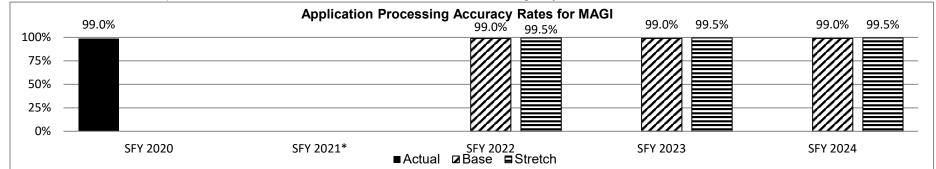
The number of documents received through Customer Kiosk.

6b. Provide a measure(s) of the program's quality.



SFY 2019 data is unavailable due to reporting systems limitations.

\*Case reviews were not completed in SFY 2021 due to the COVID-19 Public Health Emergency.



SFY 2019 data is unavailable due to reporting systems limitations.

<sup>\*</sup>Case reviews were not completed in SFY 2021 due to the COVID-19 Public Health Emergency.

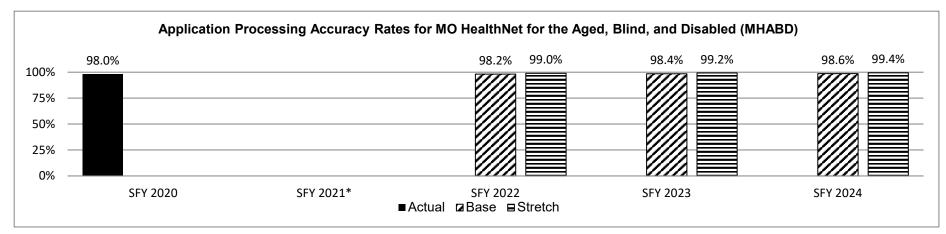
Department: Social Services Budget Unit 90070C

Division: Family Support

DI Name: Customer Kiosks CTC

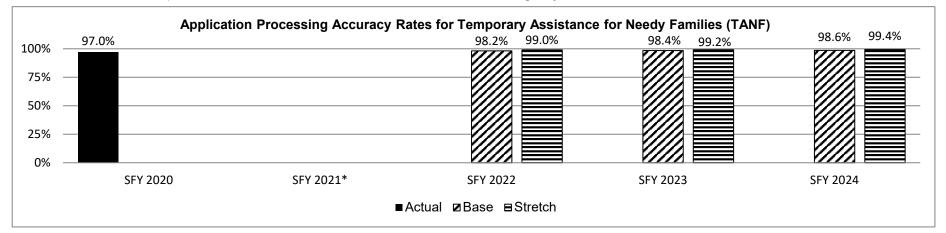
DI#1886027

HB Section 11.105



SFY 2019 data is unavailable due to reporting systems limitations.

\*Case reviews were not completed in SFY 2021 due to the COVID-19 Public Health Emergency.



SFY 2019 data is unavailable due to reporting systems limitations.

<sup>\*</sup>Case reviews were not completed in SFY 2021 due to the COVID-19 Public Health Emergency.

Department: Social Services Budget Unit 90070C

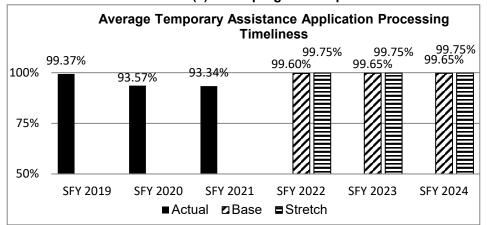
Division: Family Support

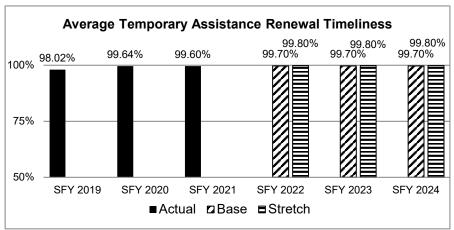
DI Name: Customer Kiosks CTC

DI#1886027

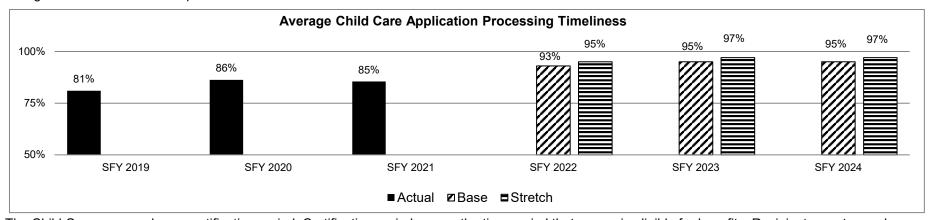
HB Section 11.105

## 6c. Provide a measure(s) of the program's impact.





\*SFY 2020 and SFY 2021 data reflect a decrease that occurred as a result of changes due to the COVID-19 pandemic.



The Child Care program has a certification period. Certification period means the time period that a case is eligible for benefits. Recipients must reapply annually to continue to receive benefits.

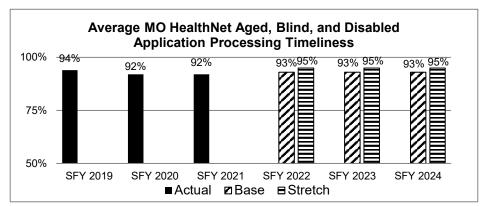
DI#1886027

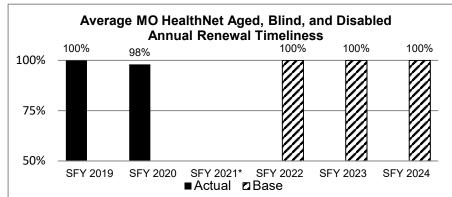
**Department: Social Services Division: Family Support** 

**DI Name: Customer Kiosks CTC** 

**Budget Unit** 90070C

**HB Section** 11.105

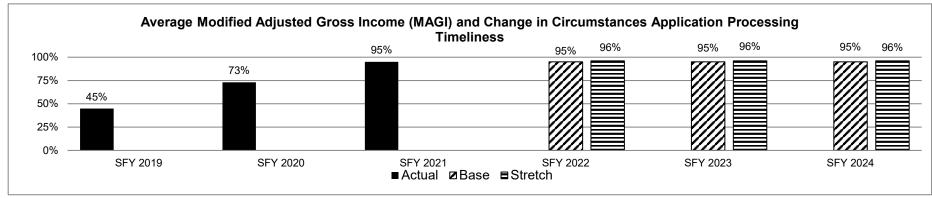




There was a slight decrease in timeliness for SFY 2020 and SFY 2021 due to COVID-19 processing challenges. When the Public Health Emergency (PHE) ends processing challenges. FSD will resume the processing of annual renewals, and will no longer have the other flexibilities allowed during the COVID-19 PHE. This transition may result in a Emergency guidelines suspended requirements for Annual Renewals. decrease in application timeliness in the next fiscal year.

There was a slight decrease in timeliness for SFY 2020 due to COVID-19

\*In SFY 2021, there was no data to report as COVID-19 Public Health




Beginning in SFY 2020, FSD implemented the ability to distinguish between initial applications and change in circumstance requests (active cases with address or household changes). COVID-19 flexibilities allowed FSD to accept participant's attestation on most eligibility factors during the Public Health Emergency. This resulted in a large increase in timeliness that may not be able to be maintained in SFY 2022.

Department: Social Services Budget Unit 90070C

Division: Family Support

DI Name: Customer Kiosks CTC DI#1886027 HB Section 11.105



FSD worked with the Centers for Medicare and Medicaid Services while developing and improving functionality.

\*During prior years, many system issues caused the Annual Review backlog to rise. With system enhancements and because of some flexibilities around COVID-19, a large number of staff were able to be dedicated to the backlog of Annual Reviews. The reporting numbers only account for the annual reviews when they are completed. Because of this, the timeliness for SFY 2019 and SFY 2020 are much lower than projected. However, with the Annual Reviews now current, FSD can expect to remain at a much higher standard moving forward.

NOTE: Starting in March 2020 to current, annual renewals were not completed during this time period due to the COVID-19 Public Health Emergency.

## 6d. Provide a measure(s) of the program's efficiency.

Cost per document received through Customer Kiosk.

## 7. STRATEGIES TO ACHIEVE THE PERFORMANCE MEASUREMENT TARGETS:

Strategies are in development.

<sup>\*\*</sup>Case reviews were not completed in SFY 2021 due to the COVID-19 Public Health Emergency.

# **DECISION ITEM SUMMARY**

Budget Unit								
Decision Item	FY 2021	FY 2021	FY 2022	FY 2022	FY 2023	FY 2023	GOV AS	GOV AS
Budget Object Summary	ACTUAL	ACTUAL	BUDGET	BUDGET	DEPT REQ	DEPT REQ	AMENDED REC	AMENDED REC
Fund	DOLLAR	FTE	DOLLAR	FTE	DOLLAR	FTE	DOLLAR	FTE
IM FIELD STAFF/OPS								
MHD CTC - 1886029								
PERSONAL SERVICES								
GENERAL REVENUE		0.00	0	0.00	1,021,961	13.75	1,021,961	13.75
DEPT OF SOC SERV FEDERAL & OTH		0.00	0	0.00	3,065,883	41.25	3,065,883	41.25
TOTAL - PS	•	0.00	0	0.00	4,087,844	55.00	4,087,844	55.00
EXPENSE & EQUIPMENT								
GENERAL REVENUE		0.00	0	0.00	4,418,720	0.00	4,418,720	0.00
DEPT OF SOC SERV FEDERAL & OTH		0.00	0	0.00	13,256,160	0.00	13,256,160	0.00
TOTAL - EE		0.00	0	0.00	17,674,880	0.00	17,674,880	0.00
TOTAL		0.00	0	0.00	21,762,724	55.00	21,762,724	55.00
Public Health Emergency (PHE) - 1886053								
EXPENSE & EQUIPMENT								
GENERAL REVENUE		0.00	0	0.00	2,781,669	0.00	2,781,669	0.00
DEPT OF SOC SERV FEDERAL & OTH		0.00	0	0.00	8,345,008	0.00	8,345,008	0.00
TOTAL - EE		0.00	0	0.00	11,126,677	0.00	11,126,677	0.00
TOTAL		0.00	0	0.00	11,126,677	0.00	11,126,677	0.00
HB 432 - SNAP Farmer's Market - 1886025								
EXPENSE & EQUIPMENT								
GENERAL REVENUE		0.00	0	0.00	228,000	0.00	0	0.00
TOTAL - EE		0.00	0	0.00	228,000	0.00	0	0.00
PROGRAM-SPECIFIC								
GENERAL REVENUE		0.00	0	0.00	3,965,000	0.00	0	0.00
TOTAL - PD		0.00	0	0.00	3,965,000	0.00	0	0.00
TOTAL		0.00	0	0.00	4,193,000	0.00	0	0.00
IM Centralized Mail - 1886026								
EXPENSE & EQUIPMENT								
GENERAL REVENUE		0.00	0	0.00	985.568	0.00	985.568	0.00

1/12/22 9:11

im\_disummary

# **DECISION ITEM SUMMARY**

Budget Unit								
Decision Item	FY 2021	FY 2021	FY 2022	FY 2022	FY 2023	FY 2023	GOV AS	GOV AS
Budget Object Summary	ACTUAL	ACTUAL	BUDGET	BUDGET	DEPT REQ	DEPT REQ	AMENDED REC	AMENDED REC
Fund	DOLLAR	FTE	DOLLAR	FTE	DOLLAR	FTE	DOLLAR	FTE
IM FIELD STAFF/OPS								
IM Centralized Mail - 1886026								
EXPENSE & EQUIPMENT								
DEPT OF SOC SERV FEDERAL & OTH	C	0.00	0	0.00	1,098,205	0.00	1,098,205	0.00
TOTAL - EE	C	0.00	0	0.00	2,083,773	0.00	2,083,773	0.00
TOTAL	0	0.00	0	0.00	2,083,773	0.00	2,083,773	0.00
Customer Kiosk - 1886027								
EXPENSE & EQUIPMENT								
GENERAL REVENUE	C	0.00	0	0.00	40,201	0.00	0	0.00
DEPT OF SOC SERV FEDERAL & OTH	C	0.00	0	0.00	44,795	0.00	0	0.00
TOTAL - EE	C	0.00	0	0.00	84,996	0.00	0	0.00
TOTAL	0	0.00	0	0.00	84,996	0.00	0	0.00
Pay Plan - 0000012								
PERSONAL SERVICES								
GENERAL REVENUE	C	0.00	0	0.00	0	0.00	1,792,145	0.00
CHILD CARE AND DEVELOPMENT FED	C	0.00	0	0.00	0	0.00	188,821	0.00
DEPT OF SOC SERV FEDERAL & OTH	C	0.00	0	0.00	0	0.00	2,712,445	0.00
HEALTH INITIATIVES		0.00	0	0.00	0	0.00	59,155	0.00
TOTAL - PS	C	0.00	0	0.00	0	0.00	4,752,566	0.00
TOTAL		0.00	0	0.00	0	0.00	4,752,566	0.00
GRAND TOTAL	\$73,007,302	1,893.53	\$87,932,121	2,048.24	\$126,553,602	2,103.24	\$127,028,172	2,103.24

im\_disummary

# DECISION ITEM DETAIL

Budget Unit	FY 2021	FY 2021	FY 2022	FY 2022	FY 2023	FY 2023	GOV AS	GOV AS
Decision Item	ACTUAL	ACTUAL	BUDGET	BUDGET	DEPT REQ	DEPT REQ	AMENDED REC	AMENDED REC
Budget Object Class	DOLLAR	FTE	DOLLAR	FTE	DOLLAR	FTE	DOLLAR	FTE
IM FIELD STAFF/OPS								
Customer Kiosk - 1886027								
PROFESSIONAL SERVICES	0	0.00	0	0.00	84,996	0.00	0	0.00
TOTAL - EE	0	0.00	0	0.00	84,996	0.00	0	0.00
GRAND TOTAL	\$0	0.00	\$0	0.00	\$84,996	0.00	\$0	0.00
GENERAL REVENUE	\$0	0.00	\$0	0.00	\$40,201	0.00		0.00
FEDERAL FUNDS	\$0	0.00	\$0	0.00	\$44,795	0.00		0.00
OTHER FUNDS	\$0	0.00	\$0	0.00	\$0	0.00		0.00

**Budget Unit:** 

90071C

**Department: Social Services** 

**Division: Family Support** 

DI Name: Supplemental Nutrition Assistance Program DI#1886020 **HB Section** 11.105 & 11.130 (SNAP) ARPA funding 1. AMOUNT OF REQUEST FY 2023 Budget Request FY 2023 Governor's Recommendation GR Other **Federal** Total GR Federal Other Total PS 0 0 n PS 0 EE 0 6.249.049 EE 0 6.249.049 0 6.249.049 0 6.249.049 **PSD** 0 0 0 0 **PSD** O 0 O **TRF TRF** 0 0 0 0 0 0 0 6.249.049 6.249.049 0 6,249,049 6.249.049 Total **Total** FTE FTE 0.00 0.00 0.00 0.00 0.00 0.00 0.00 0.00 Est. Fringe 0 0 0 Est. Fringe 0 0 Note: Fringes budgeted in House Bill 5 except for certain fringes Note: Fringes budgeted in House Bill 5 except for certain fringes budgeted budgeted directly to MoDOT, Highway Patrol, and Conservation. directly to MoDOT, Highway Patrol, and Conservation. Other Funds: Other Funds: Non-Counts: Non-Counts: 2. THIS REQUEST CAN BE CATEGORIZED AS: New Program New Legislation Fund Switch **Program Expansion** Federal Mandate Cost to Continue GR Pick-Up Space Request Equipment Replacement Pay Plan Other:

Department: Social Services Budget Unit: 90071C

**Division: Family Support** 

DI Name: Supplemental Nutrition Assistance Program DI#1886020 HB Section 11.105 & 11.130

3. WHY IS THIS FUNDING NEEDED? PROVIDE AN EXPLANATION FOR ITEMS CHECKED IN #2. INCLUDE THE FEDERAL OR STATE STATUTORY OR

CONSTITUTIONAL AUTHORIZATION FOR THIS PROGRAM.

On March 11, 2021 HR 1319 (American Rescue Plan) was signed into law.

Section 1101(b) of the American Rescue Plan Act (ARPA) of 2021 provides an additional \$1.15 billion of appropriated funds for SNAP administrative expenses to assist State agencies in carrying out legislative provisions and administering SNAP. Missouri's allocation for FFY 2022/2023 is \$6,249,049. DSS will use this allocation to fund the SNAP portion of several projects. The SNAP portion is determined by the IM Random Moment Time Study (RMTS). The FFY 2022 funds are available at a 100 percent reimbursement rate through September 30, 2022. The FFY 2023 funds are available at a 100 percent reimbursement rate through September 30, 2023. There is also a FY2022 Supplemental request for this funding and three FY 2023 NDI requests for the Centralized Mail, Customer Kiosk and Income Maintenance (IM) document artificial intelligence (AI) projects, which if approved, will be funded partially by the available SNAP ARPA funds.

The Family Support Division (FSD) struggles to process postal mail and Resource Center drop-box documents timely to meet federal processing guidelines and causes delays in issuance of benefits which results in poor customer service. FSD seeks to gain efficiency and reliability in processing incoming and outgoing mail for IM by centralizing these processes through a contracted mail processing vendor. Customer kiosks are needed to provide our customers with an easy to use mechanism to provide applications for assistance or information needed to process their application or case action. The kiosks will also document the clients visiting the office to drop information off. Artificial Intelligence (AI) document indexing and software will improve timely and accurate processing of information submitted to the agency and the timeliness of notifications sent out from the agency. The current technology in use requires each document to be manually reviewed and identified prior to being placed into a processing queue. FSD receives and processes an average of 50,000 documents per week. It takes an average of two minutes to manually identify and label each document. Automating the identification process for these documents would equate to a savings of more than 1,500 work hours of effort each week allowing front line staff to be reassigned to more complex duties. FSD will be able to reduce temporary staff need by 75% with the combined approval for funding of these initiatives. This reduction is noted in the FY 2023 NDI Cost to Continue request for Centralized Mail.

The Customer Kiosk project did not receive federal approval from the Food and Nutrition Service (FNS). FSD continues to explore other projects to use this ARPA grant.

Department: Social Services Budget Unit: 90071C

**Division: Family Support** 

DI Name: Supplemental Nutrition Assistance Program DI#1886020 HB Section 11.105 & 11.130

4. DESCRIBE THE DETAILED ASSUMPTIONS USED TO DERIVE THE SPECIFIC REQUESTED AMOUNT. (How did you determine that the requested number of FTE were appropriate? From what source or standard did you derive the requested levels of funding? Were alternatives such as outsourcing or automation considered? If based on new legislation, does request tie to TAFP fiscal note? If not, explain why. Detail which portions of the request are one-times and how those amounts were calculated.)

## **Department Request:**

Missouri's allocation: \$6.249.049

Proposed Uses:

Centralized Mail Contract (\$3,548,045)
Customer Kiosks (\$144,724)
Document Artificial Intelligence (AI) (\$306,323)
Total Identified Uses: (\$3,999,092)

Remaining: \$2,249,957 Use of remaining funds will be determined pending federal guidance and approvals

#### **Governor Recommendation:**

The Governor's Recommendation has been updated to reflect the Customer Kiosk project not receiving Federal approval.

Missouri's allocation: \$6,249,049

Proposed Uses:

Centralized Mail Contract (\$3,548,045)

Document Artificial Intelligence (AI) (\$306,323)

Total Identified Uses: (\$3,854,368)

Remaining: \$2,394,681 Use of remaining funds will be determined pending federal guidance and approvals.

**Department: Social Services** 

**Budget Unit:** 

90071C

Division: Family Support
DI Name: Supplemental Nutrition Assistance Program DI#1886020

**HB Section** 

11.105 & 11.130

. BREAK DOWN THE REQUEST B	BY BUDGET OBJECT	CLASS, JOB	CLASS, AND	FUND SOURCE	E. IDENTIFY ON	E-TIME COSTS	8.		
	Dept Req	Dept Req	Dept Req	Dept Req	Dept Req	Dept Req	Dept Req	Dept Req	Dept Req One-
Budget Object Class/Job Class	GR DOLLARS	GR FTE	FED DOLLARS	FED FTE	OTHER DOLLARS	OTHER FTE	TOTAL DOLLARS	TOTAL FTE	Time DOLL ARS
Professional Service (BOBC 400)  Total EE	0 0		6,249,049 <b>6,249,049</b>	_	0 <b>0</b>		6,249,049 <b>6,249,049</b>		
Grand Total	0	0.0	6,249,049	0.0	0	0.0	6,249,049	0.	0 (

	Gov Rec	Gov Rec	Gov Rec	Gov Rec	Gov Rec	Gov Rec	Gov Rec	Gov Rec	Gov Rec One- Time
	GR	GR	FED	FED	OTHER	OTHER	TOTAL	TOTAL	DOLL
Budget Object Class/Job Class	DOLLARS	FTE	DOLLARS	FTE	DOLLARS	FTE	DOLLARS	FTE	ARS
							0		
							0		
Professional Service (BOBC 400)	0		6,249,049				6,249,049		
Total EE	0		6,249,049	_	0	<del>-</del>	6,249,049		0
Grand Total		0.0	6,249,049	0.0	0	0.0	0 6,249,049	0.	0 0

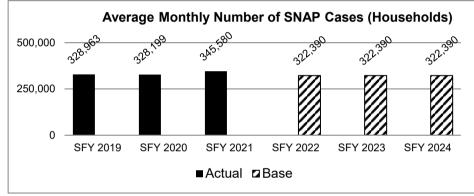
Department: Social Services Budget Unit: 90071C

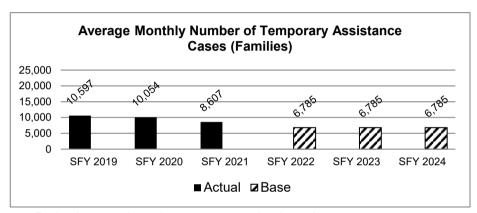
**Division: Family Support** 

DI Name: Supplemental Nutrition Assistance Program DI#1886020 HB Section 11.105 & 11.130

6. PERFORMANCE MEASURES (If new decision item has an associated core, separately identify projected performance with & without additional funding.)

## 6a. Provide an activity measure(s) for the program.






Projections are based on current caseload numbers.

Projections are based on current caseload numbers.

## 6b. Provide a measure of the program's quality.



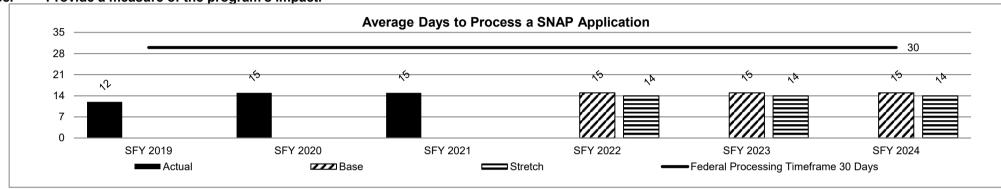
<sup>\*</sup>In FFY 2020 and FFY 2021, there was no data to report as COVID-19 Public Health Emergency guidelines suspended requirements for Quality Control reviews.

Department: Social Services Budget Unit: 90071C

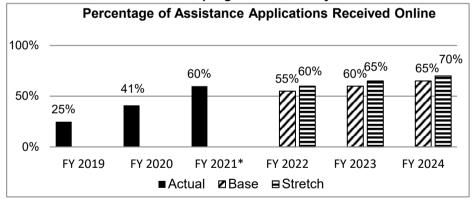
DI Name: Supplemental Nutrition Assistance Program DI#1886020 HB Section 11.105 & 11.130

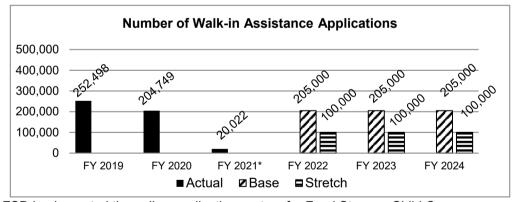
6c. Provide a measure of the program's impact.

**Division: Family Support** 



6d. Provide a measure of the program's efficiency.





FSD implemented the online application system for Food Stamps, Child Care, Temporary Assistance and MO HealthNet (Aged, Blind, Disabled) on a statewide level in April 2017. There is a positive correlation between the increase in the percentage of online applications and a decrease in walk-in applications.

\*In FY 2021, there was an increase of online applications received due to the COVID-19 Public Health Emergency. In-person applications are expected to increase as offices reopen.

FSD implemented the online application system for Food Stamps, Child Care, Temporary Assistance and MO HealthNet (Aged, Blind, Disabled) on a statewide level in April 2017. There is a positive correlation between the increase in the percentage of online applications and a decrease in walk-in applications.

\*In FY 2021, for most of the year offices were open by appointment only due to the COVID-19 Public Health Emergency.

## 7. STRATEGIES TO ACHIEVE THE PERFORMANCE MEASUREMENT TARGETS:

Strategies are in development.

# **DECISION ITEM SUMMARY**

Budget Unit								
Decision Item	FY 2021	FY 2021	FY 2022	FY 2022	FY 2023	FY 2023	GOV AS	GOV AS
Budget Object Summary	ACTUAL	ACTUAL	BUDGET	BUDGET	DEPT REQ	DEPT REQ	AMENDED REC	AMENDED REC
Fund	DOLLAR	FTE	DOLLAR	FTE	DOLLAR	FTE	DOLLAR	FTE
SNAP								
SNAP CTC - ARPA - 1886020								
EXPENSE & EQUIPMENT								
DSS FEDERAL STIM 2021 FUND		0.00	0	0.00	6,249,049	0.00	6,249,049	0.00
TOTAL - EE		0.00	0	0.00	6,249,049	0.00	6,249,049	0.00
TOTAL	-	0.00	0	0.00	6,249,049	0.00	6,249,049	0.00
GRAND TOTAL		\$0 0.00	\$0	0.00	\$6,249,049	0.00	\$6,249,049	0.00

# DECISION ITEM DETAIL

Budget Unit	FY 2021	FY 2021	FY 2022	FY 2022	FY 2023	FY 2023	GOV AS	GOV AS	
Decision Item	ACTUAL	ACTUAL	BUDGET	BUDGET	DEPT REQ	DEPT REQ	AMENDED REC	AMENDED REC	
Budget Object Class	DOLLAR	FTE	DOLLAR	FTE DOLLAR		FTE	DOLLAR	FTE	
SNAP									
SNAP CTC - ARPA - 1886020									
PROFESSIONAL SERVICES	0	0.00	0	0.00	6,249,049	0.00	6,249,049	0.00	
TOTAL - EE	0	0.00	0	0.00	6,249,049	0.00	6,249,049	0.00	
GRAND TOTAL	\$0	0.00	\$0	0.00	\$6,249,049	0.00	\$6,249,049	0.00	
GENERAL REVENUE	\$0	0.00	\$0	0.00	\$0	0.00	\$0	0.00	
FEDERAL FUNDS	\$0	0.00	\$0	0.00	\$6,249,049	0.00	\$6,249,049	0.00	
OTHER FUNDS	\$0	0.00	\$0	0.00	\$0	0.00	\$0	0.00	

#### **CORE DECISION ITEM**

**Department: Social Services** 

Budget Unit: 90075C

**Division: Family Support** 

Core: Family Support Staff Training

**HB Section:** 11.110

## 1. CORE FINANCIAL SUMMARY

•		FY 2023 Budge	et Request			FY 2	n		
	GR	Federal	Other	Total		GR	Federal	Other	Total
PS	0	0	0	0	PS	0	0	0	0
EE	103,209	126,389	0	229,598	EE	103,209	126,389	0	229,598
PSD	0	0	0	0	PSD	0	0	0	0
TRF	0	0	0	0	TRF	0	0	0	0
Total	103,209	126,389	0	229,598	Total	103,209	126,389	0	229,598
FTE	0.00	0.00	0.00	0.00	FTE	0.00	0.00	0.00	0.00

Est. Fringe 0 0 0 0 0 Note: Fringes budgeted in House Bill 5 except for certain fringes budgeted directly to MoDOT, Highway Patrol, and Conservation.

Other Funds: N/A

Other Funds: N/A

## 2. CORE DESCRIPTION

This appropriation provides staff training for all levels of Family Support Division (FSD) staff and provides some training for community stakeholders and partners.

0

## 3. PROGRAM LISTING (list programs included in this core funding)

Family Support Staff Training

#### **CORE DECISION ITEM**

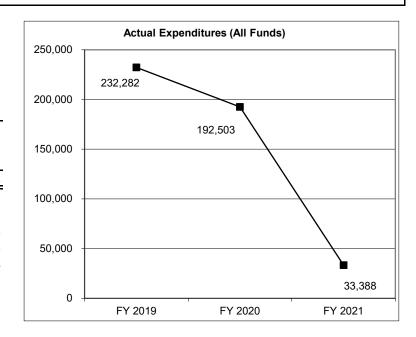
Department: Social Services Budget Unit: 90075C

**Division: Family Support** 

Core: Family Support Staff Training HB Section: 11.110

## 4. FINANCIAL HISTORY

	FY 2019 Actual	FY 2020 Actual	FY 2021 Actual	FY 2022 Current Yr.
Appropriation (All Funds)	242,667	242,667	248,887	229,598
Less Reverted (All Funds)	(3,342)	(3,342)	(3,440)	(3,096)
Less Restricted (All Funds)	0	0	0	0
Budget Authority (All Funds)	239,325	239,325	245,447	226,502
Actual Expenditures (All Funds)	232,282	192,503	33,388	
Unexpended (All Funds)	7,043	46,822	212,059	N/A
Unexpended, by Fund:				
General Revenue	0	24,700	86,137	N/A
Federal	7,043	22,122	125,922	N/A
Other	0	0	0	N/A
	(1)	(2)	(3)	(4)



Reverted includes the statutory three- percent reserve (when applicable).

Restricted includes any Governor's Expenditure Restriction (when applicable).

#### NOTES:

- (1) In FY 2019, there was a federal reserve of \$7,043. There was a core reduction of \$5,000 (\$2,296 GR, \$2,704 FF) for Department training consolidation.
- (2) FY 2020 The GR lapse is attributed to the Department limiting all nonessential expense and equipment purchases due to revenue shortfalls as a result of the COVID-19 pandemic.
- (3) In FY 2021, there was a core reallocation increase of \$6,220 (\$3,280 GR, \$2,940 FF) for mileage reimbursement. Expenditures were reduced due to COVID-19.
- **(4)** FY 2022 There was a core increase of \$3,228 FF for mileage reimbursement. There was a core reduction of \$22,517 (\$11,468 GR; \$11,049 FF) for a decrease of in-state travel due to more virtual trainings.

<sup>\*</sup>Current Year restricted amount is as of January 15, 2022.

## **CORE RECONCILIATION DETAIL**

# DEPARTMENT OF SOCIAL SERVICES FAMILY SUPPORT STAFF TRAINING

## **5. CORE RECONCILIATION DETAIL**

	Budget							
	Class	FTE	GR	Federal	Other		Total	E
TAFP AFTER VETOES								
	EE	0.00	103,209	126,389	(	)	229,598	}
	Total	0.00	103,209	126,389	(	)	229,598	}
DEPARTMENT CORE REQUEST								_
	EE	0.00	103,209	126,389	(	)	229,598	}
	Total	0.00	103,209	126,389	(	)	229,598	- } =
GOVERNOR'S RECOMMENDED	CORE							
	EE	0.00	103,209	126,389	(	)	229,598	<u> </u>
	Total	0.00	103,209	126,389	(	)	229,598	- } -

## **DECISION ITEM SUMMARY**

CORE EXPENSE & EQUIPMENT								
GENERAL REVENUE	25,100	0.00	103,209	0.00	103,209	0.00	103,209	0.00
CHILD CARE AND DEVELOPMENT FED	0	0.00	20,000	0.00	20,000	0.00	20,000	0.00
DEPT OF SOC SERV FEDERAL & OTH	8,288	0.00	106,389	0.00	106,389	0.00	106,389	0.00
TOTAL - EE	33,388	0.00	229,598	0.00	229,598	0.00	229,598	0.00
TOTAL	33,388	0.00	229,598	0.00	229,598	0.00	229,598	0.00
GRAND TOTAL	\$33,388	0.00	\$229,598	0.00	\$229,598	0.00	\$229,598	0.00

im\_disummary

## **DECISION ITEM DETAIL**

Budget Unit	FY 2021	FY 2021	FY 2022	FY 2022	FY 2023	FY 2023	GOV AS	GOV AS	
Decision Item	ACTUAL	ACTUAL	BUDGET	BUDGET	DEPT REQ	DEPT REQ	AMENDED REC	AMENDED REC	
Budget Object Class	DOLLAR	FTE	DOLLAR	FTE	DOLLAR	FTE	DOLLAR	FTE	
FAMILY SUPPORT STAFF TRAINING									
CORE									
TRAVEL, IN-STATE	691	0.00	212,675	0.00	157,494	0.00	157,494	0.00	
SUPPLIES	6,613	0.00	81	0.00	15,000	0.00	15,000	0.00	
PROFESSIONAL DEVELOPMENT	9,848	0.00	321	0.00	20,000	0.00	20,000	0.00	
COMMUNICATION SERV & SUPP	3,201	0.00	537	0.00	6,200	0.00	6,200	0.00	
PROFESSIONAL SERVICES	7,823	0.00	10,136	0.00	10,136	0.00	10,136	0.00	
M&R SERVICES	4,657	0.00	80	0.00	15,000	0.00	15,000	0.00	
OFFICE EQUIPMENT	555	0.00	3,560	0.00	3,560	0.00	3,560	0.00	
BUILDING LEASE PAYMENTS	0	0.00	1,450	0.00	1,450	0.00	1,450	0.00	
<b>EQUIPMENT RENTALS &amp; LEASES</b>	0	0.00	110	0.00	110	0.00	110	0.00	
MISCELLANEOUS EXPENSES	0	0.00	648	0.00	648	0.00	648	0.00	
TOTAL - EE	33,388	0.00	229,598	0.00	229,598	0.00	229,598	0.00	
GRAND TOTAL	\$33,388	0.00	\$229,598	0.00	\$229,598	0.00	\$229,598	0.00	
GENERAL REVENUE	\$25,100	0.00	\$103,209	0.00	\$103,209	0.00	\$103,209	0.00	
FEDERAL FUNDS	\$8,288	0.00	\$126,389	0.00	\$126,389	0.00	\$126,389	0.00	
OTHER FUNDS	\$0	0.00	\$0	0.00	\$0	0.00	\$0	0.00	

#### PROGRAM DESCRIPTION

Department: Social Services HB Section(s): 11.110

**Program Name: Family Support Staff Training** 

Program is found in the following core budget(s): Family Support Staff Training

## 1a. What strategic priority does this program address?

**Develop High Performing Teams** 

## 1b. What does this program do?

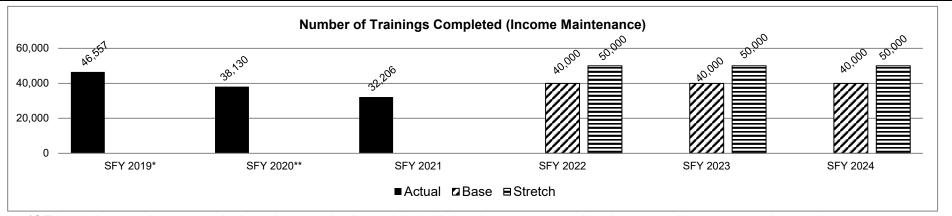
The Department of Social Services, Family Support Division (FSD) Training and Development Unit is responsible for creating and implementing basic orientation and program training for Child Support and Income Maintenance Staff (including the in-house call center).

## The Training Unit:

- Teaches basic remote classroom training curriculum to new team members
- · Provides ongoing training on various system, law, and policy changes that occur throughout the year
- Manages the online Employee Learning Center (the learning management systems for DSS)
- · Conducts and tracks several training modules required by state and federal law

This training allows staff to better serve Missouri citizens.

## 2a. Provide an activity measure(s) for the program.



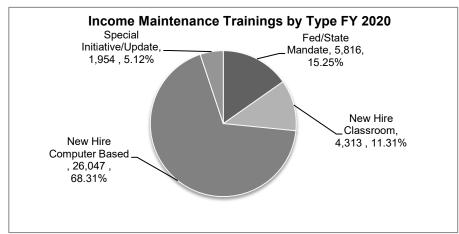
<sup>\*</sup>SFY 2019 increase is an anomaly due to increased online training initiatives in response to policy changes and is not expected to continue.

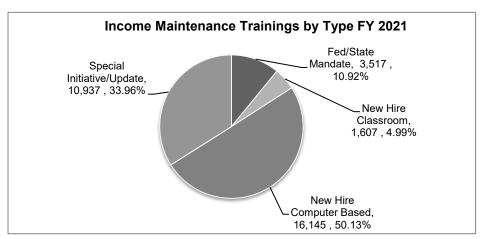
<sup>\*\*</sup>All new hire classroom training converted from in-person to remote training effective March 2020.

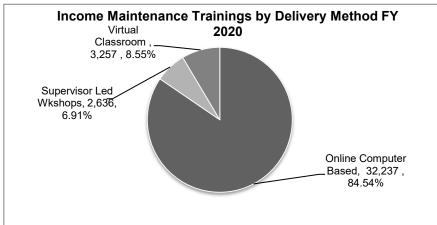
Department: Social Services HB Section(s): 11.110

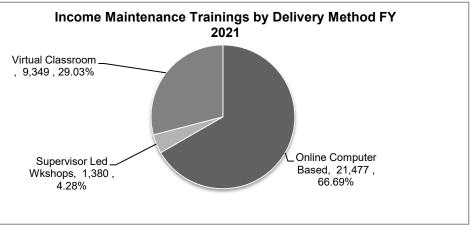
**Program Name: Family Support Staff Training** 

Program is found in the following core budget(s): Family Support Staff Training









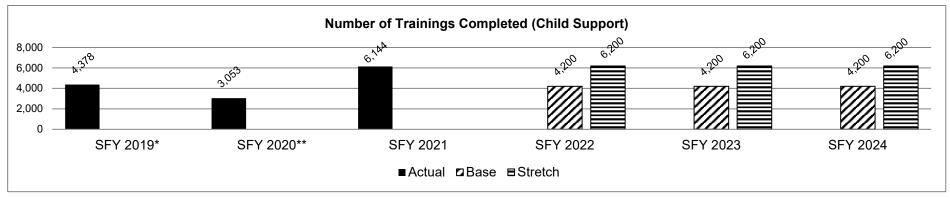
<sup>\*</sup>All classroom training converted from in-person to remote training effective March 2020.

Special initiatives include any training that is outside of new hire training, such as IM cross training efforts, statewide training for policy updates, coaching conferences and child care challenges.

Department: Social Services HB Section(s): 11.110

**Program Name: Family Support Staff Training** 

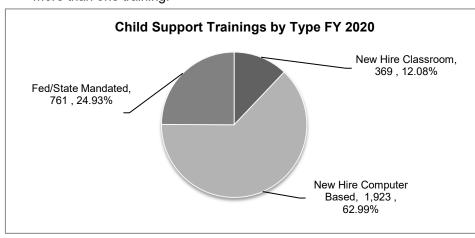
Program is found in the following core budget(s): Family Support Staff Training

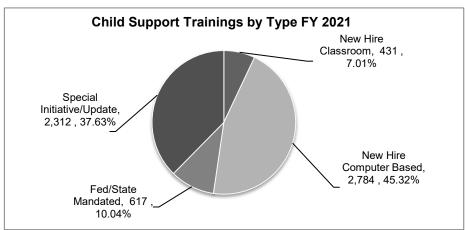


<sup>\*</sup>SFY 2019 increase is an anomaly due to increased online training initiatives in response to policy changes and is not expected to continue.

In SFY 2021, Child Support had an increase in special initiatives and hiring. Special Initiatives include any training outside of new hire training including Domestic Violence, OCSE-157 training and Hearings refresher training statewide.

Number of trainings are the total number of completed training registrations and does not equal total individuals trained, since an individual can complete more than one training.



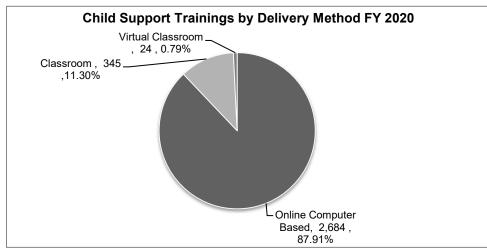


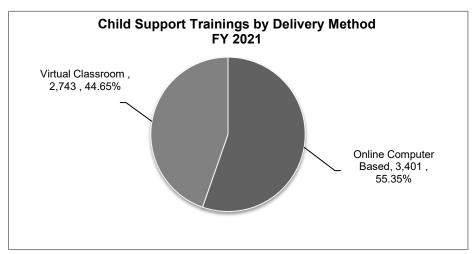
<sup>\*\*</sup>All new hire classroom training converted from in person to remote training effective March 2020.

Department: Social Services HB Section(s): 11.110

**Program Name: Family Support Staff Training** 

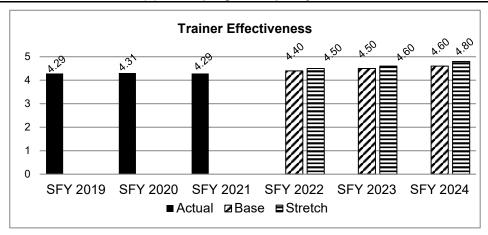
Program is found in the following core budget(s): Family Support Staff Training

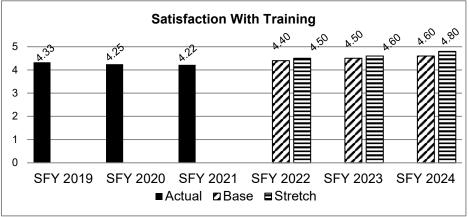




<sup>\*</sup>All classroom training converted from in-person to remote training effective March 2020.

## 2b. Provide a measure(s) of the program's quality.





FSD's evaluation rates with a scale of 1-5, with 5 being the most effective or most satisfied. This is completed by participants at the end of each training session.

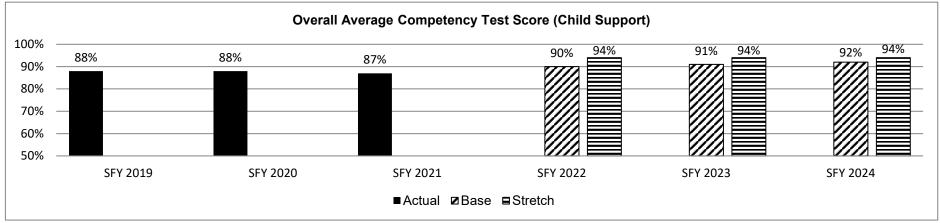
Department: Social Services HB Section(s): 11.110

**Program Name: Family Support Staff Training** 

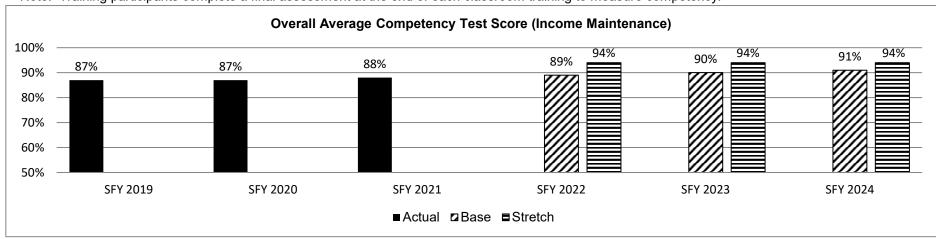
Program is found in the following core budget(s): Family Support Staff Training

## 2c. Provide a measure(s) of the program's impact.

FSD training Unit provides training to community stakeholders and partners as needed or by request. Due to the circumstances related to Adult Expansion Group (AEG), the portal that will track training given to external providers has been delayed. We expect to have training materials developed and available for tracking by July 2023.



Note: Training participants complete a final assessment at the end of each classroom training to measure competency.

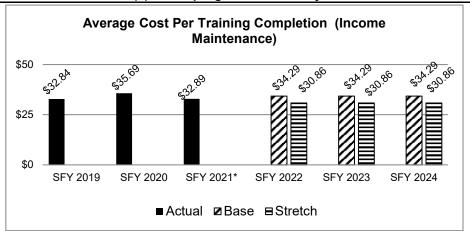


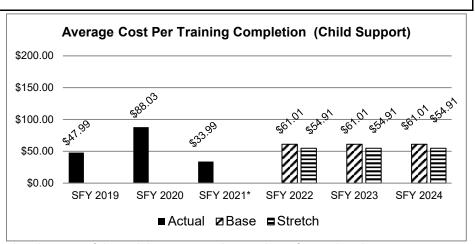
Department: Social Services HB Section(s): 11.110

**Program Name: Family Support Staff Training** 

Program is found in the following core budget(s): Family Support Staff Training

## 2d. Provide a measure(s) of the program's efficiency.





This figure shows the average cost per completed training registration by averaging the cost of the training program by number of completed training registrations. The largest component of training cost is the salary of the trainers.

CS cost per training has historically been higher than IM cost per training because of the higher percentage of CS staff who complete classroom training, in comparison to IM staff. Costs have decreased significantly due to training remotely. The unit was able to invest in online software and other technology.

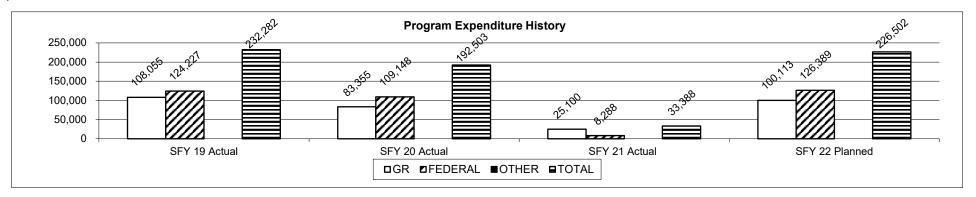
\*SFY 2021 data reflects a decrease that occurred as a result of the COVID-19 pandemic. For CS cost per training an additional decrease is reflected due to a high percentage of CS staff transitioning to training remotely.

Department: Social Services HB Section(s): 11.110

**Program Name: Family Support Staff Training** 

Program is found in the following core budget(s): Family Support Staff Training

# 3. Provide actual expenditures for the prior three fiscal years and planned expenditures for the current fiscal year. (Note: Amounts do not include fringe benefit costs.)



SFY 2022 Planned expenditures are net of reverted.

## 4. What are the sources of the "Other " funds?

N/A

## 5. What is the authorization for this program, i.e., federal or state statute, etc.? (Include the federal program number, if applicable.)

N/A

# 6. Are there federal matching requirements? If yes, please explain.

Family Support Staff Training federal reimbursement is based on the type of expenditure. Some expenditures are reimbursable at the Income Maintenance time study rate of around (55% FF and 45% State Match) or at the level as specified under a specific grant such as Child Support (66% FF and 34% State) or SNAP (Food Stamp) Administration (50% FF and 50% State) for expenditures allowable under the grant. The time study rate is determined by polling a select number of Income Maintenance staff to determine the amount of time spent on particular programs. The time spent on each program and the earnings for these programs are used to determine a federal reimbursement rate. In addition, some expenditures may be used as Maintenance of Effort (MOE) to earn other federal grants.

## 7. Is this a federally mandated program? If yes, please explain.

Training initiatives to support federally mandated programs such as Food Stamps, Temporary Assistance, Child Support, and MO HealthNet are considered federally mandated.

#### **CORE DECISION ITEM**

Department: Social Services Budget Unit: 90015C

**Division: Family Support** 

Core: Electronic Benefits Transfer (EBT) HB Section: 11.115

1. CORE FIN	ANCIAL SUMMAR	2Y								
		FY 2023 Budge	et Request			FY 2023 Governor's Recommendation				
	GR	Federal	Other	Total		GR	Federal	Other	Total	
PS	0	0	0	0	PS	0	0	0	0	
EE	1,696,622	1,499,859	0	3,196,481	EE	1,696,622	1,499,859	0	3,196,481	
PSD	0	0	0	0	PSD	0	0	0	0	
TRF	0	0	0	0	TRF	0	0	0	0	
Total	1,696,622	1,499,859	0	3,196,481	Total	1,696,622	1,499,859	0	3,196,481	
FTE	0.00	0.00	0.00	0.00	FTE	0.00	0.00	0.00	0.00	
Est. Fringe	0	0	0	0	Est. Fringe	0	0	0	0	
Note: Fringes	s budgeted in House	e Bill 5 except for (	certain fringes bud	geted directly	Note: Fringes	budgeted in Hous	e Bill 5 except for	certain fringes b	udgeted	

directly to MoDOT, Highway Patrol, and Conservation.

Other Funds: N/A Other Funds: N/A

## 2. CORE DESCRIPTION

to MoDOT, Highway Patrol, and Conservation.

The Family Support Division (FSD) administers the Electronic Benefits Transfer program to help low income Missourians by providing for the delivery of Supplemental Nutrition Assistance Program (SNAP) and Temporary Assistance cash benefits through the same type of financial systems used by credit or debit cards. This decision item supports the EBT system contracted through FIS/eFunds Corporation.

# 3. PROGRAM LISTING (list programs included in this core funding)

Electronic Benefits Transfer (EBT)

#### **CORE DECISION ITEM**

Department: Social Services Budget Unit: 90015C

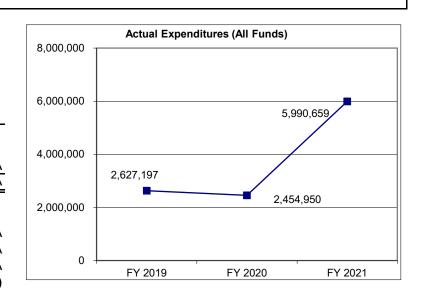
**Division: Family Support** 

Core: Electronic Benefits Transfer (EBT)

HB Section: 11.115

#### 4. FINANCIAL HISTORY

	FY 2019 Actual	FY 2020 Actual	FY 2021 Actual	FY 2022 Current Yr.
Appropriation (All Funds)	3,243,369	3,243,369	7,478,560	6,215,857
Less Reverted (All Funds)	0	0	0	0
Less Restricted (All Funds)*	0	0	0	0
Budget Authority (All Funds)	3,243,369	3,243,369	7,478,560	6,215,857
Actual Expenditures (All Funds)	2,627,197	2,454,950	5,990,659	N/A
Unexpended (All Funds)	616,172	788,419	1,487,901	N/A
Unexpended, by Fund:				
General Revenue	0	788,419	50,633	N/A
Federal	616,172	0	1,437,268	N/A
Other	0	0	0	N/A
	(1)	(2)	(3)	(4)



Reverted includes the statutory three-percent reserve (when applicable).

Restricted includes any Governor's Expenditure Restriction (when applicable).

#### **NOTES:**

- (1) FY 2019 Core reduction of \$100,000 GR.
- (2) FY 2020 There was a GR lapse that can be attributed to the Department limiting all nonessential expense and equipment purchases due to revenue shortfalls as a result of the COVID-19 pandemic.
- (3) FY 2021- There was a NDI for SNAP EBT Stimulus funding of \$901,788. In addition, there was a supplemental of \$3,333,403 for CRSSA funding.
- **(4)**FY 2022 There was a NDI reduction of \$901,788 FF for contract costs associated with pandemic EBT benefits. There also was an increase of \$3,019,376 FF for Pandemic EBT funding and a core reduction of \$46,888 FF.

<sup>\*</sup>Current Year restricted amount is as of January 15, 2022.

## **CORE RECONCILIATION DETAIL**

# DEPARTMENT OF SOCIAL SERVICES ELECTRONIC BENEFIT TRANSFER

## **5. CORE RECONCILIATION DETAIL**

	Budget Class	FTE	GR	Federal	Other	Total	Explanation
TAFP AFTER VETOES							
	EE	0.00	1,696,622	2,749,859	0	4,446,481	
	PD	0.00	0	1,769,376	0	1,769,376	
	Total	0.00	1,696,622	4,519,235	0	6,215,857	- -
DEPARTMENT CORE ADJUSTME	ENTS						
Core Reduction 1027 6857	EE	0.00	0	(1,250,000)	0	(1,250,000)	Core reduction of stimulus fund 2355.
Core Reduction 1027 6857	PD	0.00	0	(1,769,376)	0	(1,769,376)	Core reduction of stimulus fund 2355.
NET DEPARTMENT (	CHANGES	0.00	0	(3,019,376)	0	(3,019,376)	
DEPARTMENT CORE REQUEST							
	EE	0.00	1,696,622	1,499,859	0	3,196,481	
	PD	0.00	0	0	0	0	
	Total	0.00	1,696,622	1,499,859	0	3,196,481	-
GOVERNOR'S RECOMMENDED	CORE						-
-	EE	0.00	1,696,622	1,499,859	0	3,196,481	
	PD	0.00	0	0	0		
	Total	0.00	1,696,622	1,499,859	0	3,196,481	-

# **DECISION ITEM SUMMARY**

Budget Unit								
Decision Item	FY 2021	FY 2021	FY 2022	FY 2022	FY 2023	FY 2023	GOV AS	GOV AS
Budget Object Summary	ACTUAL	ACTUAL	BUDGET	BUDGET	DEPT REQ	DEPT REQ	AMENDED REC	AMENDED REC
Fund	DOLLAR	FTE	DOLLAR	FTE	DOLLAR	FTE	DOLLAR	FTE
ELECTRONIC BENEFIT TRANSFER								
CORE								
EXPENSE & EQUIPMENT								
GENERAL REVENUE	1,645,989	0.00	1,696,622	0.00	1,696,622	0.00	1,696,622	0.00
TEMP ASSIST NEEDY FAM FEDERAL	146,549	0.00	100,000	0.00	100,000	0.00	100,000	0.00
DEPT OF SOC SERV FEDERAL & OTH	864,718	0.00	1,399,859	0.00	1,399,859	0.00	1,399,859	0.00
DSS FEDERAL STIMULUS	3,333,403	0.00	1,250,000	0.00	0	0.00	0	0.00
TOTAL - EE	5,990,659	0.00	4,446,481	0.00	3,196,481	0.00	3,196,481	0.00
PROGRAM-SPECIFIC								
DSS FEDERAL STIMULUS	0	0.00	1,769,376	0.00	0	0.00	0	0.00
TOTAL - PD	0	0.00	1,769,376	0.00	0	0.00	0	0.00
TOTAL	5,990,659	0.00	6,215,857	0.00	3,196,481	0.00	3,196,481	0.00
Pandemic EBT Authority CTC - 1886004								
PROGRAM-SPECIFIC								
DSS FEDERAL STIMULUS	0	0.00	0	0.00	0	0.00	3,513,136	0.00
TOTAL - PD	0	0.00	0	0.00	0	0.00	3,513,136	0.00
TOTAL	0	0.00	0	0.00	0	0.00	3,513,136	0.00
GRAND TOTAL	\$5,990,659	0.00	\$6,215,857	0.00	\$3,196,481	0.00	\$6,709,617	0.00

im\_disummary

# **DECISION ITEM DETAIL**

Budget Unit	FY 2021	FY 2021	FY 2022	FY 2022	FY 2023	FY 2023	GOV AS	GOV AS
Decision Item	ACTUAL	ACTUAL	BUDGET	BUDGET	DEPT REQ	DEPT REQ	AMENDED REC	AMENDED REC
Budget Object Class	DOLLAR	FTE	DOLLAR	FTE	DOLLAR	FTE	DOLLAR	FTE
ELECTRONIC BENEFIT TRANSFER								
CORE								
PROFESSIONAL SERVICES	5,990,659	0.00	4,446,481	0.00	3,196,481	0.00	3,196,481	0.00
TOTAL - EE	5,990,659	0.00	4,446,481	0.00	3,196,481	0.00	3,196,481	0.00
PROGRAM DISTRIBUTIONS	0	0.00	1,769,376	0.00	0	0.00	0	0.00
TOTAL - PD	0	0.00	1,769,376	0.00	0	0.00	0	0.00
GRAND TOTAL	\$5,990,659	0.00	\$6,215,857	0.00	\$3,196,481	0.00	\$3,196,481	0.00
GENERAL REVENUE	\$1,645,989	0.00	\$1,696,622	0.00	\$1,696,622	0.00	\$1,696,622	0.00
FEDERAL FUNDS	\$4,344,670	0.00	\$4,519,235	0.00	\$1,499,859	0.00	\$1,499,859	0.00
OTHER FUNDS	\$0	0.00	\$0	0.00	\$0	0.00	\$0	0.00

Page 78 of 359

Department: Social Services HB Section(s): 11.115

Program Name: Electronic Benefits Transfer (EBT)

Program is found in the following core budget(s): Electronic Benefits Transfer (EBT)

#### 1a. What strategic priority does this program address?

Move individuals to economic independence

## 1b. What does this program do?

The Department of Social Services, Family Support Division is administering the Electronic Benefits Transfer (EBT) program to help low income Missourians by providing for the delivery of cash assistance and SNAP benefits through an EBT card.

The Family Support Division currently contracts with FIS/eFunds Corporation to provide a statewide delivery system for Supplemental Nutrition Assistance Program (SNAP) and Temporary Assistance (TA) cash benefits. The EBT system allows recipients to use the same type of system used by other consumers completing transactions with debit and credit cards. This is a federal requirement for SNAP recipients. The Department of Social Services began contracting with FIS/eFunds Corporation in June 2011. The initial five-year contract ended in June 2016, however there was an option for an additional five one-year renewals. The final contract expiration date was to be June 2021, however, the contract is extended through December of 2022, as DSS has a new Request for Proposal (RFP) out for bid, which is expected to be finalized in the winter of 2022. This system also provides reports that are used to identify potential retailer and recipient fraud.

Monthly cost per case	<u>Current</u>
SNAP only cases	\$0.61
Temporary Assistance only cases	\$0.57
Cases receiving both SNAP and Temporary Assistance	\$1.17

As required by SB 251 (2013), the Department of Social Services, Family Support Division blocks Temporary Assistance transactions at inappropriate locations, such as liquor stores, casinos, gambling/gaming establishments and establishments which provide adult-oriented entertainment, using FIS/eFunds Corporations' Fraud Navigator. Fraud Navigator also analyzes SNAP and Temporary Assistance transactions for possible unallowable activity and provides alerts to the Division of Legal Services, Welfare Investigations Unit.

Missouri implemented additional fraud prevention methods. Missouri has added a level of security to EBT cards to protect consumers from the cloning of EBT benefit cards with the activation of Card Authentication Value (CAV). Customers are discouraged from using common pin numbers, such as 1111, 1234, 4444 for EBT transactions. Additionally, the Agriculture Improvement Act of 2018 states that Missouri must expunge unused SNAP Benefits from EBT online accounts after 9 months or upon verification that all members of the household are deceased. The expunging of unused benefits was implemented November 14, 2021 and the implementation of expunging benefits for deceased households will be in place by April 2022.

As a response to the COVID-19 pandemic, Missouri received approval from Food and Nutrition Service (FNS) to allow online purchasing with EBT cards. Currently Missouri has several large and small retailers such as Amazon, Walmart, Hays Supermarket and Sliced Bread Market approved to accept online EBT purchases and other retailers will be added upon Food and Nutrition Service (FNS) approval.

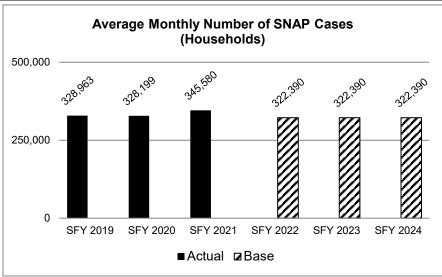
In FY 2021 and FY 2022, federal stimulus appropriation and/or authority was granted to administer Pandemic EBT (P-EBT).

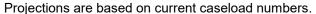
Department: Social Services HB Section(s): 11.115

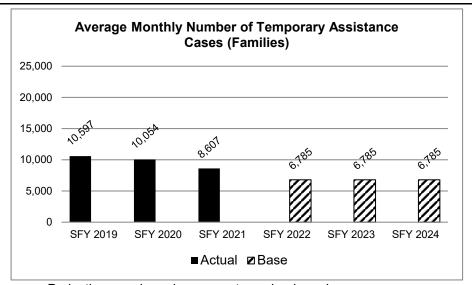
Program Name: Electronic Benefits Transfer (EBT)

Program is found in the following core budget(s): Electronic Benefits Transfer (EBT)

## 2a. Provide an activity measure(s) for the program.







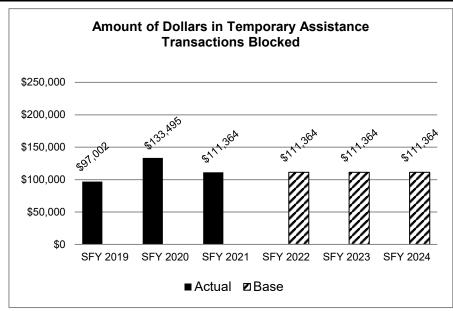
Projections are based on current caseload numbers.

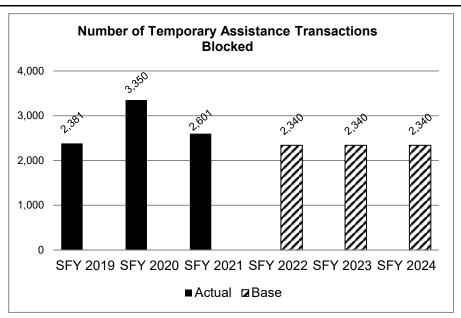
Department: Social Services HB Section(s): 11.115

Program Name: Electronic Benefits Transfer (EBT)

Program is found in the following core budget(s): Electronic Benefits Transfer (EBT)

## 2b. Provide a measure(s) of the program's quality.





As required by SB 251 (2013), the Department of Social Services, Family Support Division blocks Temporary Assistance transactions at inappropriate locations, such as liquor stores, casinos, gambling/gaming establishments and establishments, which provide adult-oriented entertainment, using FIS/eFunds Corporation's Fraud Navigator. The initial push to block inappropriate locations has leveled off and projections were made based on the new transactions and dollars that are expected to be blocked over the next three years.

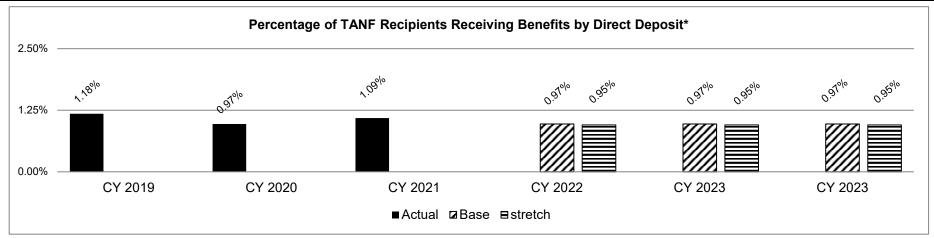
NOTE: The number of transactions blocked is determined by how many participants attempt to use their card at blocked locations. Participants may not be aware the location is blocked and often make multiple attempts at locations. The FSD receives additions to the list of blocked locations on a quarterly basis.

Department: Social Services HB Section(s): 11.115

**Program Name: Electronic Benefits Transfer (EBT)** 

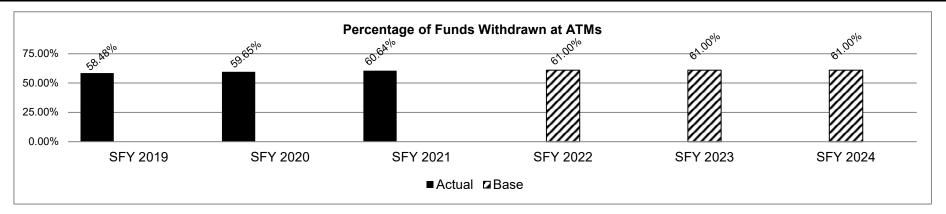
Program is found in the following core budget(s): Electronic Benefits Transfer (EBT)

#### 2c. Provide a measure(s) of the program's impact.



<sup>\*</sup>Some people elect to not use the EBT card, and have TANF benefits directly deposited. The use of the EBT card is more efficient, and allows for ATM blocking, so the Department is working to decrease the percentage of Direct Deposits.

# 2d. Provide a measure(s) of the program's efficiency.



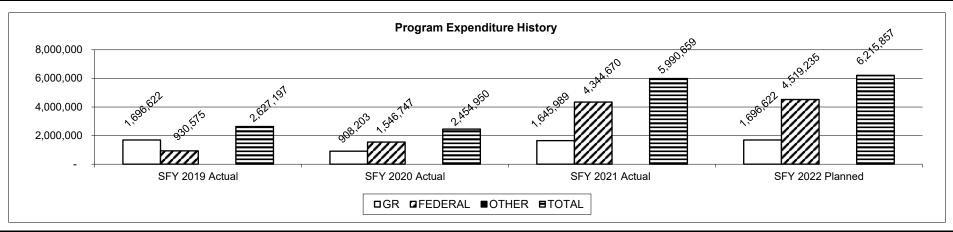
Funds withdrawn at ATMs are an efficient source of funding for recipients, compared with other ways to access cash benefits.

Department: Social Services HB Section(s): 11.115

Program Name: Electronic Benefits Transfer (EBT)

Program is found in the following core budget(s): Electronic Benefits Transfer (EBT)

# 3. Provide actual expenditures for the prior three fiscal years and planned expenditures for the current fiscal year. (Note: Amounts do not include fringe benefit costs.)



#### 4. What are the sources of the "Other " funds?

N/A

## 5. What is the authorization for this program, i.e., federal or state statute, etc.? (Include the federal program number, if applicable.)

State Statute: Section 208.182, RSMo. Federal law: Personal Responsibility and Work Opportunity Reconciliation Act (PRWORA) of 1996; PL 104-193; Code of Federal Regulations (CFR) Title 7, Subtitle B, Chapter II, Subchapter C, Part 274 Issuance and Use of Program Benefits.

## 6. Are there federal matching requirements? If yes, please explain.

EBT federal fund (FF) reimbursement is based on the type of expenditure. A portion of the EBT contract is claimed to SNAP Admin (50% FF and 50% State Match) and a portion of the EBT contract is claimed to TANF (100% FF).

## 7. Is this a federally mandated program? If yes, please explain.

Yes. PL 104-193, PRWORA of 1996. Distributing SNAP benefits through this method is a federal requirement.

Department: Social Services					Budget Unit:	90015C				
Division: Fami	ly Support									
DI Name: Pand	emic EBT A	uthority CTC	DI	# 1886004	HB Section	11.115				
1. AMOUNT OF REQUEST										
	FY 2023 Budget Request					FY 2023	Governor's F	Recommend	lation	
	GR F	Federal	Other	Total	_	GR	Federal	Other	Total	
PS	0	0	0	0	PS	0	0	0	0	
EE	0	0	0	0	EE	0	3,513,136	0	3,513,136	
PSD	0	0	0	0	PSD	0	0	0	0	
TRF	0	0	0	0	TRF	0	0	0	0	
Total	0	0	0	0	Total	0	3,513,136	0	3,513,136	
<del></del>					•					
FTE	0.00	0.00	0.00	0.00	FTE	0.00	0.00	0.00	0.00	
Est. Fringe	0	0	0	0	Est. Fringe	0	0	0	0	
Note: Fringes b	oudgeted in H	ouse Bill 5 exc	ept for certain fring	ges	Note: Fringes b	inges budgeted in House Bill 5 except for certain fringes				
budgeted direct	ly to MoDOT,	Highway Patro	ol, and Conservati	on.	budgeted directi	budgeted directly to MoDOT, Highway Patrol, and Conservation.				
Other Funds:					Other Funds:					
Non-Counts:										
					Non-Counts:					
2. THIS REQUE			D AS:				_			
	w Legislation				New Program			Fund Switch		
	deral Mandat	е			Program Expansion			Cost to Conti		
	R Pick-Up				Space Request		E	Equipment R	eplacement	
Pa	y Plan				Other:					

Department: Social Services		Budget Unit:	90015C
Division: Family Support			
DI Name: Pandemic EBT Authority CTC	DI# 1886004	HB Section	11.115
	_		

3. WHY IS THIS FUNDING NEEDED? PROVIDE AN EXPLANATION FOR ITEMS CHECKED IN #2. INCLUDE THE FEDERAL OR STATE STATUTORY OR CONSTITUTIONAL AUTHORIZATION FOR THIS PROGRAM.

Federal stimulus funding was awarded to administer the Pandemic EBT (P-EBT) program in the 2020-2021 school year. The Continuing Appropriations Act, 2021 and Other Extensions Act (P.L. 116-159) extended the P-EBT program through the end of September 2022. The administrative grant funds are available for all allowable administrative costs incurred by the agencies within each State that operate the SNAP and the Child Nutrition Programs. Thus, as a condition of the grant award, each SNAP State agency will be required to enter into a formal funding agreement with the State Agency within their State that operates the Child Nutrition Program. This program will be administered by the Department of Elementary and Secondary Education (DESE) in the 2021-2022 school year.

4. DESCRIBE THE DETAILED ASSUMPTIONS USED TO DERIVE THE SPECIFIC REQUESTED AMOUNT. (How did you determine that the requested number of FTE were appropriate? From what source or standard did you derive the requested levels of funding? Were alternatives such as outsourcing or automation considered? If based on new legislation, does request tie to TAFP fiscal note? If not, explain why. Detail which portions of the request are one-times and how those amounts were calculated.)

Missouri's allocation is currently \$3,513,136.

Department: Social Services

Division: Family Support

DI Name: Pandemic EBT Authority CTC

DI# 1886004

Budget Unit: 90015C

HB Section 11.115

# 5. BREAK DOWN THE REQUEST BY BUDGET OBJECT CLASS, JOB CLASS, AND FUND SOURCE. IDENTIFY ONE-TIME COSTS.

Budget Object Class/Job Class	Gov Rec GR DOLLARS	Gov Rec GR FTE	Gov Rec FED DOLLARS	Gov Rec FED FTE	Gov Rec OTHER DOLLARS	Gov Rec OTHER FTE	Gov Rec TOTAL DOLLARS	Gov Rec TOTAL FTE	Gov Rec One-Time DOLLARS
Program Distributions (BOBC 800) <b>Total EE</b>	0		3,513,136 <b>3,513,136</b>		0		3,513,136 3,513,136		0
Grand Total	0	0.0	3,513,136	0.0	0	0.0	3,513,136	0.0	0

Department: Social Services		Budget Unit:	90015C			
Division: Family Support		_				
DI Name: Pandemic EBT Authority CTC	DI# 1886004	HB Section	11.115			
	_		<u>-</u>			
6 PERFORMANCE MEASURES (If new decision	item has an associated co	ore senarately identify	projected performance	e with & without add	itional funding )	

# 6a. Provide an activity measure(s) for the program.

This program will be administered by the Department of Elementary and Secondary Education (DESE) in the 2021-2022 school year. DESE will be completing the State Plan outlining the parameters for the program, which can be used in determining performance measures when finalized and approved.

#### 6b. Provide a measure(s) of the program's quality.

This program will be administered by the Department of Elementary and Secondary Education (DESE) in the 2021-2022 school year. DESE will be completing the State Plan outlining the parameters for the program, which can be used in determining performance measures when finalized and approved.

## 6c. Provide a measure(s) of the program's impact.

This program will be administered by the Department of Elementary and Secondary Education (DESE) in the 2021-2022 school year. DESE will be completing the State Plan outlining the parameters for the program, which can be used in determining performance measures when finalized and approved.

## 6d. Provide a measure(s) of the program's efficiency.

This program will be administered by the Department of Elementary and Secondary Education (DESE) in the 2021-2022 school year. DESE will be completing the State Plan outlining the parameters for the program, which can be used in determining performance measures when finalized and approved.

#### 7. STRATEGIES TO ACHIEVE THE PERFORMANCE MEASUREMENT TARGETS:

Strategies are in development.

# **DECISION ITEM SUMMARY**

Budget Unit								
Decision Item	FY 2021	FY 2021	FY 2022	FY 2022	FY 2023	FY 2023	GOV AS	GOV AS
Budget Object Summary	ACTUAL	ACTUAL	BUDGET	BUDGET	DEPT REQ	DEPT REQ	AMENDED REC	AMENDED REC
Fund	DOLLAR	FTE	DOLLAR	FTE	DOLLAR	FTE	DOLLAR	FTE
ELECTRONIC BENEFIT TRANSFER								
CORE								
EXPENSE & EQUIPMENT								
GENERAL REVENUE	1,645,989	0.00	1,696,622	0.00	1,696,622	0.00	1,696,622	0.00
TEMP ASSIST NEEDY FAM FEDERAL	146,549	0.00	100,000	0.00	100,000	0.00	100,000	0.00
DEPT OF SOC SERV FEDERAL & OTH	864,718	0.00	1,399,859	0.00	1,399,859	0.00	1,399,859	0.00
DSS FEDERAL STIMULUS	3,333,403	0.00	1,250,000	0.00	0	0.00	0	0.00
TOTAL - EE	5,990,659	0.00	4,446,481	0.00	3,196,481	0.00	3,196,481	0.00
PROGRAM-SPECIFIC								
DSS FEDERAL STIMULUS	0	0.00	1,769,376	0.00	0	0.00	0	0.00
TOTAL - PD	0	0.00	1,769,376	0.00	0	0.00	0	0.00
TOTAL	5,990,659	0.00	6,215,857	0.00	3,196,481	0.00	3,196,481	0.00
Pandemic EBT Authority CTC - 1886004								
PROGRAM-SPECIFIC								
DSS FEDERAL STIMULUS	0	0.00	0	0.00	0	0.00	3,513,136	0.00
TOTAL - PD	0	0.00	0	0.00	0	0.00	3,513,136	0.00
TOTAL	0	0.00	0	0.00	0	0.00	3,513,136	0.00
GRAND TOTAL	\$5,990,659	0.00	\$6,215,857	0.00	\$3,196,481	0.00	\$6,709,617	0.00

im\_disummary

# **DECISION ITEM DETAIL**

Budget Unit	FY 2021	FY 2021	FY 2022	FY 2022	FY 2023	FY 2023	GOV AS	GOV AS
Decision Item	ACTUAL	ACTUAL	BUDGET	BUDGET	DEPT REQ	DEPT REQ	AMENDED REC	AMENDED REC
Budget Object Class	DOLLAR	FTE	DOLLAR	FTE	DOLLAR	FTE	DOLLAR	FTE
ELECTRONIC BENEFIT TRANSFER								
Pandemic EBT Authority CTC - 1886004								
PROGRAM DISTRIBUTIONS	0	0.00	0	0.00	0	0.00	3,513,136	0.00
TOTAL - PD	0	0.00	0	0.00	0	0.00	3,513,136	0.00
GRAND TOTAL	\$0	0.00	\$0	0.00	\$0	0.00	\$3,513,136	0.00
GENERAL REVENUE	\$0	0.00	\$0	0.00	\$0	0.00	\$0	0.00
FEDERAL FUNDS	\$0	0.00	\$0	0.00	\$0	0.00	\$3,513,136	0.00
OTHER FUNDS	\$0	0.00	\$0	0.00	\$0	0.00	\$0	0.00

#### **CORE DECISION ITEM**

**Department: Social Services** 

**Budget Unit:** 90026C

**Division: Family Support Core: Polk County Trust** 

**HB Section:** 

11.120

## 1. CORE FINANCIAL SUMMARY

		FY 2023 Bud	lget Request			FY	2023 Governor	's Recommend	dation
	GR	Federal	Other	Total		GR	Federal	Other	Total
PS	0	0	0	0	PS	0	0	0	0
EE	0	0	0	0	EE	0	0	0	0
PSD	0	0	10,000	10,000	PSD	0	0	10,000	10,000
TRF	0	0	0	0	TRF	0	0	0	0
Total	0	0	10,000	10,000	Total	0	0	10,000	10,000
FTE	0.00	0.00	0.00	0.00	FTE	0.00	0.00	0.00	0.00
Est. Fringe	0	0	0	0	Est. Fringe	0	0	0	0
Note: Fringe	s budgeted in Hou	se Bill 5 except fo	or certain fringes b	oudgeted directly	Note: Fringes k	budgeted in Hou	se Bill 5 except fo	or certain fringe	s budgeted

to MoDOT, Highway Patrol, and Conservation.

directly to MoDOT, Highway Patrol, and Conservation.

Other Funds: Family Services Donations Fund (0167) - \$10,000

Other Funds:

Family Services Donations Fund (0167) - \$10,000

## 2. CORE DESCRIPTION

The Polk County and Bolivar Charitable Trust was established by David Delarue on September 2, 1986. The programs and eligibility are determined by a local board of community individuals. The Trust is utilized for the benefit of the people of Polk County as determined by the donor of the Trust, David Delarue.

## 3. PROGRAM LISTING (list programs included in this core funding)

Polk County Trust

#### **CORE DECISION ITEM**

Department: Social Services
Division: Family Support

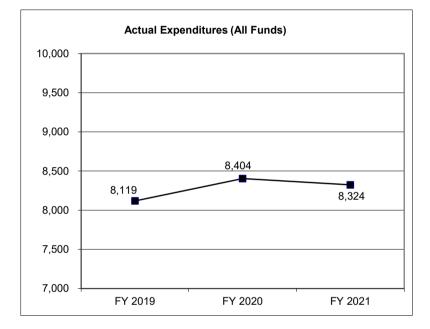
Budget Unit: 90026C

Core: Polk County Trust

HB Section: 11.120

# 4. FINANCIAL HISTORY

	FY 2019 Actual	FY 2020 Actual	FY 2021 Actual	FY 2022 Current Year
Appropriation (All Funds)	10,000	10,000	10,000	10,000
Less Reverted (All Funds)	0	0	0	0
Less Restricted (All Funds)	0	0	0	0
Budget Authority (All Funds)	10,000	10,000	10,000	10,000
Actual Expenditures (All Funds)	8,119	8,404	8,324	N/A
Unexpended (All Funds)	1,881	1,596	1,676	N/A
Unexpended, by Fund: General Revenue Federal	0	0	0	N/A N/A
Other	1,881	1,596	1,676	N/A



Reverted includes the statutory three- percent reserve (when applicable).

Restricted includes any Governor's Expenditure Restriction (when applicable).

#### **NOTES:**

<sup>\*</sup>Current year restricted amount is as of January 15, 2022.

## **CORE RECONCILIATION DETAIL**

# DEPARTMENT OF SOCIAL SERVICES POLK COUNTY TRUST

# 5. CORE RECONCILIATION DETAIL

	Budget							
	Class	FTE	GR	Federal		Other	Total	Ex
TAFP AFTER VETOES								
	PD	0.00	(	)	0	10,000	10,000	)
	Total	0.00	(	)	0	10,000	10,000	_ <u></u>
DEPARTMENT CORE REQUEST								_
	PD	0.00	(	)	0	10,000	10,000	)
	Total	0.00		)	0	10,000	10,000	
GOVERNOR'S RECOMMENDED	CORE							
	PD	0.00	(	)	0	10,000	10,000	)
	Total	0.00		)	0	10,000	10,000	

# **DECISION ITEM SUMMARY**

Budget Unit								
Decision Item	FY 2021	FY 2021	FY 2022	FY 2022	FY 2023	FY 2023	GOV AS	GOV AS
Budget Object Summary	ACTUAL	ACTUAL	BUDGET	BUDGET	DEPT REQ	DEPT REQ	AMENDED REC	AMENDED REC
Fund	DOLLAR	FTE	DOLLAR	FTE	DOLLAR	FTE	DOLLAR	FTE
POLK COUNTY TRUST								
CORE								
PROGRAM-SPECIFIC								
FAMILY SERVICES DONATIONS	8,324	0.00	10,000	0.00	10,000	0.00	10,000	0.00
TOTAL - PD	8,324	0.00	10,000	0.00	10,000	0.00	10,000	0.00
TOTAL	8,324	0.00	10,000	0.00	10,000	0.00	10,000	0.00
GRAND TOTAL	\$8,324	0.00	\$10,000	0.00	\$10,000	0.00	\$10,000	0.00

# DECISION ITEM DETAIL

Budget Unit	FY 2021	FY 2021	FY 2022	FY 2022	FY 2023	FY 2023	GOV AS	GOV AS
Decision Item	ACTUAL	ACTUAL	BUDGET	BUDGET	DEPT REQ	DEPT REQ	AMENDED REC	AMENDED REC
Budget Object Class	DOLLAR	FTE	DOLLAR	FTE	DOLLAR	FTE	DOLLAR	FTE
POLK COUNTY TRUST								
CORE								
PROGRAM DISTRIBUTIONS	8,324	0.00	10,000	0.00	10,000	0.00	10,000	0.00
TOTAL - PD	8,324	0.00	10,000	0.00	10,000	0.00	10,000	0.00
GRAND TOTAL	\$8,324	0.00	\$10,000	0.00	\$10,000	0.00	\$10,000	0.00
GENERAL REVENUE	\$0	0.00	\$0	0.00	\$0	0.00	\$0	0.00
FEDERAL FUNDS	\$0	0.00	\$0	0.00	\$0	0.00	\$0	0.00
OTHER FUNDS	\$8,324	0.00	\$10,000	0.00	\$10,000	0.00	\$10,000	0.00

Department: Social Services HB Section(s): 11.120

**Program Name: Polk County Trust** 

Program is found in the following core budget(s): Polk County Trust

#### 1a. What strategic priority does this program address?

Effective, accountable partnerships for Missourians

#### 1b. What does this program do?

The Department of Social Services, Family Support Division distributes the Polk County and Bolivar Charitable Trust funds. These funds help the people of Polk County by providing support for community projects with an emphasis on services to improve the lives of individuals in the county and to benefit the community as a whole.

The Polk County and Bolivar Charitable Trust was established by David Delarue on September 2, 1986. Programs and eligibility are determined by a local community board.

Funds are authorized by the board for the following purposes:

- Improve the quality of life for the Citizens of Polk County as determined by the board.
- Provide for community education projects.
- Meet the various needs of homeless, dependent or neglected children.
- Provide for emergency needs of families and children immediately, as such needs are identified.
- The board has the option, as stipulated in the Trust, to allow funds to accumulate for future use for the Citizens of Polk County.

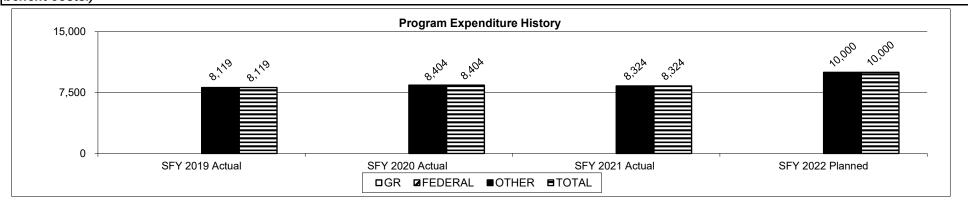
Performance measures are not included as this is a pass-through program. (Sections 2a-2d omitted)

Department: Social Services HB Section(s): 11.120

**Program Name: Polk County Trust** 

Program is found in the following core budget(s): Polk County Trust

# 3. Provide actual expenditures for the prior three fiscal years and planned expenditures for the current fiscal year. (Note: Amounts do not include fringe benefit costs.)



## 4. What are the sources of the "Other" funds?

Family Services Donations Fund (0167).

5. What is the authorization for this program, i.e., federal or state statute, etc.? (Include the federal program number, if applicable.)

N/A

6. Are there federal matching requirements? If yes, please explain.

N/A

7. Is this a federally mandated program? If yes, please explain.

No.

#### **CORE DECISION ITEM**

Department: Social Services Budget Unit: 90028C

**Division: Family Support** 

Core: Family Assistance Management Information System (FAMIS) HB Section: 11.125

1. CORE FIN	ANCIAL SUMMAR	Y							
		FY 2023 Budge	et Request			FY 20	023 Governor's I	Recommendatio	n
	GR	Federal	Other	Total		GR	Federal	Other	Total
PS	0	0	0	0	PS	0	0	0	0
EE	517,908	1,157,454	0	1,675,362	EE	517,908	1,157,454	0	1,675,362
PSD	0	0	0	0	PSD	0	0	0	0
TRF	0	0	0	0	TRF	0	0	0	0
Total	517,908	1,157,454	0	1,675,362	Total	517,908	1,157,454	0	1,675,362
FTE	0.00	0.00	0.00	0.00	FTE	0.00	0.00	0.00	0.00
Est. Fringe	0	0	0	0	Est. Fringe	0	0	0	0
Note: Fringes	s budgeted in House	e Bill 5 except for o	certain fringes bud	dgeted directly	Note: Fringes	budgeted in Hous	se Bill 5 except fo	r certain fringes b	oudgeted
to MoDOT, Hi	ighway Patrol, and (	Conservation.			directly to MoD	OT, Highway Pat	rol, and Conserva	ation.	

Other Funds: N/A

Other Funds: N/A

## 2. CORE DESCRIPTION

The Family Assistance Management Information System (FAMIS) is a legacy system for Child Care, Supplemental Nutrition Assistance Program (SNAP), Temporary Assistance, MO HealthNet (Aged, Blind, and Disabled) and related programs. It allows customers to provide their personal information once, rather than multiple times when applying for more than one program. FAMIS generates notices to customers, tracks required verification, and tracks Medical Review Team (MRT) review due dates. The system takes automatic actions based on information entered by staff. FAMIS issues benefits to customers and payments to vendors.

## 3. PROGRAM LISTING (list programs included in this core funding)

**FAMIS** 

#### **CORE DECISION ITEM**

Department: Social Services

Budget Unit: 90028C

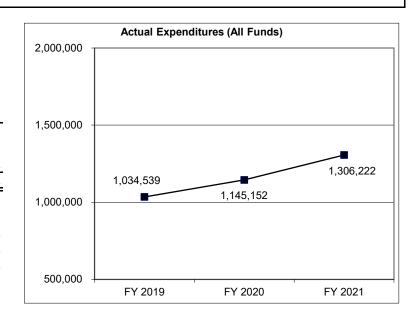
Division: Family Support

HB Section: 11.125

Core: Family Assistance Management Information System (FAMIS)

#### 4. FINANCIAL HISTORY

	FY 2019	FY 2020	FY 2021	FY 2022
	Actual	Actual	Actual	Current Yr.
Appropriation (All Funds) Less Reverted (All Funds) Less Restricted (All Funds)	1,797,824 (17,264) 0	1,797,824 (17,264) 0	1,804,790 (17,263) 0	1,689,294 (15,537)
Budget Authority (All Funds)	1,780,560	1,780,560	1,787,527	1,673,757
Actual Expenditures (All Funds) Unexpended (All F0	1,034,539	1,145,152	1,306,222	N/A
	746,021	635,408	481,305	N/A
Unexpended, by Fund:	0	147,637	266,071	N/A
General Revenue	746,021	487,771	215,234	N/A
Federal	0	0	0	N/A
Other	<b>(1)</b>	<b>(2)</b>	(3)	<b>(4)</b>



Reverted includes the statutory three- percent reserve (when applicable).

Restricted includes any Governor's Expenditure Restriction (when applicable).

#### NOTES:

- (1) FY 2019 There was a reserve of \$138,339 on empty federal authority.
- (2) FY 2020 -There was a GR lapse that can be attributed to the Department limiting all nonessential expense and equipment purchases due to revenue shortfalls as a result of the COVID-19 pandemic.
- (3) FY 2021 -There was a \$6,966 supplemental funded to cover departmental costs related to the COVID-19 pandemic for increased SNAP benefits.
- (4) FY 2022- Additional appropriation and/or authority of \$13,932 FF was funded to cover departmental costs related to the COVID-19 pandemic for increased SNAP benefits. There was a core reduction of \$122,462 (\$57,545 GR, 64,917 FF).

<sup>\*</sup>Current Year restricted amount is as of January 15, 2022.

## **CORE RECONCILIATION DETAIL**

# DEPARTMENT OF SOCIAL SERVICES FAMIS

# 5. CORE RECONCILIATION DETAIL

	Budget						
	Class	FTE	GR	Federal	Other	Total	Explanation
TAFP AFTER VETOES							
	EE	0.00	517,908	1,171,386	0	1,689,294	Į.
	Total	0.00	517,908	1,171,386	0	1,689,294	-  -  -
DEPARTMENT CORE ADJUSTME	ENTS						
Core Reduction 1081 7568	EE	0.00	0	(13,932)	0	(13,932)	Reduction of stimulus fund 2355.
NET DEPARTMENT	CHANGES	0.00	0	(13,932)	0	(13,932)	)
DEPARTMENT CORE REQUEST							
	EE	0.00	517,908	1,157,454	0	1,675,362	2
	Total	0.00	517,908	1,157,454	0	1,675,362	
GOVERNOR'S RECOMMENDED	CORE						
	EE	0.00	517,908	1,157,454	0	1,675,362	2
	Total	0.00	517,908	1,157,454	0	1,675,362	- 2 -

Budget Unit								
Decision Item	FY 2021	FY 2021	FY 2022	FY 2022	FY 2023	FY 2023	GOV AS	GOV AS
Budget Object Summary	ACTUAL	ACTUAL	BUDGET	BUDGET	DEPT REQ	DEPT REQ	AMENDED REC	AMENDED REC
Fund	DOLLAR	FTE	DOLLAR	FTE	DOLLAR	FTE	DOLLAR	FTE
FAMIS								
CORE								
EXPENSE & EQUIPMENT								
GENERAL REVENUE	292,119	0.00	517,908	0.00	517,908	0.00	517,908	0.00
CHILD CARE AND DEVELOPMENT FED	0	0.00	25,000	0.00	25,000	0.00	25,000	0.00
TEMP ASSIST NEEDY FAM FEDERAL	1,014,103	0.00	1,084,032	0.00	1,084,032	0.00	1,084,032	0.00
DEPT OF SOC SERV FEDERAL & OTH	0	0.00	48,422	0.00	48,422	0.00	48,422	0.00
DSS FEDERAL STIMULUS	0	0.00	13,932	0.00	0	0.00	0	0.00
TOTAL - EE	1,306,222	0.00	1,689,294	0.00	1,675,362	0.00	1,675,362	0.00
TOTAL	1,306,222	0.00	1,689,294	0.00	1,675,362	0.00	1,675,362	0.00
Public Health Emergency (PHE) - 1886053								
EXPENSE & EQUIPMENT								
GENERAL REVENUE	0	0.00	0	0.00	7,421	0.00	7,421	0.00
DEPT OF SOC SERV FEDERAL & OTH	0	0.00	0	0.00	12,369	0.00	12,369	0.00
TOTAL - EE	0	0.00	0	0.00	19,790	0.00	19,790	0.00
TOTAL	0	0.00	0	0.00	19,790	0.00	19,790	0.00
GRAND TOTAL	\$1,306,222	0.00	\$1,689,294	0.00	\$1,695,152	0.00	\$1,695,152	0.00

Budget Unit	FY 2021	FY 2021	FY 2022	FY 2022	FY 2023	FY 2023	GOV AS	GOV AS
Decision Item	ACTUAL	ACTUAL	BUDGET	BUDGET	DEPT REQ	DEPT REQ	AMENDED REC	AMENDED REC
Budget Object Class	DOLLAR	FTE	DOLLAR	FTE	DOLLAR	FTE	DOLLAR	FTE
FAMIS								
CORE								
TRAVEL, IN-STATE	0	0.00	1,619	0.00	1,619	0.00	1,619	0.00
SUPPLIES	0	0.00	533	0.00	533	0.00	533	0.00
PROFESSIONAL SERVICES	880,577	0.00	1,687,142	0.00	1,673,210	0.00	1,673,210	0.00
M&R SERVICES	425,645	0.00	0	0.00	0	0.00	0	0.00
TOTAL - EE	1,306,222	0.00	1,689,294	0.00	1,675,362	0.00	1,675,362	0.00
GRAND TOTAL	\$1,306,222	0.00	\$1,689,294	0.00	\$1,675,362	0.00	\$1,675,362	0.00
GENERAL REVENUE	\$292,119	0.00	\$517,908	0.00	\$517,908	0.00	\$517,908	0.00
FEDERAL FUNDS	\$1,014,103	0.00	\$1,171,386	0.00	\$1,157,454	0.00	\$1,157,454	0.00
OTHER FUNDS	\$0	0.00	\$0	0.00	\$0	0.00	\$0	0.00

Department: Social Services HB Section(s): 11.125

Program Name: Family Assistance Management Information System (FAMIS)

Program is found in the following core budget(s): Family Assistance Management Information System (FAMIS)

#### 1a. What strategic priority does this program address?

Move families to economic independence

#### 1b. What does this program do?

The Family Assistance Management Information System (FAMIS) is a legacy eligibility determination system for Child Care, Supplemental Nutrition Assistance Program (SNAP or Food Stamps), Temporary Assistance, MO HealthNet (Aged, Blind, and Disabled) and related programs. FAMIS helps FSD team members process applications and deliver benefits to customers in an accurate and timely manner. FAMIS issues benefits to customers and payments to vendors.

As the programs managed in the system are constantly changing due to both state and federal requirements, FAMIS will require continued funding to make necessary changes. This appropriation also supports modifications to increase system efficiency, prevent fraud and abuse, comply with and prevent audit findings, and provide enhanced client services. To support these changes, the FAMIS team gathers business requirements, completes design, development, and testing for all system changes.

The Missouri Eligibility Determination and Enrollment System (MEDES) will eventually replace FAMIS. Beginning January 1, 2014, the Family Medicaid (MAGI) program was converted into MEDES. The MEDES project encompasses the design, development, and implementation of a federally certified system for the MO HealthNet, SNAP, Temporary Assistance, and Child Care Assistance programs. SNAP will be added next, followed by Temporary Assistance; Child Care; and MO HealthNet (Aged, Blind and Disabled) programs. FAMIS must remain fully functional for the remaining programs until conversion is complete. The FAMIS unit also operates a help desk, which took 6,069 calls in FY 2021.

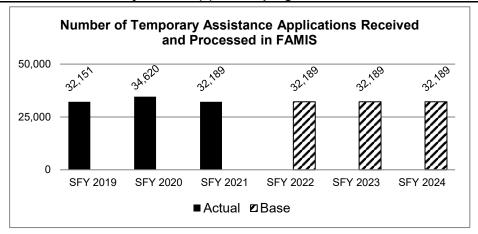
In FY 2021 and FY 2022, federal stimulus appropriation and/or authority was granted to administer increased SNAP benefits.

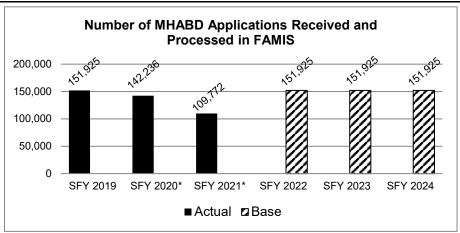
Department: Social Services HB Section(s): 11.125

Program Name: Family Assistance Management Information System (FAMIS)

Program is found in the following core budget(s): Family Assistance Management Information System (FAMIS)

### 2a. Provide an activity measure(s) for the program.



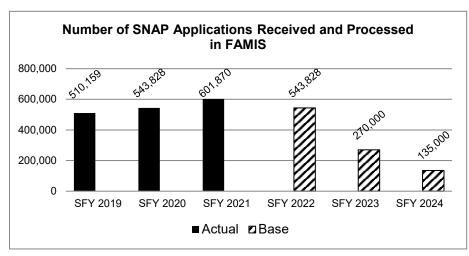


\*In SFY 2020 and 2021 COVID-19 Public Health Emergency guidelines resulted in fewer closings of MO HealthNet cases. The decrease in reapplications impacted the total number of MO HealthNet applications received. Projection figures are based upon a return to pre-COVID-19 processing standards.

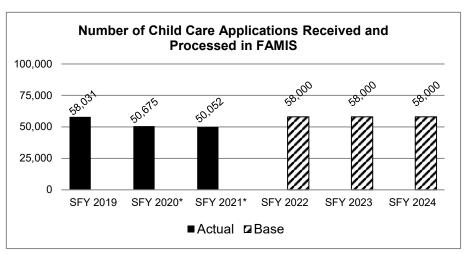
Department: Social Services HB Section(s): 11.125

Program Name: Family Assistance Management Information System (FAMIS)

Program is found in the following core budget(s): Family Assistance Management Information System (FAMIS)



SNAP applications processed in FAMIS are expected to decrease when the implementation of SNAP into the Missouri Eligibility Determination and Enrollment System (MEDES) is complete. SNAP applications increased in SFY 2021 due to the increase in need during the COVID-19 Public Health Emergency. Projected figures for SFY 2022 are anticipated to decrease but not to pre-COVID-19 numbers due to the high unemployment rate that continues into SFY 2022.




\*The decrease reported in SFY 2020 and 2021 can be attributed to COVID-19 measures. Some child care benefits were extended or granted automatically as part of the COVID-19 response.

Department: Social Services HB Section(s): 11.125

Program Name: Family Assistance Management Information System (FAMIS)

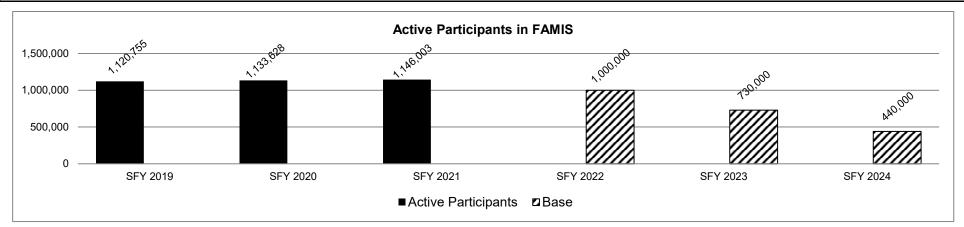
Program is found in the following core budget(s): Family Assistance Management Information System (FAMIS)

## 2b. Provide a measure(s) of the program's quality.



\*In FFY 2020 and FFY 2021, there was no data to report as COVID-19 Public Health Emergency guidelines suspended requirements for Quality Control reviews.

## 2c. Provide a measure(s) of the program's impact.



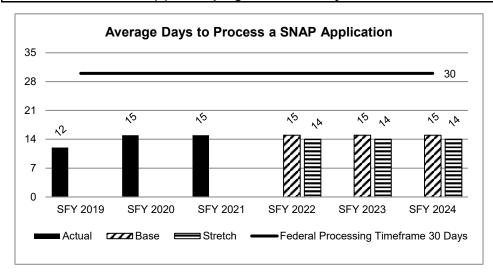
Future active participants are expected to decrease with the implementation of more programs in MEDES.

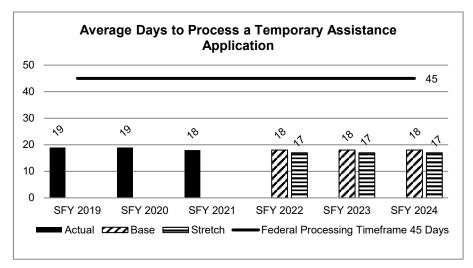
Department: Social Services HB Section(s): 11.125

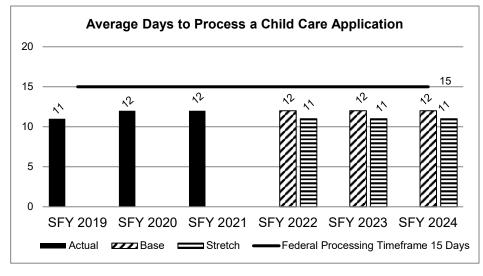
**Program Name: Family Assistance Management Information System (FAMIS)** 

Program is found in the following core budget(s): Family Assistance Management Information System (FAMIS)

### 2d. Provide a measure(s) of the program's efficiency.







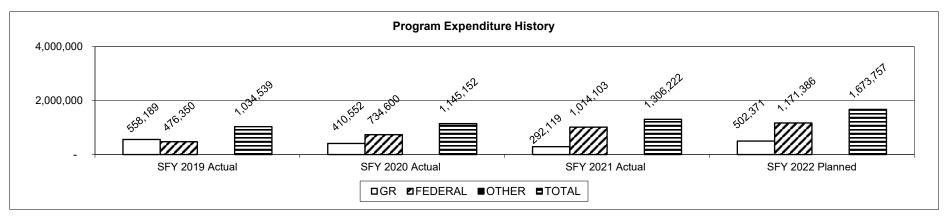
Note: FSD continues to maintain the FAMIS System until MEDES is fully implemented. Improvement projected in Average Days to Process are expected with the implementation of third- party eligibility verification services.

Department: Social Services HB Section(s): 11.125

Program Name: Family Assistance Management Information System (FAMIS)

Program is found in the following core budget(s): Family Assistance Management Information System (FAMIS)

3. Provide actual expenditures for the prior three fiscal years and planned expenditures for the current fiscal year. (Note: Amounts do not include fringe benefit costs.)



SFY 2022 Planned expenditures are net of reverted.

#### 4. What are the sources of the "Other " funds?

N/A.

## 5. What is the authorization for this program, i.e., federal or state statute, etc.? (Include the federal program number, if applicable.)

Federal law: Title IV-A of the Social Security Act, Federal regulations: 45 CFR Part 95, 7 CFR Part 272 and 277.

## 6. Are there federal matching requirements? If yes, please explain.

Yes. FAMIS has an approved cost allocation plan outlining financial participation of the state and federal partners.

## 7. Is this a federally mandated program? If yes, please explain.

Resources used to support federal mandated programs, such as SNAP and MO HealthNet, are considered federally mandated.

#### **CORE DECISION ITEM**

Department: Social Services Budget Unit: 90030C, 90031C, 90037C, 90036C, 90033C, 90034C, 90035C

**Division: Family Support** 

Core: Missouri Eligibility and Enrollment System (MEDES) HB Section: 11.130

#### 1. CORE FINANCIAL SUMMARY

		FY 2023 Budg	et Request			FY 2	023 Governor's I	Recommendation	on
	GR	Federal	Other	Total		GR	Federal	Other	Total
PS	0	0	0	0	PS	0	0	0	0
EE	6,692,271	57,271,900	1,000,000	64,964,171	EE	6,692,271	57,271,900	1,000,000	64,964,171
PSD	0	400,000	0	400,000	PSD	0	400,000	0	400,000
TRF	0	0	0	0	TRF	0	0	0	0
Total	6,692,271	57,671,900	1,000,000	65,364,171	Total	6,692,271	57,671,900	1,000,000	65,364,171
FTE	0.00	0.00	0.00	0.00	FTE	0.00	0.00	0.00	0.00

Est. Fringe	0	0	0	0
Note: Fringes	s budgeted in Hoเ	ise Bill 5 except t	for certain fringes	budgeted
directly to Mo	DOT, Highway Pa	atrol, and Conser	vation.	

**Est. Fringe** 0 0 0 0 0 0 Note: Fringes budgeted in House Bill 5 except for certain fringes budgeted directly to MoDOT, Highway Patrol, and Conservation.

Other Funds: Health Initiatives Fund (0275) - \$1,000,000

Other Funds: Health Initiatives Fund (0275) - \$1,000,000

#### 2. CORE DESCRIPTION

The Missouri Eligibility Determination and Enrollment System (MEDES) project encompasses the design, development, and implementation of a federally certified system for the MO HealthNet, Supplemental Nutrition Assistance Program (SNAP), Temporary Assistance, and Child Care Assistance programs. DSS has also implemented an Enterprise Content Management (ECM) system for integrating document imaging of case records with the MEDES system. The MEDES and ECM will allow the Family Support Division to streamline workflows and business processes to improve program performance and efficiencies.

## 3. PROGRAM LISTING (list programs included in this core funding)

**MEDES** 

#### **CORE DECISION ITEM**

Department: Social Services Budget Unit: 90030C, 90031C, 90037C, 90036C,

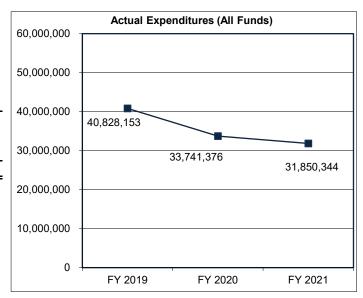
Division: Family Support 90033C, 90034C, 90035C

Core: Missouri Eligibility and Enrollment System (MEDES)

HB Section: 11.130

#### 4. FINANCIAL HISTORY

	FY 2019	FY 2020	FY 2021	FY 2022
	Actual	Actual	Actual	Current Yr.
Appropriation (All Funds) Less Reverted (All Funds) Less Restricted (All Funds)	72,026,617 (118,499) 0	72,026,617 (257,010)	68,530,035 (230,768)	65,364,171 (230,768) N/A
Budget Authority (All Funds)	71,908,118	71,769,607	68,299,267	65,133,403
Actual Expenditures (All Funds) Unexpended (All Funds)	40,828,153	33,741,376	31,850,344	N/A
	31,079,965	38,028,231	36,448,923	N/A
Unexpended, by Fund:	138,510	1,052,023	2,607,476	N/A
General Revenue	30,941,455	36,976,208	33,841,447	N/A
Federal	0	0	N/A	N/A
Other	<b>(1)</b>	(2)	<b>(3)</b>	<b>(4)</b>



Reverted includes the statutory three-percent reserve (when applicable).

Restricted includes any Governor's Expenditure Restriction (when applicable).

#### **NOTES:**

- (1) FY 2019 There was a transfer of \$138,510 in GR to the Legal Expense fund.
- (2) FY 2020 There was a GR lapse that can be attributed to the Department limiting all nonessential expense and equipment purchases due to revenue shortfalls as a result of the COVID-19 pandemic.
- (3) FY 2021 There was a core reallocation increase of \$3,418 (\$285 GR, \$3,133 FF) for mileage reimbursement. There was a transfer of \$3,500,000 (\$875,000 GR, \$2,625,000 FF) to HB Section 11.115 for Third Party Eligibility Services.
- (4) FY 2022 There was an increase of \$200,000 FF in MEDES Child Care and an increase of \$200,000 FF in MEDES TANF. There was a core reduction of \$3,565,864 FF for MEDES MAGI.

<sup>\*</sup>Current Year restricted amount is as of January 15, 2022.

# DEPARTMENT OF SOCIAL SERVICES MEDES MAGI

	Budget Class	FTE	GR	Federal	Other	Total	Explanation
TAFP AFTER VETOES							
	EE	0.00	2,537,271	22,896,865	1,000,000	26,434,136	
	Total	0.00	2,537,271	22,896,865	1,000,000	26,434,136	
DEPARTMENT CORE ADJUSTME	ENTS						
Core Reallocation 638 6478	EE	0.00	0	2,613,263	0	2,613,263	Reallocation to cover projected MEDES MAGI costs for FY23. The projected overage is due to software licenses and hardware needed to continue operations coming in at a higher cost than anticipated.
NET DEPARTMENT (	CHANGES	0.00	0	2,613,263	0	2,613,263	
DEPARTMENT CORE REQUEST							
	EE	0.00	2,537,271	25,510,128	1,000,000	29,047,399	
	PD	0.00	0	0	0	0	_
	Total	0.00	2,537,271	25,510,128	1,000,000	29,047,399	:
GOVERNOR'S RECOMMENDED	CORE						
	EE	0.00	2,537,271	25,510,128	1,000,000	29,047,399	
	PD	0.00	0	0	0	0	
	Total	0.00	2,537,271	25,510,128	1,000,000	29,047,399	•

# DEPARTMENT OF SOCIAL SERVICES MEDES SNAP

	Budget Class	FTE	GR	Federal	Other	Total	Explanation
TA ED A ETED VETOES		• • •	<u> </u>	1 Cuciui	Other	Total	Explanation
TAFP AFTER VETOES	EE	0.00	2,688,120	29,341,915	(	32,030,03	5
	Total	0.00	2,688,120	29,341,915		32,030,03	<del>_</del>
	TOTAL	0.00	2,000,120	29,341,915		32,030,03	<b>3</b> =
DEPARTMENT CORE ADJUSTME	_						
Core Reallocation 1129 6482	EE	0.00	0	(2,613,263)	(	(2,613,26	B) Reallocation to cover projected MEDES MAGI costs for FY23. The projected overage is due to software licenses and hardware needed to continue operations coming in at a higher cost than anticipated.
NET DEPARTMENT C	HANGES	0.00	0	(2,613,263)	(	(2,613,26	
DEPARTMENT CORE REQUEST							
	EE	0.00	2,688,120	26,728,652	(	29,416,77	2
	Total	0.00	2,688,120	26,728,652		29,416,77	2
GOVERNOR'S RECOMMENDED (	CORE						_
CO. L. MONO NEGOLIMENDED	EE	0.00	2,688,120	26,728,652	(	29,416,77	2
	Total	0.00	2,688,120	26,728,652		29,416,77	_

# DEPARTMENT OF SOCIAL SERVICES MEDES TANF

	Budget								
	Class	FTE	GR		Federal	Other		Total	E
TAFP AFTER VETOES									
	PD	0.00		0	200,000		0	200,000	)
	Total	0.00		0	200,000		0	200,000	- ) =
DEPARTMENT CORE REQUEST									
	EE	0.00		0	0		0	C	)
	PD	0.00		0	200,000		0	200,000	)
	Total	0.00		0	200,000		0	200,000	- ) =
GOVERNOR'S RECOMMENDED	CORE								
	EE	0.00		0	0		0	C	)
	PD	0.00		0	200,000		0	200,000	)
	Total	0.00		0	200,000		0	200,000	)

# DEPARTMENT OF SOCIAL SERVICES MEDES CHILD CARE

	Budget								
	Class	FTE	GR		Federal	Other		Total	E
TAFP AFTER VETOES									
	PD	0.00		0	200,000		0	200,000	)
	Total	0.00		0	200,000		0	200,000	- ) =
DEPARTMENT CORE REQUEST									
	EE	0.00		0	0		0	C	)
	PD	0.00		0	200,000		0	200,000	)
	Total	0.00		0	200,000		0	200,000	- ) =
GOVERNOR'S RECOMMENDED	CORE								
	EE	0.00		0	0		0	C	)
	PD	0.00		0	200,000		0	200,000	)
	Total	0.00		0	200,000		0	200,000	)

# DEPARTMENT OF SOCIAL SERVICES MEDES IV&V

	Budget Class	FTE	GR	Federal	Other		Total	E
TAED AFTER VETOES	01033	116	GK	i euciai	Other		iotai	_
TAFP AFTER VETOES		0.00	252.002	070 507		^	4 202 500	
	EE	0.00	352,983	970,537		0	1,323,520	-
	Total	0.00	352,983	970,537		0	1,323,520	-
DEPARTMENT CORE REQUEST								
	EE	0.00	352,983	970,537		0	1,323,520	
	Total	0.00	352,983	970,537		0	1,323,520	
GOVERNOR'S RECOMMENDED	CORE							
	EE	0.00	352,983	970,537		0	1,323,520	
	Total	0.00	352,983	970,537		0	1,323,520	

# DEPARTMENT OF SOCIAL SERVICES MEDES ECM

	Budget Class	FTE	GR	Federal	Other		Total	
		FIE	GR	reueral	Other		iotai	E
TAFP AFTER VETOES								
	EE	0.00	400,000	2,100,000		0	2,500,000	1
	Total	0.00	400,000	2,100,000	·	0	2,500,000	
DEPARTMENT CORE REQUEST								
	EE	0.00	400,000	2,100,000		0	2,500,000	
	Total	0.00	400,000	2,100,000		0	2,500,000	-
GOVERNOR'S RECOMMENDED	CORE							
	EE	0.00	400,000	2,100,000		0	2,500,000	_
	Total	0.00	400,000	2,100,000		0	2,500,000	

# DEPARTMENT OF SOCIAL SERVICES MEDES PMO

	Budget							
	Class	FTE	GR	Federal	Other		Total	Е
TAFP AFTER VETOES								
	EE	0.00	713,897	1,962,583		0	2,676,480	1
	Total	0.00	713,897	1,962,583		0	2,676,480	·
DEPARTMENT CORE REQUEST								
	EE	0.00	713,897	1,962,583		0	2,676,480	1
	Total	0.00	713,897	1,962,583		0	2,676,480	-   =
GOVERNOR'S RECOMMENDED	CORE							
	EE	0.00	713,897	1,962,583		0	2,676,480	_
	Total	0.00	713,897	1,962,583		0	2,676,480	

Budget Unit							SIGIOIT II EI	
Decision Item	FY 2021	FY 2021	FY 2022	FY 2022	FY 2023	FY 2023	GOV AS	GOV AS
Budget Object Summary	ACTUAL	ACTUAL	BUDGET	BUDGET	DEPT REQ	DEPT REQ	AMENDED REC	AMENDED REC
Fund	DOLLAR	FTE	DOLLAR	FTE	DOLLAR	FTE	DOLLAR	FTE
MEDES MAGI								
CORE								
EXPENSE & EQUIPMENT								
GENERAL REVENUE	2,281,979	0.00	2,537,271	0.00	2,537,271	0.00	2,537,271	0.00
TEMP ASSIST NEEDY FAM FEDERAL	1,135,744	0.00	1,300,000	0.00	1,300,000	0.00	1,300,000	0.00
DEPT OF SOC SERV FEDERAL & OTH	19,804,562	0.00	21,596,865	0.00	24,210,128	0.00	24,210,128	0.00
HEALTH INITIATIVES	970,000	0.00	1,000,000	0.00	1,000,000	0.00	1,000,000	0.00
TOTAL - EE	24,192,285	0.00	26,434,136	0.00	29,047,399	0.00	29,047,399	0.00
PROGRAM-SPECIFIC								
GENERAL REVENUE	179,174	0.00	0	0.00	0	0.00	0	0.00
DEPT OF SOC SERV FEDERAL & OTH	1,612,565	0.00	0	0.00	0	0.00	0	0.00
TOTAL - PD	1,791,739	0.00	0	0.00	0	0.00	0	0.00
TOTAL	25,984,024	0.00	26,434,136	0.00	29,047,399	0.00	29,047,399	0.00
MHD CTC - 1886029								
EXPENSE & EQUIPMENT								
GENERAL REVENUE	0	0.00	0	0.00	0	0.00	500,000	0.00
DEPT OF SOC SERV FEDERAL & OTH	0	0.00	0	0.00	0	0.00	4,500,000	
TOTAL - EE	0	0.00	0	0.00	0	0.00	5,000,000	0.00
TOTAL	0	0.00	0	0.00	0	0.00	5,000,000	0.00
Public Health Emergency (PHE) - 1886053								
EXPENSE & EQUIPMENT								
GENERAL REVENUE	0	0.00	0	0.00	47,869	0.00	47,869	0.00
DEPT OF SOC SERV FEDERAL & OTH	0	0.00	0	0.00	143,606	0.00	143,606	
TOTAL - EE	0	0.00	0	0.00	191,475	0.00	191,475	·
TOTAL	0	0.00	0	0.00	191,475	0.00	191,475	0.00
GRAND TOTAL	\$25,984,024	0.00	\$26,434,136	0.00	\$29,238,874	0.00	\$34,238,874	0.00

im\_disummary

Budget Unit									
Decision Item	FY 2021	FY	2021	FY 2022	FY 2022	FY 2023	FY 2023	GOV AS	GOV AS
Budget Object Summary	ACTUAL	AC.	TUAL	BUDGET	BUDGET	DEPT REQ	DEPT REQ	AMENDED REC	<b>AMENDED REC</b>
Fund	DOLLAR	F	TE	DOLLAR	FTE	DOLLAR	FTE	DOLLAR	FTE
MEDES SNAP									
CORE									
EXPENSE & EQUIPMENT									
GENERAL REVENUE		0	0.00	2,688,120	0.00	2,688,120	0.00	2,688,120	0.00
TEMP ASSIST NEEDY FAM FEDERAL		0	0.00	9,134,136	0.00	9,134,136	0.00	9,134,136	0.00
DEPT OF SOC SERV FEDERAL & OTH		0	0.00	20,207,779	0.00	17,594,516	0.00	17,594,516	0.00
TOTAL - EE		0	0.00	32,030,035	0.00	29,416,772	0.00	29,416,772	0.00
TOTAL		0	0.00	32,030,035	0.00	29,416,772	0.00	29,416,772	0.00
GRAND TOTAL		\$0	0.00	\$32,030,035	0.00	\$29,416,772	0.00	\$29,416,772	0.00

Budget Unit								
Decision Item	FY 2021	FY 2021	FY 2022	FY 2022	FY 2023	FY 2023	GOV AS	GOV AS
Budget Object Summary	ACTUAL	ACTUAL	BUDGET	BUDGET	DEPT REQ	DEPT REQ	AMENDED REC	AMENDED REC
Fund	DOLLAR	FTE	DOLLAR	FTE	DOLLAR	FTE	DOLLAR	FTE
MEDES TANF								
CORE								
PROGRAM-SPECIFIC								
TEMP ASSIST NEEDY FAM FEDERAL		0.00	200,000	0.00	200,000	0.00	200,000	0.00
TOTAL - PD	•	0.00	200,000	0.00	200,000	0.00	200,000	0.00
TOTAL		0.00	200,000	0.00	200,000	0.00	200,000	0.00
GRAND TOTAL		\$0 0.00	\$200,000	0.00	\$200,000	0.00	\$200,000	0.00

Budget Unit									
Decision Item	FY 2021	FY 2	021	FY 2022	FY 2022	FY 2023	FY 2023	GOV AS	GOV AS
Budget Object Summary	ACTUAL	ACT	UAL	BUDGET	BUDGET	DEPT REQ	DEPT REQ	AMENDED REC	AMENDED REC
Fund	DOLLAR	FT	Έ	DOLLAR	FTE	DOLLAR	FTE	DOLLAR	FTE
MEDES CHILD CARE									
CORE									
PROGRAM-SPECIFIC									
CHILD CARE AND DEVELOPMENT FED		0	0.00	200,000	0.00	200,000	0.00	200,000	0.00
TOTAL - PD		0	0.00	200,000	0.00	200,000	0.00	200,000	0.00
TOTAL		0	0.00	200,000	0.00	200,000	0.00	200,000	0.00
GRAND TOTAL		\$0	0.00	\$200,000	0.00	\$200,000	0.00	\$200,000	0.00

Budget Unit								
Decision Item	FY 2021	FY 2021	FY 2022	FY 2022	FY 2023	FY 2023	GOV AS	GOV AS
Budget Object Summary	ACTUAL	ACTUAL	BUDGET	BUDGET	DEPT REQ	DEPT REQ	AMENDED REC	AMENDED REC
Fund	DOLLAR	FTE	DOLLAR	FTE	DOLLAR	FTE	DOLLAR	FTE
MEDES IV&V								
CORE								
EXPENSE & EQUIPMENT								
GENERAL REVENUE	342,394	0.00	352,983	0.00	352,983	0.00	352,983	0.00
DEPT OF SOC SERV FEDERAL & OTH	908,989	0.00	970,537	0.00	970,537	0.00	970,537	0.00
TOTAL - EE	1,251,383	0.00	1,323,520	0.00	1,323,520	0.00	1,323,520	0.00
TOTAL	1,251,383	0.00	1,323,520	0.00	1,323,520	0.00	1,323,520	0.00
GRAND TOTAL	\$1,251,383	0.00	\$1,323,520	0.00	\$1,323,520	0.00	\$1,323,520	0.00

Budget Unit								
Decision Item	FY 2021	FY 2021	FY 2022	FY 2022	FY 2023	FY 2023	GOV AS	GOV AS
Budget Object Summary	ACTUAL	ACTUAL	BUDGET	BUDGET	DEPT REQ	DEPT REQ	AMENDED REC	AMENDED REC
Fund	DOLLAR	FTE	DOLLAR	FTE	DOLLAR	FTE	DOLLAR	FTE
MEDES ECM								
CORE								
EXPENSE & EQUIPMENT								
GENERAL REVENUE	388,000	0.00	400,000	0.00	400,000	0.00	400,000	0.00
DEPT OF SOC SERV FEDERAL & OTH	1,571,874	0.00	2,100,000	0.00	2,100,000	0.00	2,100,000	0.00
TOTAL - EE	1,959,874	0.00	2,500,000	0.00	2,500,000	0.00	2,500,000	0.00
TOTAL	1,959,874	0.00	2,500,000	0.00	2,500,000	0.00	2,500,000	0.00
IM Artificial Intelligence (Al - 1886028								
EXPENSE & EQUIPMENT								
GENERAL REVENUE	0	0.00	0	0.00	53,867	0.00	53,867	0.00
DEPT OF SOC SERV FEDERAL & OTH	0	0.00	0	0.00	139,810	0.00	139,810	0.00
TOTAL - EE	0	0.00	0	0.00	193,677	0.00	193,677	0.00
TOTAL	0	0.00	0	0.00	193,677	0.00	193,677	0.00
GRAND TOTAL	\$1,959,874	0.00	\$2,500,000	0.00	\$2,693,677	0.00	\$2,693,677	0.00

Budget Unit								
Decision Item	FY 2021	FY 2021	FY 2022	FY 2022	FY 2023	FY 2023	GOV AS	GOV AS
Budget Object Summary	ACTUAL	ACTUAL	BUDGET	BUDGET	DEPT REQ	DEPT REQ	AMENDED REC	AMENDED REC
Fund	DOLLAR	FTE	DOLLAR	FTE	DOLLAR	FTE	DOLLAR	FTE
MEDES PMO								
CORE								
EXPENSE & EQUIPMENT								
GENERAL REVENUE	692,480	0.00	713,897	0.00	713,897	0.00	713,897	0.00
DEPT OF SOC SERV FEDERAL & OTH	1,962,583	0.00	1,962,583	0.00	1,962,583	0.00	1,962,583	0.00
TOTAL - EE	2,655,063	0.00	2,676,480	0.00	2,676,480	0.00	2,676,480	0.00
TOTAL	2,655,063	0.00	2,676,480	0.00	2,676,480	0.00	2,676,480	0.00
GRAND TOTAL	\$2,655,063	0.00	\$2,676,480	0.00	\$2,676,480	0.00	\$2,676,480	0.00

# **FLEXIBILITY REQUEST FORM**

BUDGET UNIT NUMBER:	90030C		DEPARTMENT:	Department of Social Services
	MEDES		DEFARTMENT.	Department of Social Services
	11.130		<b>DIVISION:</b> Family	Support Division
			,	
	•		_	expense and equipment flexibility you are
	_		-	exibility is being requested among divisions, ms and explain why the flexibility is needed.
provide the amount by fund of	i ilexibility you	are requesting in donar a	ind percentage terr	ns and explain why the hexibility is needed.
		DEPARTME	NT REQUEST	
OSS is requesting 10% flexibility be	tween appropriati	ons within HB sections 11.130	(MEDES) and 11.135	(Eligibility Verification Services- EVS).
2. Estimate how much flexibil	lity will be used	d for the budget year. Ho	w much flexibility v	was used in the Prior Year Budget and the Current
Year Budget? Please specify	-			
		CURRENT Y	/F A D	BUDGET REQUEST
PRIOR YEAR		ESTIMATED AMO		ESTIMATED AMOUNT OF
ACTUAL AMOUNT OF FLEXIB	BILITY USED	FLEXIBILITY THAT W		FLEXIBILITY THAT WILL BE USED
N/A		N/A		Lip to 100/ flovibility will be used
N/A		IN/A		Up to 10% flexibility will be used.
3. Please explain how flexibility v	was used in the	prior and/or current years.		
			Π	_
F	PRIOR YEAR			CURRENT YEAR
EXPL	AIN ACTUAL USI	<b>E</b>		EXPLAIN PLANNED USE
			Floribility will allow DG	20 to alien annuariation authority for alcohol annual annual
				SS to align appropriation authority for planned spending and during the fiscal year and to ensure continued services
				delaying payments to vendors. Expenditures and need are
			without disrupting or c	iolaying paymonto to vondoro. Expenditures and need are
	N/A		based on future casel	oads and federal requirements which can change quickly.
	N/A		based on future casel This flexibility will allow	oads and federal requirements which can change quickly. w FSD to respond to those changes and ensure eligibility and
	N/A		based on future casel	oads and federal requirements which can change quickly. w FSD to respond to those changes and ensure eligibility and

Budget Unit	FY 2021	FY 2021	FY 2022	FY 2022	FY 2023	FY 2023	GOV AS	GOV AS
Decision Item	ACTUAL	ACTUAL	BUDGET	BUDGET	DEPT REQ	DEPT REQ	AMENDED REC	AMENDED REC
Budget Object Class	DOLLAR	FTE	DOLLAR	FTE	DOLLAR	FTE	DOLLAR	FTE
MEDES MAGI								
CORE								
SUPPLIES	2,634	0.00	0	0.00	0	0.00	0	0.00
COMMUNICATION SERV & SUPP	27,737	0.00	0	0.00	0	0.00	0	0.00
PROFESSIONAL SERVICES	21,984,595	0.00	26,434,136	0.00	29,047,399	0.00	29,047,399	0.00
M&R SERVICES	2,055,679	0.00	0	0.00	0	0.00	0	0.00
OTHER EQUIPMENT	121,640	0.00	0	0.00	0	0.00	0	0.00
TOTAL - EE	24,192,285	0.00	26,434,136	0.00	29,047,399	0.00	29,047,399	0.00
DEBT SERVICE	1,791,739	0.00	0	0.00	0	0.00	0	0.00
TOTAL - PD	1,791,739	0.00	0	0.00	0	0.00	0	0.00
GRAND TOTAL	\$25,984,024	0.00	\$26,434,136	0.00	\$29,047,399	0.00	\$29,047,399	0.00
GENERAL REVENUE	\$2,461,153	0.00	\$2,537,271	0.00	\$2,537,271	0.00	\$2,537,271	0.00
FEDERAL FUNDS	\$22,552,871	0.00	\$22,896,865	0.00	\$25,510,128	0.00	\$25,510,128	0.00
OTHER FUNDS	\$970,000	0.00	\$1,000,000	0.00	\$1,000,000	0.00	\$1,000,000	0.00

Page 83 of 359

Budget Unit	FY 2021	FY 2021	FY 2022	FY 2022	FY 2023	FY 2023	GOV AS	GOV AS
Decision Item	ACTUAL	ACTUAL	BUDGET	BUDGET	DEPT REQ	DEPT REQ	AMENDED REC	AMENDED REC
Budget Object Class	DOLLAR	FTE	DOLLAR	FTE	DOLLAR	FTE	DOLLAR	FTE
MEDES SNAP								
CORE								
PROFESSIONAL SERVICES	0	0.00	32,030,035	0.00	29,416,772	0.00	29,416,772	0.00
TOTAL - EE	0	0.00	32,030,035	0.00	29,416,772	0.00	29,416,772	0.00
GRAND TOTAL	\$0	0.00	\$32,030,035	0.00	\$29,416,772	0.00	\$29,416,772	0.00
GENERAL REVENUE	\$0	0.00	\$2,688,120	0.00	\$2,688,120	0.00	\$2,688,120	0.00
FEDERAL FUNDS	\$0	0.00	\$29,341,915	0.00	\$26,728,652	0.00	\$26,728,652	0.00
OTHER FUNDS	\$0	0.00	\$0	0.00	\$0	0.00	\$0	0.00

Budget Unit	FY 2021	FY 2021	FY 2022	FY 2022	FY 2023	FY 2023	GOV AS	GOV AS
Decision Item	ACTUAL	ACTUAL	BUDGET	BUDGET	DEPT REQ	DEPT REQ	AMENDED REC	AMENDED REC
Budget Object Class	DOLLAR	FTE	DOLLAR	FTE	DOLLAR	FTE	DOLLAR	FTE
MEDES TANF								
CORE								
PROGRAM DISTRIBUTIONS	0	0.00	200,000	0.00	200,000	0.00	200,000	0.00
TOTAL - PD	0	0.00	200,000	0.00	200,000	0.00	200,000	0.00
GRAND TOTAL	\$0	0.00	\$200,000	0.00	\$200,000	0.00	\$200,000	0.00
GENERAL REVENUE	\$0	0.00	\$0	0.00	\$0	0.00	\$0	0.00
FEDERAL FUNDS	\$0	0.00	\$200,000	0.00	\$200,000	0.00	\$200,000	0.00
OTHER FUNDS	\$0	0.00	\$0	0.00	\$0	0.00	\$0	0.00

Budget Unit	FY 2021	FY 2021	FY 2022	FY 2022	FY 2023	FY 2023	GOV AS	GOV AS
Decision Item	ACTUAL	ACTUAL	BUDGET	BUDGET	DEPT REQ	DEPT REQ	AMENDED REC	AMENDED REC
Budget Object Class	DOLLAR	FTE	DOLLAR	FTE	DOLLAR	FTE	DOLLAR	FTE
MEDES CHILD CARE								
CORE								
PROGRAM DISTRIBUTIONS	0	0.00	200,000	0.00	200,000	0.00	200,000	0.00
TOTAL - PD	0	0.00	200,000	0.00	200,000	0.00	200,000	0.00
GRAND TOTAL	\$0	0.00	\$200,000	0.00	\$200,000	0.00	\$200,000	0.00
GENERAL REVENUE	\$0	0.00	\$0	0.00	\$0	0.00	\$0	0.00
FEDERAL FUNDS	\$0	0.00	\$200,000	0.00	\$200,000	0.00	\$200,000	0.00
OTHER FUNDS	\$0	0.00	\$0	0.00	\$0	0.00	\$0	0.00

Budget Unit	FY 2021	FY 2021	FY 2022	FY 2022	FY 2023	FY 2023	GOV AS	GOV AS
Decision Item	ACTUAL	ACTUAL	BUDGET	BUDGET	DEPT REQ	DEPT REQ	AMENDED REC	AMENDED REC
Budget Object Class	DOLLAR	FTE	DOLLAR	FTE	DOLLAR	FTE	DOLLAR	FTE
MEDES IV&V								
CORE								
PROFESSIONAL SERVICES	1,251,383	0.00	1,323,520	0.00	1,323,520	0.00	1,323,520	0.00
TOTAL - EE	1,251,383	0.00	1,323,520	0.00	1,323,520	0.00	1,323,520	0.00
GRAND TOTAL	\$1,251,383	0.00	\$1,323,520	0.00	\$1,323,520	0.00	\$1,323,520	0.00
GENERAL REVENUE	\$342,394	0.00	\$352,983	0.00	\$352,983	0.00	\$352,983	0.00
FEDERAL FUNDS	\$908,989	0.00	\$970,537	0.00	\$970,537	0.00	\$970,537	0.00
OTHER FUNDS	\$0	0.00	\$0	0.00	\$0	0.00	\$0	0.00

Budget Unit	FY 2021	FY 2021	FY 2022	FY 2022	FY 2023	FY 2023	GOV AS	GOV AS
Decision Item	ACTUAL	ACTUAL	BUDGET	BUDGET	DEPT REQ	DEPT REQ	AMENDED REC	AMENDED REC
Budget Object Class	DOLLAR	FTE	DOLLAR	FTE	DOLLAR	FTE	DOLLAR	FTE
MEDES ECM								
CORE								
PROFESSIONAL SERVICES	1,227,208	0.00	2,500,000	0.00	1,785,000	0.00	1,785,000	0.00
M&R SERVICES	732,666	0.00	0	0.00	715,000	0.00	715,000	0.00
TOTAL - EE	1,959,874	0.00	2,500,000	0.00	2,500,000	0.00	2,500,000	0.00
GRAND TOTAL	\$1,959,874	0.00	\$2,500,000	0.00	\$2,500,000	0.00	\$2,500,000	0.00
GENERAL REVENUE	\$388,000	0.00	\$400,000	0.00	\$400,000	0.00	\$400,000	0.00
FEDERAL FUNDS	\$1,571,874	0.00	\$2,100,000	0.00	\$2,100,000	0.00	\$2,100,000	0.00
OTHER FUNDS	\$0	0.00	\$0	0.00	\$0	0.00	\$0	0.00

Budget Unit	FY 2021	FY 2021	FY 2022	FY 2022	FY 2023	FY 2023	GOV AS	GOV AS
Decision Item	ACTUAL	ACTUAL	BUDGET	BUDGET	DEPT REQ	DEPT REQ	AMENDED REC	AMENDED REC
Budget Object Class	DOLLAR	FTE	DOLLAR	FTE	DOLLAR	FTE	DOLLAR	FTE
MEDES PMO								
CORE								
PROFESSIONAL SERVICES	2,655,063	0.00	2,676,480	0.00	2,676,480	0.00	2,676,480	0.00
TOTAL - EE	2,655,063	0.00	2,676,480	0.00	2,676,480	0.00	2,676,480	0.00
GRAND TOTAL	\$2,655,063	0.00	\$2,676,480	0.00	\$2,676,480	0.00	\$2,676,480	0.00
GENERAL REVENUE	\$692,480	0.00	\$713,897	0.00	\$713,897	0.00	\$713,897	0.00
FEDERAL FUNDS	\$1,962,583	0.00	\$1,962,583	0.00	\$1,962,583	0.00	\$1,962,583	0.00
OTHER FUNDS	\$0	0.00	\$0	0.00	\$0	0.00	\$0	0.00

Department: Social Services HB Section(s): 11.130

Program Name: Missouri Eligibility and Enrollment System (MEDES)

Program is found in the following core budget(s): MEDES

#### 1a. What strategic priority does this program address?

Improve delivery of support services for Missouri families

### 1b. What does this program do?

The Department of Social Services, Family Support Division is responsible for designing, developing, and implementing a federally certified system, the Missouri Eligibility Determination and Enrollment System (MEDES) for the MO HealthNet, Supplemental Nutrition Assistance Program (SNAP), Temporary Assistance, and Child Care Assistance programs. The MEDES project will bring a modern case management system to the state, and will replace the state's outdated green screen system (developed over twenty years ago). MEDES utilizes a modern user-interface to allow for more efficient processing of applications and a modular design to allow for customized functionality and program rules.

FSD MEDES Core is line-itemed into individual appropriations as follows:

#### MAGI E&E:

Project I of MEDES focused on MO HealthNet programs for families and was completed October 31, 2018. Project I allows the FSD team to make determinations for Family MO HealthNet based on the Modified Adjusted Gross Income (MAGI) standards. Family MO HealthNet applicants can create web-based user accounts and apply for benefits online through myDSS.mo.gov. The system automatically processes inbound and outbound account transfers for the federally facilitated marketplace.

#### SNAP E&E:

MEDES Project II will include the implementation of functionality for SNAP, Temporary Assistance, and Child Care Programs. The state did not award the Request for Proposal (RFP) for SNAP that was released October 2017. The state re-released the RFP in May 2020 and has recently awarded the SNAP contract and this part of the project is moving forward. The selected vendor will provide systems integration services and implement a state hosted Cúram solution for Supplemental Nutrition Assistance Program (SNAP) eligibility determination and management that fully integrates and interfaces with the existing Cúram Social Program Management Platform Analytics (SPMP) used for MAGI Medicaid in MEDES.

#### **MEDES TANF:**

The state has not yet begun work on developing an RFP for this part of Project II.

#### **MEDES Child Care:**

The state has not yet begun work on developing an RFP for this part of Project II.

#### IV&V E&E:

Missouri has contracted for IV&V (Independent Validation and Verification) services with BerryDunn. The IV&V Contractor evaluates and makes recommendations and provides comments about the state artifacts that are required for milestone reviews. The project artifacts are evaluated for completeness, accuracy, timeliness, alignment with project needs, conformance with generally-accepted project management and quality standards, and consistency with artifact templates provided by Center for Medicare and Medicaid Services (CMS).

Department: Social Services HB Section(s): 11.130

Program Name: Missouri Eligibility and Enrollment System (MEDES)

Program is found in the following core budget(s): MEDES

#### ECM E&E:

FSD has also implemented an Enterprise Content Management (ECM) system for all programs administered by Income Maintenance. The MEDES ECM allows for a standardized and statewide process for document intake. FSD will continue to utilize the ECM to streamline workflows and business processes while improving program performance and efficiencies. Contracts for Phase II of this project were awarded December 2019. A contract was awarded for Optical Character Recognition (OCR) within the current ECM system. It will assist the state in quicker and more efficient management of the documents. In addition, funding has been utilized to purchase a task management system called Current. This system will be used to task field work in all programs.


#### PMO E&E:

Missouri has contracted for Project Management Office (PMO) services with CSG Government Solutions. The PMO contractor provides necessary independent oversight and management of the overall program to ensure program goals and objectives are achieved.

MEDES Project III will include MO HealthNet for Adult Medicaid Programs for the elderly and disabled. The state has not yet begun work on developing an RFP for Project III.

Conditional on federal approval to receive enhanced federal match, the FSD will continue development of MEDES functionality, including the addition of new programs.

### 2a. Provide an activity measure(s) for the program.



Beginning in SFY 2020, FSD implemented the ability to distinguish between initial applications and change in circumstance requests (actual cases with address or household changes).

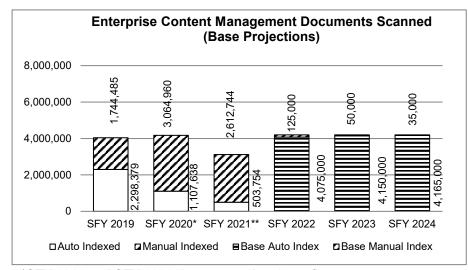
\*In SFY 2020 and 2021, COVID-19 Public Health Emergency guidelines resulted in fewer closings of MO HealthNet cases. The decrease in re-applications impacted the total number of MO HealthNet applications received. Projection figures are based upon a return to pre-COVID-19 processing standards.

<sup>\*\*</sup>Projections in SFY 2023 and 2024 reflect an increase in MEDES applications to include the implementation of SNAP into MEDES.

Department: Social Services HB Section(s): 11.130

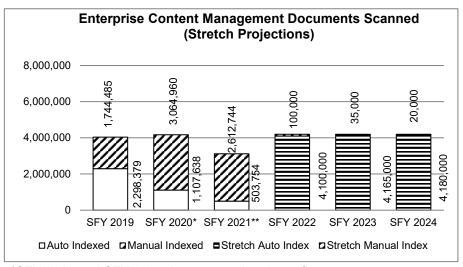
Program Name: Missouri Eligibility and Enrollment System (MEDES)

Program is found in the following core budget(s): MEDES



\*SFY 2019 and SFY 2020 data was updated to reflect more accurate information.

<sup>\*\*</sup>Decrease in SFY 2021 can be attributed to the suspension of annual renewals during the Public Health Emergency and a decrease in hard copy eligibility verifications as a result of implementing electronic verification. Projections reflect the impact of ECM Phase II implementation expected to occur in SFY 2022.



\*SFY 2019 and SFY 2020 data was updated to reflect more accurate information.

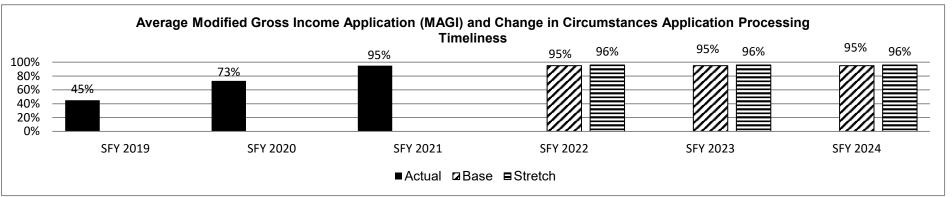
\*\*Decrease in SFY 2021 can be attributed to the suspension of annual renewals during the Public Health Emergency and a decrease in hard copy eligibility verifications as a result of implementing electronic verification. Projections reflect the impact of ECM Phase II implementation expected to occur in SFY 2022.

**Department: Social Services** HB Section(s): 11.130

Program Name: Missouri Eligibility and Enrollment System (MEDES)

Program is found in the following core budget(s): MEDES

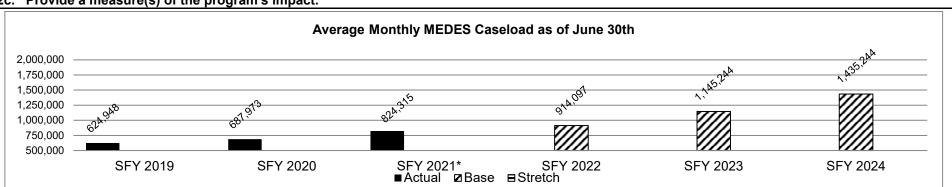
## 2b. Provide a measure(s) of the program's quality.



Beginning in SFY 2020, FSD implemented the ability to distinguish between initial applications and change in circumstance requests (active cases with address or household changes).

COVID-19 flexibilities allowed FSD to accept participant's attestation on most eligibility factors during the Public Health Emergency. This resulted in a large increase in timeliness that may not be able to be maintained in SFY 2022.

## 2c. Provide a measure(s) of the program's impact.



SFY 2019 updated to reflect individuals as of June 30.

\*COVID-19 Public Health Emergency guidelines resulted in fewer closings of MO HealthNet cases.

SFY 2022 is reflective of the current caseload.

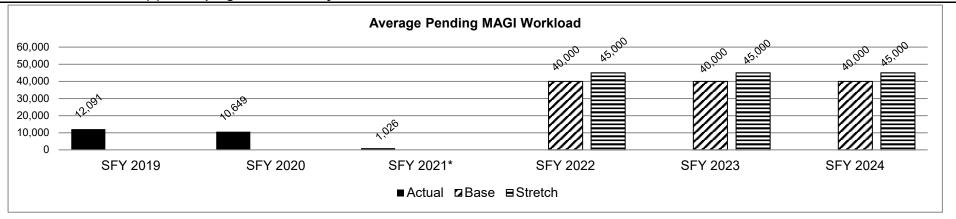
Future active participants are expected to increase with the implementation of more programs in MEDES.

Department: Social Services HB Section(s): 11.130

Program Name: Missouri Eligibility and Enrollment System (MEDES)

Program is found in the following core budget(s): MEDES

## 2d. Provide a measure(s) of the program's efficiency.



\*In SFY 2021, there is a decrease due to changes in guidelines resulting from the COVID-19 pandemic.

Beginning in SFY 2022, the increase in projections is due to the implementation of the Adult Expansion Group (AEG) MAGI category. Projections are based on the increases FSD is experiencing through January 2022, however could exceed this estimate.

Efficiency during the design and implementation stages of MEDES is measured by CMS certification and readiness reviews. Milestones are measured by meeting functional milestones identified by CMS and agency priorities. These include:

Date	Milestone	Citizen Service Outcomes
October 1, 2013	Citizen web portal, ability to accept applications	Portal for citizens to inquire and/or make application for Modified Adjusted Gross Income benefits (MAGI).
January 1, 2014		MAGI automated function enhanced Agency's eligibility determination processes.  Avenue to house Tax Filer Rules.
September 2014	Implemented inbound/outbound Account Transfer for the FFM	Provided guidance and directional services to citizens when not eligible for MAGI benefits.
September 2014	Began implementing integrated electronic document management (FileNet) into MEDES case management	Means to electronically store documents for ease of access.

Department: Social Services HB Section(s): 11.130

Program Name: Missouri Eligibility and Enrollment System (MEDES)

Program is found in the following core budget(s): MEDES

January 1, 2016	Launched Organizational Change Management as a project component	Project expected to be complete in June 2021.
August 2016	Release 1.10 Change in Circumstance functionality	Functionality provides the means to evaluate and reevaluate applicant's eligibility for an income maintenance program after a change in circumstance is made to a case. Functionality includes tracking of requests for SSN, setting sensitivity/security levels per case specifics, allows for adding a person, removing a person, and/or a change/addition in income to be considered a renewal on a case, and provides an eligibility timeline that displays an at-a-glance screen of eligibility segments.
September 2016	Rollout of ECM to all offices begins	N/A
December 2016	MEDES Application upgrade to Curam 6.2	Enhancement to the Management Wizard provides a process to apply an update to everyone in the household instead of entering it multiple times.
January 2017	Single Sign On	Single sign on allows for increased efficiency.
June 2017	Premium Changes for Children's Health Insurance Program (CHIP)	Ensures participants receive accurate and timely invoices for health coverage.
July 2017	Updated security roles implemented in MEDES	N/A-MEDES system updates.
February 2018	Implementation of final Project 1 functionality, which included Release 2.2 and the functionality for Transitional Medicaid, Sho Me Healthy Babies, automated case reviews, and completion of Project One, MO HealthNet for Families	

Department: Social Services HB Section(s): 11.130

Program Name: Missouri Eligibility and Enrollment System (MEDES)

Program is found in the following core budget(s): MEDES

March 2018	Verified Lawful Presence (VLP) part 2 & 3; connection with Homeland Security to verify citizenship or immigration status	Electronic source is used to provide verification of citizenship and/or immigration status. Fully automated call which coordinates with MEDES to complete an eligibility determination.
March 2018	Remote Identity Proofing (RIDP) V2 Upgrade	MEDES provides a robust citizen portal to make online application for MAGI benefits.
November 1, 2018	Contract was awarded for ongoing Maintenance and Operations (M&O) for MEDES	N/A
January 2019	A contract for Eligibility Verification Services (EVS) was awarded	N/A
April 2019	Verify Lawful Presence (VLP) upgrade v37	Increases the number of cases the DHS Save Program can resolve in real-time compared to DHS SAVE Program v33.
July 2019	Replaced EngagePoint (EP) Audit	This piece of software was out of date with no warranty.
August 2019	Qualified Vendor Listing (QVL) for ECM Phase II was released	N/A
September 2019	DataCap upgrade v9.1	Upgrade of DataCap to support document intake for ECM.
2020	Contract will be awarded for Project II which is the integration of SNAP into MEDES	N/A
February 2020	DataCap v9 upgrade	Upgrade of DataCap to support document intake for ECM.
March 2020	COVID-19 code to hold cases at the same level of care starting 3/19/20; on-going	Hold cases at same level of care/stop cases from closing due to COVID-19.
July 2020	Curam upgrade to v7	Upgrade current system.
July 2020	MEDES Helpdesk stood up	Help to internal workers working cases.
August 2020	Eliminated custom programming code that would require additional maintenance and extra effort in future upgrades to the MEDES system	Removed some customization.

Department: Social Services HB Section(s): 11.130

Program Name: Missouri Eligibility and Enrollment System (MEDES)

Program is found in the following core budget(s): MEDES

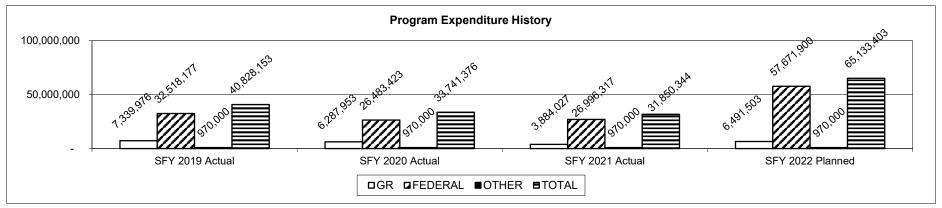
August 2020	Added additional elements necessary for centralized mailing to optimize processing	Centralized mailing elements.
December 2020	Installed Cúram v7.0.9.iFix5 to remediate security vulnerabilities identified by IBM	System upgrade.
March 2021	Addressed issues related to COVID-19 processing put in place to address the Public Health Emergency	PHE- froze all cases at the level of care as of 3/2021.
May 2021	SNAP contract was awarded to vendor	SNAP contract awarded.
Future Planning: Public Health Emergency End Date Declared	Remove COVID-19 code from the system and start taking action on all cases	Remove COVID-19.

Department: Social Services HB Section(s): 11.130

Program Name: Missouri Eligibility and Enrollment System (MEDES)

Program is found in the following core budget(s): MEDES

# 3. Provide actual expenditures for the prior three fiscal years and planned expenditures for the current fiscal year. (Note: Amounts do not include fringe benefit costs.)



SFY 2022 planned expenditures are net of reverted.

### 4. What are the sources of the "Other " funds?

Health Initiatives Fund (0275)

## 5. What is the authorization for this program, i.e., federal or state statute, etc.? (Include the federal program number, if applicable.)

Federal law: Title IV-A of the Social Security Act, Federal regulation: 45 CFR Part 95, 7 CFR Part 272 and 277

## 6. Are there federal matching requirements? If yes, please explain.

Yes. There are various match rates depending on the activity/scope of the project. For example, MAGI implementation is reimbursed at 90% FF and maintenance and operations is reimbursed at 75% FF. There is an Advanced Planning Document (APD) filed with the Centers for Medicare & Medicaid Services (CMS) and Food and Nutrition Services (FNS) detailing allocation of funding for MEDES development which is required in order to receive reimbursement and requires regular updates throughout the development stages of the project. Integration of Food Stamps into MEDES, Project II, will allow for costs to be allocated in accordance with the APD and costs allocable to MO HealthNet Administration will be reimbursed at 90% FF and 75% FF respectively and costs allocable to Supplemental Nutrition Assistance Program (SNAP) Admin will be reimbursed at 50% FF.

## 7. Is this a federally mandated program? If yes, please explain.

Resources used to support federally mandated programs such as Medicaid and Food Stamps are considered federally mandated.

**Budget Unit** 

90034C

fringes budgeted directly to MoDOT, Highway Patrol, and

DI Name: IM Document Artificial Intelligence (AI) CTC DI# 1886028 **HB Section** 11.130 1. AMOUNT OF REQUEST FY 2023 Budget Request FY 2023 Governor's Recommendation GR Other **Federal** Total GR **Federal** Other Total PS PS 0 0 0 0 0 EE 139,810 193,677 EE 53,867 139,810 193,677 53,867 0 **PSD** 0 0 0 0 **PSD** 0 0 0 **TRF** 0 0 **TRF** 0 0 0 0 0 139,810 **Total** 53,867 193,677 Total 53,867 139,810 193,677 FTE 0.00 0.00 0.00 0.00 FTE 0.00 0.00 0.00 0.00 Est. Fringe Est. Fringe 0 Note: Fringes budgeted in House Bill 5 except for certain fringes Note: Fringes budgeted in House Bill 5 except for certain

Other Funds:	Other Funds:
Non-Counts:	Non-Counts:

budgeted directly to MoDOT, Highway Patrol, and Conservation.

**Department: Social Services** 

**Division: Family Support** 

2. THIS REQUEST CAN BE CATEGORIZED AS:			
New Legislation	New Program		Fund Switch
Federal Mandate	Program Expansion	X	Cost to Continue
GR Pick-Up	Space Request		Equipment Replacement
Pay Plan	Other:		

Department: Social Services Budget Unit 90034C

**Division: Family Support** 

DI Name: IM Document Artificial Intelligence (AI) CTC DI# 1886028 HB Section 11.130

# 3. WHY IS THIS FUNDING NEEDED? PROVIDE AN EXPLANATION FOR ITEMS CHECKED IN #2. INCLUDE THE FEDERAL OR STATE STATUTORY OR CONSTITUTIONAL AUTHORIZATION FOR THIS PROGRAM.

FSD is required to receive and process information and requests for benefits in a timely and accurate manner. FSD needs better document recognition software to quickly and accurately process the increased volume of work.

The current technology in use requires each document to be manually reviewed and identified prior to being placed into a processing queue. FSD receives and processes an average of 50,000 documents per week. It takes an average of two minutes to manually identify and label each document. Automating the identification process for these documents would equate to a savings of more than 1,500 work hours of effort each week allowing front line staff to be reassigned to more complex duties. In addition, human error in manual processes also leads to delays and errors in processing cases. Eliminating common human error when identifying documents reduces the need for rework by processing staff and the number of case processing errors which in turn reduces the number of calls to the customer call center and the number of customer complaints.

This project will improve timely and accurate processing of information submitted to the agency and timeliness of notifications sent out from the agency.

On March 11, 2021 HR 1319 (American Rescue Plan) was signed into law.

Section 1101(b) of the American Rescue Plan Act (ARPA) of 2021 provides an additional \$1.15 billion of appropriated funds for SNAP administrative expenses to assist State agencies in carrying out legislative provisions and administering SNAP. Missouri's allocation for FFY 2022/2023 is \$6,249,049. DSS will use part of this allocation to fund the SNAP portion of this project. The SNAP portion is determined by the IM Random Moment Time Study (RMTS). The FFY 2022 funds are available at a 100 percent reimbursement rate through September 30, 2022. The FFY 2023 funds are available at a 100 percent reimbursement rate through September 30, 2023.

There is also a FY 2023 NDI Cost to Continue request for Centralized Mail. FSD will be able to reduce temporary staff need by 75% in FY 2024 with the combined approval for funding of these initiatives. This reduction is noted in the FY 2023 NDI Cost to Continue request for Centralized Mail.

State statute: Sections 207.010, 207.020, and 208.400 RSMo.

Department: Social Services Budget Unit 90034C

**Division: Family Support** 

4. DESCRIBE THE DETAILED ASSUMPTIONS USED TO DERIVE THE SPECIFIC REQUESTED AMOUNT. (How did you determine that the requested number of FTE were appropriate? From what source or standard did you derive the requested levels of funding? Were alternatives such as outsourcing or automation considered? If based on new legislation, does request tie to TAFP fiscal note? If not, explain why. Detail which portions of the request are one-times and how those amounts were calculated.)

FY 2023 Need	GR	Federal	Total
Estimated one-time implementation costs for hardware and			
software/licenses	10,117	239,883	250,000
Estimated annual on-going costs	43,750	206,250	250,000
Total FY 2023 remaining implementation and ongoing cost	53,867	446,133	500,000
Less SNAP ARPA dollars requested in a separate NDI		(306, 323)	(306, 323)
FY2023 request	53,867	139,810	193,677

Beginning in FY 2024, an increased portion of GR funding for ongoing costs will be needed as the SNAP ARPA funding will no longer be available.

FY 2024 Need	GR	Federal	Total
Estimated annual on-going costs	122,500	127,500	250,000
Total FY 2024 ongoing cost	122,500	127,500	250,000

5. BREAK DOWN THE REQUEST BY BUDGET OBJECT CLASS, JOB CLASS, AND FUND SOURCE. IDENTIFY ONE-TIME COSTS.									
			Dept						Dept
	Dept Req	Dept Req	Req	Dept Req	Dept Req	Dept Req	Dept Req	Dept Req	Req One-
			FED						Time
	GR	GR	<b>DOLLAR</b>	FED	OTHER	OTHER	TOTAL	TOTAL	DOLLAR
Budget Object Class/Job Class	DOLLARS	FTE	S	FTE	DOLLARS	FTE	DOLLARS	FTE	S
Professional Services (BOBC 400)	53,867		139,810				193,677		
Total EE	53,867		139,810		0		193,677		0
Grand Total	53,867	0.0	139,810	0.0	0	0.0	193,677	0.0	0

Department: Social Services Budget Unit 90034C

**Division: Family Support** 

DI Name: IM Document Artificial Intelligence (AI) CTC DI# 1886028 HB Section 11.130

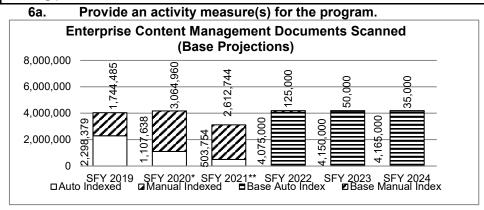
	Gov Rec	Gov Rec	Gov Rec	Gov Rec	Gov Rec	Gov Rec	Gov Rec	Gov Rec	Gov Rec One-
			FED						Time
	GR	GR	<b>DOLLAR</b>	FED	OTHER	OTHER	TOTAL	TOTAL	DOLLAR
Budget Object Class/Job Class	DOLLARS	FTE	S	FTE	DOLLARS	FTE	<b>DOLLARS</b>	FTE	S
							0	υ.υ	,
Professional Services (BOBC 400)	53,867		139,810				193,677		
Total EE	53,867		139,810		0		193,677		0
Grand Total	53,867	0.0	139,810	0.0	0	0.0	193,677	0.0	0

**Department: Social Services Budget Unit** 90034C

**Division: Family Support** 

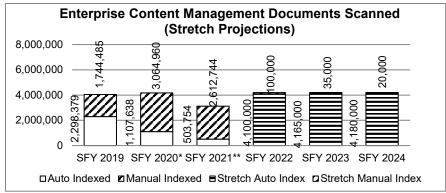
DI Name: IM Document Artificial Intelligence (AI) CTC DI# 1886028 **HB Section** 11.130

## 6. PERFORMANCE MEASURES (If new decision item has an associated core, separately identify projected performance with & without additional funding.)



<sup>\*</sup>SFY 2019 and SFY 2020 data was updated to reflect more accurate information.

Projections reflect the impact of ECM Phase II implementation expected to occur in Projections reflect the impact of ECM Phase II implementation expected to SFY 2022.



\*SFY 2019 and SFY 2020 data was updated to reflect more accurate information.

\*\*Decrease in SFY 2021 can be attributed to the suspension of annual renewals during the Public Health Emergency and a decrease in hard copy eligibility verifications as a result of implementing electronic verification.

occur in SFY 2022.

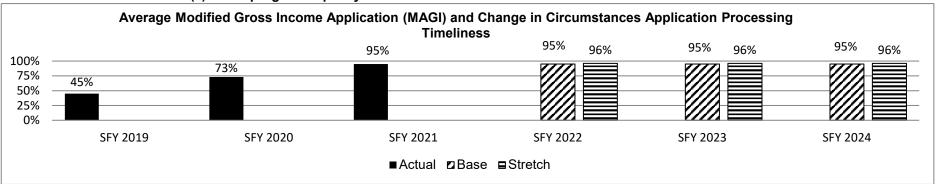
<sup>\*\*</sup>Decrease in SFY 2021 can be attributed to the suspension of annual renewals during the Public Health Emergency and a decrease in hard copy eligibility verifications as a result of implementing electronic verification.

Department: Social Services Budget Unit 90034C

**Division: Family Support** 

DI Name: IM Document Artificial Intelligence (AI) CTC DI# 1886028 HB Section 11.130


### 6b. Provide a measure(s) of the program's quality.



Beginning in SFY 2020, FSD implemented the ability to distinguish between initial applications and change in circumstance requests (active cases with address or household changes).

COVID-19 flexibilities allowed FSD to accept participant's attestation on most eligibility factors during the Public Health Emergency. This resulted in a large increase in timeliness that may not be able to be maintained in SFY 2022.

## 6c. Provide a measure(s) of the program's impact.



SFY 2019 updated to reflect individuals as of June 30.

\*COVID-19 Public Health Emergency guidelines resulted in fewer closings of MO HealthNet cases.

SFY 2022 is reflective of the current caseload.

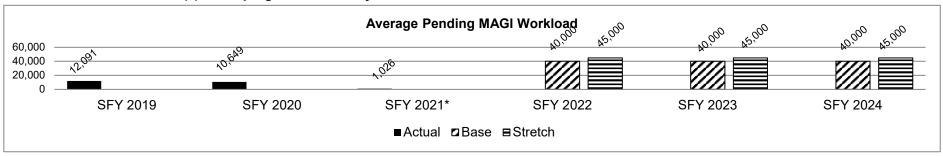
Future active participants are expected to increase with the implementation of more programs in MEDES.

Department: Social Services Budget Unit 90034C

**Division: Family Support** 

DI Name: IM Document Artificial Intelligence (AI) CTC DI# 1886028 HB Section 11.130

## 6d. Provide a measure(s) of the program's efficiency.



<sup>\*</sup>In SFY 2021, there is a decrease due to changes in guidelines resulting from the COVID-19 pandemic.

Beginning in SFY 2022, the increase in projections is due to the implementation of the Adult Expansion Group (AEG) MAGI category. Projections are based on the increases FSD is experiencing through January 2022, however could exceed this estimate.

### 7. STRATEGIES TO ACHIEVE THE PERFORMANCE MEASUREMENT TARGETS:

Strategies are in development.

## **DECISION ITEM SUMMARY**

Budget Unit								
Decision Item	FY 2021	FY 2021	FY 2022	FY 2022	FY 2023	FY 2023	GOV AS	GOV AS
Budget Object Summary	ACTUAL	ACTUAL	BUDGET	BUDGET	DEPT REQ	DEPT REQ	AMENDED REC	AMENDED REC
Fund	DOLLAR	FTE	DOLLAR	FTE	DOLLAR	FTE	DOLLAR	FTE
MEDES ECM								
CORE								
EXPENSE & EQUIPMENT								
GENERAL REVENUE	388,000	0.00	400,000	0.00	400,000	0.00	400,000	0.00
DEPT OF SOC SERV FEDERAL & OTH	1,571,874	0.00	2,100,000	0.00	2,100,000	0.00	2,100,000	0.00
TOTAL - EE	1,959,874	0.00	2,500,000	0.00	2,500,000	0.00	2,500,000	0.00
TOTAL	1,959,874	0.00	2,500,000	0.00	2,500,000	0.00	2,500,000	0.00
IM Artificial Intelligence (Al - 1886028								
EXPENSE & EQUIPMENT								
GENERAL REVENUE	0	0.00	0	0.00	53,867	0.00	53,867	0.00
DEPT OF SOC SERV FEDERAL & OTH	0	0.00	0	0.00	139,810	0.00	139,810	0.00
TOTAL - EE	0	0.00	0	0.00	193,677	0.00	193,677	0.00
TOTAL	0	0.00	0	0.00	193,677	0.00	193,677	0.00
GRAND TOTAL	\$1,959,874	0.00	\$2,500,000	0.00	\$2,693,677	0.00	\$2,693,677	0.00

## **DECISION ITEM DETAIL**

Budget Unit	FY 2021	FY 2021	FY 2022	FY 2022	FY 2023	FY 2023	GOV AS	GOV AS
Decision Item	ACTUAL	ACTUAL	BUDGET	BUDGET	DEPT REQ	DEPT REQ	AMENDED REC	AMENDED REC
Budget Object Class	DOLLAR	FTE	DOLLAR	FTE	DOLLAR	FTE	DOLLAR	FTE
MEDES ECM								
IM Artificial Intelligence (AI - 1886028								
PROFESSIONAL SERVICES	0	0.00	0	0.00	193,677	0.00	193,677	0.00
TOTAL - EE	0	0.00	0	0.00	193,677	0.00	193,677	0.00
GRAND TOTAL	\$0	0.00	\$0	0.00	\$193,677	0.00	\$193,677	0.00
GENERAL REVENUE	\$0	0.00	\$0	0.00	\$53,867	0.00	\$53,867	0.00
FEDERAL FUNDS	\$0	0.00	\$0	0.00	\$139,810	0.00	\$139,810	0.00
OTHER FUNDS	\$0	0.00	\$0	0.00	\$0	0.00	\$0	0.00

#### **CORE DECISION ITEM**

Department: Social Services Budget Unit: 90041C

Division: Family Support

Core: Eligibility Verification

HB Section: 11.135

1	CORE	FINAN	ICIAL	SUMMA	NPV
	CURE	CINAN		.5 L J IVI IVI &	1 71

		FY 2023 Budg	et Request			FY 2023 Governor's Recommendation					
	GR	Federal	Other	Total		GR	Federal	Other	Total		
PS	0	0	0	0	PS	0	0	0	0		
EE	2,407,190	4,392,810	0	6,800,000	EE	2,407,190	4,392,810	0	6,800,000		
PSD	0	0	0	0	PSD	0	0	0	0		
TRF	0	0	0	0	TRF	0	0	0	0		
Total	2,407,190	4,392,810	0	6,800,000	Total	2,407,190	4,392,810	0	6,800,000		
FTE	0.00	0.00	0.00	0.00	FTE	0.00	0.00	0.00	0.00		
Est. Fringe	0	0	0	0	Est. Fringe	0	0	0	0		

Note: Fringes budgeted in House Bill 5 except for certain fringes budgeted directly to MoDOT, Highway Patrol, and Conservation.

Note: Fringes budgeted in House Bill 5 except for certain fringes budgeted directly to MoDOT, Highway Patrol, and Conservation.

Other Funds: N/A Other Funds: N/A

## 2. CORE DESCRIPTION

SB 607 (2016) required the Department of Social Services (DSS) to procure a contract to verify eligibility for the Supplemental Nutrition Assistance Program (SNAP), Temporary Assistance for Needy Families (TANF) program, Child Care Assistance program, and the MO HealthNet program using public records and other data sources.

In FY 2021, funding for these services transferred from MEDES to new HB Section 11.135. FSD currently has a contract in place for third party eligibility verification services funded by this appropriation. FSD has acquired multiple avenues to implement SB 607 (2016).

## 3. PROGRAM LISTING (list programs included in this core funding)

Eligibility Verification

#### **CORE DECISION ITEM**

**Department: Social Services** 

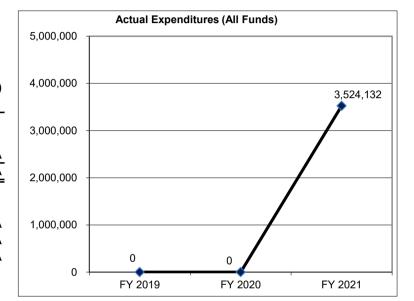
Budget Unit: 90041C

Division: Family Support Core: Eligibility Verification

HB Section: 11.135

## 4. FINANCIAL HISTORY

	FY 2019 Actual	FY 2020 Actual	FY 2021 Actual	FY 2022 Current Year
Appropriation (All Funds)	0	0	6,800,000	6,800,000
Less Reverted (All Funds)	0	0	(72,215)	(72,216)
Less Restricted (All Funds)	0	0	0	0
Budget Authority (All Funds)	0	0	6,727,785	6,727,784
Actual Expenditures (All Funds)	0	0	3,524,132	N/A
Unexpended (All Funds)	0	0	3,203,653	N/A
Unexpended, by Fund:				
General Revenue	0	0	1,014,323	N/A
Federal	0	0	2,189,330	N/A
Other	0	0	0	N/A
			(1)	



Reverted includes the statutory three- percent reserve (when applicable).

Restricted includes any Governor's Expenditure Restriction (when applicable).

#### **NOTES:**

FY 2019 and FY 2020 expenditures were included in the MEDES HB.

(1) In FY 2021, there was a core reallocation of \$3,500,000 from MEDES to the new Eligibility Verification Services HB section 11.133. Additional funding was also granted in the amount of \$3,300,000 (\$1,532,190 GR; \$1,767,810 FF).

<sup>\*</sup>Current year restricted amount is as of January 15, 2022.

## **CORE RECONCILIATION DETAIL**

# DEPARTMENT OF SOCIAL SERVICES FSD ELIGIBILITY VERIFICATION

## **5. CORE RECONCILIATION DETAIL**

	Budget Class	FTE	GR	Federal	Other		Total	E
TAFP AFTER VETOES								
	EE	0.00	2,407,190	4,392,810		0	6,800,000	)
	Total	0.00	2,407,190	4,392,810		0	6,800,000	_ ) =
DEPARTMENT CORE REQUEST								
	EE	0.00	2,407,190	4,392,810		0	6,800,000	)
	Total	0.00	2,407,190	4,392,810		0	6,800,000	_ ) =
GOVERNOR'S RECOMMENDED CORE								
	EE	0.00	2,407,190	4,392,810		0	6,800,000	<u>)</u>
	Total	0.00	2,407,190	4,392,810		0	6,800,000	

## **DECISION ITEM SUMMARY**

Budget Unit								
Decision Item	FY 2021	FY 2021	FY 2022	FY 2022	FY 2023	FY 2023	GOV AS	GOV AS
Budget Object Summary	ACTUAL	ACTUAL	BUDGET	BUDGET	DEPT REQ	DEPT REQ	AMENDED REC	AMENDED REC
Fund	DOLLAR	FTE	DOLLAR	FTE	DOLLAR	FTE	DOLLAR	FTE
FSD ELIGIBILITY VERIFICATION								
CORE								
EXPENSE & EQUIPMENT								
GENERAL REVENUE	1,320,652	0.00	2,407,190	0.00	2,407,190	0.00	2,407,190	0.00
CHILD CARE AND DEVELOPMENT FED	0	0.00	37,190	0.00	37,190	0.00	37,190	0.00
TEMP ASSIST NEEDY FAM FEDERAL	47,500	0.00	90,000	0.00	90,000	0.00	90,000	0.00
DEPT OF SOC SERV FEDERAL & OTH	2,155,980	0.00	4,265,620	0.00	4,265,620	0.00	4,265,620	0.00
TOTAL - EE	3,524,132	0.00	6,800,000	0.00	6,800,000	0.00	6,800,000	0.00
TOTAL	3,524,132	0.00	6,800,000	0.00	6,800,000	0.00	6,800,000	0.00
MHD CTC - 1886029								
EXPENSE & EQUIPMENT								
GENERAL REVENUE	0	0.00	0	0.00	1,154,781	0.00	654.781	0.00
DEPT OF SOC SERV FEDERAL & OTH	0	0.00	0	0.00	7,964,343	0.00	3,464,343	0.00
TOTAL - EE	0	0.00	0	0.00	9,119,124	0.00	4,119,124	0.00
TOTAL	0	0.00	0	0.00	9,119,124	0.00	4,119,124	0.00
Public Health Emergency (PHE) - 1886053								
EXPENSE & EQUIPMENT								
GENERAL REVENUE	0	0.00	0	0.00	1,547,676	0.00	1,547,676	0.00
CHILD CARE AND DEVELOPMENT FED	0	0.00	0	0.00	73,728	0.00	73,728	0.00
TEMP ASSIST NEEDY FAM FEDERAL	0	0.00	0	0.00	73,725	0.00	73,725	0.00
DEPT OF SOC SERV FEDERAL & OTH	0	0.00	0	0.00	3,724,409	0.00	3,724,409	0.00
TOTAL - EE	0	0.00	0	0.00	5,419,538	0.00	5,419,538	0.00
TOTAL	0	0.00	0	0.00	5,419,538	0.00	5,419,538	0.00
GRAND TOTAL	\$3,524,132	0.00	\$6,800,000	0.00	\$21,338,662	0.00	\$16,338,662	0.00

im\_disummary

#### FLEXIBILITY REQUEST FORM

**BUDGET UNIT NUMBER: DEPARTMENT:** 90041C Department of Social Services **BUDGET UNIT NAME:** Third Party Eligibility Services **HOUSE BILL SECTION: DIVISION:** Family Support Division 11.135 1. Provide the amount by fund of personal service flexibility and the amount by fund of expense and equipment flexibility you are requesting in dollar and percentage terms and explain why the flexibility is needed. If flexibility is being requested among divisions, provide the amount by fund of flexibility you are requesting in dollar and percentage terms and explain why the flexibility is needed. **DEPARTMENT REQUEST** DSS is requesting 10% flexibility between appropriations within HB sections 11.130 (MEDES) and 11.135 (Eligibility Verification Services- EVS). 2. Estimate how much flexibility will be used for the budget year. How much flexibility was used in the Prior Year Budget and the Current Year Budget? Please specify the amount. **CURRENT YEAR BUDGET REQUEST PRIOR YEAR ESTIMATED AMOUNT OF ESTIMATED AMOUNT OF ACTUAL AMOUNT OF FLEXIBILITY USED** FLEXIBILITY THAT WILL BE USED FLEXIBILITY THAT WILL BE USED N/A N/A Up to 10% flexibility will be used. 3. Please explain how flexibility was used in the prior and/or current years. PRIOR YEAR **CURRENT YEAR EXPLAIN ACTUAL USE EXPLAIN PLANNED USE** Flexibility will allow DSS to align appropriation authority for planned spending and unanticipated needs during the fiscal year and to ensure continued services without disrupting or delaying payments to vendors. Expenditures and need are N/A based on future caseloads and federal requirements which can change quickly. This flexibility will allow FSD to respond to those changes and ensure eligibility and redeterminations are done timely.

## **DECISION ITEM DETAIL**

Budget Unit	FY 2021	FY 2021	FY 2022	FY 2022	FY 2023	FY 2023	GOV AS	GOV AS
Decision Item	ACTUAL	ACTUAL	BUDGET	BUDGET	DEPT REQ	DEPT REQ	AMENDED REC	AMENDED REC
Budget Object Class	DOLLAR	FTE	DOLLAR	FTE	DOLLAR	FTE	DOLLAR	FTE
FSD ELIGIBILITY VERIFICATION								
CORE								
PROFESSIONAL SERVICES	3,524,132	0.00	6,800,000	0.00	6,800,000	0.00	6,800,000	0.00
TOTAL - EE	3,524,132	0.00	6,800,000	0.00	6,800,000	0.00	6,800,000	0.00
GRAND TOTAL	\$3,524,132	0.00	\$6,800,000	0.00	\$6,800,000	0.00	\$6,800,000	0.00
GENERAL REVENUE	\$1,320,652	0.00	\$2,407,190	0.00	\$2,407,190	0.00	\$2,407,190	0.00
FEDERAL FUNDS	\$2,203,480	0.00	\$4,392,810	0.00	\$4,392,810	0.00	\$4,392,810	0.00
OTHER FUNDS	\$0	0.00	\$0	0.00	\$0	0.00	\$0	0.00

Department: Social Services HB Section(s): 11.135

**Program Name: Eligibility Verification** 

Program is found in the following core budget(s): Eligibility Verification

#### 1a. What strategic priority does this program address?

Obtaining third party eligibility verification services provides effective, accountable partnerships for Missourians while helping build high-performing teams by streamlining the data source process

#### 1b. What does this program do?

The Department of Social Services, Family Support Division verifies eligibility information required from applicants and participants by utilizing electronic verification systems to cross-reference data records for program approval and renewal.

Public records as well as other established, credible data sources are used to evaluate income, resources, and assets of each applicant on no less than a quarterly basis. The contractor also, on a monthly basis, identifies participants who are deceased, moved out of state, or been incarcerated longer than 90 days.

In addition, the Family Support Division utilizes Acuity, an automated system that links directly to a secure network which verifies MO HealthNet applicants or participants reported accounts at financial institutions and also optimizes the probability of identifying undisclosed account balance information. FSD accesses Acuity at the time of application and annual renewal for MO HealthNet programs. This service is only utilized for the MO HealthNet for the Aged, Blind, and Disabled (MHABD) program.

The following verification systems were implemented in SFY 2021.

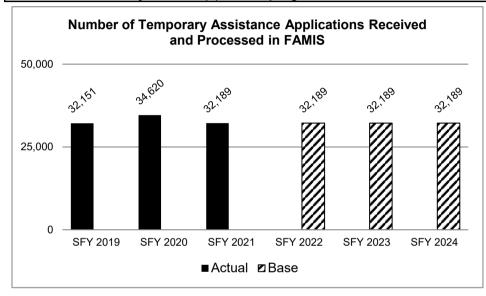
- The Work Number is an Equifax Workforce Solution that provides immediate confirmation of an individual's employment and earned income for verification purposes.
- LexisNexis Risk Intelligence Network Program Participation Analyzer is a platform solution that assists with the identification and prevention of duplicate participation in non-SNAP programs such as MO HealthNet, Temporary Assistance for Needy Families and Child Care.
- National Accuracy Clearinghouse is a SNAP specific solution used in identifying and preventing duplicate participation both intrastate (in state) and interstate
  (across states) resulting in SNAP benefits cost avoidance savings and overpayment recovery savings and was recently mandated for use nationwide as part
  of the 2018 Farm Bill.
- LexisNexis-Benefit Assessment provides information regarding ownership of real property, aircraft, watercraft, death, and incarceration for MO HealthNet programs.
- LexisNexis-Consumer InstantID provides information regarding address, phone number, and household composition for MO HealthNet programs.

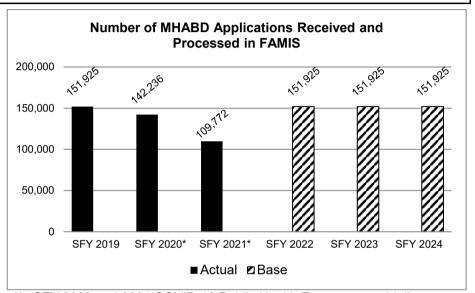
Department: Social Services HB Section(s): 11.135

**Program Name: Eligibility Verification** 

Program is found in the following core budget(s): Eligibility Verification

## 2a. Provide an activity measure(s) for the program.



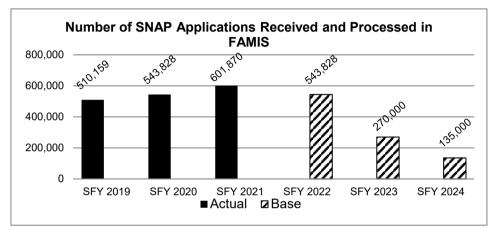


\*In SFY 2020 and 2021 COVID-19 Public Health Emergency guidelines resulted in fewer closings of MO HealthNet cases. The decrease in reapplications impacted the total number of MO HealthNet applications received. Projection figures are based upon a return to pre-COVID-19 processing standards.

Department: Social Services HB Section(s):

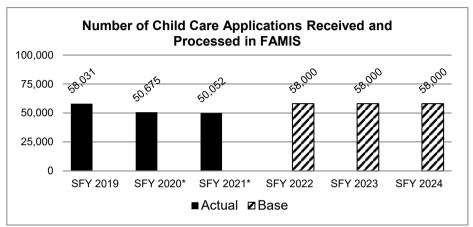
**Program Name: Eligibility Verification** 

Program is found in the following core budget(s): Eligibility Verification



SNAP applications processed in FAMIS are expected to decrease when the implementation of SNAP into the Missouri Eligibility Determination and Enrollment System (MEDES) is complete.

SNAP applications increased in SFY 2021 due to the increase in need during the COVID-19 Public Health Emergency. Projected figures for SFY 2022 are anticipated to decrease but not to pre-COVID-19 numbers due to the high unemployment rate that continues into SFY 2022.




11.135

\*The decrease reported in SFY 2020 and 2021 can be attributed to COVID-19 measures. Some child care benefits were extended or granted automatically as part of the COVID-19 response.

Department: Social Services HB Section(s): 11.135

**Program Name: Eligibility Verification** 

Program is found in the following core budget(s): Eligibility Verification




Beginning in SFY 2020, FSD implemented the ability to distinguish between initial applications and change in circumstance requests (active cases with address or household changes).

\*In SFY 2020 and 2021, COVID-19 Public Health Emergency guidelines resulted in fewer closings of MO HealthNet cases. The decrease in re-applications impacted the total number of MO HealthNet applications received. Projection figures are based upon a return to pre-COVID-19 processing standards.

\*\*Projections in SFY 2023 and 2024 reflect an increase in MEDES applications to include the implementation of SNAP into MEDES.

## 2b. Provide a measure(s) of the program's quality.

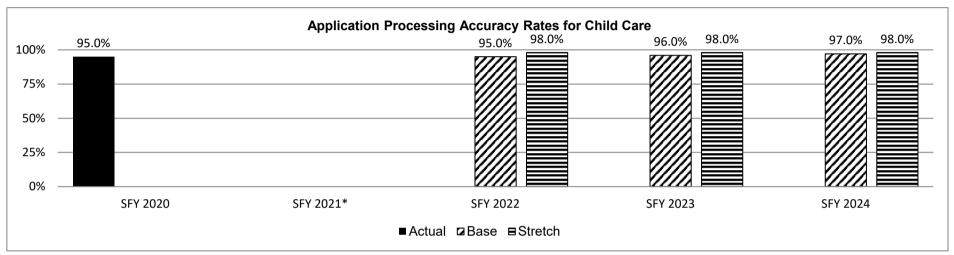


<sup>\*</sup>In FFY 2020 and FFY 2021, there was no data to report as COVID-19 Public Health Emergency guidelines suspended requirements for Quality Control reviews.

Department: Social Services HB Section(s): 11.135

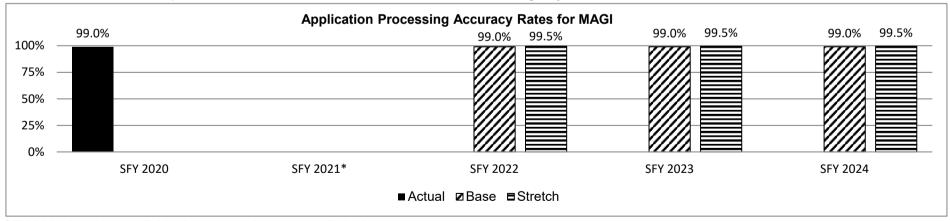
**Program Name: Eligibility Verification** 

Program is found in the following core budget(s): Eligibility Verification



SFY 2019 data is unavailable due to reporting systems limitations.

\*Case reviews were not completed in SFY 2021 due to the COVID-19 Public Health Emergency.



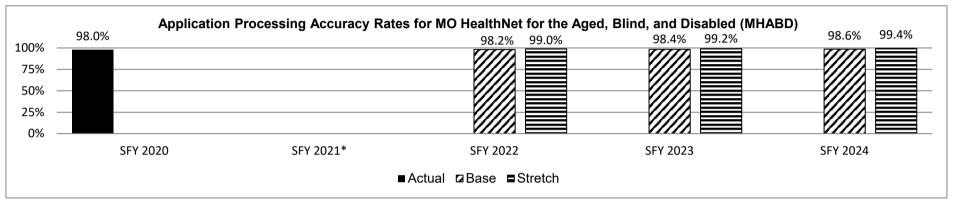
SFY 2019 data is unavailable due to reporting systems limitations.

<sup>\*</sup>Case reviews were not completed in SFY 2021 due to the COVID-19 Public Health Emergency.

Department: Social Services HB Section(s): 11.135

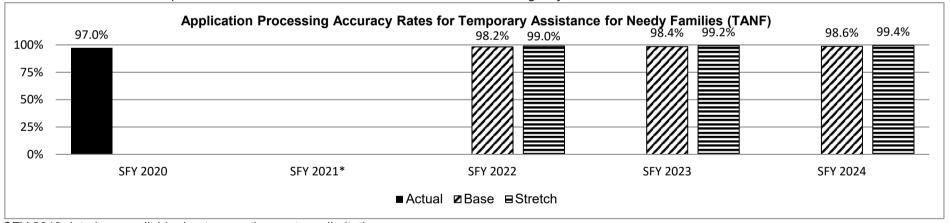
**Program Name: Eligibility Verification** 

Program is found in the following core budget(s): Eligibility Verification



SFY 2019 data is unavailable due to reporting systems limitations.

\*Case reviews were not completed in SFY 2021 due to the COVID-19 Public Health Emergency.



SFY 2019 data is unavailable due to reporting systems limitations.

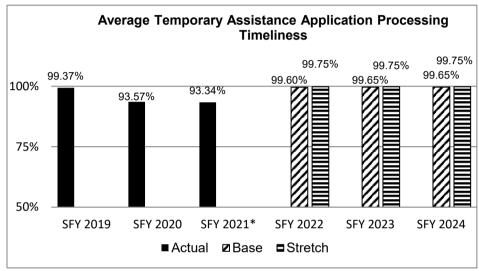
<sup>\*</sup>Case reviews were not completed in SFY 2021 due to the COVID-19 Public Health Emergency.

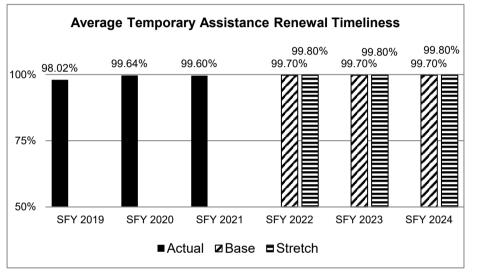
Department: Social Services HB Section(s): 11.135

**Program Name: Eligibility Verification** 

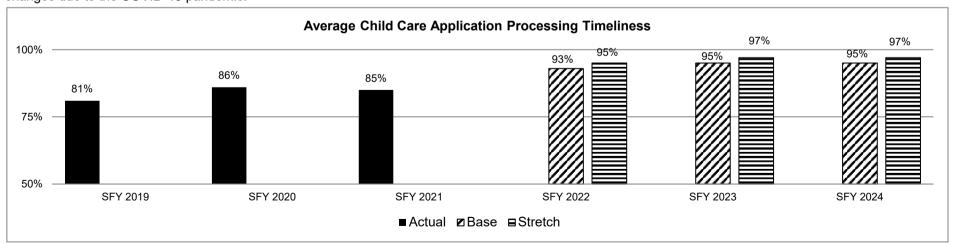
Program is found in the following core budget(s): Eligibility Verification

## 2c. Provide a measure(s) of the program's impact.





\*SFY 2020 and SFY 2021 data reflect a decrease that occurred as a result of changes due to the COVID-19 pandemic.

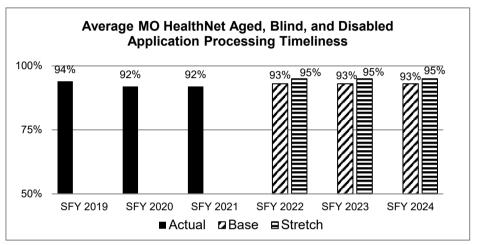


The Child Care program has a certification period. Certification period means the time period that a case is eligible for benefits. Recipients must reapply annually to continue to receive benefits.

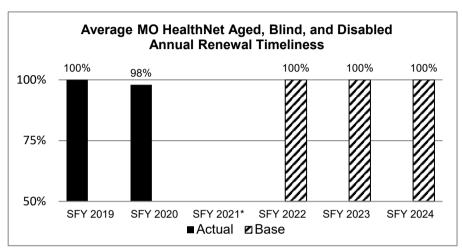
Department: Social Services HB Section(s): 11.135

**Program Name: Eligibility Verification** 

Program is found in the following core budget(s): Eligibility Verification

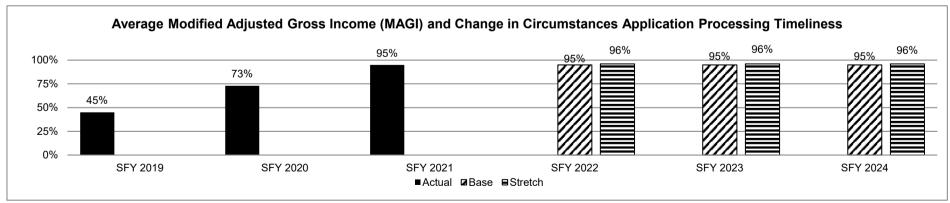


There was a slight decrease in timeliness for SFY 2020 and SFY 2021 due to COVID-19 processing challenges. When the Public Health Emergency (PHE) ends FSD will resume the processing of annual renewals, and will no longer have the other flexibilities allowed during the COVID-19 PHE. This transition may result in a decrease in application timeliness in the next fiscal year.



There was a slight decrease in timeliness for SFY 2020 due to COVID-19 processing challenges.

\*In SFY 2021, there was no data to report as COVID-19 Public Health Emergency guidelines suspended requirements for Annual Renewals.

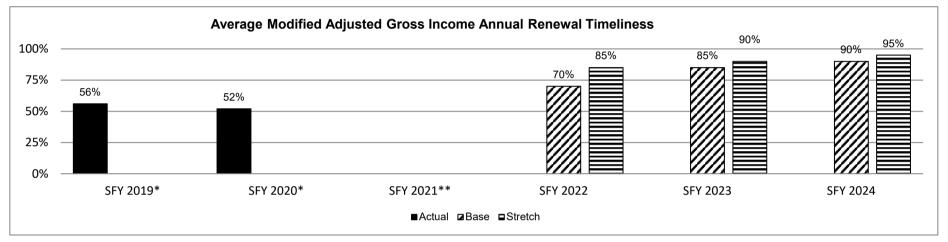


Beginning in SFY 2020, FSD implemented the ability to distinguish between initial applications and change in circumstance request (active cases with address or household changes). COVID-19 flexibilities allowed FSD to accept participant's attestation on most eligibility factors during the Public Health Emergency. This resulted in a large increase in timeliness that may not be able to be maintained in SFY 2022.

Department: Social Services HB Section(s): 11.135

**Program Name: Eligibility Verification** 

Program is found in the following core budget(s): Eligibility Verification



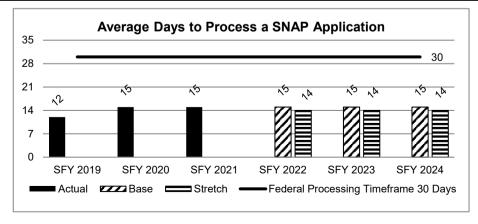
FSD worked with the Centers for Medicare and Medicaid Services while developing and improving functionality.

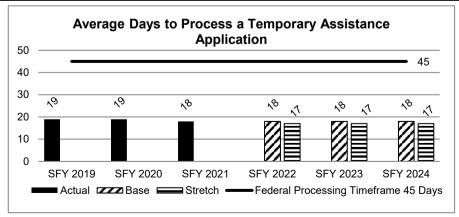
\*During prior years, many system issues caused the Annual Review backlog to rise. With system enhancements and because of some flexibilities around COVID-19, a large number of staff were able to be dedicated to the backlog of Annual Reviews. The reporting numbers only account for the annual reviews when they are completed. Because of this, the timeliness for SFY 2019 and SFY 2020 are much lower than projected. However, with the Annual Reviews now current, FSD can expect to remain at a much higher standard moving forward.

NOTE: Starting in March 2020 to current, annual renewals were not completed during this time period due to the COVID-19 Public Health Emergency.

\*\*Case reviews were not completed in SFY 2021 due to the COVID-19 Public Health Emergency.

## 2d. Provide a measure(s) of the program's efficiency.

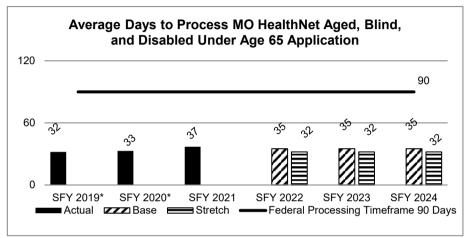




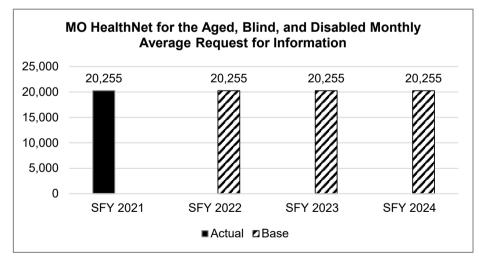
**Department: Social Services** 

**Program Name: Eligibility Verification** 


Program is found in the following core budget(s): Eligibility Verification



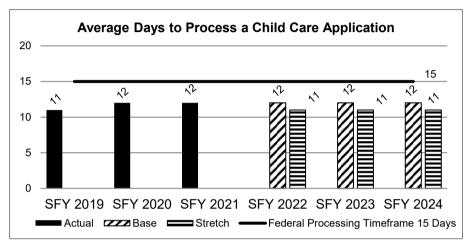
\*SFY 2019 and SFY 2020 data was updated to reflect accurate information.

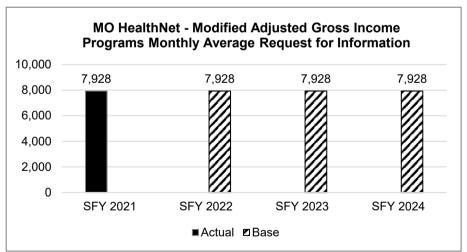


The collection of statistics regarding Requests for Information in the FAMIS programs began in November 2020. SFY 2021 figures represent an average of 8 months (November 2020-June 2021).



11.135



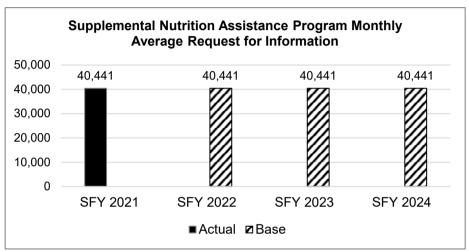


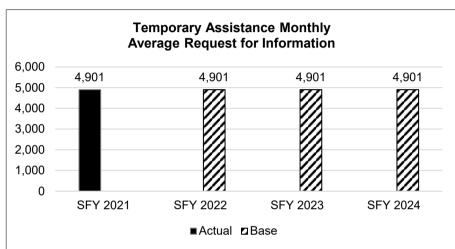
Baseline statistics regarding Requests for Information sent for the MO HealthNet Modified Adjusted Gross Income (MAGI) programs cover the full SFY 2021 months of July 2020-June 2021.

Department: Social Services HB Section(s): 11.135

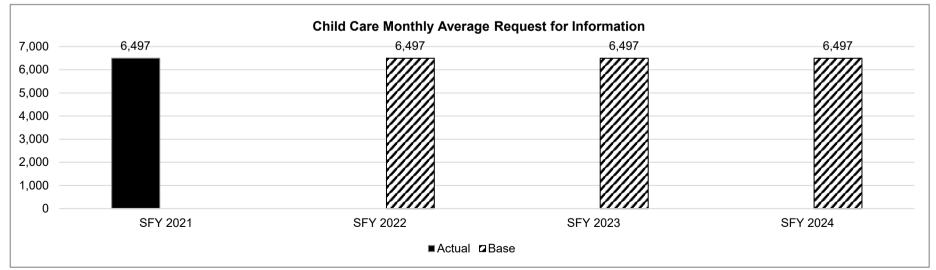
**Program Name: Eligibility Verification** 

Program is found in the following core budget(s): Eligibility Verification





The collection of statistics regarding Requests for Information in the FAMIS programs began in November 2020. SFY 2021 figures represent an average of 8 months (November 2020-June 2021).



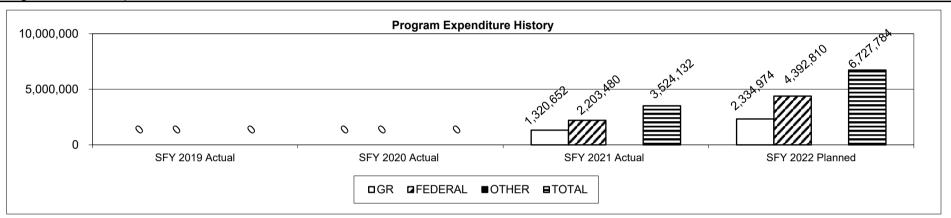
The collection of statistics regarding Requests for Information in the FAMIS programs began in November 2020. SFY 2021 figures represent an average of 8 months (November 2020-June 2021).

Department: Social Services HB Section(s): 11.135

**Program Name: Eligibility Verification** 

Program is found in the following core budget(s): Eligibility Verification

# 3. Provide actual expenditures for the prior three fiscal years and planned expenditures for the current fiscal year. (Note: Amounts do not include fringe benefit costs.)



SFY 2022 Planned expenditures are net of reverted. FY 2019 and FY 2020 expenditures were included in the MEDES HB Section.

#### 4. What are the sources of the "Other" funds?

N/A

## 5. What is the authorization for this program, i.e., federal or state statute, etc.? (Include the federal program number, if applicable.)

State Statute RSMo 208.065.

## 6. Are there federal matching requirements? If yes, please explain.

EVS federal fund (FF) reimbursement is based on the type of expenditure. The case information provided determines the rate of reimbursement. A portion of the EVS contracts are claimed to MO HealthNet Administration (75% FF and 25% State Match), Supplemental Nutrition Assistance Program (SNAP) Admin (50% FF and 50% State Match), Child Care (100% FF), and Temporary Assistance for Needy Families (TANF) Block Grant (100% FF). State Maintenance of Effort (MOE) is required to earn the TANF block grant. Expenditures from other programs also provide state MOE required to earn the TANF block grant. EVS implementation is reimbursed at 90% FF, 10% State Match.

## 7. Is this a federally mandated program? If yes, please explain.

Federal mandate required the state operate, on an ongoing basis, an asset verification program in accordance with SEC. 1940. [42 U.S.C. 1396w] by December 31, 2020. Failure to do so results in the reduction of the federal matching percentage (FMAP).

#### **CORE DECISION ITEM**

**Department: Social Services** 

Budget Unit: 90055C

Division: Family Support Core: Community Partnerships

HB Section:

11.140

1. CORE FINANCIAL SUMMARY

		FY 2023 Budget Request				FY 2023 Governor's Recommendation			
	GR	Federal	Other	Total		GR	Federal	Other	Total
PS	0	0	0	0	PS	0	0	0	0
EE	0	0	0	0	EE	0	0	0	0
PSD	632,328	7,603,799	0	8,236,127	PSD	632,328	7,603,799	0	8,236,127
TRF	0	0	0	0	TRF	0	0	0	0
Total	632,328	7,603,799	0	8,236,127	Total	632,328	7,603,799	0	8,236,127
FTE	0.00	0.00	0.00	0.00	FTE	0.00	0.00	0.00	0.00
	T	•			1				

| Est. Fringe | 0 | 0 | 0 | Note: Fringes budgeted in House Bill 5 except for certain fringes budgeted directly to MoDOT, Highway Patrol, and Conservation.

| Est. Fringe | 0 | 0 | 0 | Note: Fringes budgeted in House Bill 5 except for certain fringes budgeted directly to MoDOT, Highway Patrol, and Conservation.

Other Funds: N/A

Other Funds: N/A

#### 2. CORE DESCRIPTION

This appropriation provides funding to the 20 Community Partnerships that have agreements with the department. These entities engage local communities to plan, develop, finance, monitor, and implement solutions to overcome challenges such as child abuse/neglect, drug abuse, before/after school childcare, homelessness, teen pregnancy, GED education, safety and health issues, and many others. The Community Partnerships help inform the department of solutions that are community-based and community-driven.

## 3. PROGRAM LISTING (list programs included in this core funding)

**Community Partnerships** 

#### **CORE DECISION ITEM**

Department: Social Services Budget Unit: 90055C

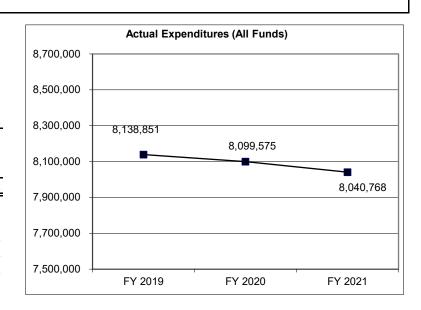
Division: Family Support

Core: Community Partnerships

HB Section: 11.140

#### 4. FINANCIAL HISTORY

	FY 2019 Actual	FY 2020 Actual	FY 2021 Actual	FY 2022 Current Yr.
Appropriation (All Funds)	8,236,127	8,236,127	8,236,127	8,236,127
Less Reverted (All Funds)	(18,970)	(18,970)	(18,970)	(18,970)
Less Restricted (All Funds)	0	0	0	N/A
Budget Authority (All Funds)	8,217,157	8,217,157	8,217,157	8,217,157
Actual Expenditures (All Funds)	8,138,851	8,099,575	8,040,768	
Unexpended (All Funds)	78,306	117,582	176,389	N/A
Unexpended, by Fund: General Revenue Federal Other	78,306 0	75,543 42,039 0 <b>(1)</b>	0 176,389 0	N/A N/A N/A



Reverted includes the statutory three- percent reserve (when applicable).

Restricted includes any Governor's Expenditure Restriction (when applicable).

#### **NOTES:**

(1) FY 2020 - There was a GR lapse that can be attributed to the Department limiting all nonessential expense and equipment purchases due to revenue shortfalls as a result of the COVID-19 pandemic.

<sup>\*</sup>Current Year restricted amount is as of January 15, 2022.

## **CORE RECONCILIATION DETAIL**

# DEPARTMENT OF SOCIAL SERVICES COMMUNITY PARTNERSHIPS

## **5. CORE RECONCILIATION DETAIL**

			Budget						
			Class	FTE	GR	Federal	Other	Total	Explanation
TAFP AFTER VETO	ES								
			PD	0.00	732,328	7,903,799	0	8,636,127	,
			Total	0.00	732,328	7,903,799	0	8,636,127	- - -
DEPARTMENT CO	RE ADJ	JSTME	NTS						_
1x Expenditures	438	8386	PD	0.00	(100,000)	0	0	(100,000)	Core reduction of one-time funding.
1x Expenditures	438	8383	PD	0.00	0	(300,000)	0	(300,000)	Core reduction of one-time funding.
NET DI	EPARTI	MENT C	HANGES	0.00	(100,000)	(300,000)	0	(400,000)	)
DEPARTMENT CO	RE REQ	UEST							
			PD	0.00	632,328	7,603,799	0	8,236,127	, -
			Total	0.00	632,328	7,603,799	0	8,236,127	- , =
GOVERNOR'S REC	ОММЕ	NDED (	CORE						
			PD	0.00	632,328	7,603,799	0	8,236,127	,
			Total	0.00	632,328	7,603,799	0	8,236,127	- •

# **DECISION ITEM SUMMARY**

GRAND TOTAL	\$8,040,768	0.00	\$8,636,127	0.00	\$8,236,127	0.00	\$8,236,127	0.00
TOTAL	8,040,768	0.00	8,636,127	0.00	8,236,127	0.00	8,236,127	0.00
TOTAL - PD	8,040,768	0.00	8,636,127	0.00	8,236,127	0.00	8,236,127	0.00
DEPT OF SOC SERV FEDERAL & OTH	0	0.00	78,307	0.00	78,307	0.00	78,307	0.00
TEMP ASSIST NEEDY FAM FEDERAL	7,427,410	0.00	7,825,492	0.00	7,525,492	0.00	7,525,492	0.00
PROGRAM-SPECIFIC GENERAL REVENUE	613,358	0.00	732,328	0.00	632,328	0.00	632,328	0.00
CORE								
COMMUNITY PARTNERSHIPS								
Fund	DOLLAR	FTE	DOLLAR	FTE	DOLLAR	FTE	DOLLAR	FTE
Budget Object Summary	ACTUAL	ACTUAL	BUDGET	BUDGET	DEPT REQ	DEPT REQ	AMENDED REC	AMENDED REC
Decision Item	FY 2021	FY 2021	FY 2022	FY 2022	FY 2023	FY 2023	GOV AS	GOV AS
Budget Unit								

# **DECISION ITEM DETAIL**

Budget Unit	FY 2021	FY 2021	FY 2022	FY 2022	FY 2023	FY 2023	GOV AS	GOV AS
Decision Item	ACTUAL	ACTUAL	BUDGET	BUDGET	DEPT REQ	DEPT REQ	AMENDED REC	AMENDED REC
Budget Object Class	DOLLAR	FTE	DOLLAR	FTE	DOLLAR	FTE	DOLLAR	FTE
COMMUNITY PARTNERSHIPS								
CORE								
PROGRAM DISTRIBUTIONS	8,040,768	0.00	8,636,127	0.00	8,236,127	0.00	8,236,127	0.00
TOTAL - PD	8,040,768	0.00	8,636,127	0.00	8,236,127	0.00	8,236,127	0.00
GRAND TOTAL	\$8,040,768	0.00	\$8,636,127	0.00	\$8,236,127	0.00	\$8,236,127	0.00
GENERAL REVENUE	\$613,358	0.00	\$732,328	0.00	\$632,328	0.00	\$632,328	0.00
FEDERAL FUNDS	\$7,427,410	0.00	\$7,903,799	0.00	\$7,603,799	0.00	\$7,603,799	0.00
OTHER FUNDS	\$0	0.00	\$0	0.00	\$0	0.00	\$0	0.00

Department: Social Services HB Section(s): 11.140

**Program Name: Community Partnerships** 

Program is found in the following core budget(s): Community Partnerships

#### 1a. What strategic priority does this program address?

Build and engage community resources to support families in need

#### 1b. What does this program do?

The Department of Social Services, Family Support Division contracts with Missouri's Community Partnerships to engage local communities to overcome challenges such as child abuse/neglect, drug abuse, before/after school childcare, safety and health issues, and many others by mobilizing, leveraging, and allocating resources. The 20 Missouri Community Partnerships are decision-making entities for the services provided in the areas they serve, broadly representative of a county or multi-county area. They partner with the department and other state agencies to plan, develop, finance, and monitor strategies to achieve specific core result areas.

The core result areas include, but are not limited to, the following:

- Safe Children and Families
- · Healthy Children and Families
- Children Ready to Enter School
- Children and Youth Succeeding in School
- Youth Ready to Enter the Workforce and Become Productive Citizens
- Parents Working

Strategies used to meet these core result areas include:

- Actively involving communities in decisions which affect their well-being
- Bringing services closer to where families live and children go to school
- Using dollars more flexibly and effectively to meet the needs of families
- Being accountable for results

Community Partnerships design, implement, and evaluate community strategies in response to needs and issues that are specific to their particular community and bring together other existing groups to work towards filling service gaps without duplicating efforts.

Department: Social Services HB Section(s): 11.140

**Program Name: Community Partnerships** 

Program is found in the following core budget(s): Community Partnerships

Examples of the types of initiatives include:

- Partnering with the Children's Division (CD) to work on early childcare issues and work with daycare providers.
- Partnering with the Family Support Division (FSD) to provide Missouri Mentoring Programs.
- Partnering with the Missouri Re-Entry Project utilizing Volunteers in Services to America (VISTA) Volunteers. These volunteers offer a low-cost solution to staffing re-entry efforts.
- Partnering with CD to provide Independent Living Program services for youth transitioning from foster care.
- Partnering with the Division of Youth Services (DYS) on transitional services for youth moving back to their communities/homes after they have been in DYS custody. Some examples include providing basic needs such as clothing, toiletries, jobsite clothes, and school supplies. Other transitional services provided are monthly parent support group sessions and community mentors to help youth transition.
- Working on safety issues in their communities (many are certified to inspect and install car seats, some are working on drug and alcohol prevention) campaigns.
- Working on health and dental health strategies for the local communities (several have been instrumental in getting Federally Qualified Healthcare Centers (FQHC), dental clinics, and mobile dental clinics in their community).
- Working with local schools on a variety of issues such as increasing graduation rates and decreasing discipline problems (they provide after school programming, summer programs, teen parent mentoring, and job readiness trainings).

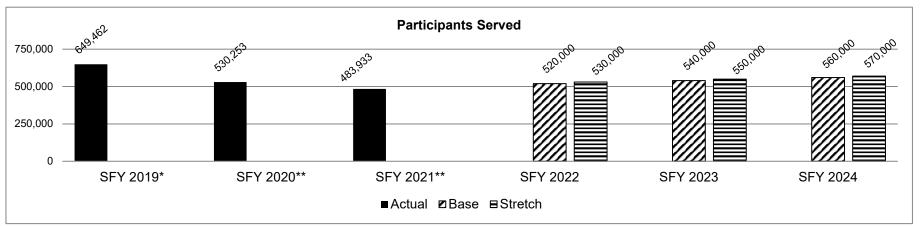
Missouri's Community Partnership sites include: Buchanan County, Butler County, Cape Girardeau County, Dunklin County, Greene County, Jackson County, Jasper and Newton Counties, Jefferson County, Knox and Schuyler Counties, Marion County, Mississippi County, New Madrid County, Pemiscot County, Pettis County, Phelps County, Randolph County, Ripley County, St. Louis City and County, St. Francois County, and Washington County. It should be noted that each Partnership's sphere of influence goes well beyond its county where the office is located.

Department: Social Services HB Section(s): 11.140

**Program Name: Community Partnerships** 

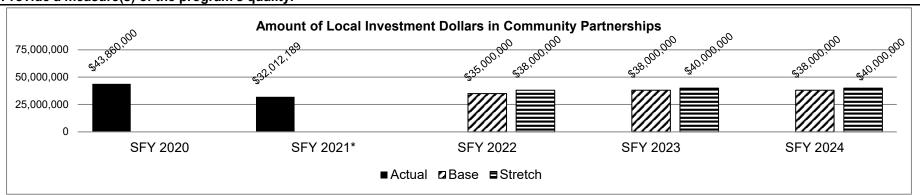
Program is found in the following core budget(s): Community Partnerships

#### 2a. Provide an activity measure(s) for the program.



<sup>\*</sup>The Community Partnerships experienced an increase in the number served in SFY 2019 due to added programs. Based on past participation levels, this appears to be an anomaly that cannot be sustained.

# 2b. Provide a measure(s) of the program's quality.



<sup>\*\*</sup>Disruption in normal processes due to COVID-19 are reflected in SFY 2020 and in SFY 2021 data.

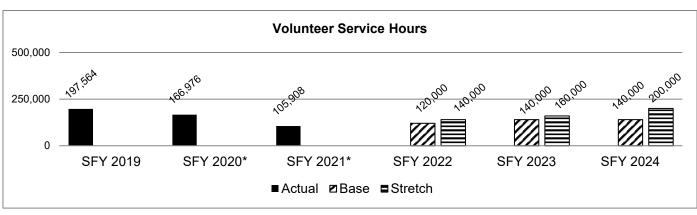
<sup>\*</sup>Disruption in normal processes due to COVID-19 are reflected in SFY 2021 data.

Department: Social Services HB Section(s): 11.140

**Program Name: Community Partnerships** 

Program is found in the following core budget(s): Community Partnerships

#### 2c. Provide a measure(s) of the program's impact.

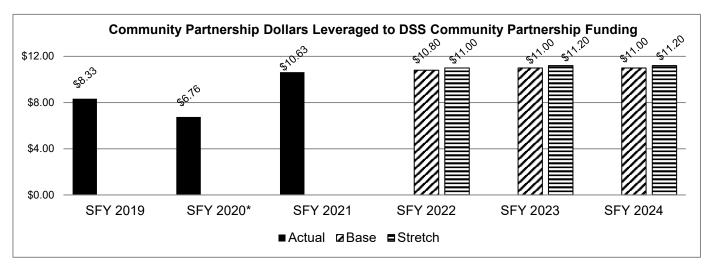


Note: The value of volunteer hours is over \$4.5 million, at a rate of \$27.20/hour by Independent Sector Report (2020).

As programs ebb and flow, so do the number of volunteers.

\*Disruption in normal processes due to COVID-19 are reflected in the SFY 2020 and in SFY 2021 data.

# 2d. Provide a measure(s) of the program's efficiency.



Note: For every \$1 received, Community Partnerships are able to leverage \$10.63 back into the community through in-kind donations, local investment dollars, participant fees, and other state and federal funding.

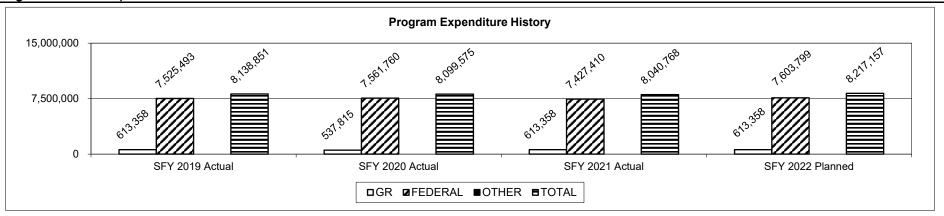
\*SFY 2020 decrease is attributed to COVID-19.

Department: Social Services HB Section(s): 11.140

**Program Name: Community Partnerships** 

Program is found in the following core budget(s): Community Partnerships

3. Provide actual expenditures for the prior three fiscal years and planned expenditures for the current fiscal year. (Note: Amounts do not include fringe benefit costs.)



SFY 2022 Planned expenditures are net of reverted.

## 4. What are the sources of the "Other " funds?

N/A

5. What is the authorization for this program, i.e., federal or state statute, etc.? (Include the federal program number, if applicable.)

State Statute: HB 11 (DSS Appropriations bill)

6. Are there federal matching requirements? If yes, please explain.

No.

7. Is this a federally mandated program? If yes, please explain.

No.

# **Community Partnership Organizations**

## Area Resources for Community and Human Services (ARCHS)

FY 2022 Amount \$1,785,714

FY 2022 Amount \$153,129

FY 2022 Amount \$247,039

(St. Louis City and County)

The Humboldt Building 539 N. Grand, 6<sup>th</sup> Floor St. Louis, MO 63103 **Phone:** (314) 534-0022 **Fax:** (314) 534-0055

Web Site: www.stlarchs.org

**Butler County Community Resource Council** 

644 Charles Street
Poplar Bluff, MO 63901
Phone: (573) 776-7830
Fax: (573) 776-6130
Web Site: www.thecrc.org

**Community Partnership of Southeast Missouri** 

(Cape Girardeau County)

40 S. Sprigg Street Cape Girardeau, MO 63703 **Phone:** (573) 651-3747 **Fax:** (573) 651-3646

Web Site: www.cpsemo.org

Community Partnership of the Ozarks

(Greene County)

330 N. Jefferson Avenue Springfield, MO 65806 **Phone:** (417) 888-2020 **Fax:** (417) 888-2322

Web Site: www.cpozarks.org

FY 2022 Amount \$583,167

**Dunklin County Caring Council** 

311 Kennett Street Kennett, MO 63857

**Phone:** (573) 717-1158 **Fax:** (573) 717-1825

Web site: www.caringcouncil.org

Families and Communities Together

(Marion County)
4 Melgrove Lane
Hannibal, MO 63401
Phone: (573) 221-2285
Fax: (573) 221-1606

Web Site: www.mcfact.org

**Jefferson County Community Partnership** 

3875 Plass Road Bldg. A Festus. MO 63028

Phone: (636) 465-0983 Ext. 105

Fax: (636) 465-0987 Web Site: www.jccp.org

**Local Investment Commission (LINC)** 

(Jackson County)

3100 Broadway, Suite 1100 Kansas City, MO 64111-2513 **Phone:** (816) 889-5050

Fax: (816) 889-5058
Web Site: www.kclinc.org

**Mississippi County Interagency Council** 

603 Garfield

East Prairie, MO 63845 **Phone:** (573) 683-7551 **Fax:** (573) 683-7591

Web Site: www.mccaring.org

FY 2022 Amount \$166,751

FY 2022 Amount \$131,375

FY 2022 Amount \$283,569

FY 2022 Amount \$1,979,233

FY 2022 Amount \$111,479

**New Madrid County Human Resources Council** 

420 Virginia Avenue New Madrid, MO 63869

**Phone:** (573) 748-2778 or (573) 748-2708

**Fax:** (573) 748-2467

Web Site: www.nmcfamilyresourcecenter.com

Northeast Missouri Caring Communities, Inc.

(Knox and Schuyler Counties)

PO Box 338

Lancaster, MO 63548

(Above is the mailing address for both)

Actual Location: 106 E. Jackson, Lancaster, MO 63548

**Phone:** (660) 457-3535 or (660) 457-3538

**Fax:** (660) 457-3838

Web Site: www.nemocc.org

**Pemiscot County Initiative Network (PIN)** 

711 West 3rd Street, PO Box 1114

Caruthersville, MO 63830 **Phone:** (573) 333-5301 X 231

**Fax:** (573) 333-2160

**Pettis County Community Partnership** 

1400 S. Limit Suite 29 Sedalia, MO 65301 **Phone:** (660) 827-0560 **Fax:** (660) 827-0633

Web Site: www.pettiscommunitypartners.com

**The Community Partnership** 

(Phelps County) 1101 Hauck Drive Rolla, MO 65401

**Phone:** (573) 368-2849 **Fax:** (573) 368-3911

Web Site: www.thecommunitypartnership.org

FY 2022 Amount \$135,976

FY 2022 Amount \$168,338

FY 2022 Amount \$131,672

FY 2022 Amount \$227.327

FY 2022 Amount \$129,075

Randolph County Caring Community Partnership

101 West Coates, 2<sup>nd</sup> Floor

PO Box 653

Moberly, MO 65270 **Phone:** (660) 263-7173 **Fax:** (660) 263-7244

Web Site: www.rccaringcomm.org

**Ripley County Caring Community Partnership** 

209 W. Highway Street Doniphan, MO 63935 **Phone:** (573) 996-7980 **Fax:** (573) 996-4662

Web Site: www.ripleycountypartnership.com

St. Francois County Community Partnership

1101 Weber Rd, Suite 202 Farmington, MO 63640

**Phone:** (573) 760-0212 or (573) 431-3173

Fax: (573) 431-0451
Web Site: www.sfccp.org

St. Joseph Youth Alliance

(Buchanan County) 5223 Mitchell Avenue St. Joseph, MO 64507 Phone: (816) 232-0050 Fax: (816) 390-8536

Web Site: www.youth-alliance.org

The state of the s

The Alliance of Southwest Missouri

(Jasper and Newton Counties)

1601 S Wall Avenue Joplin, MO 64804 **Phone:** (417) 782-9899

Fax: (417) 782-4337

Web Site: www.theallianceofswmo.org

FY 2022 Amount \$350,952

FY 2022 Amount \$125,386

FY 2022 Amount \$117,080

FY 2022 Amount \$125,873

FY 2022 Amount \$288,463

## Washington County Community 2000 Partnership

212 E. Jefferson Street Potosi, MO 63664

**Phone:** (573) 438-8555 **Fax:** (573) 438-9233

Web Site: www.wcpartnership.com

## Caring Communities, Inc. (dba) The Family and Community Trust

114 E. High Street #B Jefferson City, MO 65101 **Phone:** (573) 636-6300 **Fax:** (573) 632-2499

Web Site: www.mofact.org

Total Contracts: \$7,721,461

FY 2022 Amount \$125,241

FY 2022 Amount \$354,622

**Note:** The contract amounts do not include Community Initiative contracts as they are subject to change during the fiscal year.

#### **CORE DECISION ITEM**

Department: Social Services Budget Unit: 90055C

**Division: Family Support** 

Core: Community Partnerships- Operation Restart HB Section: 11.140

## 1. CORE FINANCIAL SUMMARY

		FY 2023 Budge	et Request			FY 2	2023 Governor's	Recommendatio	n
	GR	Federal	Other	Total		GR	Federal	Other	Total
PS	0	0	0	0	PS	0	0	0	0
EE	0	0	0	0	EE	0	0	0	0
PSD	0	0	0	0	PSD	0	0	0	0
TRF	0	0	0	0	TRF	0	0	0	0
Total	0	0	0	0	Total	0	0	0	0
FTE	0.00	0.00	0.00	0.00	FTE	0.00	0.00	0.00	0.00

Est. Fringe	0	0	0	0
Note: Fringes	s budgeted in Hoเ	ise Bill 5 except fo	or certain fringes	budgeted
directly to Mo	DOT, Highway Pa	atrol, and Conserv	ation.	

	Est. Fringe	0	0	0	0				
Note: Fringes budgeted in House Bill 5 except for certain fringes budgeted									
	directly to Mol	DOT, Highway Pa	atrol, and Conser	vation.					

Other Funds: N/A

Other Funds: N/A

## 2. CORE DESCRIPTION

The Department of Social Services, Family Support Division partners with Area Resources for Community and Human Services (ARCHS) to administer Operation Restart (Youth Build Works) to help under-served youth, ages eighteen to twenty-four.

## 3. PROGRAM LISTING (list programs included in this core funding)

**Operation Restart** 

#### **CORE DECISION ITEM**

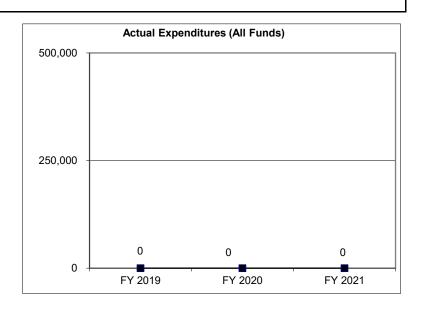
Department: Social Services Budget Unit: 90055C

**Division: Family Support** 

Core: Community Partnerships- Operation Restart HB Section: 11.140

#### 4. FINANCIAL HISTORY

	FY 2019 Actual	FY 2020 Actual	FY 2021 Actual	FY 2022 Current Yr.
Appropriation (All Funds)	0	0	0	400,000
Less Reverted (All Funds)	0	0	0	(3,000)
Less Restricted (All Funds)	0	0	0	0
Budget Authority (All Funds)	0	0	0	397,000
Actual Expenditures (All Funds)	0	0	0	N/A
Unexpended (All Funds)	0	0	0	N/A
Unexpended, by Fund:				
General Revenue	0	0	0	N/A
Federal	0	0	0	N/A
Other	0	0	0	N/A <b>(1)</b>



Reverted includes the statutory three- percent reserve (when applicable).

Restricted includes any Governor's Expenditure Restriction (when applicable).

#### **NOTES:**

(1) FY 2022 - One-time funding for Operation Restart in the amount of \$400,000 (\$100,000 GR; \$300,000 FF) was granted in the Community Partnership core.

<sup>\*</sup>Current Year restricted amount is as of January 15, 2022.

Department: Social Services HB Section(s): 11.140

**Program Name: Operation Restart** 

Program is found in the following core budget(s): Community Partnerships

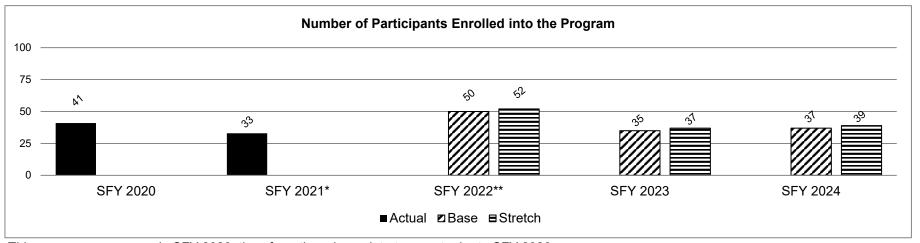
## 1a. What strategic priority does this program address?

Build and engage community resources to support families in need

#### 1b. What does this program do?

The Department of Social Services, Family Support Division partners with Area Resources for Community and Human Service (ARCHS) to administer Operation Restart (Youth Build Works) to help under-served youth, ages eighteen to twenty-four. Youth will obtain life skills and gainful employment by developing into ethical young leaders that take responsibility for their families and communities. They will also work to change the condition of poverty through civic engagement in the St. Louis area.

#### 2a. Provide an activity measure(s) for the program.



<sup>\*</sup>In SFY 2021, there was a decrease due to the COVID-19 pandemic.

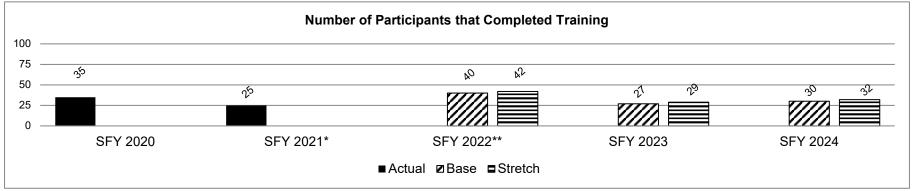
<sup>\*\*</sup>SFY 2022 projections reflects one-time increased funding for this program.

Department: Social Services HB Section(s): 11.140

**Program Name: Operation Restart** 

Program is found in the following core budget(s): Community Partnerships

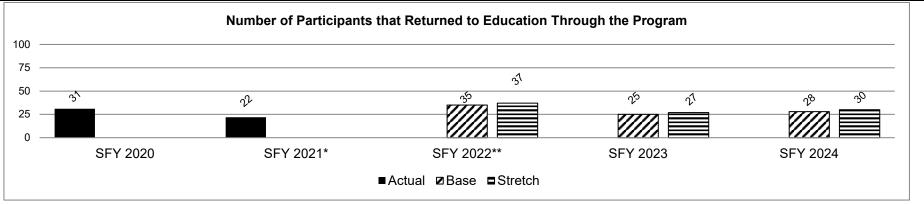
## 2b. Provide a measure(s) of the program's quality.



This was a new measure in SFY 2020; therefore, there is no data to report prior to SFY 2020.

\*\*SFY 2022 projection reflects one-time increased funding for this program.

# 2c. Provide a measure(s) of the program's impact.



<sup>\*</sup>In SFY 2021, there was a decrease due to the COVID-19 pandemic.

<sup>\*</sup>In SFY 2021, there was a decrease due to the COVID-19 pandemic.


<sup>\*\*</sup>SFY 2022 projection reflects one-time increased funding for this program.

Department: Social Services HB Section(s): 11.140

**Program Name: Operation Restart** 

Program is found in the following core budget(s): Community Partnerships

## 2d. Provide a measure(s) of the program's efficiency.



<sup>\*</sup>In SFY 2021, there was a decrease due to the COVID-19 pandemic.

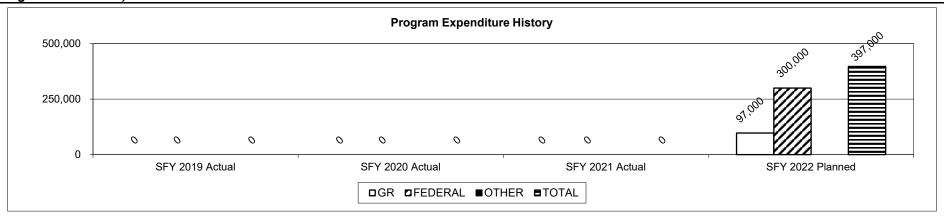
<sup>\*\*</sup>SFY 2022 projection reflects one-time increased funding for this program.

Department: Social Services HB Section(s): 11.140

**Program Name: Operation Restart** 

Program is found in the following core budget(s): Community Partnerships

# 3. Provide actual expenditures for the prior three fiscal years and planned expenditures for the current fiscal year. (Note: Amounts do not include fringe benefit costs.)



SFY 2022 Planned expenditures are net of reverted.

### 4. What are the sources of the "Other " funds?

N/A

## 5. What is the authorization for this program, i.e., federal or state statute, etc.? (Include the federal program number, if applicable.)

State statute: Section 208.040, RSMo. Federal law: PL 104-193 and PRWORA of 1996

## 6. Are there federal matching requirements? If yes, please explain.

There is a state Maintenance of Effort (MOE) required to earn the TANF block grant. Expenditures from other programs also provide state MOE required to earn the TANF block grant.

## 7. Is this a federally mandated program? If yes, please explain.

No.

#### **CORE DECISION ITEM**

Department: Social Services

Budget Unit: 90056C

**Division: Family Support** 

Core: Missouri Mentoring Partnership

**HB Section:** 11.140

# 1. CORE FINANCIAL SUMMARY

		FY 2023 Budg	et Request			FY 2023 Governor's Recommendation			
	GR	Federal	Other	Total		GR	Federal	Other	Total
PS	0	0	0	0	PS	0	0	0	0
EE	0	0	0	0	EE	0	0	0	0
PSD	0	1,443,700	0	1,443,700	PSD	0	1,443,700	0	1,443,700
TRF	0	0	0	0	TRF	0	0	0	0
Total	0	1,443,700	0	1,443,700	Total	0	1,443,700	0	1,443,700
FTE	0.00	0.00	0.00	0.00	FTE	0.00	0.00	0.00	0.00
Est Eringe	0.1	0.1	0.1	0	Est Fringe	0.1	0.1	0.1	0

Note: Fringe | 0 | 0 | 0 | 0 | 0 | Note: Fringes budgeted in House Bill 5 except for certain fringes budgeted directly to MoDOT, Highway Patrol, and Conservation.

| Est. Fringe | 0 | 0 | 0 | 0 | Note: Fringes budgeted in House Bill 5 except for certain fringes budgeted directly to MoDOT, Highway Patrol, and Conservation.

Other Funds: N/A Other Funds: N/A

## 2. CORE DESCRIPTION

The appropriation provides funding to support a preventative intervention program, a worksite program, young parent mentoring support, and training for youth at risk of entering the public assistance or justice system.

# 3. PROGRAM LISTING (list programs included in this core funding)

Missouri Mentoring Partnership

#### **CORE DECISION ITEM**

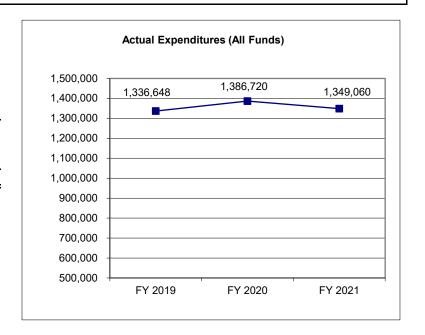
Department: Social Services Budget Unit: 90056C

**Division: Family Support** 

Core: Missouri Mentoring Partnership HB Section: 11.140

## 4. FINANCIAL HISTORY

	FY 2019 Actual	FY 2020 Actual	FY 2021 Actual	FY 2022 Current Yr.
Appropriation (All Funds)	1,443,700	1,443,700	1,443,700	1,443,700
Less Reverted (All Funds)	0	0	0	0
Less Restricted (All Funds)	0	0	0	0
Budget Authority (All Funds)	1,443,700	1,443,700	1,443,700	1,443,700
Actual Expenditures (All Funds)	1,336,648	1,386,720	1,349,060	N/A
Unexpended (All Funds)	107,052	56,980	94,640	N/A
Unexpended, by Fund:				
General Revenue	0	0	0	N/A
Federal	107,052	56,980	94,640	N/A
Other	0	0	0	N/A
	(1)			



Reverted includes the statutory three- percent reserve (when applicable).

Restricted includes any Governor's Expenditure Restriction (when applicable).

#### **NOTES:**

(1) FY 2019 - Not all funds were allocated, as not all partnerships submitted proposals for services, which resulted in lapse.

<sup>\*</sup>Current year restricted amount is as of January 15, 2022...

## **CORE RECONCILIATION DETAIL**

# DEPARTMENT OF SOCIAL SERVICES MO MENTORING PARTNERSHIP

## **5. CORE RECONCILIATION DETAIL**

	Budget Class	FTE	GR		Federal	Other		Total	E
TAFP AFTER VETOES									
	PD	0.00		0	1,443,700		0	1,443,700	)
	Total	0.00		0	1,443,700		0	1,443,700	)
DEPARTMENT CORE REQUEST									
	PD	0.00		0	1,443,700		0	1,443,700	)
	Total	0.00		0	1,443,700		0	1,443,700	- ) -
GOVERNOR'S RECOMMENDED	CORE								_
	PD	0.00		0	1,443,700		0	1,443,700	)
	Total	0.00		0	1,443,700		0	1,443,700	

# **DECISION ITEM SUMMARY**

Budget Unit								
Decision Item	FY 2021	FY 2021	FY 2022	FY 2022	FY 2023	FY 2023	GOV AS	GOV AS
Budget Object Summary	ACTUAL	ACTUAL	BUDGET	BUDGET	DEPT REQ	DEPT REQ	AMENDED REC	AMENDED REC
Fund	DOLLAR	FTE	DOLLAR	FTE	DOLLAR	FTE	DOLLAR	FTE
MO MENTORING PARTNERSHIP								
CORE								
PROGRAM-SPECIFIC								
TEMP ASSIST NEEDY FAM FEDERAL	472,171	0.00	508,700	0.00	508,700	0.00	508,700	0.00
DEPT OF SOC SERV FEDERAL & OTH	876,889	0.00	935,000	0.00	935,000	0.00	935,000	0.00
TOTAL - PD	1,349,060	0.00	1,443,700	0.00	1,443,700	0.00	1,443,700	0.00
TOTAL	1,349,060	0.00	1,443,700	0.00	1,443,700	0.00	1,443,700	0.00
GRAND TOTAL	\$1,349,060	0.00	\$1,443,700	0.00	\$1,443,700	0.00	\$1,443,700	0.00

im\_disummary

# **DECISION ITEM DETAIL**

Budget Unit	FY 2021	FY 2021	FY 2022	FY 2022	FY 2023	FY 2023	GOV AS	GOV AS
Decision Item	ACTUAL	ACTUAL	BUDGET	BUDGET	DEPT REQ	DEPT REQ	AMENDED REC	AMENDED REC
Budget Object Class	DOLLAR	FTE	DOLLAR	FTE	DOLLAR	FTE	DOLLAR	FTE
MO MENTORING PARTNERSHIP								
CORE								
PROGRAM DISTRIBUTIONS	1,349,060	0.00	1,443,700	0.00	1,443,700	0.00	1,443,700	0.00
TOTAL - PD	1,349,060	0.00	1,443,700	0.00	1,443,700	0.00	1,443,700	0.00
GRAND TOTAL	\$1,349,060	0.00	\$1,443,700	0.00	\$1,443,700	0.00	\$1,443,700	0.00
GENERAL REVENUE	\$0	0.00	\$0	0.00	\$0	0.00	\$0	0.00
FEDERAL FUNDS	\$1,349,060	0.00	\$1,443,700	0.00	\$1,443,700	0.00	\$1,443,700	0.00
OTHER FUNDS	\$0	0.00	\$0	0.00	\$0	0.00	\$0	0.00

Department: Social Services HB Section(s): 11.140

Program Name: Missouri Mentoring Partnership

Program is found in the following core budget(s): Missouri Mentoring Partnership

#### 1a. What strategic priority does this program address?

Build and engage community resources to support families in need

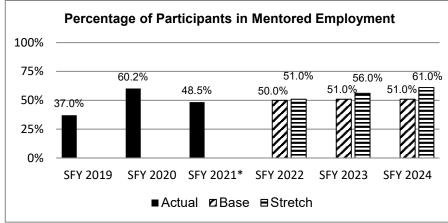
## 1b. What does this program do?

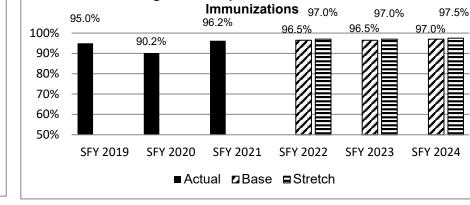
The Department of Social Services partners with the Family and Community Trust (FACT), Community Partnerships, non-profit agencies, and Missouri State University to implement the Missouri Mentoring Partnership (MMP) program. This program helps youth between 16 and 26 years of age at high risk of entering the public assistance or juvenile justice systems by offering mentoring programs that provide guidance to youth through worksite and young parent mentoring programs.

The Missouri Mentoring Partnership mentoring programs operate with two types of mentors: worksite program mentors and young parent mentors. Worksite mentors provide guidance and encourage hands-on experiences in dealing with real world problems participants may encounter in the world of work and help develop a vision for their future. Young parent mentors are mature, adult mothers who are paired with pregnant young moms or new young parents. They provide the youth with a model to help the young mother become the best parent possible, and help the young parent learn proper, practical parenting and coping skills for dealing with a new baby.

Mid-year during FY 2020, FACT with the MMP sites, went through an extensive review of site data gathering and the measures used in MMP. Significant changes were made to the measures to more accurately measure results.

#### 2a. Provide an activity measure(s) for the program.





Percentage of Participants' Children with Current

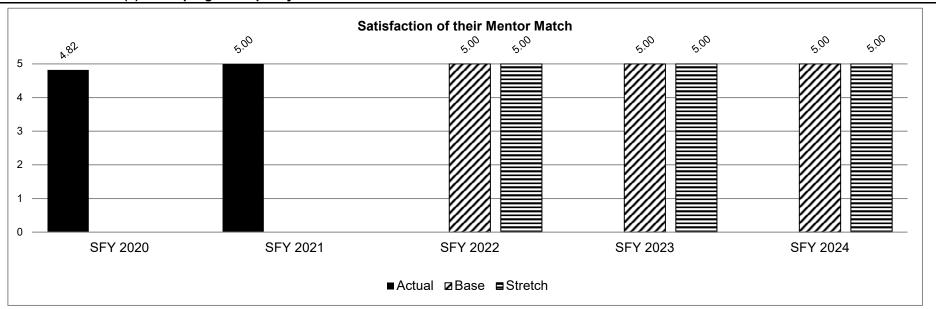
<sup>\*</sup>In SFY 2021, there was a decrease due to the COVID-19 pandemic.

Department: Social Services HB Section(s): 11.140

Program Name: Missouri Mentoring Partnership

Program is found in the following core budget(s): Missouri Mentoring Partnership

## 2b. Provide a measure(s) of the program's quality.



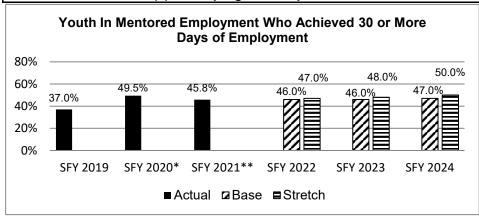
Satisfaction is measured using a survey given to Missouri Mentoring clients to determine the quality of their work site and young parent programs. The chart above shows client responses, with 5 being very satisfied and 1 being very dissatisfied. This was a new measure in SFY 2020; therefore, there is no data prior to SFY 2020.

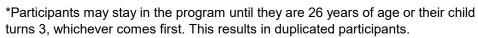
Department: Social Services HB Section(s): 11.140

Program Name: Missouri Mentoring Partnership

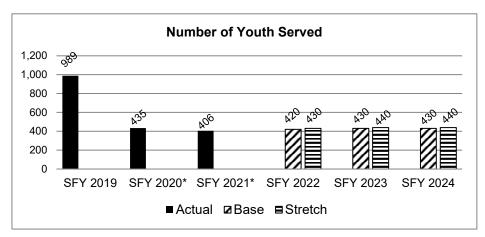
Program is found in the following core budget(s): Missouri Mentoring Partnership

#### 2c. Provide a measure(s) of the program's impact.

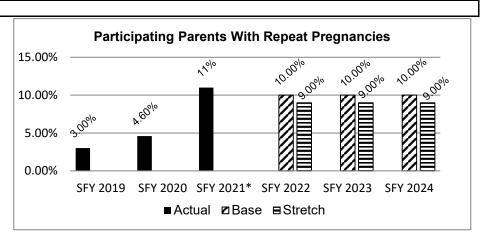




\*\*In SFY 2021, there was a decrease due to the COVID-19 pandemic.



<sup>\*</sup>In SFY 2020 and SFY 2021, the COVID-19 pandemic impacted activities and outcomes.



Prior year actuals were updated to reflect more accurate data.

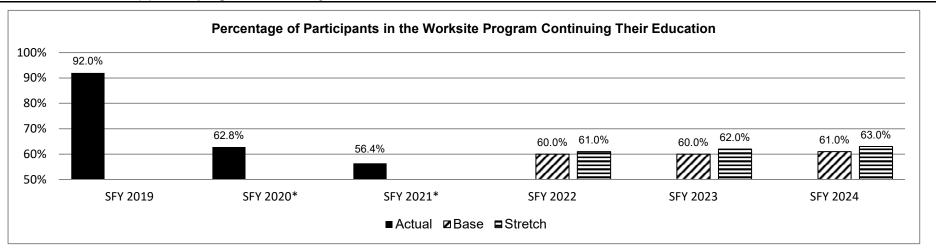
<sup>\*</sup>SFY 2021 increase is believed to be related to the COVID-19 pandemic.

Department: Social Services HB Section(s): 11.140

Program Name: Missouri Mentoring Partnership

Program is found in the following core budget(s): Missouri Mentoring Partnership

## 2d. Provide a measure(s) of the program's efficiency.



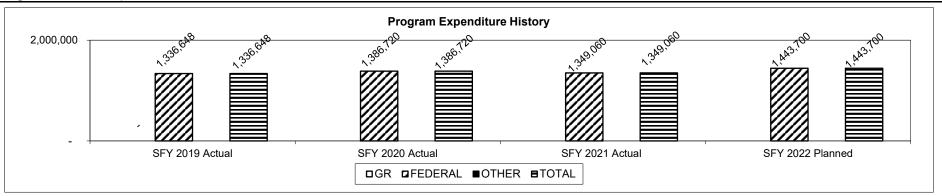
<sup>\*</sup>In SFY 2020 and SFY 2021, the COVID-19 pandemic impacted activities and outcomes.

Department: Social Services HB Section(s): 11.140

Program Name: Missouri Mentoring Partnership

Program is found in the following core budget(s): Missouri Mentoring Partnership

# 3. Provide actual expenditures for the prior three fiscal years and planned expenditures for the current fiscal year. (Note: Amounts do not include fringe benefit costs.)



#### 4. What are the sources of the "Other " funds?

N/A

# 5. What is the authorization for this program, i.e., federal or state statute, etc.? (Include the federal program number, if applicable.)

State Statute: HB 11 (DSS Appropriation bill)

## 6. Are there federal matching requirements? If yes, please explain.

Expenditures are claimed to the Title IV-B Grant Promoting Safe and Stable Families (75% FF and 25% State Match). The requirement is met by expenditures from other appropriations.

## 7. Is this a federally mandated program? If yes, please explain.

No.

## **Missouri Mentoring Organizations**

**Butler County Community Resource Council** 

Contact: Rebeca Pacheco, Executive Director SFY 2022 MMP Amount: \$136,385

644 Charles Street Poplar Bluff, MO 63901 **Phone:** (573) 776-7830 X4

**Community Partnership of Southeast Missouri** 

(Cape Girardeau County) SFY 2022 MMP Amount: \$140,047

Contact: Melissa Stickel, Executive Director

40 S. Sprigg Street

Cape Girardeau, MO 63703 **Phone:** (573) 651-3747 X103

FACT (Caring Communities, Inc.)

Contact: Bill Dent, Executive Director SFY 2022 MMP Amount: \$37,305

114 E. High Street #B Jefferson City, MO 65101 **Phone:** (573) 636-6300

**New Madrid County Human Resources Council** 

Contact: Tonya Vannasdall, Executive Director SFY 2022 MMP Amount: \$108,038

420 Virginia Avenue New Madrid, MO 63869

**Phone:** (573) 748-2778 or (573) 748-2708

**Pemiscot County Initiative Network (PIN)** 

Contact: David Fullhart, Director

711 West 3rd Street, PO Box 1114

SFY 2022 MMP Amount: \$101,386

Caruthersville, MO 63830 **Phone:** (573) 333-5301 X231

**Randolph County Caring Community Partnership** 

(Serving Boone County)

Contact: Brian Williams, Executive Director SFY 2022 MMP Amount: \$114,802

101 West Coates, 2<sup>nd</sup> Floor

PO Box 653

Moberly, MO 65270 Phone: (660) 263-7173

St. Joseph Youth Alliance

(Buchanan County) SFY 2022 MMP Amount: \$131,260

Contact: Robin Hammond, Director

5223 Mitchell Avenue St. Joseph, MO 64507 **Phone:** (816) 232-0050

**The Community Partnership** 

(Phelps County) SFY 2022 MMP Amount: \$176,915

Contact: Jean Darnell, Executive Director

1101 Hauck Drive Rolla, MO 65401

Phone: (573) 368-2849

**Family Forward** 

Contact: Greg Echele, Executive Director SFY 2022 MMP Amount: \$332,587

3309 South Kingshighway Blvd.

St. Louis, MO 63139 **Phone:** (314) 534-9350

**Missouri State University SFY 2022 MMP Amount: \$164,975** 

901 S. National Avenue Springfield, MO 65897

**Phone:** (417) 836-5972

**Total MO Mentoring Contracts: \$1,443,700** 

**Department: Social Services** 

**Budget Unit:** 90059C

**Division: Family Support Core: Adolescent Program** 

**HB Section:** 11.140

# 1. CORE FINANCIAL SUMMARY

		FY 2023 Budge	et Request			FY 2	023 Governor's	Recommendatio	n
	GR	Federal	Other	Total		GR	Federal	Other	Total
PS	0	0	0	0	PS	0	0	0	0
EE	0	0	0	0	EE	0	0	0	0
PSD	0	600,000	0	600,000	PSD	0	600,000	0	600,000
TRF	0	0	0	0	TRF	0	0	0	0
Total	0	600,000	0	600,000	Total	0	600,000	0	600,000
FTE	0.00	0.00	0.00	0.00	FTE	0.00	0.00	0.00	0.00
Est. Fringe	0	0	0	0	Est. Fringe	0	0	0	0
Note: Fringes be	udgeted in House	Bill 5 except for o	certain fringes bu	dgeted directly	Note: Fringes	budgeted in Hous	se Bill 5 except fo	r certain fringes b	oudgeted
to Ma DOT Link		<b> </b>		-	11	OT 11:-1		- 11	

to MoDOT, Highway Patrol, and Conservation.

directly to MoDOT, Highway Patrol, and Conservation.

Other Funds: N/A Other Funds: N/A

# 2. CORE DESCRIPTION

This appropriation funds the Adolescent Mentoring Program to prevent and reduce the incidence of out-of-wedlock pregnancies, and to encourage the formation and maintenance of two-parent families.

# 3. PROGRAM LISTING (list programs included in this core funding)

Adolescent Program

Department: Social Services Budget Unit: 90059C

Division: Family Support

Core: Adolescent Program

HB Section: 11.140

# 4. FINANCIAL HISTORY

	FY 2019 Actual	FY 2020 Actual	FY 2021 Actual	FY 2022 Current Yr.
Appropriation (All Funds)	600,000	600,000	600,000	600,000
Less Reverted (All Funds)	0	0	0	0
Less Restricted (All Funds)	0	0	0	0
Budget Authority (All Funds)	600,000	600,000	600,000	600,000
Actual Expenditures (All Funds)	600,000	450,000	300,000	N/A
Unexpended (All Funds)	0	150,000	300,000	N/A
Unexpended, by Fund:				
General Revenue	0	0	0	N/A
Federal	0	150,000	300,000	N/A
Other	0	0	0	N/A

Actual Expenditures (All Funds)

600,000

600,000

400,000

FY 2019

FY 2020

FY 2021

#### **NOTES:**

<sup>\*</sup>Current year restricted amount is as of January 15, 2022.
Reverted includes the statutory three- percent reserve (when applicable).
Restricted includes any Governor's Expenditure Restriction (when applicable).

# **CORE RECONCILIATION DETAIL**

# DEPARTMENT OF SOCIAL SERVICES ADOLESCENT PROGRAM

# **5. CORE RECONCILIATION DETAIL**

	Budget Class	FTE	GR		Federal	Other		Total	E>
TAFP AFTER VETOES									
	PD	0.00		0	600,000		0	600,000	)
	Total	0.00		0	600,000		0	600,000	)
DEPARTMENT CORE REQUEST									
	PD	0.00		0	600,000		0	600,000	)
	Total	0.00		0	600,000		0	600,000	- ) =
GOVERNOR'S RECOMMENDED	CORE								
	PD	0.00		0	600,000		0	600,000	)
	Total	0.00		0	600,000		0	600,000	<u> </u>

# **DECISION ITEM SUMMARY**

Budget Unit								
Decision Item	FY 2021	FY 2021	FY 2022	FY 2022	FY 2023	FY 2023	GOV AS	GOV AS
Budget Object Summary	ACTUAL	ACTUAL	BUDGET	BUDGET	DEPT REQ	DEPT REQ	AMENDED REC	AMENDED REC
Fund	DOLLAR	FTE	DOLLAR	FTE	DOLLAR	FTE	DOLLAR	FTE
ADOLESCENT PROGRAM								
CORE								
PROGRAM-SPECIFIC								
TEMP ASSIST NEEDY FAM FEDERAL	300,000	0.00	600,000	0.00	600,000	0.00	600,000	0.00
TOTAL - PD	300,000	0.00	600,000	0.00	600,000	0.00	600,000	0.00
TOTAL	300,000	0.00	600,000	0.00	600,000	0.00	600,000	0.00
GRAND TOTAL	\$300,000	0.00	\$600,000	0.00	\$600,000	0.00	\$600,000	0.00

im\_disummary

# DECISION ITEM DETAIL

Budget Unit Decision Item	FY 2021 ACTUAL	FY 2021 ACTUAL	FY 2022 BUDGET	FY 2022 BUDGET	FY 2023 DEPT REQ	FY 2023 DEPT REQ	GOV AS AMENDED REC	GOV AS AMENDED REC
Budget Object Class	DOLLAR	FTE	DOLLAR	FTE	DOLLAR	FTE	DOLLAR	FTE FTE
ADOLESCENT PROGRAM								
CORE								
PROGRAM DISTRIBUTIONS	300,000	0.00	600,000	0.00	600,000	0.00	600,000	0.00
TOTAL - PD	300,000	0.00	600,000	0.00	600,000	0.00	600,000	0.00
GRAND TOTAL	\$300,000	0.00	\$600,000	0.00	\$600,000	0.00	\$600,000	0.00
GENERAL REVENUE	\$0	0.00	\$0	0.00	\$0	0.00	\$0	0.00
FEDERAL FUNDS	\$300,000	0.00	\$600,000	0.00	\$600,000	0.00	\$600,000	0.00
OTHER FUNDS	\$0	0.00	\$0	0.00	\$0	0.00	\$0	0.00

Department: Social Services HB Section(s): 11.140

**Program Name: Adolescent Program** 

Program is found in the following core budget(s): Adolescent Program

#### 1a. What strategic priority does this program address?

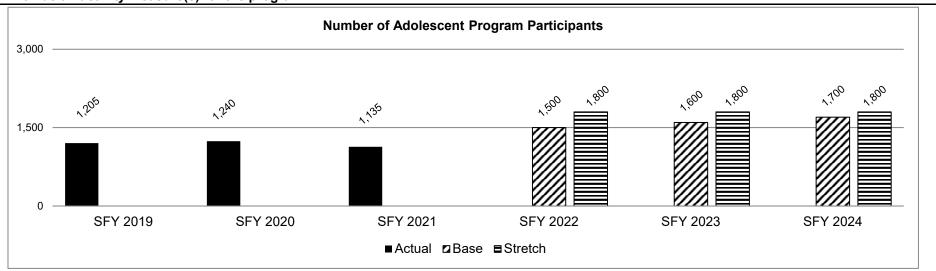
Build and engage community resources to support families in need

# 1b. What does this program do?

The Department of Social Services, Family Support Division partners with the Missouri Alliance of Boys and Girls Club to help adolescent boys and girls ages 11-14 understand healthy relationships, how to respect one another in their lives, and the responsibility that parenthood brings by building self-esteem through positive outlets, with programs aimed at reducing out-of-wedlock pregnancies.

The Adolescent Program targets boys and girls ages 11-14 who are not yet fathers and mothers. Upon completion of the Adolescent Program, the participants should have a better understanding of the physical changes occurring in their bodies, coping skills for dealing with them, understanding healthy relationships, increased respect for authority and respect for individuals in their lives, understanding the responsibility that parenthood brings, taking responsibility for the decisions that they make as it relates to planning for the future, and increased ability for dealing with peer pressure. The program promotes the reduction of out of wedlock pregnancies and improving self-esteem through positive outlets. Connecting the participants to positive, supportive, and caring role models helps improve the likelihood that such behaviors will be improved, and that the lives of the participants will be positively affected. These programs are being provided in the following eighteen counties: Benton, Boone, Butler, Cape Girardeau, Cole, Greene, Howell, Jackson, Jasper, Johnson, Oregon, Pettis, Pulaski, Saint Charles, Saint Louis, Scott, Stone, and Taney.

# 2a. Provide an activity measure(s) for the program.

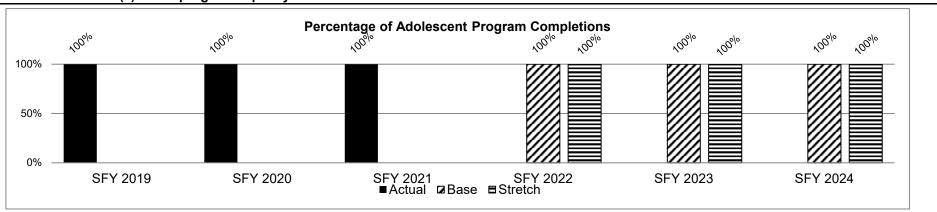


Department: Social Services HB Section(s): 11.140

**Program Name: Adolescent Program** 

Program is found in the following core budget(s): Adolescent Program

#### 2b. Provide a measure(s) of the program's quality.

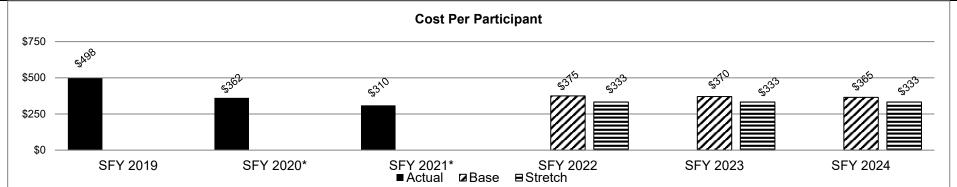


### 2c. Provide a measure(s) of the program's impact.

The overall goal of the Adolescent Program is to prevent teen out-of-wedlock pregnancies. From FY 2013 through FY 2021, the number of reported pregnancies has been **zero** among youth participating in the program ages 11-14, for a 100% success rate.

In SFY 2021, 100% of the Adolescent Program participants reported an increase in self-esteem and self-control.

# 2d. Provide a measure(s) of the program's efficiency.



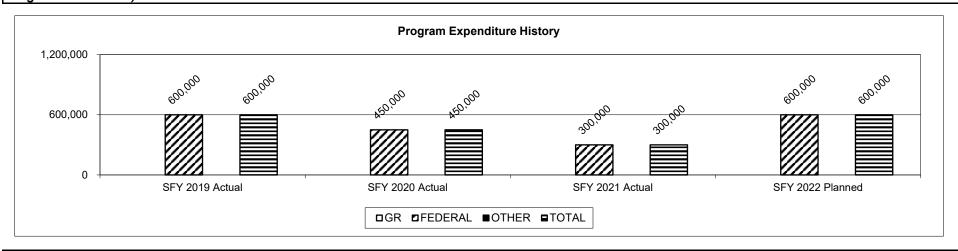
<sup>\*</sup>SFY 2020 and SFY 2021 reflect a decrease due to COVID-19 pandemic.

Department: Social Services HB Section(s): 11.140

**Program Name: Adolescent Program** 

Program is found in the following core budget(s): Adolescent Program

# 3. Provide actual expenditures for the prior three fiscal years and planned expenditures for the current fiscal year. (Note: Amounts do not include fringe benefit costs.)



#### 4. What are the sources of the "Other " funds?

N/A

# 5. What is the authorization for this program, i.e., federal or state statute, etc.? (Include the federal program number, if applicable.)

Federal: Section 260.31 Preamble Discussion at 64 FR 17754-63; P.L. 104-193 known as PRWORA of 1996. State: House Bill 11 (DSS Appropriations bill).

# 6. Are there federal matching requirements? If yes, please explain.

There is a state Maintenance of Effort (MOE) required to earn the TANF block grant. Expenditures from other programs also provide state MOE required to earn the TANF block grant.

# 7. Is this a federally mandated program? If yes, please explain.

No.

Department: Social Services Budget Unit:

**Division: Family Support** 

Core: Food Nutrition HB Section: 11.145

#### 1. CORE FINANCIAL SUMMARY

		FY 2023 Budg	et Request			FY 2	023 Governor's	Recommendation	on
	GR	Federal	Other	Total		GR	Federal	Other	Total
PS	0	0	0	0	PS	0	0	0	0
EE	0	14,193,755	0	14,193,755	EE	0	14,193,755	0	14,193,755
PSD	0	150,000	0	150,000	PSD	0	150,000	0	150,000
TRF	0	0	0	0	TRF	0	0	0	0
Total	0	14,343,755	0	14,343,755	Total	0	14,343,755	0	14,343,755
FTE	0.00	0.00	0.00	0.00	FTE	0.00	0.00	0.00	0.00
Est. Fringe	0	0	0	0	Est. Fringe	0	0	0	0

Note: Fringes budgeted in House Bill 5 except for certain fringes budgeted directly to MoDOT, Highway Patrol, and Conservation.

Note: Fringes budgeted in House Bill 5 except for certain fringes budgeted directly to MoDOT, Highway Patrol, and Conservation.

90057C

Other Funds: N/A Other Funds: N/A

#### 2. CORE DESCRIPTION

This appropriation provides funding for the Food Nutrition Program (FNP) which is known nationally as Supplemental Nutrition Assistance Program Education (SNAP-Ed) and SNAP Outreach.

SNAP-Ed provides information on nutrition, physical activity, food safety, and food budgeting education to SNAP eligible individuals, especially women; people with children in the home; at risk, pregnant, and parenting teens; youth; and seniors. The goal of the program is to help participants make behavior changes to achieve lifelong health and fitness and to reduce obesity. The FNP continues to focus on improving the policies, systems, and environments to target obesity prevention for SNAP recipients.

SNAP Outreach helps low income people buy the food they need for good health, including fruits, vegetables and whole grains. FSD works with local agencies, advocates, employers, community and faith-based organizations, and others to conduct outreach to eligible low-income people who are not currently participating in SNAP, and shares information about nutrition benefits available from SNAP to help individuals make informed decisions. FSD currently contracts with the University of Missouri and the Missouri Food Bank Association (Feeding Missouri).

# 3. PROGRAM LISTING (list programs included in this core funding)

SNAP-Ed (Food Nutrition) Program & SNAP Outreach

**Department: Social Services Budget Unit:** 90057C

**Division: Family Support Core: Food Nutrition HB Section:** 11.145

# 4. FINANCIAL HISTORY

	FY 2019 Actual	FY 2020 Actual	FY 2021 Actual	FY 2022 Current Yr.	20,000,000	Actual Expen	ditures (All Fund	ds)
Appropriation (All Funds) Less Reverted (All Funds)	19,843,755 0	22,343,755 0	14,343,755	14,343,755	16,000,000			
Less Restricted (All Funds)  Budget Authority (All Funds)	19,843,755	22,343,755	14,343,755	14,343,755	12,000,000		14,80	06,480
Actual Expenditures (All Funds) _ Unexpended (All Funds)	12,696,762 7,146,993	14,806,480 7,537,275	7,501,174 6,842,581	N/A N/A		12,696,762	·	
= General Revenue	0	0	0	N/A	8,000,000		7,50	01,174
Federal Other	7,146,993 0	7,537,275 0	6,842,581 0	N/A N/A	4,000,000			
*Current year restricted amount is a		(1)	(2)		0 +	FY 2019	FY 2020	FY 2021

Reverted includes the statutory three- percent reserve (when applicable).

Restricted includes any Governor's Expenditure Restriction (when applicable).

#### NOTES:

These grants run on a federal fiscal year.

- (1) FY 2020- Core increase of \$2,500,000 for the Adult High School Program.
- (2) FY 2021- Core reallocation decrease of \$8,000,000 in FF transferred to the new MO Work Assistance Section.

# **CORE RECONCILIATION DETAIL**

# DEPARTMENT OF SOCIAL SERVICES FOOD NUTRITION

# 5. CORE RECONCILIATION DETAIL

	Budget								
	Class	FTE	GR		Federal	Other		Total	E
TAFP AFTER VETOES									
	EE	0.00		0	14,193,755		0	14,193,755	,
	PD	0.00		0	150,000		0	150,000	
	Total	0.00		0	14,343,755		0	14,343,755	- } =
DEPARTMENT CORE REQUEST									
	EE	0.00		0	14,193,755		0	14,193,755	,
	PD	0.00		0	150,000		0	150,000	)
	Total	0.00		0	14,343,755		0	14,343,755	-  -  -
GOVERNOR'S RECOMMENDED	CORE								
	EE	0.00		0	14,193,755		0	14,193,755	;
	PD	0.00		0	150,000		0	150,000	1
	Total	0.00		0	14,343,755		0	14,343,755	- -

# **DECISION ITEM SUMMARY**

FOOD NUTRITION								
CORE								
EXPENSE & EQUIPMENT								
DEPT OF SOC SERV FEDERAL & OTH	7,501,174	0.00	14,193,755	0.00	14,193,755	0.00	14,193,755	0.00
TOTAL - EE	7,501,174	0.00	14,193,755	0.00	14,193,755	0.00	14,193,755	0.00
PROGRAM-SPECIFIC								
DEPT OF SOC SERV FEDERAL & OTH	0	0.00	150,000	0.00	150,000	0.00	150,000	0.00
TOTAL - PD	0	0.00	150,000	0.00	150,000	0.00	150,000	0.00
TOTAL	7,501,174	0.00	14,343,755	0.00	14,343,755	0.00	14,343,755	0.00
GRAND TOTAL	\$7,501,174	0.00	\$14,343,755	0.00	\$14,343,755	0.00	\$14,343,755	0.00

# **DECISION ITEM DETAIL**

Budget Unit	FY 2021	FY 2021	FY 2022	FY 2022	FY 2023	FY 2023	GOV AS	GOV AS
Decision Item	ACTUAL	ACTUAL	BUDGET	BUDGET	DEPT REQ	DEPT REQ	AMENDED REC	AMENDED REC
Budget Object Class	DOLLAR	FTE	DOLLAR	FTE	DOLLAR	FTE	DOLLAR	FTE
FOOD NUTRITION								
CORE								
PROFESSIONAL SERVICES	7,501,174	0.00	14,193,755	0.00	14,193,755	0.00	14,193,755	0.00
TOTAL - EE	7,501,174	0.00	14,193,755	0.00	14,193,755	0.00	14,193,755	0.00
PROGRAM DISTRIBUTIONS	0	0.00	150,000	0.00	150,000	0.00	150,000	0.00
TOTAL - PD	0	0.00	150,000	0.00	150,000	0.00	150,000	0.00
GRAND TOTAL	\$7,501,174	0.00	\$14,343,755	0.00	\$14,343,755	0.00	\$14,343,755	0.00
GENERAL REVENUE	\$0	0.00	\$0	0.00	\$0	0.00	\$0	0.00
FEDERAL FUNDS	\$7,501,174	0.00	\$14,343,755	0.00	\$14,343,755	0.00	\$14,343,755	0.00
OTHER FUNDS	\$0	0.00	\$0	0.00	\$0	0.00	\$0	0.00

Department: Social Services HB Section(s): 11.145

Program Name: SNAP-Ed

Program is found in the following core budget(s): Food Nutrition

#### 1a. What strategic priority does this program address?

Build and engage resources to support families in need

#### 1b. What does this program do?

The Department of Social Services, Family Support Division is partnering with the University of Missouri to provide SNAP Education to low income eligible Missourians where they live and work, with the goal of teaching participants to make healthy choices and improve food resources.

The SNAP-Ed (Food Nutrition) Program provides educational information about nutrition, physical activity, food safety and food budgeting to SNAP eligible individuals, especially to households with children in the home, at-risk pregnant and parenting teens, youth, and seniors through multiple approaches. Focus on changing behaviors to increase vegetable and fruit consumption, such as gardening and purchasing fresh produce at farmers markets, is included in the education provided throughout the state. The goal of the program is to teach participants how to make behavior changes and improve food resource management to achieve lifelong health and fitness, and reduce obesity.

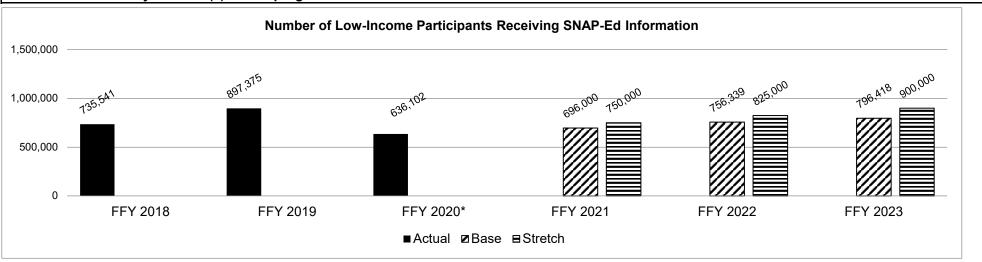
Currently, the Department of Social Services partners with the University of Missouri to deliver education to targeted SNAP participants and eligible individuals. This appropriation is used to pay the salaries, benefits, expenses, and equipment for over 150 University of Missouri Extension employees who implement the Food Nutrition Program by providing education regarding nutrition to low-income Missourians. These positions fill various roles to deliver nutrition, health, and physical activity education throughout Missouri where SNAP recipients and eligible individuals live and work. There are over 13,000 agency personnel and University faculty and staff who also contribute to the SNAP-Ed program.

Department: Social Services HB Section(s): 11.145

Program Name: SNAP-Ed

Program is found in the following core budget(s): Food Nutrition

# 2a. Provide an activity measure(s) for the program.



<sup>\*</sup>In FFY 2020 there was a decrease of participants due to the COVID-19 healthcare crisis. MU had to restructure how they delivered SNAP-Ed education and transition to a virtual delivery system.

FFY 2021 data will be available in February 2022.

# 2b. Provide a measure(s) of the program's quality.

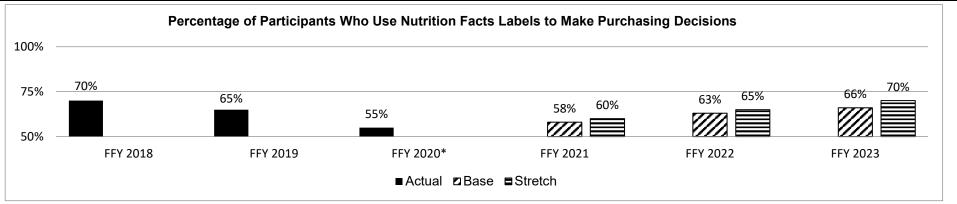
MU Extension conducts periodic satisfaction surveys of the agencies/schools that they partner with. The theory behind this approach is that a partner willing to have the program return equals satisfaction with the program. Their satisfaction rate averages 99%.

Department: Social Services HB Section(s): 11.145

Program Name: SNAP-Ed

Program is found in the following core budget(s): Food Nutrition

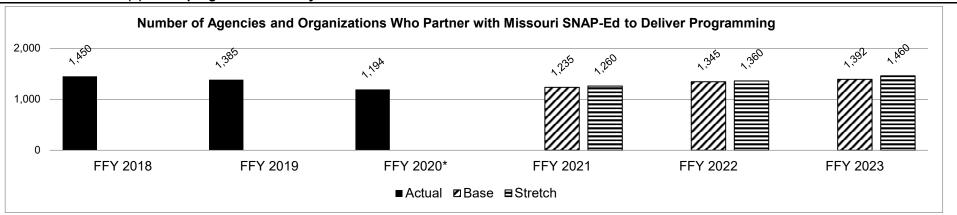
### 2c. Provide a measure(s) of the program's impact.



<sup>\*</sup>In FFY 2020 there was a decrease of participants due to the COVID-19 healthcare crisis. MU had to restructure how they delivered SNAP-Ed education and transition to a virtual delivery system.

FFY 2021 data will be available in February 2022.

#### 2d. Provide a measure(s) of the program's efficiency.



<sup>\*</sup>In FFY 2020 there was a decrease due to down time that was needed to restructure during COVID-19 and difficulty with outreach to other organizations during the first few months of COVID-19.

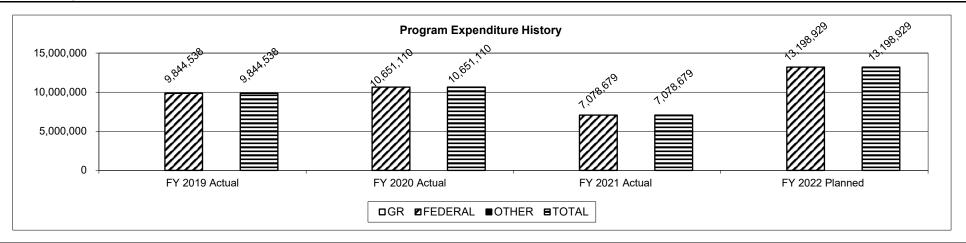
FFY 2021 data will be available in February 2022.

Department: Social Services HB Section(s): 11.145

Program Name: SNAP-Ed

Program is found in the following core budget(s): Food Nutrition

# 3. Provide actual expenditures for the prior three fiscal years and planned expenditures for the current fiscal year. (Note: Amounts do not include fringe benefit costs.)



#### 4. What are the sources of the "Other " funds?

N/A

# 5. What is the authorization for this program, i.e., federal or state statute, etc.? (Include the federal program number, if applicable.)

State law: Section 205.960, RSMo. Federal law: Food Security Act of 1985 (P.L. 99-198), Hunger Prevention Act of 1996, Personal Responsibility and Work Opportunity Act of 1996, 1997 Balanced Budget Reconciliation Act; Food and Nutrition Act of 2008; Healthy, Hunger Free Kids Act of 2010.

# 6. Are there federal matching requirements? If yes, please explain.

SNAP-ED (Food Nutrition) is 100% federally funded.

# 7. Is this a federally mandated program? If yes, please explain.

No.

**Department: Social Services** HB Section(s): 11.145

Program Name: SNAP Outreach

Program is found in the following core budget(s): Food Nutrition

#### 1a. What strategic priority does this program address?

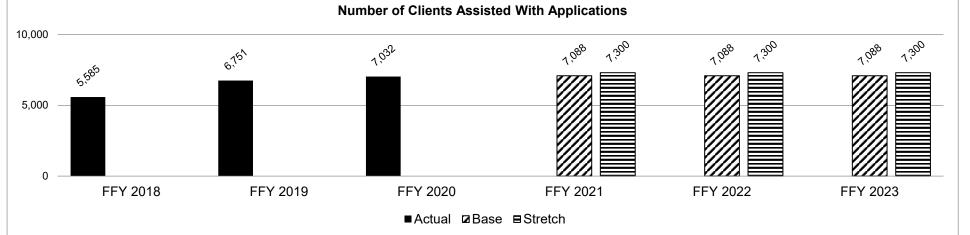
Build and engage community resources to support families in need

#### 1b. What does this program do?

The Department of Social Services, Family Support Division partners with the University of Missouri and the Missouri Food Bank Association to help low-income Missourians obtain resources to buy food and understand the nutritional benefits available from SNAP with assistance from local resources.

SNAP Outreach helps low-income people buy the food that they need for good health, including fruits, vegetables and whole grains. FSD works with local agencies, advocates, employers, community and faith-based organizations, and others to conduct outreach to eligible low-income individuals who are not currently participating in SNAP, and shares information about the nutrition benefits available from SNAP to help them make informed decisions.

# Provide an activity measure(s) for the program. **Number of Clients Assisted With Applications** 10.000



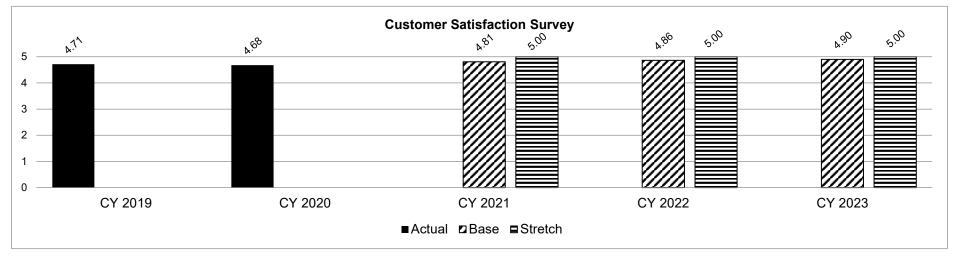
Measure and goals provided by the Missouri Food Banks Association as well as the University of Missouri. FFY 2021 data available in February 2022.

Department: Social Services HB Section(s): 11.145

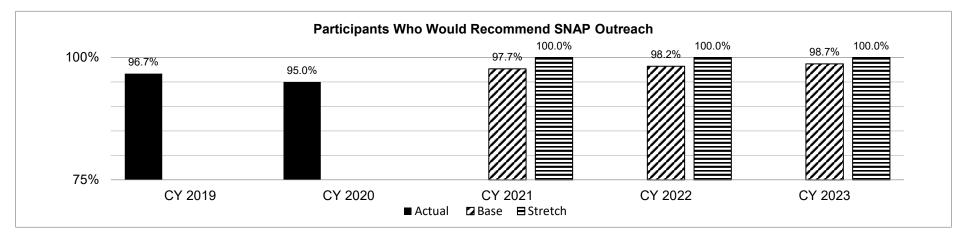
Program Name: SNAP Outreach

Program is found in the following core budget(s): Food Nutrition

# 2b. Provide a measure(s) of the program's quality.



A score of one (1) is unsatisfied and a score of five (5) is exceptional. This was a new measure in Calendar Year (CY) 2019; therefore, there is no data available prior to CY 2019. CY 2021 data will be available in March 2022.



This was a new measure in CY 2019; therefore, there is no data available prior to CY 2019. CY 2021 data will be available in March 2022.

Department: Social Services HB Section(s): 11.145

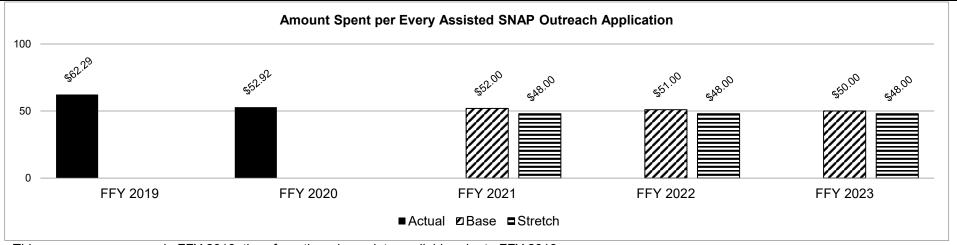
**Program Name: SNAP Outreach** 

Program is found in the following core budget(s): Food Nutrition

#### 2c. Provide a measure(s) of the program's impact.

FSD continues to work with Feeding Missouri using the Feeding America SNAP Impact Calculator to estimate the impact of SNAP applications assistance. The approval rate of SNAP applications submitted as a result of SNAP Outreach, who were determined eligible is 69.8%.

# 2d. Provide a measure(s) of the program's efficiency.



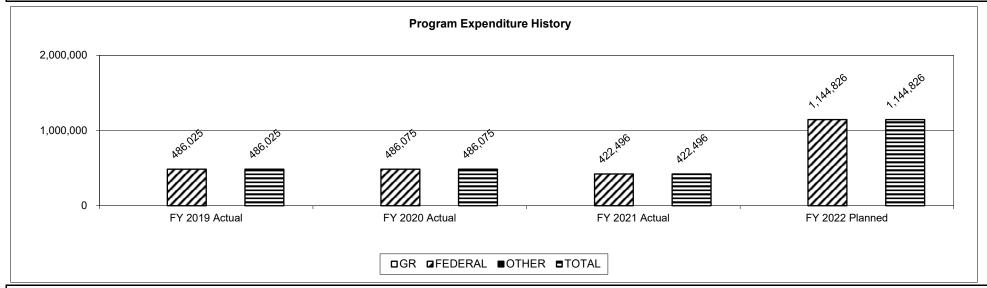
This was a new measure in FFY 2019; therefore, there is no data available prior to FFY 2019. FFY 2021 data available in February 2022.

Department: Social Services HB Section(s): 11.145

Program Name: SNAP Outreach

Program is found in the following core budget(s): Food Nutrition

# 3. Provide actual expenditures for the prior three fiscal years and planned expenditures for the current fiscal year. (Note: Amounts do not include fringe benefit costs.)



#### 4. What are the sources of the "Other " funds?

N/A

# 5. What is the authorization for this program, i.e., federal or state statute, etc.? (Include the federal program number, if applicable.)

Federal law: Section 11(e) (1) (A) of the Food and Nutrition Act of 2008.

# 6. Are there federal matching requirements? If yes, please explain.

Supplemental Nutrition Assistance Program (SNAP) Admin - Outreach is 50% federally funded; contractors provide the state match with non-federal resources.

# 7. Is this a federally mandated program? If yes, please explain.

No.

**Department: Social Services** 

Budget Unit: 90053C

**Division: Family Support** 

Core: Missouri Work Program-HITE

**HB Section:** 11.150

#### 1. CORE FINANCIAL SUMMARY

		FY 2023 Budg	et Request			FY 2023 Governor's Recommendation			
	GR	Federal	Other	Total		GR	Federal	Other	Total
PS	0	0	0	0	PS	0	0	0	0
EE	0	3,000,000	0	3,000,000	EE	0	3,000,000	0	3,000,000
PSD	0	0	0	0	PSD	0	0	0	0
TRF	0	0	0	0	TRF	0	0	0	0
Total	0	3,000,000	0	3,000,000	Total	0	3,000,000	0	3,000,000
FTE	0.00	0.00	0.00	0.00	FTE	0.00	0.00	0.00	0.00

Est. Fringe	0	0	0	0
		D::: =		

Note: Fringes budgeted in House Bill 5 except for certain fringes budgeted directly to MoDOT, Highway Patrol, and Conservation.

Other Funds: N/A

Est. Fringe 0 0 0 0

Note: Fringes budgeted in House Bill 5 except for certain fringes budgeted directly to MoDOT, Highway Patrol, and Conservation.

Other Funds:

#### 2. CORE DESCRIPTION

The Department of Social Services (DSS) was awarded a 5-year \$15 million dollar Health Profession Opportunity Grant (HPOG), otherwise known as Missouri's Healthcare Industry Training and Education (HITE) Initiative. An Extension and Supplementation year was provided for FFY 2021 for an additional \$3 million to continue the program. The federal government is still reviewing the possibility of establishing a new program or re-establishing the program.

# 3. PROGRAM LISTING (list programs included in this core funding)

Healthcare Industry Training (HITE)

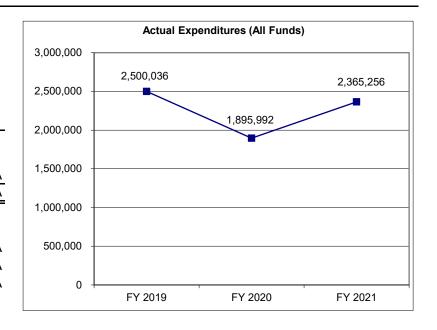
Department: Social Services Budget Unit: 90095C

**Division: Family Support** 

Core: Missouri Work Program- HITE HB Section: 11.150

#### 4. FINANCIAL HISTORY

FY 2019 Actual	FY 2020 Actual	FY 2021 Actual	FY 2022 Current Yr.
3,000,000	3,000,000	3,000,000	3,000,000
0	0	0	0
0	0	0	0
3,000,000	3,000,000	3,000,000	3,000,000
2,500,036	1,895,992	2,365,256	N/A
499,964	1,104,008	634,744	N/A
0 499,964 0	0 1,104,008	N/A 634,744 N/A	N/A N/A N/A
	Actual  3,000,000 0 0 3,000,000  2,500,036 499,964	Actual         Actual           3,000,000         3,000,000           0         0           0         0           3,000,000         3,000,000           2,500,036         1,895,992           499,964         1,104,008	Actual         Actual         Actual           3,000,000         3,000,000         3,000,000           0         0         0           0         0         0           3,000,000         3,000,000         3,000,000           2,500,036         1,895,992         2,365,256           499,964         1,104,008         634,744           0         0         N/A           499,964         1,104,008         634,744



Reverted includes the statutory three- percent reserve (when applicable).

Restricted includes any Governor's Expenditure Restriction (when applicable).

#### **NOTES:**

Prior year Budget Book expenditure history is contained in the HITE and TANF program description. TANF Work programs were transferred to the Missouri Work Program in FY 2021.

<sup>\*</sup>Current year restricted amount is as of January 15, 2022.

# **CORE RECONCILIATION DETAIL**

# DEPARTMENT OF SOCIAL SERVICES HEALTHCARE INDUSTRY TRAINING

# **5. CORE RECONCILIATION DETAIL**

	Budget								
	Class	FTE	GR		Federal	Other		Total	E
TAFP AFTER VETOES									
	EE	0.00		0	3,000,000		0	3,000,000	)
	Total	0.00		0	3,000,000		0	3,000,000	_ <u></u>
DEPARTMENT CORE REQUEST									
	EE	0.00		0	3,000,000		0	3,000,000	)
	Total	0.00		0	3,000,000		0	3,000,000	_ ) =
GOVERNOR'S RECOMMENDED	CORE								
	EE	0.00		0	3,000,000		0	3,000,000	)
	Total	0.00		0	3,000,000		0	3,000,000	

# **DECISION ITEM SUMMARY**

GRAND TOTAL	\$2,365,256	0.00	\$3,000,000	0.00	\$3,000,000	0.00	\$3,000,000	0.00
TOTAL	2,365,256	0.00	3,000,000	0.00	3,000,000	0.00	3,000,000	0.00
TOTAL - EE	2,365,256	0.00	3,000,000	0.00	3,000,000	0.00	3,000,000	0.00
EXPENSE & EQUIPMENT DEPT OF SOC SERV FEDERAL & OTH	2,365,256	0.00	3,000,000	0.00	3,000,000	0.00	3,000,000	0.00
HEALTHCARE INDUSTRY TRAINING CORE								
Fund	DOLLAR	FTE	DOLLAR	FTE	DOLLAR	FTE	DOLLAR	FTE
Budget Unit Decision Item Budget Object Summary	FY 2021 ACTUAL	FY 2021 ACTUAL	FY 2022 BUDGET	FY 2022 BUDGET	FY 2023 DEPT REQ	FY 2023 DEPT REQ	GOV AS	GOV AS

# **DECISION ITEM DETAIL**

Budget Unit	FY 2021	FY 2021	FY 2022	FY 2022	FY 2023	FY 2023	GOV AS	GOV AS
Decision Item	ACTUAL	ACTUAL	BUDGET	BUDGET	DEPT REQ	DEPT REQ	AMENDED REC	AMENDED REC
Budget Object Class	DOLLAR	FTE	DOLLAR	FTE	DOLLAR	FTE	DOLLAR	FTE
HEALTHCARE INDUSTRY TRAINING								
CORE								
PROFESSIONAL SERVICES	2,365,256	0.00	3,000,000	0.00	3,000,000	0.00	3,000,000	0.00
TOTAL - EE	2,365,256	0.00	3,000,000	0.00	3,000,000	0.00	3,000,000	0.00
GRAND TOTAL	\$2,365,256	0.00	\$3,000,000	0.00	\$3,000,000	0.00	\$3,000,000	0.00
GENERAL REVENUE	\$0	0.00	\$0	0.00	\$0	0.00	\$0	0.00
FEDERAL FUNDS	\$2,365,256	0.00	\$3,000,000	0.00	\$3,000,000	0.00	\$3,000,000	0.00
OTHER FUNDS	\$0	0.00	\$0	0.00	\$0	0.00	\$0	0.00

Department: Social Services HB Section(s): 11.150

**Program Name: Healthcare Industry Training** 

Program is found in the following core budget(s): Missouri Work Programs

#### 1a. What strategic priority does this program address?

Coordinate and align work programs to support meaningful, sustainable employment

#### 1b. What does this program do?

The Department of Social Services, Family Support Division administers the Healthcare Industry Training and Education (HITE) program funded through the Health Profession Opportunity Grant (HPOG). Grant funding is allocated to the Workforce Development Boards (WDBs) including: Full Employment Council, St. Louis Agency on Training and Employment, and the Central Workforce Development Board. These funds help low income persons earn self-sustaining wages and decrease the need for government assistance by providing opportunities for healthcare training in high-demand healthcare careers. This program aligns with the DSS mission of empowering Missourians to live safe, healthy, and productive lives.

Programs engage, train, employ, and serve the target population of Temporary Assistance for Needy Families (TANF) recipients and other individuals who have incomes under 200% of the federal poverty level. The goal is to promote self-sufficiency by providing training in healthcare fields such as Medical Assistant and Certified Nurse Assistant.

HPOG is funded by the U.S. Department of Health and Human Services, Administration of Children and Families. The total grant award was \$14,932,410 over five years, with an annual grant award of \$2,986,482. The five year time period ended September 19, 2020 however, DSS received an extension with an additional \$2,986,482, which is allocated in FFY 2021 as follows:

- Full Employment Council of Kansas City (FEC): \$1,239,054
- St. Louis Agency on Training and Employment (SLATE): \$1,227,553
- Central Region Workforce Development Board (CWDB): \$423,178
- Department of Social Services (DSS): \$96,697 (administrative expenses)


This grant expires September 29, 2021. The federal government is still reviewing the possibility of establishing a new program or re-establishing the program.

Department: Social Services HB Section(s): 11.150

**Program Name: Healthcare Industry Training** 

Program is found in the following core budget(s): Missouri Work Programs

#### 2a. Provide an activity measure(s) for the program.



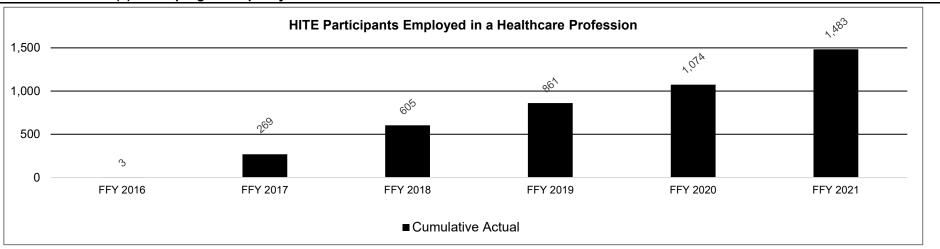
The HITE program accomplishes program goals by providing healthcare training and the wrap-around services through a participant based service delivery model. The WDBs, employers, educational facilities, and participants work together as a team to ensure the participant is able to achieve employment in the healthcare field, and allows the employers to fill critical positions. In addition, the program provides pathways to assist the participant in achieving employment which can sustain a family. Cumulative FFY 2020 represents enrollments since the program began in FFY 2016. The Department exceeded the goals reported in the grant application for TANF enrollments and participants completing basic skills training. The base goals represent the goals reported by the Department on the grant application and the stretch goals represent program goals in excess of the initial goals established.

Department: Social Services HB Section(s): 11.150

**Program Name: Healthcare Industry Training** 

Program is found in the following core budget(s): Missouri Work Programs

### 2b. Provide a measure(s) of the program's quality.



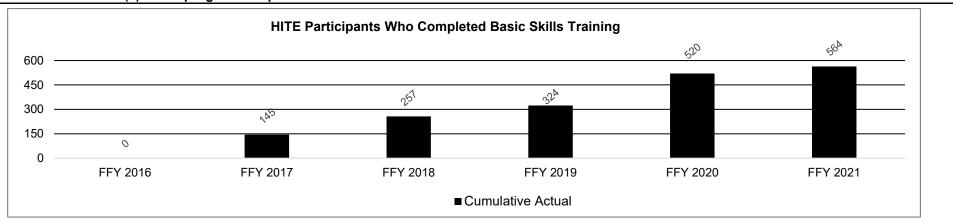
HITE allows participants to focus on their future in healthcare by paying for tuition, supportive services and providing a support system.

Department: Social Services HB Section(s): 11.150

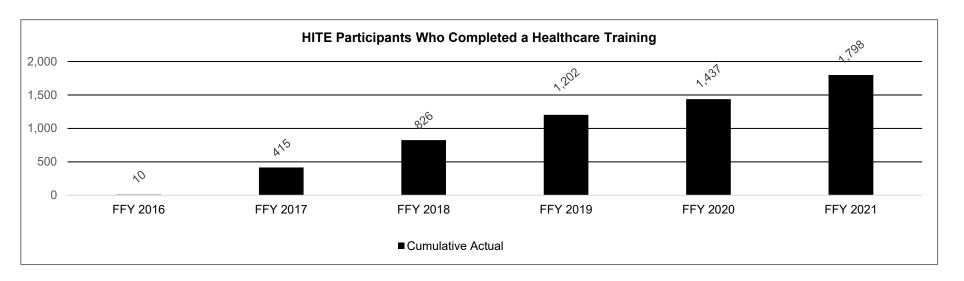
**Program Name: Healthcare Industry Training** 

Program is found in the following core budget(s): Missouri Work Programs

### 2c. Provide a measure(s) of the program's impact.



The Department exceeded the goal reported in the grant application for the number of participants who completed basic skills training. The base goals represent the numbers the Department is expected to meet through the grant and stretch goals represent program goals in excess of grant goals.

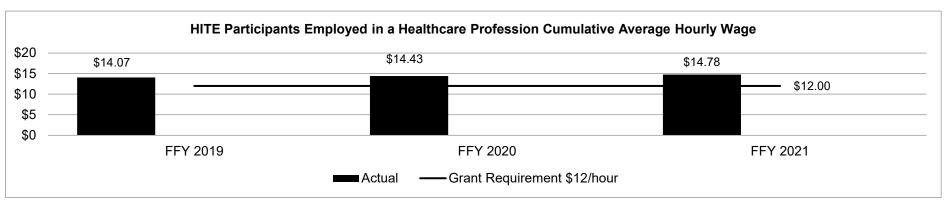


Department: Social Services HB Section(s): 11.150

**Program Name: Healthcare Industry Training** 

Program is found in the following core budget(s): Missouri Work Programs

### 2d. Provide a measure(s) of the program's efficiency.



HITE measures participant wages to determine compliance with the grant as well as participant earnings that will lead to family supporting employment, and reduce the need for government assistance.

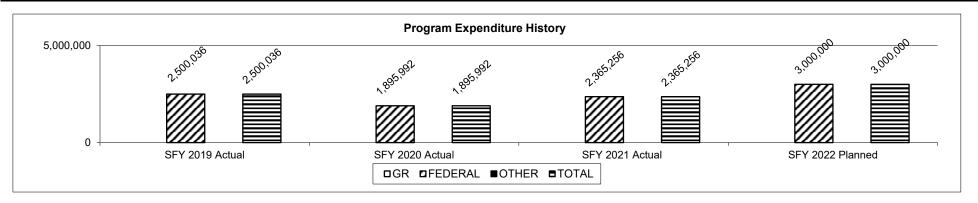
New measure in FFY 2019; therefore, there is no data to report prior to FFY 2019.

Department: Social Services HB Section(s): 11.150

**Program Name: Healthcare Industry Training** 

Program is found in the following core budget(s): Missouri Work Programs

# 3. Provide actual expenditures for the prior three fiscal years and planned expenditures for the current fiscal year. (Note: Amounts do not include fringe benefit costs.)



#### 4. What are the sources of the "Other" funds?

N/A

# 5. What is the authorization for this program, i.e., federal or state statute, etc.? (Include the federal program number, if applicable.)

Federal Law: 5507 of the Affordable Care Act; ACA, P.L. 111-148

Federal Law: Section 2008(a)(1) of the Social Security Act (42 U.S.C. § 1397g(a)(1)), as amended by section 208 of the Protecting Access to Medicare Act of 2014

(Pub. L. 113-93)

# 6. Are there federal matching requirements? If yes, please explain.

No.

# 7. Is this a federally mandated program? If yes, please explain.

No.

**Department: Social Services** 

Budget Unit: 90096C

**Division: Family Support** 

Core: Missouri Work Program- SkillUP

**HB Section:** 11.150

#### 1. CORE FINANCIAL SUMMARY

		FY 2023 Bud	get Request			FY 2023 Governor's Recommendation			
	GR	Federal	Other	Total		GR	Federal	Other	Total
PS		0	0	0	PS	0	0	0	0
EE	0	13,391,575	0	13,391,575	EE	0	13,391,575	0	13,391,575
PSD	0	0	0	0	PSD	0	0	0	0
TRF	0	0	0	0	TRF	0	0	0	0
Total	0	13,391,575	0	13,391,575	Total	0	13,391,575	0	13,391,575
			<del>-</del>					-	

0.00

FTE

Est. Fringe	0	0	0	0

0.00

0.00

Note: Fringes budgeted in House Bill 5 except for certain fringes budgeted directly to MoDOT, Highway Patrol, and Conservation.

Est. Fringe	0	0	0	0
Nota: Erina	on budgeted in He	use Bill E except	for cortain frings	o budgeted

0.00

0.00

0.00

Note: Fringes budgeted in House Bill 5 except for certain fringes budgeted directly to MoDOT, Highway Patrol, and Conservation.

0.00

Other Funds: N/A

FTE

Other Funds: N/A

#### 2. CORE DESCRIPTION

The Missouri SkillUP Program is federally funded with the Temporary Assistance for Needy Families (TANF) block grant and Food and Nutrition Service (FNS) funding.

The Department of Social Services, Family Support Division receives a Temporary Assistance for Needy Families (TANF) block grant from the US Department of Health and Human Services, Administration for Children and Families. TANF was created in the 1996 welfare reform law (P. L. 104-193). TANF provides a variety of employment and training programs that meet one or more of the four purposes of TANF.

The four purposes of the TANF program are:

- To provide assistance to needy families to help keep children in the home
- To end dependence of needy parents by promoting job preparation, work, and marriage
- To prevent and reduce out-of-wedlock pregnancies

0.00

• To encourage the formation and maintenance of two-parent families

The Department of Social Services receives funding through the FNS to help unemployed and underemployed Supplemental Nutrition Assistance Program (SNAP) recipients by providing employment and training opportunities.

# 3. PROGRAM LISTING (list programs included in this core funding)

SkillUp

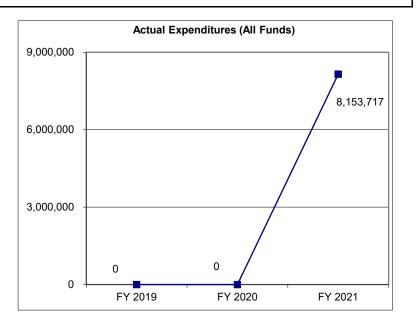
Department: Social Services Budget Unit: 90096C

**Division: Family Support** 

Core: Missouri Work Program- SkillUP HB Section: 11.150

## 4. FINANCIAL HISTORY

	FY 2019 Actual	FY 2020 Actual	FY 2021 Actual	FY 2022 Current Yr.
Appropriation (All Funds)	0	0	16,200,000	13,391,575
Less Reverted (All Funds)	0	0	0	0
Less Restricted (All Funds)	0	0	0	0
Budget Authority (All Funds)	0	0	16,200,000	13,391,575
Actual Expenditures (All Funds)	0	0	8,153,717	N/A
Unexpended (All Funds)	0	0	8,046,283	N/A
Unexpended, by Fund:				(1)
General Revenue	0	0	0	N/A
Federal	0	0	8,046,283	N/A
Other	0	0	0	N/A



Reverted includes the statutory three- percent reserve (when applicable).

Restricted includes any Governor's Expenditure Restriction (when applicable).

### **NOTES:**

Prior year expenditure history is contained in the Food Nutrition program description. TANF Work programs were transferred to the Missouri Work Program in FY 2021.

(1) SFY 2022 - There was a core reduction of \$2,808,425 Federal Funds due to lapsed funds.

<sup>\*</sup>Current year restricted amount is as of January 15, 2022.

## **CORE RECONCILIATION DETAIL**

# DEPARTMENT OF SOCIAL SERVICES SNAP EMPLOYMENT TRAINING

## **5. CORE RECONCILIATION DETAIL**

	Budget								
	Class	FTE	GR		Federal	Other		Total	E
TAFP AFTER VETOES									
	EE	0.00		0	13,391,575		0	13,391,575	,
	Total	0.00		0	13,391,575		0	13,391,575	5
DEPARTMENT CORE REQUEST									
	EE	0.00		0	13,391,575		0	13,391,575	,
	Total	0.00		0	13,391,575		0	13,391,575	- : =
GOVERNOR'S RECOMMENDED	CORE								
	EE	0.00		0	13,391,575		0	13,391,575	_
	Total	0.00		0	13,391,575		0	13,391,575	

## **DECISION ITEM SUMMARY**

Budget Unit								
Decision Item	FY 2021	FY 2021	FY 2022	FY 2022	FY 2023	FY 2023	GOV AS	GOV AS
Budget Object Summary	ACTUAL	ACTUAL	BUDGET	BUDGET	DEPT REQ	DEPT REQ	AMENDED REC	AMENDED REC
Fund	DOLLAR	FTE	DOLLAR	FTE	DOLLAR	FTE	DOLLAR	FTE
SNAP EMPLOYMENT TRAINING								
CORE								
EXPENSE & EQUIPMENT								
TEMP ASSIST NEEDY FAM FEDERAL	6,405,567	0.00	8,719,104	0.00	8,719,104	0.00	8,719,104	0.00
DEPT OF SOC SERV FEDERAL & OTH	1,748,150	0.00	4,672,471	0.00	4,672,471	0.00	4,672,471	0.00
TOTAL - EE	8,153,717	0.00	13,391,575	0.00	13,391,575	0.00	13,391,575	0.00
TOTAL	8,153,717	0.00	13,391,575	0.00	13,391,575	0.00	13,391,575	0.00
GRAND TOTAL	\$8,153,717	0.00	\$13,391,575	0.00	\$13,391,575	0.00	\$13,391,575	0.00

## **DECISION ITEM DETAIL**

Budget Unit	FY 2021	FY 2021	FY 2022	FY 2022	FY 2023	FY 2023	GOV AS	GOV AS
Decision Item	ACTUAL	ACTUAL	BUDGET	BUDGET	DEPT REQ	DEPT REQ	AMENDED REC	AMENDED REC
Budget Object Class	DOLLAR	FTE	DOLLAR	FTE	DOLLAR	FTE	DOLLAR	FTE
SNAP EMPLOYMENT TRAINING								
CORE								
PROFESSIONAL SERVICES	8,153,717	0.00	13,391,575	0.00	13,391,575	0.00	13,391,575	0.00
TOTAL - EE	8,153,717	0.00	13,391,575	0.00	13,391,575	0.00	13,391,575	0.00
GRAND TOTAL	\$8,153,717	0.00	\$13,391,575	0.00	\$13,391,575	0.00	\$13,391,575	0.00
GENERAL REVENUE	\$0	0.00	\$0	0.00	\$0	0.00	\$0	0.00
FEDERAL FUNDS	\$8,153,717	0.00	\$13,391,575	0.00	\$13,391,575	0.00	\$13,391,575	0.00
OTHER FUNDS	\$0	0.00	\$0	0.00	\$0	0.00	\$0	0.00

Department: Social Services HB Section(s): 11.150

Program Name: SkillUP

Program is found in the following core budget(s): Missouri Work Programs

### 1a. What strategic priority does this program address?

Coordinate and align work programs to support meaningful, sustainable employment

### 1b. What does this program do?

The Department of Social Services, Family Support Division (FSD) administers the SkillUP program funded through the Food and Nutrition Service (FNS) to help unemployed and underemployed Supplemental Nutrition Assistance Program (SNAP) recipients by providing employment and training opportunities. SkillUP rapidly connects SNAP recipients to employment or better employment with increased wages through short-term training programs and skill building. This program aligns with DSS's mission of empowering Missourians to live safe, healthy, and productive lives.

Able Bodied Adults without Dependents (ABAWDs), who are 18-49 years old without a child in the SNAP household\*, must participate in 80 hours per month of employment or training activities or they will lose benefits after 3 months. ABAWDs can achieve their hours by participating through SkillUP or by providing participation hours directly to FSD. Non-ABAWDs can choose to participate through SkillUP. The 100% FNS grant funding is currently allocated to the Workforce Development Boards, Missouri Community Action Network, and the Missouri Community College Association (MCCA). The 50/50% FNS match funding is allocated to the Excel Centers (MERS Goodwill) and the Missouri Community College Association. FSD can request additional 50/50% match funding at any time during the year which allows other providers to leverage resources and increase the SkillUP opportunities. SkillUP is also funded through Temporary Assistance for Needy Families that is allocated to Missouri Work Assistance and all other providers with the exception of MCCA. All SkillUP activity measures are reflected in SkillUP.

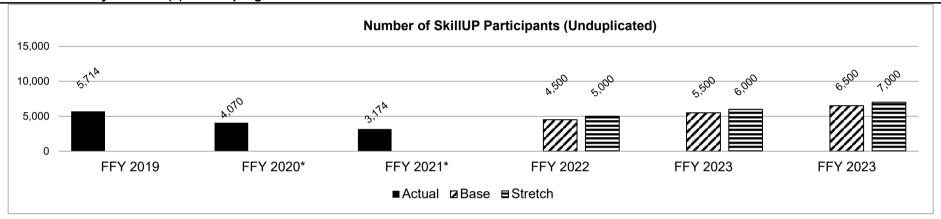
\*ABAWDS can have child(ren) as non-custodial parents. A non-custodial parent is someone who doesn't have full custody of their child because the other parent was established as the custodial parent. For our purposes, an Able Bodied Adult Without Dependents could be a non-custodial parent, but is the only person on the SNAP application. Being the non-custodial parent would be the requirement for them to qualify for TANF funding.

Department: Social Services HB Section(s): 11.150

Program Name: SkillUP

Program is found in the following core budget(s): Missouri Work Programs

### 2a. Provide an activity measure(s) for the program.

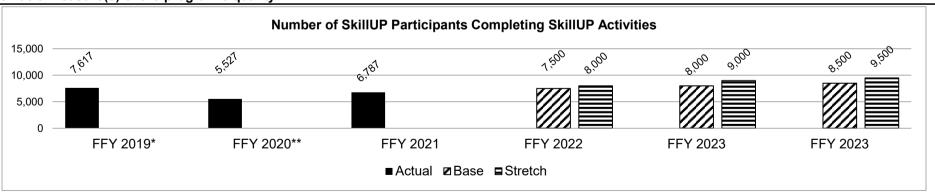


SNAP clients are electronically referred to the Office of Workforce Development's case management system. The participant is assessed by addressing participant goals, strengths, and barriers.

FFY 2019 data reflects the added participants as a result of the investment of TANF funding providing additional providers, locations, and outreach efforts.

\*In FFY 2020 and FFY 2021 data reflects a decrease due to changes that occurred due to the COVID-19 pandemic.

## 2b. Provide a measure(s) of the program's quality.



SkillUP assists SNAP clients in barrier removal while gaining knowledge and skills to allow participants to gain self-sustaining employment.

SkillUP activities include short-term training, work based learning, on the job training, preparing for in demand careers, soft skills training, and a variety of workshops.

\*FFY 2019 updated to reflect more accurate data. One SkillUP participant can complete multiple SkillUP activities.

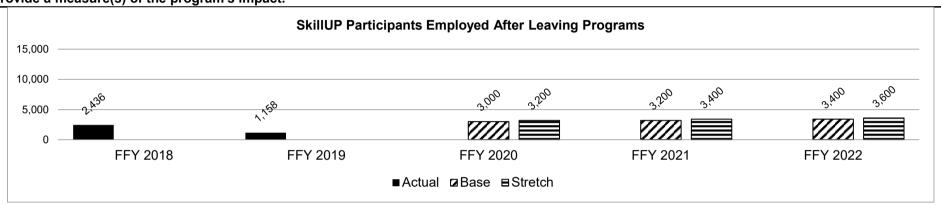
<sup>\*\*</sup>In FFY 2020 data reflects a decrease due to changes that occurred due to the COVID-19 pandemic.

Department: Social Services HB Section(s): 11.150

Program Name: SkillUP

Program is found in the following core budget(s): Missouri Work Programs

## 2c. Provide a measure(s) of the program's impact.



SkillUP engages participants in employment and training activities. Those activities include job readiness classes, job search, short-term trainings, HiSet preparation, and other activities. The above data includes participants who had wages in the 2nd and/or 4th quarter after exit.

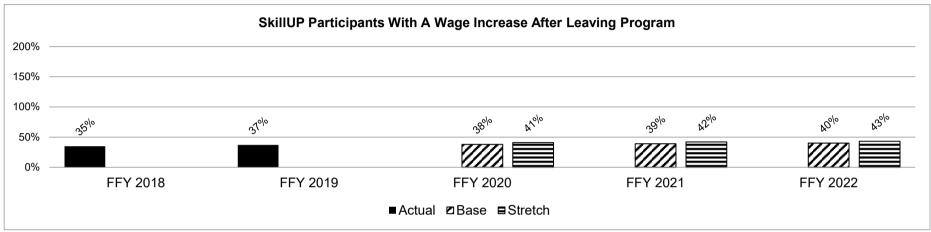
This was a new measure in FFY 2018; therefore, there is no data to report prior to FFY 2018.

FFY 2020 data will be available in April 2022.

Department: Social Services HB Section(s): 11.150

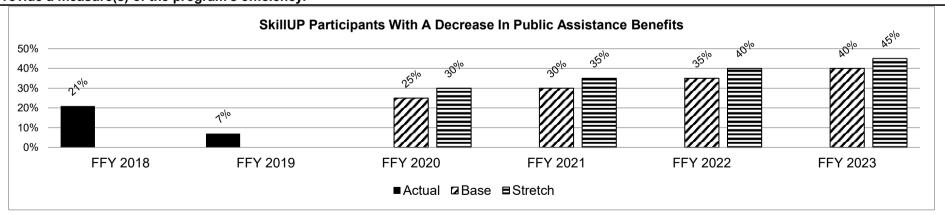
Program Name: SkillUP

Program is found in the following core budget(s): Missouri Work Programs



SkillUP assists SNAP recipients in increased wages. The wage data above is for SkillUP participants four quarters prior to leaving the program compared to four quarters after leaving the program. This was a new measure; therefore, there is no data to report prior to FFY 2018. FFY 2020 data will be available in April 2022.

## 2d. Provide a measure(s) of the program's efficiency.



SkillUP assists participants in reducing future benefit usage by gaining family supporting employment. The benefit change above is for SkillUP participants four quarters prior to leaving the program compared to four quarters after leaving the program. This was a new measure; therefore, there is no data to report prior to FFY 2018.

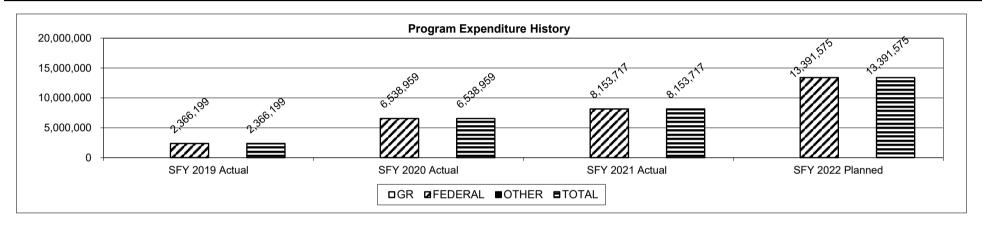
FFY 2020 data will be available in April 2022.

Department: Social Services HB Section(s): 11.150

Program Name: SkillUP

Program is found in the following core budget(s): Missouri Work Programs

## 3. Provide actual expenditures for the prior three fiscal years and planned expenditures for the current fiscal year. (Note: Amounts do not include fringe benefit costs.)



## 4. What are the sources of the "Other " funds?

N/A

## 5. What is the authorization for this program, i.e., federal or state statute, etc.? (Include the federal program number, if applicable.)

Federal law: 7 CFR 273.7.

## 6. Are there federal matching requirements? If yes, please explain.

Expenditures for the SkillUP program are claimed to Supplemental Nutrition Assistance Program (SNAP) Admin – Education and Training 100% (100%), Supplemental Nutrition Assistance Program (SNAP) Admin – Education and Training 50% (50% FF and 50% State Match), and Temporary Assistance for Needy Families (TANF) Block Grant (100% FF). For the SNAP portion that is 50% federally funded, contractors are providing the state match by leveraging their non-federal resources.

## 7. Is this a federally mandated program? If yes, please explain.

No.

Department: Social Services Budget Unit: 90097C and 90099C

**Division: Family Support** 

Core: Missouri Work Program- Adult High School (Excel Centers) HB Section: 11.150

### 1. CORE FINANCIAL SUMMARY

		FY 2023 Budg	get Request			FY 202	3 Governor's Re	commendation	
Ī	GR	Federal	Other	Total		GR	Federal	Other	Total
PS	0	0	0	0	PS	0	0	0	0
EE	2,000,000	8,050,000	0	10,050,000	EE	2,000,000	8,050,000	0	10,050,000
PSD	0	0	0	0	PSD	0	0	0	0
TRF	0	0	0	0	TRF	0	0	0	0
Total	2,000,000	8,050,000	0	10,050,000	Total	2,000,000	8,050,000	0	10,050,000
FTE	0.00	0.00	0.00	0.00	FTE	0.00	0.00	0.00	0.00
Est. Fringe	0	0	0	0	Est. Fringe	0	0	0	0

Note: Fringes budgeted in House Bill 5 except for certain fringes budgeted directly to MoDOT, Highway Patrol, and Conservation.

Note: Fringes budgeted in House Bill 5 except for certain fringes budgeted directly to MoDOT, Highway Patrol, and Conservation.

Other Funds: N/A
Other Funds: N/A

### 2. CORE DESCRIPTION

Temporary Assistance for Needy Families (TANF) The Adult High School (Excel Centers) is federally funded with the Temporary Assistance for Needy Families (TANF) block grant and Food and Nutrition Services (FNS) funding, along with state funded General Revenue.

The Department of Social Services, Family Support Division receives a Temporary Assistance for Needy Families (TANF) block grant from the US Department of Health and Human Services, Administration for Children and Families. TANF was created in the 1996 welfare reform law (P. L. 104-193). TANF provides a variety of employment and training programs that meet one or more of the four purposes of TANF.

The four purposes of the TANF program are:

- To provide assistance to needy families to help keep children in the home
- To end dependence of needy parents by promoting job preparation, work, and marriage
- To prevent and reduce out-of-wedlock pregnancies
- To encourage the formation and maintenance of two-parent families

The Department of Social Services receives funding through the FNS to help unemployed and underemployed Supplemental Nutrition Assistance Program (SNAP) recipients by providing employment and training opportunities.

## 3. PROGRAM LISTING (list programs included in this core funding)

Adult High School (Excel Centers)

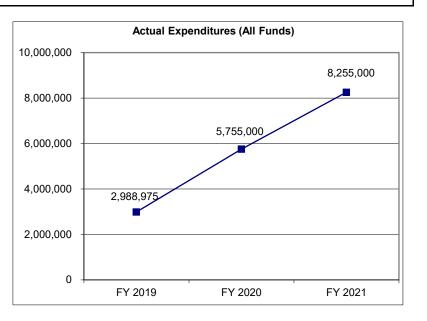
Department: Social Services Budget Unit: 90097C and 90099C

**Division: Family Support** 

Core: Missouri Work Program- Adult High School (Excel Centers) HB Section: 11.150

### 4. FINANCIAL HISTORY

	FY 2019 Actual	FY 2020 Actual	FY 2021 Actual	FY 2022 Current Yr.
Appropriation (All Funds)	3,000,000	5,800,000	8,300,000	10,050,000
Less Reverted (All Funds)	0	(45,000)	(45,000)	(60,000)
Less Restricted (All Funds)	0	0	0	0
Budget Authority (All Funds)	3,000,000	5,755,000	8,255,000	9,990,000
Actual Expenditures (All Funds)	2,988,975	5,755,000	8,255,000	N/A
Unexpended (All Funds)	11,025	0	0	N/A
Unexpended, by Fund:				
General Revenue	0	0	0	N/A
Federal	11,025	0	0	N/A
Other	0	0	0	N/A
	(1)	(2)	(3)	(4)



Reverted includes the statutory three- percent reserve (when applicable).

Restricted includes any Governor's Expenditure Restriction (when applicable).

### **NOTES:**

TANF Work programs were transferred to the Missouri Work Program in FY 2021.

- (1) FY 2019- There was a core increase of \$2,500,000 FF.
- (2) FY 2020- There was a core increase of \$2,800,000 (\$1,500,000 GR, \$1,300,000 FF) for Adult High School .
- (3) FY 2021- There was an increase of \$2,500,000 FF.
- **(4)** FY 2022- There was a core increase of \$650,000 SNAP FF and additional appropriation of \$1,100,000 (\$500,000 GR, \$600,000 FF).

<sup>\*</sup>Current year restricted amount is as of January 15, 2022.

## **CORE RECONCILIATION DETAIL**

# DEPARTMENT OF SOCIAL SERVICES SNAP ADULT HIGH SCHOOL

## **5. CORE RECONCILIATION DETAIL**

	Budget Class	FTE	GR		Federal	Other		Total	Е
TAFP AFTER VETOES									
	EE	0.00		0	3,150,000		0	3,150,000	1
	Total	0.00		0	3,150,000		0	3,150,000	_
DEPARTMENT CORE REQUEST									-
	EE	0.00		0	3,150,000		0	3,150,000	1
	Total	0.00		0	3,150,000		0	3,150,000	_
GOVERNOR'S RECOMMENDED	CORE								-
	EE	0.00		0	3,150,000		0	3,150,000	<u>.</u>
	Total	0.00		0	3,150,000		0	3,150,000	

## **CORE RECONCILIATION DETAIL**

# DEPARTMENT OF SOCIAL SERVICES ADULT HIGH SCHOOL

## 5. CORE RECONCILIATION DETAIL

	Budget Class	FTE	GR	Federal	Other		Total	
TAFP AFTER VETOES				- Cuciui	• • • • • • • • • • • • • • • • • • • •			_
	EE	0.00	2,000,000	4,900,000		0	6,900,000	)
	Total	0.00	2,000,000	4,900,000		0	6,900,000	)
DEPARTMENT CORE REQUEST								
	EE	0.00	2,000,000	4,900,000		0	6,900,000	)
	Total	0.00	2,000,000	4,900,000	-	0	6,900,000	- ) =
GOVERNOR'S RECOMMENDED	CORE							
	EE	0.00	2,000,000	4,900,000		0	6,900,000	<u>)</u>
	Total	0.00	2,000,000	4,900,000		0	6,900,000	_ <u></u>

## **DECISION ITEM SUMMARY**

Budget Unit								
Decision Item	FY 2021	FY 2021	FY 2022	FY 2022	FY 2023	FY 2023	GOV AS	GOV AS
Budget Object Summary	ACTUAL	ACTUAL	BUDGET	BUDGET	DEPT REQ	DEPT REQ	AMENDED REC	AMENDED REC
Fund	DOLLAR	FTE	DOLLAR	FTE	DOLLAR	FTE	DOLLAR	FTE
SNAP ADULT HIGH SCHOOL								
CORE								
EXPENSE & EQUIPMENT								
DEPT OF SOC SERV FEDERAL & OTH	2,500,000	0.00	3,150,000	0.00	3,150,000	0.00	3,150,000	0.00
TOTAL - EE	2,500,000	0.00	3,150,000	0.00	3,150,000	0.00	3,150,000	0.00
TOTAL	2,500,000	0.00	3,150,000	0.00	3,150,000	0.00	3,150,000	0.00
GRAND TOTAL	\$2,500,000	0.00	\$3,150,000	0.00	\$3,150,000	0.00	\$3,150,000	0.00

## **DECISION ITEM SUMMARY**

Budget Unit								
Decision Item	FY 2021	FY 2021	FY 2022	FY 2022	FY 2023	FY 2023	GOV AS	GOV AS
Budget Object Summary	ACTUAL	ACTUAL	BUDGET	BUDGET	DEPT REQ	DEPT REQ	AMENDED REC	AMENDED REC
Fund	DOLLAR	FTE	DOLLAR	FTE	DOLLAR	FTE	DOLLAR	FTE
ADULT HIGH SCHOOL								
CORE								
EXPENSE & EQUIPMENT								
GENERAL REVENUE	1,455,000	0.00	2,000,000	0.00	2,000,000	0.00	2,000,000	0.00
TEMP ASSIST NEEDY FAM FEDERAL	4,300,000	0.00	4,900,000	0.00	4,900,000	0.00	4,900,000	0.00
TOTAL - EE	5,755,000	0.00	6,900,000	0.00	6,900,000	0.00	6,900,000	0.00
TOTAL	5,755,000	0.00	6,900,000	0.00	6,900,000	0.00	6,900,000	0.00
GRAND TOTAL	\$5,755,000	0.00	\$6,900,000	0.00	\$6,900,000	0.00	\$6,900,000	0.00

## **DECISION ITEM DETAIL**

Budget Unit	FY 2021	FY 2021	FY 2022	FY 2022	FY 2023	FY 2023	GOV AS	GOV AS
Decision Item	ACTUAL	ACTUAL	BUDGET	BUDGET	DEPT REQ	DEPT REQ	AMENDED REC	AMENDED REC
Budget Object Class	DOLLAR	FTE	DOLLAR	FTE	DOLLAR	FTE	DOLLAR	FTE
SNAP ADULT HIGH SCHOOL								
CORE								
PROFESSIONAL SERVICES	2,500,000	0.00	3,150,000	0.00	3,150,000	0.00	3,150,000	0.00
TOTAL - EE	2,500,000	0.00	3,150,000	0.00	3,150,000	0.00	3,150,000	0.00
GRAND TOTAL	\$2,500,000	0.00	\$3,150,000	0.00	\$3,150,000	0.00	\$3,150,000	0.00
GENERAL REVENUE	\$0	0.00	\$0	0.00	\$0	0.00	\$0	0.00
FEDERAL FUNDS	\$2,500,000	0.00	\$3,150,000	0.00	\$3,150,000	0.00	\$3,150,000	0.00
OTHER FUNDS	\$0	0.00	\$0	0.00	\$0	0.00	\$0	0.00

## **DECISION ITEM DETAIL**

Budget Unit	FY 2021	FY 2021	FY 2022	FY 2022	FY 2023	FY 2023	GOV AS	GOV AS
Decision Item	ACTUAL	ACTUAL	BUDGET	BUDGET	DEPT REQ	DEPT REQ	AMENDED REC	AMENDED REC
Budget Object Class	DOLLAR	FTE	DOLLAR	FTE	DOLLAR	FTE	DOLLAR	FTE
ADULT HIGH SCHOOL								
CORE								
PROFESSIONAL SERVICES	5,755,000	0.00	6,900,000	0.00	6,900,000	0.00	6,900,000	0.00
TOTAL - EE	5,755,000	0.00	6,900,000	0.00	6,900,000	0.00	6,900,000	0.00
GRAND TOTAL	\$5,755,000	0.00	\$6,900,000	0.00	\$6,900,000	0.00	\$6,900,000	0.00
GENERAL REVENUE	\$1,455,000	0.00	\$2,000,000	0.00	\$2,000,000	0.00	\$2,000,000	0.00
FEDERAL FUNDS	\$4,300,000	0.00	\$4,900,000	0.00	\$4,900,000	0.00	\$4,900,000	0.00
OTHER FUNDS	\$0	0.00	\$0	0.00	\$0	0.00	\$0	0.00

Department: Social Services HB Section(s): 11.150

Program Name: Adult High School (Excel Centers)

Program is found in the following core budget(s): Missouri Work Programs

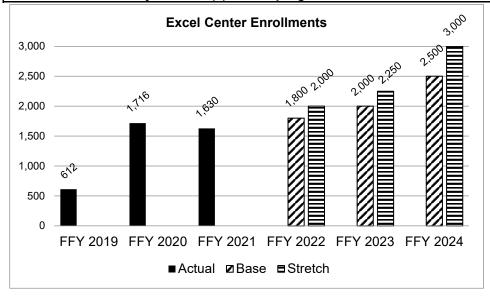
### 1a. What strategic priority does this program address?

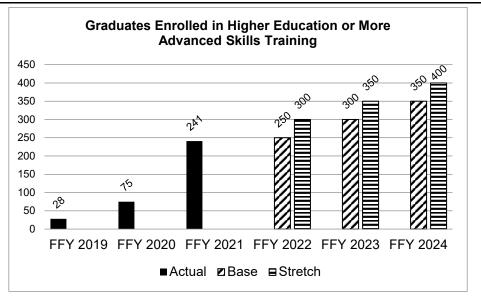
Move families to economic independence

## 1b. What does this program do?

The Department of Social Services administers a portion of the funding for the Excel Centers. The Excel Centers were bid through the Department of Education and Secondary Education and awarded to MERS Goodwill. The funding is allocated through DSS. The Excel Centers offer free public high school for adults 21 and over through flexible class schedules, supportive relationships with staff, and a life coach who works with students to find solutions for life's challenges that could hinder progress. While earning their diploma, students earn college credits and a variety of industry-recognized certifications in order to increase their earning potential. Excel Centers provide a free drop-in center for child care, transportation assistance, extended hours and year-round operations to support students as they work toward the goal of earning a diploma.

### 2a. Provide an activity measure(s) for the program.



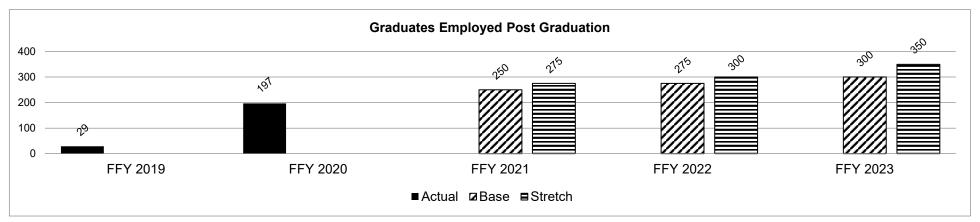


At least 50% of school's graduates will attain an industry certification or enroll in higher education or more advanced skills training within 6 months of graduation.

Department: Social Services HB Section(s): 11.150

Program Name: Adult High School (Excel Centers)

Program is found in the following core budget(s): Missouri Work Programs

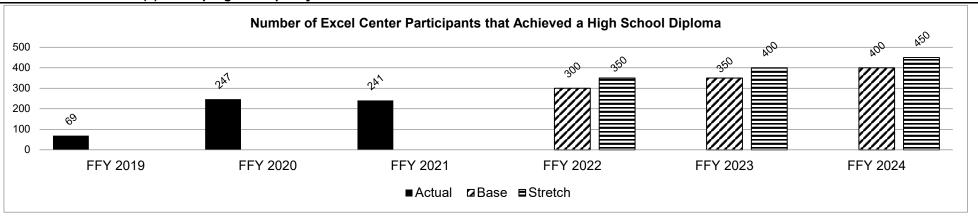


At least 85% who do not enroll in higher education or more advanced skills training will be employed within 6 months of graduation.

This was a new measure in FFY 2019; therefore, there is no data to report prior to FFY 2019.

FFY 2021 data will be available in April 2022.

## 2b. Provide a measure(s) of the program's quality.



The Excel Centers offer participants the opportunity to achieve a high school diploma as an adult with on-site accredited staff. House Bill 93 (2017) requires each year, at least 75% of the school's students will graduate or continue working toward a high school diploma and, if applicable an industry certification.

Department: Social Services HB Section(s): 11.150

Program Name: Adult High School (Excel Centers)

Program is found in the following core budget(s): Missouri Work Programs

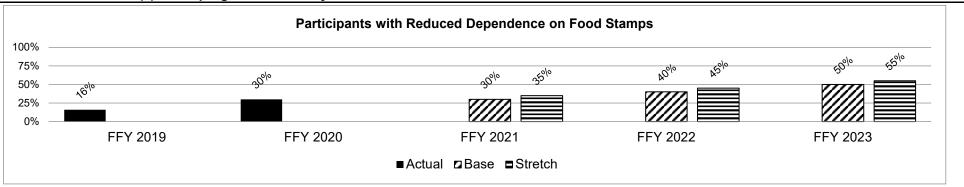
### 2c. Provide a measure(s) of the program's impact.

House Bill 93 (2017) requires the school graduates who enter the workforce shall have, on average, a wage rate at 20% greater than the average Missouri wage rate for individuals without high school diplomas.

In order to become self-sufficient and non-reliant on government benefits, the Excel Center participant's wages must increase. The wage change of Excel Center participants four quarters prior to leaving the program compared to four quarters after leaving the program is being reviewed.

Quarterly Wage match data is pending for the 29 individuals employed in FFY 2019 and 197 employed in FFY 2020 (reported in 2a) due to system limitations and will be available in April 2022.

### 2d. Provide a measure(s) of the program's efficiency.



This was a new measure in FFY 2019; therefore, there is no data to report prior to FFY 2019.

FFY 2021 data will be available in April 2022.

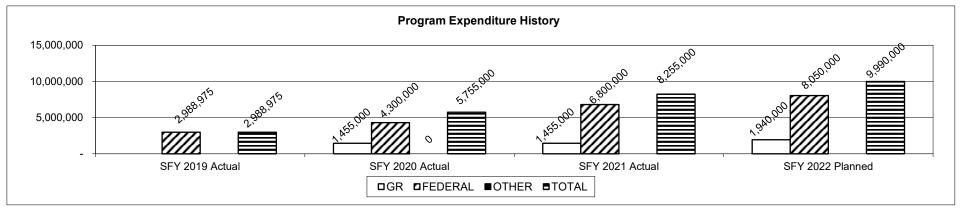
To ensure the program is efficient, the benefit level usage must be measured over time. The Excel Centers change in benefit level of participants four quarters prior to leaving the program compared to four quarters after leaving the program.

Department: Social Services HB Section(s): 11.150

Program Name: Adult High School (Excel Centers)

Program is found in the following core budget(s): Missouri Work Programs

## 3. Provide actual expenditures for the prior three fiscal years and planned expenditures for the current fiscal year. (Note: Amounts do not include fringe benefit costs.)



SFY 2022 Planned is net of reverted.

### 4. What are the sources of the "Other " funds?

N/A

## 5. What is the authorization for this program, i.e., federal or state statute, etc.? (Include the federal program number, if applicable.)

House Bill 93 established the required bidding process for Excel Centers through DESE. TANF and FNS funding was allocated through DSS. TANF Funding: State Statute: Section 208.040, RSMo. Federal Law: PL 104-193 and PRWORA of 1996

## 6. Are there federal matching requirements? If yes, please explain.

Expenditures for the Adult High School program are claimed to Supplemental Nutrition Assistance Program (SNAP) Admin – Education and Training 50% (50% FF and 50% State Match), and Temporary Assistance for Needy Families (TANF) Block Grant as State Maintenance of Effort (MOE). For the SNAP portion that is 50% federally funded, contractors are providing the state match by leveraging their non-federal resources.

## 7. Is this a federally mandated program? If yes, please explain.

No.

**Department: Social Services** 

**Budget Unit:** 90102C

**Division: Family Support** 

Jobs League (Previously Summer Jobs)

Core: Missouri Work Program- Jobs League

**HB Section:** 11.150

### **CORE FINANCIAL SUMMARY**

		FY 2023 Budg	et Request			FY 2	023 Governor's	Recommendatio	n
	GR	Federal	Other	Total		GR	Federal	Other	Total
PS	0	0	0	0	PS	0	0	0	0
EE	0	0	0	0	EE	0	0	0	0
PSD	0	850,000	0	850,000	PSD	0	850,000	0	850,000
TRF	0	0	0	0	TRF	0	0	0	0
Total	0	850,000	0	850,000	Total	0	850,000	0	850,000
FTE	0.00	0.00	0.00	0.00	FTE	0.00	0.00	0.00	0.00

Est. Fringe	0	0	0	0

Note: Fringes budgeted in House Bill 5 except for certain fringes budgeted directly to MoDOT, Highway Patrol, and Conservation.

Est. Fringe	0	0	0	C
Mata. Frings	budaatad in I la.	OD DILLE OVOCANTA	iau aautain fuinasa	budaatad

Note: Fringes budgeted in House Bill 5 except for certain fringes budgeted directly to MoDOT, Highway Patrol, and Conservation.

Other Funds: N/A

Other Funds: N/A

## 2. CORE DESCRIPTION

The Department of Social Services, Family Support Division receives a Temporary Assistance for Needy Families (TANF) block grant from the US Department of Health and Human Services, Administration for Children and Families. TANF was created in the 1996 welfare reform law (P. L. 104-193). TANF provides a variety of employment and training programs that meet one or more of the four purposes of TANF.

The four purposes of the TANF program are:

- To provide assistance to needy families to help keep children in the home
- To end dependence of needy parents by promoting job preparation, work, and marriage
- To prevent and reduce out-of-wedlock pregnancies
- To encourage the formation and maintenance of two-parent families

The Department of Social Services, Family Support Division (FSD) provides funding to the Workforce Development Boards to help low-income youth, ages fourteen (14) through twenty-four (24), who qualify under Temporary Assistance for Needy Families (TANF), by providing opportunities to gain real-world skills through paid work experience.

## 3. PROGRAM LISTING (list programs included in this core funding)

Jobs League Program (formerly Summer Jobs)

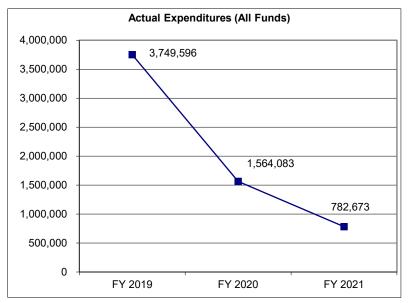
Department: Social Services Budget Unit: 90102C

**Division: Family Support**Jobs League (Previously Summer Jobs)

Core: Missouri Work Program- Jobs League HB Section: 11.150

### 4. FINANCIAL HISTORY

	FY 2019 Actual	FY 2020 Actual	FY 2021 Actual	FY 2022 Current Yr.
Appropriation (All Funds)	5,500,000	4,000,000	4,000,000	850,000
Less Reverted (All Funds)	0	0	0	0
Less Restricted (All Funds)	0	0	0	0
Budget Authority (All Funds)	5,500,000	4,000,000	4,000,000	850,000
Actual Expenditures (All Funds)	3,749,596	1,564,083	782,673	
Unexpended (All Funds)	1,750,404	2,435,917	3,217,327	N/A
Unexpended, by Fund: General Revenue	0	0	0	N/A
Federal	1,750,404	2,435,917	3,217,327	N/A
Other	0	0	0	N/A
		(1)		(2)



Reverted includes the statutory three- percent reserve (when applicable).

Restricted includes any Governor's Expenditure Restriction (when applicable).

### **NOTES:**

TANF Work programs were transferred to the Missouri Work Program in FY 2021.

- (1) FY 2020- There was core reduction of \$1,500,000 FF.
- **(2)** FY 2022- There was a core reduction of \$3,150,000 FF.

<sup>\*</sup>Current year restricted amount is as of January 15, 2022.

## **CORE RECONCILIATION DETAIL**

# DEPARTMENT OF SOCIAL SERVICES TANF SUMMER JOBS PROGRAM

## **5. CORE RECONCILIATION DETAIL**

	Budget	FTF	OD		Fadanal	Other		Total	_
	Class	FTE	GR		Federal	Other		Total	E
TAFP AFTER VETOES									
	PD	0.00		0	850,000		0	850,000	_
	Total	0.00		0	850,000		0	850,000	- -
DEPARTMENT CORE REQUEST									
	PD	0.00		0	850,000		0	850,000	
	Total	0.00		0	850,000		0	850,000	-   <u>-</u>
GOVERNOR'S RECOMMENDED CORE									
	PD	0.00		0	850,000		0	850,000	_
	Total	0.00		0	850,000		0	850,000	_

## **DECISION ITEM SUMMARY**

Budget Unit								
Decision Item	FY 2021	FY 2021	FY 2022	FY 2022	FY 2023	FY 2023	GOV AS	GOV AS
Budget Object Summary	ACTUAL	ACTUAL	BUDGET	BUDGET	DEPT REQ	DEPT REQ	AMENDED REC	AMENDED REC
Fund	DOLLAR	FTE	DOLLAR	FTE	DOLLAR	FTE	DOLLAR	FTE
TANF SUMMER JOBS PROGRAM								
CORE								
PROGRAM-SPECIFIC								
TEMP ASSIST NEEDY FAM FEDERAL	782,673	0.00	850,000	0.00	850,000	0.00	850,000	0.00
TOTAL - PD	782,673	0.00	850,000	0.00	850,000	0.00	850,000	0.00
TOTAL	782,673	0.00	850,000	0.00	850,000	0.00	850,000	0.00
GRAND TOTAL	\$782,673	0.00	\$850,000	0.00	\$850,000	0.00	\$850,000	0.00

## DECISION ITEM DETAIL

Budget Unit Decision Item	FY 2021 ACTUAL	FY 2021 ACTUAL	FY 2022 BUDGET	FY 2022 BUDGET	FY 2023 DEPT REQ	FY 2023 DEPT REQ	GOV AS AMENDED REC	GOV AS AMENDED REC
Budget Object Class	DOLLAR	FTE	DOLLAR	FTE	DOLLAR	FTE	DOLLAR	FTE
TANF SUMMER JOBS PROGRAM								
CORE								
PROGRAM DISTRIBUTIONS	782,673	0.00	850,000	0.00	850,000	0.00	850,000	0.00
TOTAL - PD	782,673	0.00	850,000	0.00	850,000	0.00	850,000	0.00
GRAND TOTAL	\$782,673	0.00	\$850,000	0.00	\$850,000	0.00	\$850,000	0.00
GENERAL REVENUE	\$0	0.00	\$0	0.00	\$0	0.00	\$0	0.00
FEDERAL FUNDS	\$782,673	0.00	\$850,000	0.00	\$850,000	0.00	\$850,000	0.00
OTHER FUNDS	\$0	0.00	\$0	0.00	\$0	0.00	\$0	0.00

Department: Social Services HB Section(s): 11.150

Program Name: Jobs League (Previously Summer Jobs)

Program is found in the following core budget(s): Missouri Work Programs

### 1a. What strategic priority does this program address?

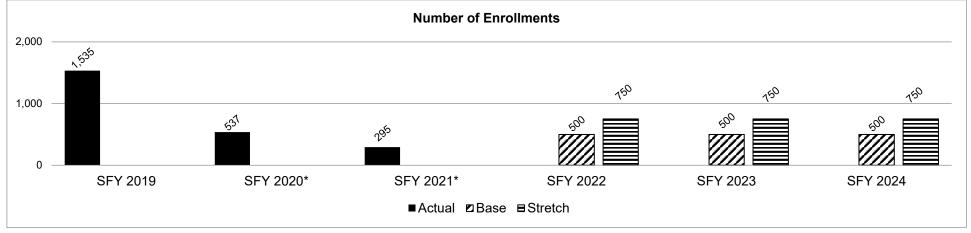
Move families to economic independence

## 1b. What does this program do?

The Department of Social Services, Family Support Division (FSD) provides funding to the Workforce Development Boards to administer the Jobs League Program. Previously this program was known as Summer Jobs; however, it now operates year round. This program helps low-income youth, ages fourteen (14) through twenty-four (24), who qualify under Temporary Assistance for Needy Families (TANF), by providing opportunities to gain real-world skills through paid work experience.

## 2a. Provide an activity measure(s) for the program.

The Jobs League Program measures the number of enrolled youth. The goal is to increase enrollment each year.



<sup>\*</sup>The decrease in SFY 2020 and SFY 2021 can be attributed to changes that occurred during the COVID-19 pandemic.

Note: In SFY 2022, funding will be decreased. Projections reflect this change.

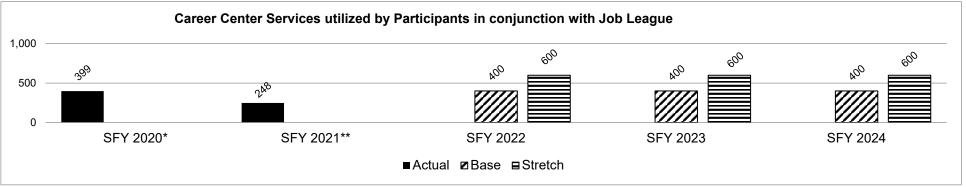
Department: Social Services HB Section(s): 11.150

Program Name: Jobs League (Previously Summer Jobs)

Program is found in the following core budget(s): Missouri Work Programs

### 2b. Provide a measure(s) of the program's quality.

The Jobs League Program measures the other career center services utilized by participants in conjunction with Jobs League (workshops, trainings).



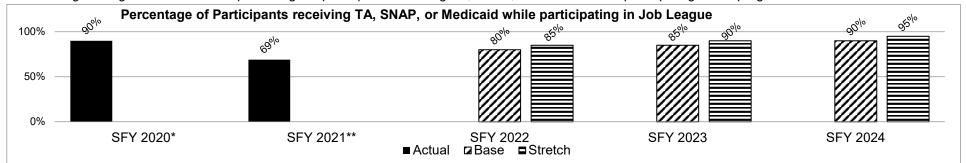
FSD began administering this program effective October 2019.

SFY 2020 actual was updated to reflect more accurate data.

\*This was a new measure in SFY 2020; therefore, there is no data to report prior to SFY 2020.

## 2c. Provide a measure(s) of the program's impact.

The Jobs League Program measures the percentage of participants receiving TA, SNAP, or Medicaid while participating in this program.



FSD began administering this program effective October 2019.

SFY 2020 actual was updated to reflect more accurate data.

<sup>\*\*</sup>The decrease in SFY 2021 can be attributed to changes that occurred during the COVID-19 pandemic.

<sup>\*</sup>This was a new measure in SFY 2020; therefore, there is no data to report prior to SFY 2020.

<sup>\*\*</sup>The decrease in SFY 2021 can be attributed to changes that occurred during the COVID-19 pandemic.

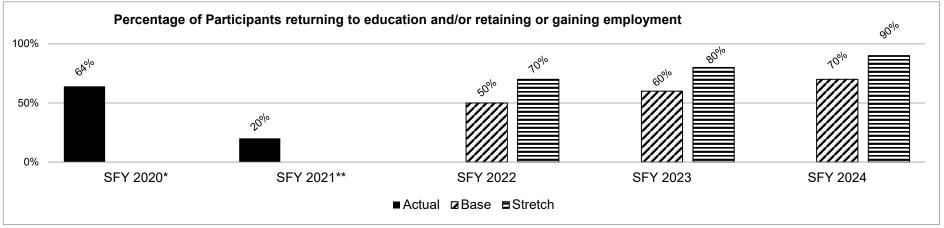
Department: Social Services HB Section(s): 11.150

**Program Name: Jobs League (Previously Summer Jobs)** 

Program is found in the following core budget(s): Missouri Work Programs

## 2d. Provide a measure(s) of the program's efficiency.

The Jobs League Program measures the percentage of participants returning to education, retaining or gaining employment, or combination.



FSD began administering this program effective October 2019.

SFY 2020 actual was updated to reflect more accurate data.

<sup>\*</sup>This was a new measure in SFY 2020; therefore, there is no data to report prior to SFY 2020.

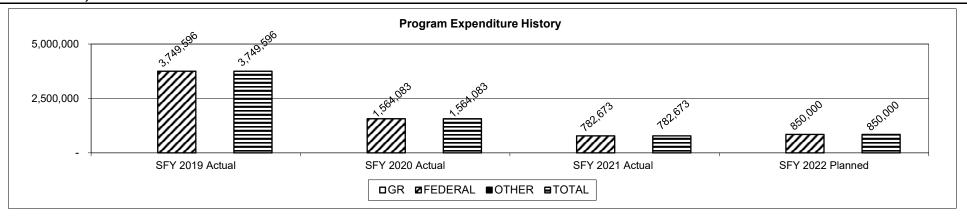
<sup>\*\*</sup>The decrease in SFY 2021 can be attributed to changes that occurred during the COVID-19 pandemic.

Department: Social Services HB Section(s): 11.150

Program Name: Jobs League (Previously Summer Jobs)

Program is found in the following core budget(s): Missouri Work Programs

## 3. Provide actual expenditures for the prior three fiscal years and planned expenditures for the current fiscal year. (Note: Amounts do not include fringe benefit costs.)



### 4. What are the sources of the "Other " funds?

N/A

## 5. What is the authorization for this program, i.e., federal or state statute, etc.? (Include the federal program number, if applicable.)

State statute: Section 208.040, RSMo. Federal law: PL 104-193 and PRWORA of 1996

## 6. Are there federal matching requirements? If yes, please explain.

There is a state Maintenance of Effort (MOE) required to earn the TANF block grant. Expenditures from other programs also provide state MOE required to earn the TANF block grant.

## 7. Is this a federally mandated program? If yes, please explain.

No.

Department: Social Services Budget Unit:

**Division: Family Support** 

Core: Missouri Work Program- Jobs for America's Graduates HB Section: 11.150

### 1. CORE FINANCIAL SUMMARY

		FY 2023 Budg	et Request			FY 20	023 Governor's	Recommendation	n
	GR	Federal	Other	Total		GR	Federal	Other	Total
PS	0	0	0	0	PS	0	0	0	0
EE	0	0	0	0	EE	0	0	0	0
PSD	0	2,750,000	0	2,750,000	PSD	0	2,750,000	0	2,750,000
TRF	0	0	0	0	TRF	0	0	0	0
Total	0	2,750,000	0	2,750,000	Total	0	2,750,000	0	2,750,000
FTE	0.00	0.00	0.00	0.00	FTE	0.00	0.00	0.00	0.00

Est. Fringe	0	0	0	0	Est. F

Note: Fringes budgeted in House Bill 5 except for certain fringes budgeted directly to MoDOT, Highway Patrol, and Conservation.

Other Funds: N/A

Est. Fringe 0 0 0 0

Note: Fringes budgeted in House Bill 5 except for certain fringes budgeted directly to MoDOT, Highway Patrol, and Conservation.

90104C

Other Funds: N/A

### 2. CORE DESCRIPTION

The Department of Social Services, Family Support Division receives a Temporary Assistance for Needy Families (TANF) block grant from the US Department of Health and Human Services, Administration for Children and Families. TANF was created in the 1996 welfare reform law (P. L. 104-193). TANF provides a variety of employment and training programs that meet one or more of the four purposes of TANF.

The four purposes of the TANF program are:

- To provide assistance to needy families to help keep children in the home
- To end dependence of needy parents by promoting job preparation, work, and marriage
- To prevent and reduce out-of-wedlock pregnancies
- To encourage the formation and maintenance of two-parent families

The Department of Social Services, Family Support Division administers the Jobs for America's Graduates (JAG) program funded through the Temporary Assistance for Needy Families (TANF) grant.

## 3. PROGRAM LISTING (list programs included in this core funding)

Jobs for America's Graduates (JAG)

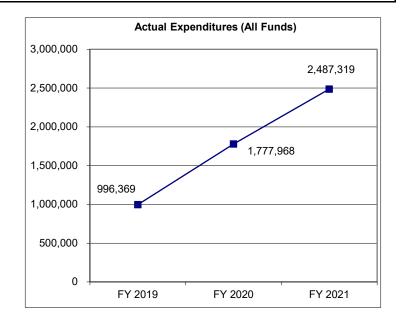
Department: Social Services Budget Unit: 90104C

**Division: Family Support** 

Core: Missouri Work Program- Jobs for America's Graduates HB Section: 11.150

### 4. FINANCIAL HISTORY

	FY 2019 Actual	FY 2020 Actual	FY 2021 Actual	FY 2022 Current Yr.
Appropriation (All Funds)	1,000,000	2,000,000	2,750,000	2,750,000
Less Reverted (All Funds)	0	0	0	0
Less Restricted (All Funds)	0	0	0	0
Budget Authority (All Funds)	1,000,000	2,000,000	2,750,000	2,750,000
Actual Expenditures (All Funds)	996,369	1,777,968	2,487,319	N/A
Unexpended (All Funds)	3,631	222,032	262,681	N/A
Unexpended, by Fund: General Revenue	0	0	0	N/A
Federal	3,631	222,032	262,681	N/A
Other	0,001	0	0	N/A
	(1)	(2)	(3)	- "" "



Reverted includes the statutory three- percent reserve (when applicable).

Restricted includes any Governor's Expenditure Restriction (when applicable).

### **NOTES:**

TANF Work programs were transferred to the Missouri Work Program in FY 2021.

- (1) FY 2019- There was a core increase of \$250,000 FF.
- (2) FY 2020- There was a core increase of \$1,000,000 FF.
- (3) FY 2021- There was a core increase of \$750,000 FF.

<sup>\*</sup>Current year restricted amount is as of January 15, 2022.

## **CORE RECONCILIATION DETAIL**

# DEPARTMENT OF SOCIAL SERVICES TANF JOBS FOR AMERICAN GRADS

## **5. CORE RECONCILIATION DETAIL**

	Budget								
	Class	FTE	GR		Federal	Other		Total	Е
TAFP AFTER VETOES									
	PD	0.00		0	2,750,000		0	2,750,000	)
	Total	0.00		0	2,750,000		0	2,750,000	)
DEPARTMENT CORE REQUEST									_
	PD	0.00		0	2,750,000		0	2,750,000	)
	Total	0.00		0	2,750,000		0	2,750,000	- ) =
GOVERNOR'S RECOMMENDED	CORE								
	PD	0.00		0	2,750,000		0	2,750,000	)
	Total	0.00		0	2,750,000		0	2,750,000	

## **DECISION ITEM SUMMARY**

GRAND TOTAL	\$2,487,319	0.00	\$2,750,000	0.00	\$2,750,000	0.00	\$3,050,000	0.00
TOTAL	0	0.00	0	0.00	0	0.00	300,000	0.00
TOTAL - PD	0	0.00	0	0.00	0	0.00	300,000	0.00
Jobs for America's Graduates - 1886002 PROGRAM-SPECIFIC TEMP ASSIST NEEDY FAM FEDERAL	0	0.00	0	0.00	0	0.00	300,000	0.00
TOTAL	2,487,319	0.00	2,750,000	0.00	2,750,000	0.00	2,750,000	0.00
TOTAL - PD	2,487,319	0.00	2,750,000	0.00	2,750,000	0.00	2,750,000	0.00
PROGRAM-SPECIFIC TEMP ASSIST NEEDY FAM FEDERAL	2,487,319	0.00	2,750,000	0.00	2,750,000	0.00	2,750,000	
CORE								
TANF JOBS FOR AMERICAN GRADS								
Fund	DOLLAR	FTE	DOLLAR	FTE	DOLLAR	FTE	DOLLAR	FTE
Decision Item  Budget Object Summary	FY 2021 ACTUAL	FY 2021 ACTUAL	FY 2022 BUDGET	FY 2022 BUDGET	FY 2023 DEPT REQ	FY 2023 DEPT REQ	AMENDED REC	GOV AS AMENDED REC
Budget Unit	EV 2024	EV 2024	EV 2022	EV 2022	EV 2022	EV 2022	GOV AS	001/40

## **DECISION ITEM DETAIL**

Budget Unit	FY 2021	FY 2021	FY 2022	FY 2022	FY 2023	FY 2023	GOV AS	GOV AS
Decision Item	ACTUAL	ACTUAL	BUDGET	BUDGET	DEPT REQ	DEPT REQ	AMENDED REC	AMENDED REC
Budget Object Class	DOLLAR	FTE	DOLLAR	FTE	DOLLAR	FTE	DOLLAR	FTE
TANF JOBS FOR AMERICAN GRADS								
CORE								
PROGRAM DISTRIBUTIONS	2,487,319	0.00	2,750,000	0.00	2,750,000	0.00	2,750,000	0.00
TOTAL - PD	2,487,319	0.00	2,750,000	0.00	2,750,000	0.00	2,750,000	0.00
GRAND TOTAL	\$2,487,319	0.00	\$2,750,000	0.00	\$2,750,000	0.00	\$2,750,000	0.00
GENERAL REVENUE	\$0	0.00	\$0	0.00	\$0	0.00	\$0	0.00
FEDERAL FUNDS	\$2,487,319	0.00	\$2,750,000	0.00	\$2,750,000	0.00	\$2,750,000	0.00
OTHER FUNDS	\$0	0.00	\$0	0.00	\$0	0.00	\$0	0.00

Department: Social Services HB Section(s): 11.150

Program Name: Jobs for America's Graduates

Program is found in the following core budget(s): Missouri Work Programs

#### 1a. What strategic priority does this program address?

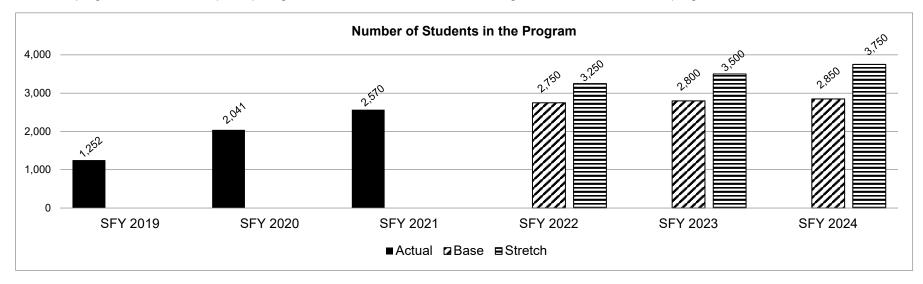
Coordinate and align work programs to support meaningful, sustainable employment

#### 1b. What does this program do?

The Department of Social Services, Family Support Division administers the Jobs for America's Graduates (JAG) program funded through the Temporary Assistance for Needy Families (TANF) grant. The grant funding is allocated to ninety six (96) Missouri schools in sixty-five (65) school districts, to help at-risk middle and high school students by providing classroom and work-based learning experiences. The goal is for students to make a successful transition to post-secondary education and meaningful employment, with self-sustaining wages to decrease the need for government assistance.

#### 2a. Provide an activity measure(s) for the program.

The JAG program works with the participating schools to enroll at-risk middle and high school students into the program.



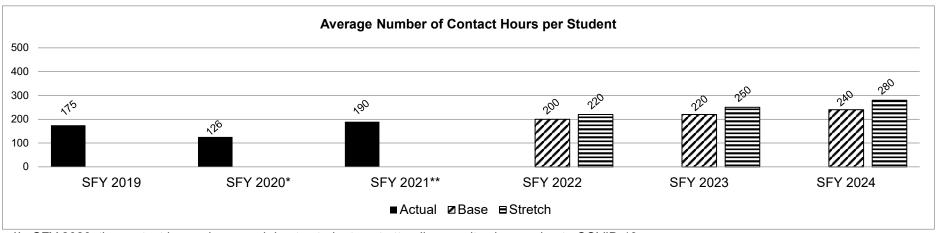
Department: Social Services HB Section(s): 11.150

Program Name: Jobs for America's Graduates

Program is found in the following core budget(s): Missouri Work Programs

### 2b. Provide a measure(s) of the program's quality.

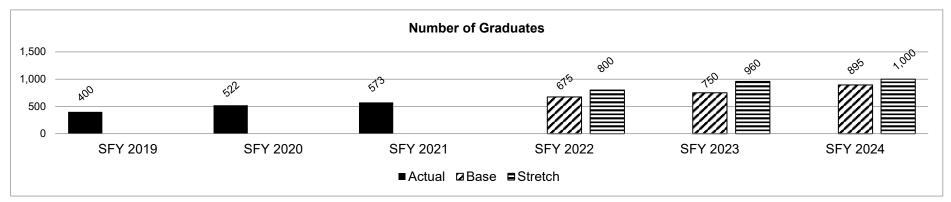
The JAG program measures the average number of contact hours with the students. The goal is to increase these hours both in school and through extracurricular activities.



<sup>\*</sup>In SFY 2020, the contact hours decreased due to students not attending on-site classes due to COVID-19.

## 2c. Provide a measure(s) of the program's impact.

The JAG program measures the number of high school graduates. The goal is to increase the number of graduates each year.



<sup>\*\*</sup>In SFY 2021, the contact hours increased due to students attending hybrid, virtual and on-site classes due to COVID-19.

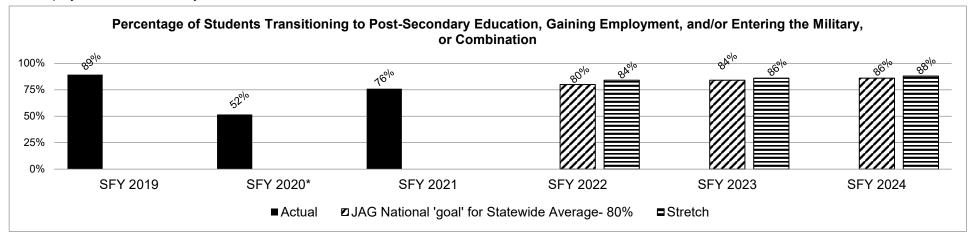
Department: Social Services HB Section(s): 11.150

**Program Name: Jobs for America's Graduates** 

Program is found in the following core budget(s): Missouri Work Programs

## 2d. Provide a measure(s) of the program's efficiency.

The JAG program measures students in the first year after they have left. The goal is to continue to increase those transitioning into education, employment and the military.



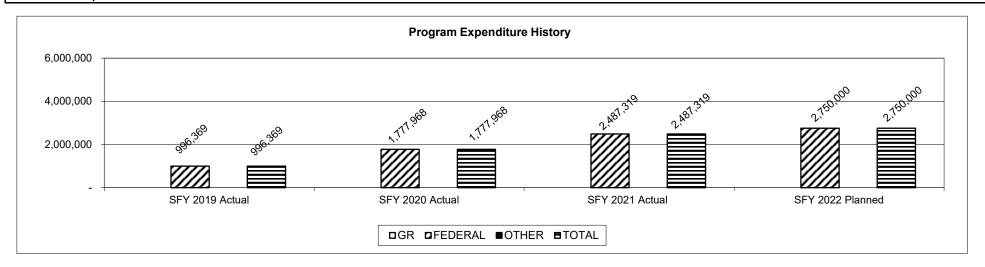
<sup>\*</sup>The decrease in SFY 2020 can be attributed to COVID-19.

Department: Social Services HB Section(s): 11.150

Program Name: Jobs for America's Graduates

Program is found in the following core budget(s): Missouri Work Programs

## 3. Provide actual expenditures for the prior three fiscal years and planned expenditures for the current fiscal year. (Note: Amounts do not include fringe benefit costs.)



#### 4. What are the sources of the "Other " funds?

N/A

## 5. What is the authorization for this program, i.e., federal or state statute, etc.? (Include the federal program number, if applicable.)

State statute: Section 208.040, RSMo. Federal law: PL 104-193 and PRWORA of 1996

## 6. Are there federal matching requirements? If yes, please explain.

Expenditures are claimed to Temporary Assistance for Needy Families (TANF) Block Grant (100% FF). There is also State Maintenance of Effort (MOE) required to earn the TANF block grant. Expenditures from other programs also provide state MOE required to earn the TANF block grant.

## 7. Is this a federally mandated program? If yes, please explain.

No.

**Department: Social Services Budget Unit** 90104C **Division: Family Support DI Name: Jobs for Americas Graduate** DI# 1886002 **HB Section** 11.15 1. AMOUNT OF REQUEST FY 2023 Budget Request FY 2023 Governor's Recommendation GR Other GR **Federal** Other **Federal** Total Total PS 0 PS 0 0 0 0 0 0 0 EE ΕE 0 0 0 0 0 0 0 **PSD** 0 0 0 0 0 0 **PSD** 300,000 300,000 **TRF TRF** 0 0 0 0 300,000 Total 0 0 0 Total 300,000 FTE 0.00 0.00 0.00 0.00 FTE 0.00 0.00 0.00 0.00 Est. Fringe Est. Fringe 0 Note: Fringes budgeted in House Bill 5 except for certain fringes Note: Fringes budgeted in House Bill 5 except for certain fringes budgeted directly to MoDOT, Highway Patrol, and Conservation. budgeted directly to MoDOT, Highway Patrol, and Conservation. Other Funds: Other Funds: Non-Counts: Non-Counts: 2. THIS REQUEST CAN BE CATEGORIZED AS: New Legislation New Program Fund Switch Federal Mandate Program Expansion Cost to Continue GR Pick-Up Space Request **Equipment Replacement** Pay Plan Other:

Department: Social Services Budget Unit 90104C

**Division: Family Support** 

DI Name: Jobs for Americas Graduate DI# 1886002 HB Section 11.15

# 3. WHY IS THIS FUNDING NEEDED? PROVIDE AN EXPLANATION FOR ITEMS CHECKED IN #2. INCLUDE THE FEDERAL OR STATE STATUTORY OR CONSTITUTIONAL AUTHORIZATION FOR THIS PROGRAM.

The Department of Social Services, Family Support Division administers the Jobs for America's Graduates (JAG) program funded through the Temporary Assistance for Needy Families (TANF) grant. The grant funding is allocated to ninety six (96) Missouri schools in sixty-five (65) school districts, to help at-risk middle and high school students by providing classroom and work-based learning experiences. The goal is for students to make a successful transition to post-secondary education and meaningful employment, with self-sustaining wages to decrease the need for government assistance.

The Governor has recommended additional funding for this existing Program.

4. DESCRIBE THE DETAILED ASSUMPTIONS USED TO DERIVE THE SPECIFIC REQUESTED AMOUNT. (How did you determine that the requested number of FTE were appropriate? From what source or standard did you derive the requested levels of funding? Were alternatives such as outsourcing or automation considered? If based on new legislation, does request tie to TAFP fiscal note? If not, explain why. Detail which portions of the request are one-times and how those amounts were calculated.)

There are a total of 226 school districts in Missouri. Currently, the JAG-Missouri program offers 94 programs in 65 school districts serving about 2,570 students (FY21). This additional funding will allow JAG-Missouri to add an additional 5-6 school districts, establishing 8-12 new programs across the state.

5. BREAK DOWN THE REQUEST BY	<b>BUDGET OBJEC</b>	T CLASS, J	OB CLASS, A	ND FUND S	OURCE. IDEN	ITIFY ONE-	TIME COSTS.		
									Gov
	Gov Rec	Gov Rec	Gov Rec	Gov Rec	Gov Rec	Gov Rec	Gov Rec	Gov Rec	Rec
									One-
									Time
	GR	GR	FED	FED	OTHER	OTHER	TOTAL	TOTAL	DOLL
Budget Object Class/Job Class	DOLLARS	FTE	DOLLARS	FTE	DOLLARS	FTE	DOLLARS	FTE	ARS
Program Distributions (BOBC 800)	0		300,000				300,000		
							0		
Total EE	0		300,000		0		300,000		0
Grand Total	0	0.0	300,000	0.0	0	0.0	300,000	0.0	0
1									

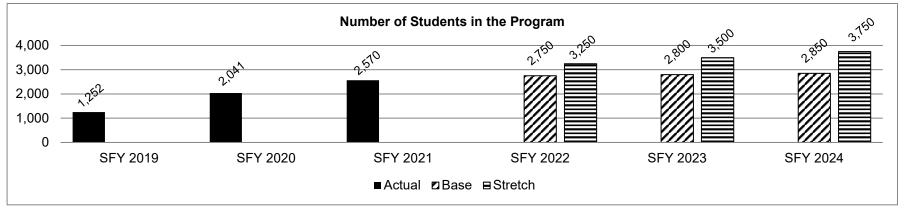
Department: Social Services Budget Unit 90104C

**Division: Family Support** 

DI Name: Jobs for Americas Graduate DI# 1886002 HB Section 11.15

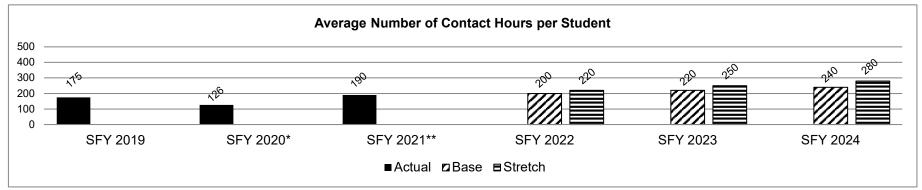
# 6. PERFORMANCE MEASURES (If new decision item has an associated core, separately identify projected performance with & without additional funding.)

#### 6a. Provide an activity measure(s) for the program.



## 6b. Provide a measure(s) of the program's quality.

The JAG program measures the average number of contact hours with the students. The goal is to increase these hours both in school and through extracurricular activities.



<sup>\*</sup>In SFY 2020, the contact hours decreased due to students not attending on-site classes due to COVID-19.

<sup>\*\*</sup>In SFY 2021, the contact hours increased due to students attending hybrid, virtual and on-site classes due to COVID-19.

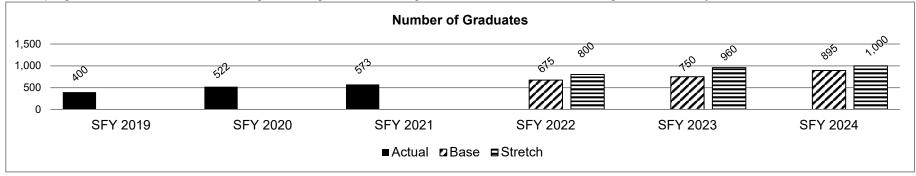
Department: Social Services Budget Unit 90104C

**Division: Family Support** 

DI Name: Jobs for Americas Graduate DI# 1886002 HB Section 11.15

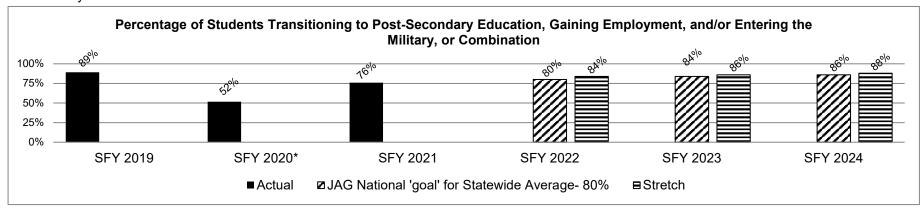
#### 6c. Provide a measure(s) of the program's impact.

The JAG program measures the number of high school graduates. The goal is to increase the number of graduates each year.



## 6d. Provide a measure(s) of the program's efficiency.

The JAG program measures students in the first year after they have left. The goal is to continue to increase those transitioning into education, employment and the military.



<sup>\*</sup>The decrease in SFY 2020 can be attributed to COVID-19.

#### 7. STRATEGIES TO ACHIEVE THE PERFORMANCE MEASUREMENT TARGETS:

Strategies are development.

## **DECISION ITEM SUMMARY**

Budget Unit								
Decision Item	FY 2021	FY 2021	FY 2022	FY 2022	FY 2023	FY 2023	GOV AS	GOV AS
Budget Object Summary	ACTUAL	ACTUAL	BUDGET	BUDGET	DEPT REQ	DEPT REQ	AMENDED REC	AMENDED REC
Fund	DOLLAR	FTE	DOLLAR	FTE	DOLLAR	FTE	DOLLAR	FTE
TANF JOBS FOR AMERICAN GRADS								
CORE								
PROGRAM-SPECIFIC								
TEMP ASSIST NEEDY FAM FEDERAL	2,487,319	0.00	2,750,000	0.00	2,750,000	0.00	2,750,000	0.00
TOTAL - PD	2,487,319	0.00	2,750,000	0.00	2,750,000	0.00	2,750,000	0.00
TOTAL	2,487,319	0.00	2,750,000	0.00	2,750,000	0.00	2,750,000	0.00
Jobs for America's Graduates - 1886002								
PROGRAM-SPECIFIC								
TEMP ASSIST NEEDY FAM FEDERAL	0	0.00	0	0.00	0	0.00	300,000	0.00
TOTAL - PD	0	0.00	0	0.00	0	0.00	300,000	0.00
TOTAL	0	0.00	0	0.00	0	0.00	300,000	0.00
GRAND TOTAL	\$2,487,319	0.00	\$2,750,000	0.00	\$2,750,000	0.00	\$3,050,000	0.00

im\_disummary

## **DECISION ITEM DETAIL**

Budget Unit	FY 2021	FY 2021	FY 2022	FY 2022	FY 2023	FY 2023	GOV AS	GOV AS
Decision Item	ACTUAL	ACTUAL	BUDGET	BUDGET	DEPT REQ	DEPT REQ	AMENDED REC	AMENDED REC
Budget Object Class	DOLLAR	FTE	DOLLAR	FTE	DOLLAR	FTE	DOLLAR	FTE
TANF JOBS FOR AMERICAN GRADS								
Jobs for America's Graduates - 1886002								
PROGRAM DISTRIBUTIONS	0	0.00	0	0.00	0	0.00	300,000	0.00
TOTAL - PD	0	0.00	0	0.00	0	0.00	300,000	0.00
GRAND TOTAL	\$0	0.00	\$0	0.00	\$0	0.00	\$300,000	0.00
GENERAL REVENUE	\$0	0.00	\$0	0.00	\$0	0.00	\$0	0.00
FEDERAL FUNDS	\$0	0.00	\$0	0.00	\$0	0.00	\$300,000	0.00
OTHER FUNDS	\$0	0.00	\$0	0.00	\$0	0.00	\$0	0.00

#### **CORE DECISION ITEM**

**Department: Social Services** 

Budget Unit: 90101C

**Division: Family Support** 

**Core: Missouri Work Program- Community Work Support** 

0.00

**HB Section:** 11.150

#### 1. CORE FINANCIAL SUMMARY

	FY 2023 Budget Request					FY 2023 Governor's Recommendation			
	GR	Federal	Other	Total		GR	Federal	Other	Total
PS	0	0	0	0	PS	0	0	0	0
EE	1,855,554	0	0	1,855,554	EE	1,855,554	0	0	1,855,554
PSD	0	18,800,605	0	18,800,605	PSD	0	18,800,605	0	18,800,605
TRF	0	0	0	0	TRF	0	0	0	0
Total	1,855,554	18,800,605	0	20,656,159	Total	1,855,554	18,800,605	0	20,656,159

0.00

FTE

Est. Fringe	0	0	0	0

0.00

0.00

Note: Fringes budgeted in House Bill 5 except for certain fringes budgeted directly to MoDOT, Highway Patrol, and Conservation.

Est. Fringe 0 0 0 0 Note: Fringes budgeted in House Bill 5 except for certain fringes budgeted

0.00

directly to MoDOT, Highway Patrol, and Conservation.

0.00

Other Funds: N/A

FTE

Other Funds: N/A

#### 2. CORE DESCRIPTION

The Department of Social Services, Family Support Division receives a Temporary Assistance for Needy Families (TANF) block grant from the US Department of Health and Human Services, Administration for Children and Families. TANF was created in the 1996 welfare reform law (P. L. 104-193). TANF provides a variety of employment and training programs that meet one or more of the four purposes of TANF.

The four purposes of the TANF program are:

- To provide assistance to needy families to help keep children in the home
- $\bullet$  To end dependence of needy parents by promoting job preparation, work, and marriage
- To prevent and reduce out-of-wedlock pregnancies
- To encourage the formation and maintenance of two-parent families

Missouri Department of Social Services (DSS) is administering the Missouri Work Assistance (MWA) program funded through the Administration for Children and Families (ACF) Temporary Assistance for Needy Families (TANF) Block Grant.

## 3. PROGRAM LISTING (list programs included in this core funding)

Missouri Work Assistance (MWA)

0.00

0.00

#### **CORE DECISION ITEM**

Department: Social Services Budget Unit: 90101C

**Division: Family Support** 

Core: Missouri Work Program- Community Work Support HB Section: 11.150

### 4. FINANCIAL HISTORY

	FY 2019 Actual	FY 2020 Actual	FY 2021 Actual	FY 2022 Current Yr.
Appropriation (All Funds)	37,250,212	34,750,212	26,033,757	20,656,159
Less Reverted (All Funds)	(55,667)	(55,667)	(55,667)	(55,667)
Less Restricted (All Funds)	0	0	0	0
Budget Authority (All Funds)	37,194,545	34,694,545	25,978,090	20,600,492
Actual Expenditures (All Funds) Unexpended (All Funds)	24,192,028 13,002,517	27,237,343 7,457,202	17,313,724 8,664,366	N/A N/A
Unexpended, by Fund: General Revenue	0	449,971	0	N/A
Federal	13,002,517	7,007,231	8,664,366	N/A
Other	0	0	0,001,000	N/A
-	(1)	(2)	(3)	(4)

	Actual Exp	enditures (All Fund	s)
30,000,000 -		27,237,343	
25,000,000 -	24 102 029		
20,000,000 -	24,192,028		
15,000,000 -			17,313,724
10,000,000 -			
5,000,000 -			
0 -	FY 2019	FY 2020	FY 2021

Reverted includes the statutory three- percent reserve (when applicable).

Restricted includes any Governor's Expenditure Restriction (when applicable).

#### **NOTES:**

TANF Work programs were transferred to the Missouri Work Program in FY 2021.

- (1) FY 2019- There was a core increase in TANF Work Assistance of \$9,000,000 FF.
- (2) FY 2020- There was core reduction of \$2,500,000 FF.
- (3) FY 2021- There was core reduction of \$8,716,455 FF.
- (4) FY 2022- There was core reduction of \$5,377,598 FF.

<sup>\*</sup>Current year restricted amount is as of January 15, 2022.

### **CORE RECONCILIATION DETAIL**

# DEPARTMENT OF SOCIAL SERVICES COMMUNITY WORK SUPPORT

## **5. CORE RECONCILIATION DETAIL**

	Budget Class	FTE	GR	Federal	Other	Total	Explanation
	Class	FIE	GK	reuerai	Other	IOlai	Explanation
TAFP AFTER VETOES							
	EE	0.00	1,855,554	0	0	1,855,554	
	PD	0.00	0	19,300,605	0	19,300,605	
	Total	0.00	1,855,554	19,300,605	0	21,156,159	) =
DEPARTMENT CORE ADJUSTM	ENTS						
1x Expenditures 440 8387	PD	0.00	0	(500,000)	0	(500,000)	Core reduction of one-time funding.
NET DEPARTMENT	CHANGES	0.00	0	(500,000)	0	(500,000)	
DEPARTMENT CORE REQUEST							
	EE	0.00	1,855,554	0	0	1,855,554	
	PD	0.00	0	18,800,605	0	18,800,605	5
	Total	0.00	1,855,554	18,800,605	0	20,656,159	-    -
GOVERNOR'S RECOMMENDED	CORE						
	EE	0.00	1,855,554	0	0	1,855,554	Ļ
	PD	0.00	0	18,800,605	0	18,800,605	5
	Total	0.00	1,855,554	18,800,605	0	20,656,159	) =

## **DECISION ITEM SUMMARY**

Budget Unit								
Decision Item	FY 2021	FY 2021	FY 2022	FY 2022	FY 2023	FY 2023	GOV AS	GOV AS
Budget Object Summary	ACTUAL	ACTUAL	BUDGET	BUDGET	DEPT REQ	DEPT REQ	AMENDED REC	AMENDED REC
Fund	DOLLAR	FTE	DOLLAR	FTE	DOLLAR	FTE	DOLLAR	FTE
COMMUNITY WORK SUPPORT								
CORE								
EXPENSE & EQUIPMENT								
GENERAL REVENUE	1,799,887	0.00	1,855,554	0.00	1,855,554	0.00	1,855,554	0.00
TEMP ASSIST NEEDY FAM FEDERAL	15,513,837	0.00	0	0.00	0	0.00	0	0.00
TOTAL - EE	17,313,724	0.00	1,855,554	0.00	1,855,554	0.00	1,855,554	0.00
PROGRAM-SPECIFIC								
TEMP ASSIST NEEDY FAM FEDERAL	0	0.00	19,300,605	0.00	18,800,605	0.00	18,800,605	0.00
TOTAL - PD	0	0.00	19,300,605	0.00	18,800,605	0.00	18,800,605	0.00
TOTAL	17,313,724	0.00	21,156,159	0.00	20,656,159	0.00	20,656,159	0.00
GRAND TOTAL	\$17,313,724	0.00	\$21,156,159	0.00	\$20,656,159	0.00	\$20,656,159	0.00

## **DECISION ITEM DETAIL**

Budget Unit	FY 2021	FY 2021	FY 2022	FY 2022	FY 2023	FY 2023	GOV AS	GOV AS
Decision Item	ACTUAL	ACTUAL	BUDGET	BUDGET	DEPT REQ	DEPT REQ	AMENDED REC	AMENDED REC
Budget Object Class	DOLLAR	FTE	DOLLAR	FTE	DOLLAR	FTE	DOLLAR	FTE
COMMUNITY WORK SUPPORT								
CORE								
PROFESSIONAL SERVICES	17,313,724	0.00	1,855,554	0.00	1,855,554	0.00	1,855,554	0.00
TOTAL - EE	17,313,724	0.00	1,855,554	0.00	1,855,554	0.00	1,855,554	0.00
PROGRAM DISTRIBUTIONS	0	0.00	19,300,605	0.00	18,800,605	0.00	18,800,605	0.00
TOTAL - PD	0	0.00	19,300,605	0.00	18,800,605	0.00	18,800,605	0.00
GRAND TOTAL	\$17,313,724	0.00	\$21,156,159	0.00	\$20,656,159	0.00	\$20,656,159	0.00
GENERAL REVENUE	\$1,799,887	0.00	\$1,855,554	0.00	\$1,855,554	0.00	\$1,855,554	0.00
FEDERAL FUNDS	\$15,513,837	0.00	\$19,300,605	0.00	\$18,800,605	0.00	\$18,800,605	0.00
OTHER FUNDS	\$0	0.00	\$0	0.00	\$0	0.00	\$0	0.00

Department: Social Services HB Section(s): 11.150

**Program Name: Community Work Support** 

Program is found in the following core budget(s): Missouri Work Programs

#### 1a. What strategic priority does this program address?

Coordinate and align work programs to support meaningful, sustainable employment

#### 1b. What does this program do?

Missouri Department of Social Services (DSS) is administering the Missouri Work Assistance (MWA) program funded through the Administration for Children and Families (ACF) Temporary Assistance for Needy Families (TANF) Block Grant. The grant funding is awarded through the Office of Administration's bid process and was allocated to Better Family Life (BFL), City of Springfield, Family and Workforce Centers of America, Local Investment Commission (LINC), MERS Goodwill, and Equus. These funds allow Temporary Assistance (TA) recipients the opportunity to receive job readiness, employability skills, short-term training, and wrap-around services to reduce the need for government benefits through family supporting employment. The MWA providers also serve SkillUP recipients.

DSS also administers the SkillUP program funded through TANF to help unemployed and underemployed Supplemental Nutrition Assistance Program (SNAP) recipients by providing employment and training opportunities for recipients who are 16-24 years old, or 25 years and older with a child(ren). SkillUP rapidly connects SNAP recipients to employment or better employment with increased wages through short-term training programs and skill building. This program aligns with DSS' mission of empowering Missourians to live safe, healthy, and productive lives. MWA providers also provide SkillUP Services. All SkillUP activity measures are reflected in the SkillUP section.

TANF funds also support Department of Corrections (DOC) Reentry Efforts as the agencies share many recipients who have historically been provided benefits. The current projects include supporting efforts in the Tipton Reentry Center, Kansas City Reentry Center, Community Supervision Centers, purchasing a truck simulator in Southeast Missouri, offering pre-release Microsoft classes and certification and purchasing non-drivers licenses and birth certificates. These projects will continue to expand and be streamlined and will include participant tracking and reporting of outcomes. TANF funds are also being used to support research projects to determine reasons clients are not engaging in employment. This partnership is a benefit to these individuals and their families, taxpayers and communities and is intended to reduce the long-term dependency on government benefits, reduce the overall cost to taxpayers for benefit programs and incarceration, reduce the need for additional correctional facilities, assist with family reunification, reduce intergenerational poverty, and provide safer communities.

Department: Social Services HB Section(s): 11.150

**Program Name: Community Work Support** 

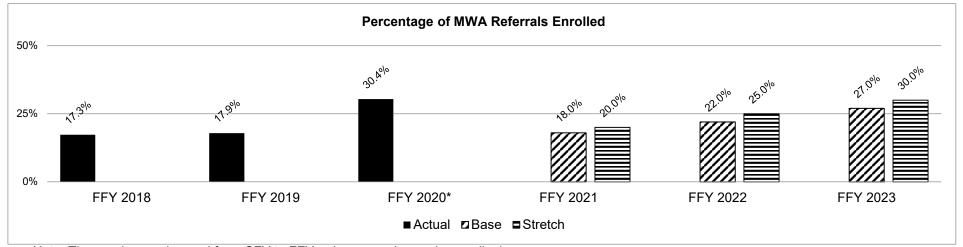
Program is found in the following core budget(s): Missouri Work Programs

#### 2a. Provide an activity measure(s) for the program.

TA recipients who are mandatory and voluntary participants are electronically referred to MWA contractors to provide employment and training services. The participant is assessed by addressing participant's goals, strengths, and barriers. Participants must engage in work activities for a required number of hours depending on the household composition, which lead to employment or will no longer receive TA.

If a mandatory participant chooses not to participate in the MWA program for the required hours, there is a 16 week process in which TA benefits are reduced by 50% and then the case is closed for non-cooperation.

Note: The Administration for Children and Families (ACF) requires states to meet a Work Participation Rate (WPR); however, Missouri's required rate is nominal as the caseload continues to decrease. Missouri does not currently focus on the WPR, and instead focuses on the participant's best interest and outcomes. ACF is considering legislative changes to measure outcomes.



Note: The graph was changed from SFY to FFY, prior years changed accordingly.

FFY 2018 and FFY 2020 actual was updated to reflect more accurate data.

FFY 2021 data will be available May 2022.

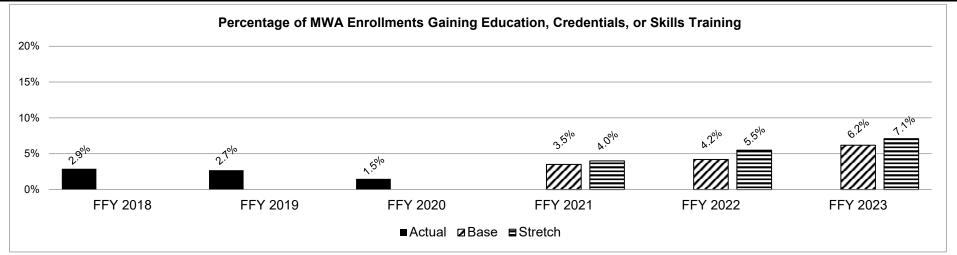
<sup>\*</sup>The increase in FFY 2020 enrollments is due to economic, educational, policy and other impacts of the COVID-19 pandemic.

Department: Social Services HB Section(s): 11.150

**Program Name: Community Work Support** 

Program is found in the following core budget(s): Missouri Work Programs

## 2b. Provide a measure(s) of the program's quality.



The values of the MWA program are to ensure participants are offered a wide array of personalized services based on an Employability Plan to lead to a family supporting environment.

Note: The graph was changed from SFY to FFY, prior years changed accordingly.

FFY 2018 actual was updated to reflect more accurate data.


FFY 2021 data will be available May 2022.

Department: Social Services HB Section(s): 11.150

**Program Name: Community Work Support** 

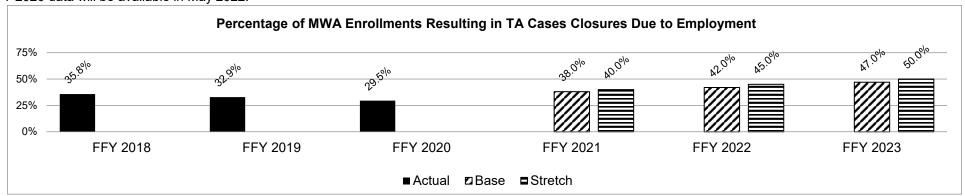
Program is found in the following core budget(s): Missouri Work Programs

## 2c. Provide a measure(s) of the program's impact.



In order to become self-sufficient and non-reliant on government benefits, the MWA participant's wages must increase. The wage change (increase) of MWA participants is four quarters prior to leaving the program compared to four quarters after leaving the program. This was a new measure in FFY 2018; therefore, there is no data to report prior to FFY 2018.

FFY 2020 data will be available in May 2022.



TA case closures due to employment is important as case closures due to other reasons such as meeting time limits and not complying may result in a longer reliance on government and other benefits and intergenerational poverty.

Note: The graph was changed from SFY to FFY, prior years changed accordingly. The anticipated reductions in employment closures is due to adverse economic impacts caused by the COVID-19 pandemic.

FFY 2019 and FFY 2020 actual was updated to reflect more accurate data.

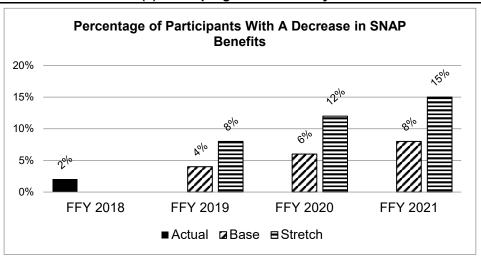
FFY 2021 data will be available in May 2022.

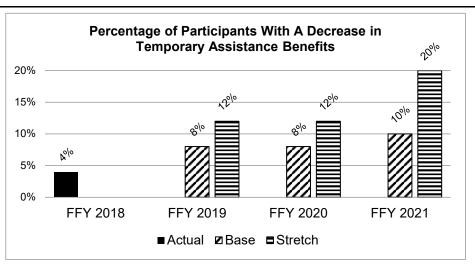
Department: Social Services HB Section(s): 11.150

**Program Name: Community Work Support** 

Program is found in the following core budget(s): Missouri Work Programs

## 2d. Provide a measure(s) of the program's efficiency.





The benefit level reduction of MWA participants is four quarters prior to leaving the program compared to four quarters after leaving the program. This was a new measure in FFY 2018; therefore, there is no data to report prior to FFY 2018.

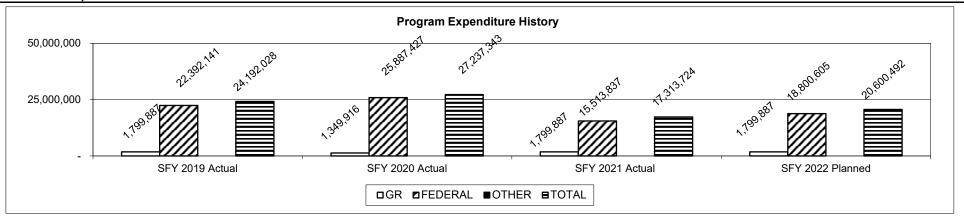
FFY 2019 and FFY 2020 data will be available in May 2022.

Department: Social Services HB Section(s): 11.150

**Program Name: Community Work Support** 

Program is found in the following core budget(s): Missouri Work Programs

## 3. Provide actual expenditures for the prior three fiscal years and planned expenditures for the current fiscal year. (Note: Amounts do not include fringe benefit costs.)



SFY 2022 Planned is net of reverted.

#### 4. What are the sources of the "Other" funds?

N/A

## 5. What is the authorization for this program, i.e., federal or state statute, etc.? (Include the federal program number, if applicable.)

State statute: Section 208.040, RSMo. Federal law: PL 104-193 and PRWORA of 1996

## 6. Are there federal matching requirements? If yes, please explain.

There is a state Maintenance of Effort (MOE) required to earn the TANF block grant. Expenditures from other programs also provide state MOE required to earn the TANF block grant.

## 7. Is this a federally mandated program? If yes, please explain.

Yes. PL 104-193 and PRWORA of 1996.

## Missouri Work Assistance (MWA) Agencies

REGION	REGION AGENCY				
1	<b>Equus (formerly ResCare)</b> Andrew, Atchison, Buchanan, Caldwell, Clinton, Davies, DeKalb, Gentry, Grundy, Harrison, Holt, Linn, Livingston, Mercer, Nodaway, Putnam, Sullivan, Worth	\$	793,118		
2	MERS Missouri Goodwill Industries Adair, Clark, Knox, Lewis, Lincoln, Macon, Marion, Monroe, Montgomery, Pike, Ralls, Randolph, Schuyler, Scotland, Shelby, Warren	\$	974,251		
3	Greater KC LINC Cass, Clay, Jackson, Platte, Ray	\$	4,063,000		
4	<b>Equus (formerly ResCare)</b> Bates, Benton, Carroll, Cedar, Chariton, Henry, Hickory, Johnson, Lafayette, Pettis, Saline, St. Clair, Vernon	\$	1,025,338		
5	MERS/Missouri Goodwill Industries Audrain, Boone, Callaway, Camden, Cole, Cooper, Crawford, Dent, Gasconade, Howard, Laclede, Maries, Miller, Moniteau, Morgan, Osage, Phelps, Pulaski, Washington	\$	2,092,724		
6	Better Family Life (BFL) Franklin, Jefferson, St. Charles, St. Louis County	\$	3,018,141		
6A	Family and Workforce Centers of America (FWCA) St. Louis City	\$	2,031,182		
7	City of Springfield, Department of Workforce Development Barton, Barry, Dade, Jasper, Lawrence, McDonald, Newton	\$	829,184		
8	Equus (formerly ResCare) Christian, Dallas, Greene, Polk, Stone, Taney, Webster	\$	1,197,364		

9	MERS/Missouri Goodwill Industries Butler, Carter, Douglas, Howell, Oregon, Ozark, Reynolds, Ripley, Shannon, Texas, Wayne, Wright	\$ 1,105,449
10	MERS/Missouri Goodwill Industries Bollinger, Cape Girardeau, Dunklin, Iron, Madison, Mississippi, New Madrid, Pemiscot, Perry, Scott, St. Francois, St. Genevieve, Stoddard	\$ 1,799,272

Total Estimated MWA FFY 2022 Agency Contracts: \$18,929,023

#### **CORE DECISION ITEM**

Department: Social Services

Budget Unit: 90101C

**Division: Family Support** 

Core: Missouri Work Program- Fathers and Families Support Center HB

**HB Section:** 11.150

#### 1. CORE FINANCIAL SUMMARY

		FY 2023 Budg	get Request			FY 2023 Governor's Recommendation			ion
	GR	Federal	Other	Total		GR	Federal	Other	Total
PS	0	0	0	0	PS	0	0	0	0
EE	0	0	0	0	EE	0	0	0	0
PSD	0	0	0	0	PSD	0	0	0	0
TRF	0	0	0	0	TRF	0	0	0	0
Total	0	0	0	0	Total	0	0	0	0
FTF	0.00	0.00	0.00	0.00	FTF	0.00	0.00	0.00	0.00

Est. Fringe	0	0	0	0

Note: Fringes budgeted in House Bill 5 except for certain fringes budgeted directly to MoDOT, Highway Patrol, and Conservation.

Est. Fringe	0	0	0	(
Note: Fringe	es hudgeted in Ho	use Bill 5 except	for certain fringe:	s budgeted

directly to MoDOT, Highway Patrol, and Conservation.

Other Funds: N/A

#### 2. CORE DESCRIPTION

Other Funds: N/A

The Department of Social Services, Family Support Division receives a Temporary Assistance for Needy Families (TANF) block grant from the US Department of Health and Human Services, Administration for Children and Families. TANF was created in the 1996 welfare reform law (P. L. 104-193). TANF provides a variety of employment and training programs that meet one or more of the four purposes of TANF.

The four purposes of the TANF program are:

- To provide assistance to needy families to help keep children in the home
- To end dependence of needy parents by promoting job preparation, work, and marriage
- To prevent and reduce out-of-wedlock pregnancies
- To encourage the formation and maintenance of two-parent families

DSS administers the Fathers and Families Support Center to foster healthy relationships by strengthening families and reducing the rates of absentee fathers through developing parenting skills and employment placement and employee retention skills.

## 3. PROGRAM LISTING (list programs included in this core funding)

Fathers & Families Support Center

#### **CORE DECISION ITEM**

Department: Social Services Budget Unit: 90101C

**Division: Family Support** 

Core: Missouri Work Program - Fathers and Families Support Center HB Section: 11.150

## 4. FINANCIAL HISTORY

	FY 2019 Actual	FY 2020 Actual	FY 2021 Actual	FY 2022 Current Yr.	500,000 ⊤	Actual Exp	penditures (All Funds)	
Appropriation (All Funds)	0	0	0	500,000				
Less Reverted (All Funds)	0	0	0	0				
Less Restricted (All Funds)	0	0		0				
Budget Authority (All Funds)	0	0	0	500,000				
Actual Expenditures (All Funds)	0	0	0	N/A				
Unexpended (All Funds)	0	0	N/A	N/A				
Unexpended, by Fund:								
General Revenue	0	0	N/A	N/A		0	0	0
Federal	0	0	N/A	N/A	o +	_	1	
Other	0	0	N/A	N/A		FY 2019	FY 2020	FY 2021

<sup>\*</sup>Current year restricted amount is as of January 15, 2022.

Reverted includes the statutory three- percent reserve (when applicable).

Restricted includes any Governor's Expenditure Restriction (when applicable).

#### **NOTES:**

(1) FY 2022 - There was a one-time core increase of \$500,000 FF.

Department: Social Services HB Section(s): 11.150

**Program Name: Fathers and Families Program** 

Program is found in the following core budget(s): Missouri Work Programs

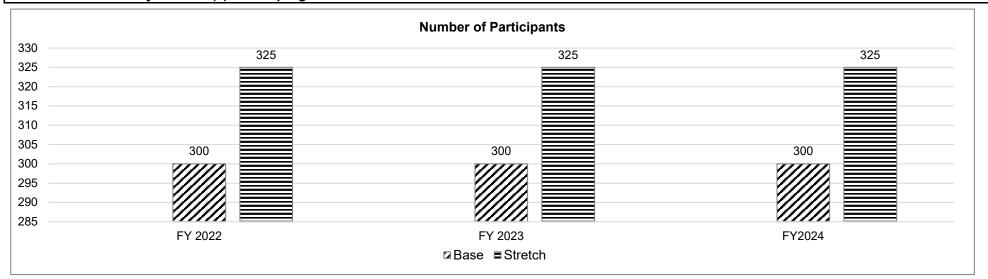
#### 1a. What strategic priority does this program address?

Increasing fathers' participation in their children's lives and moving families to economic sustainability

#### 1b. What does this program do?

The Department of Social Services, Family Support Division administers the Fathers and Families Support Center to foster healthy relationships by strengthening families and reducing the rates of absentee fathers through developing parenting skills, employment placement and employee retention skills. This program provides services to fathers to help support their children emotionally and financially by providing access to programs that deliver responsible parenting, healthy marriage, economic stability, and job training skills. This program seeks to enroll fathers who have a desire to enhance parenting skills and improve co-parenting relationships; to engage fathers in work development and mediation classes; and to incentivize fathers to participate in post-graduation and follow-up services. The program seeks to connect participants to resources that support education, employment/career development, family/child support, health, housing, legal services, mediation/access/visitation, and economic stability. The program also provides incentives for program participation and assistance with transportation for achieving attendance, education and job retention milestones.

### 2a. Provide an activity measure(s) for the program.



This is a new measure in FY 2022; therefore, there is no data to report prior to SFY 2022.

Department: Social Services HB Section(s): 11.150

**Program Name: Fathers and Families Program** 

Program is found in the following core budget(s): Missouri Work Programs

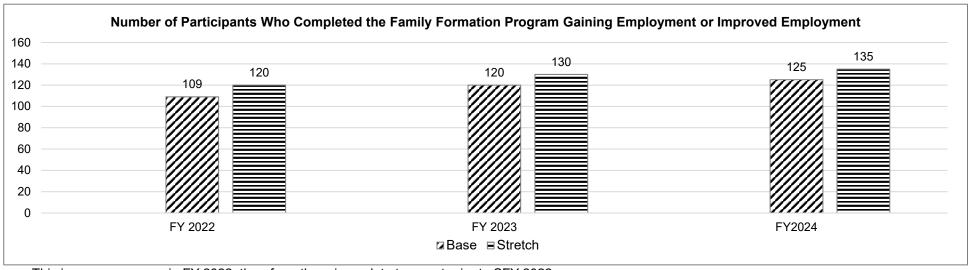
#### 2b. Provide a measure(s) of the program's quality.

Quality within the program is measured by a customer satisfaction survey. The questions are designed to determine:

- · Overall satisfaction with the services provided
- The degree to which the participant has received the services requested/needed
- Whether such services have made a difference in their ability to interact with their children
- Whether the services provided helped to overcome obstacles in their ability to interact with their children
- · Whether they see themselves as better parents

Data to be reported in the FY 2024 Budget Request.

#### 2c. Provide a measure(s) of the program's impact.



This is a new measure in FY 2022; therefore, there is no data to report prior to SFY 2022.

Department: Social Services HB Section(s): 11.150

**Program Name: Fathers and Families Program** 

Program is found in the following core budget(s): Missouri Work Programs

## 2d. Provide a measure(s) of the program's efficiency. Number of Participants Who Completed the Family Formation Program Achieving Attendance, Education and Job **Retention Milestones** 210 205 205 200 200 195 190 185 185 185 180 175 170 FY 2022 FY 2023 FY2024 Base ■ Stretch

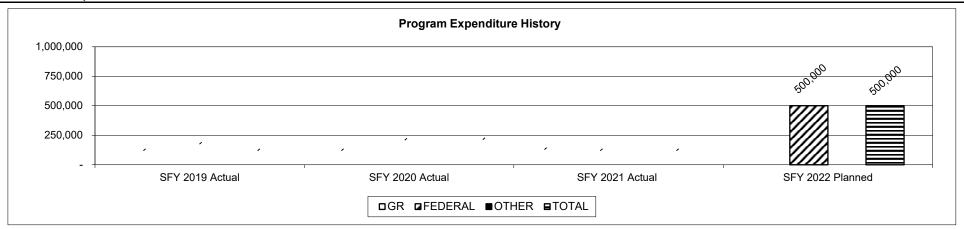
This is a new measure in FY 2022; therefore, there is no data to report prior to SFY 2022.

Department: Social Services HB Section(s): 11.150

**Program Name: Fathers and Families Program** 

Program is found in the following core budget(s): Missouri Work Programs

# 3. Provide actual expenditures for the prior three fiscal years and planned expenditures for the current fiscal year. (Note: Amounts do not include fringe benefit costs.)



## 4. What are the sources of the "Other " funds?

N/A

## 5. What is the authorization for this program, i.e., federal or state statute, etc.? (Include the federal program number, if applicable.)

State statute: Section 208.040, RSMo. Federal law: PL 104-193 and PRWORA of 1996

## 6. Are there federal matching requirements? If yes, please explain.

There is a state Maintenance of Effort (MOE) required to earn the TANF block grant. Expenditures from other programs also provide state MOE required to earn the TANF block grant.

## 7. Is this a federally mandated program? If yes, please explain.

No.

#### **CORE DECISION ITEM**

Department: Social Services

0.00

Budget Unit: 90106C

**Division: Family Support** 

Core: Missouri Work Program- Foster Care Jobs Program

**HB Section:** 11.150

#### 1. CORE FINANCIAL SUMMARY

			FY 2023 Budg	et Request			FY 2	2023 Governor's	Recommendation	n
	GR		Federal	Other	Total		GR	Federal	Other	Total
PS		0	0	0	0	PS	0	0	0	0
EE		0	0	0	0	EE	0	0	0	0
PSD		0	1,000,000	0	1,000,000	PSD	0	1,000,000	0	1,000,000
TRF		0	0	0	0	TRF	0	0	0	0
Total		0	1,000,000	0	1,000,000	Total	0	1,000,000	0	1,000,000

0.00

FTE

Est. Fringe	0	0	0	0

0.00

Note: Fringes budgeted in House Bill 5 except for certain fringes budgeted directly to MoDOT, Highway Patrol, and Conservation.

Other Funds: N/A Other Funds: N/A

0.00

## Est. Fringe 0 0 0 0

0.00

0.00

0.00

Note: Fringes budgeted in House Bill 5 except for certain fringes budgeted directly to MoDOT, Highway Patrol, and Conservation.

0.00

#### 2. CORE DESCRIPTION

FTE

The Department of Social Services, Family Support Division receives a Temporary Assistance for Needy Families (TANF) block grant from the US Department of Health and Human Services, Administration for Children and Families. TANF was created in the 1996 welfare reform law (P. L. 104-193). TANF provides a variety of employment and training programs that meet one or more of the four purposes of TANF.

The four purposes of the TANF program are:

- To provide assistance to needy families to help keep children in the home
- To end dependence of needy parents by promoting job preparation, work, and marriage
- To prevent and reduce out-of-wedlock pregnancies
- To encourage the formation and maintenance of two-parent families

DSS administers the Missouri Foster Care Jobs program (formerly Missouri Customer Service Partnership Employment Program) providing supportive services to youth ages 14-23, who are or were in foster care and youth who are or were in the custody of Children's Division.

## 3. PROGRAM LISTING (list programs included in this core funding)

Foster Care Jobs Program

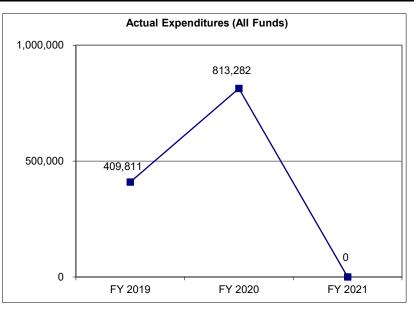
Department: Social Services Budget Unit: 90106C

**Division: Family Support** 

Core: Missouri Work Program- Foster Care Jobs Program HB Section: 11.150

### 4. FINANCIAL HISTORY

	FY 2019 Actual	FY 2020 Actual	FY 2021 Actual	FY 2022 Current Yr.
Appropriation (All Funds)	1,000,000	1,000,000	1,000,000	1,000,000
Less Reverted (All Funds)	0	0	0	0
Less Restricted (All Funds)	0	0	0	0
Budget Authority (All Funds)	1,000,000	1,000,000	1,000,000	1,000,000
Actual Expenditures (All Funds)	409,811	813,282	0	N/A
Unexpended (All Funds)	590,189	186,718	1,000,000	N/A
Unexpended, by Fund: General Revenue Federal Other	0 590,189 0	0 186,718 0	0 1,000,000 0	N/A N/A N/A
			(1)	



Reverted includes the statutory three- percent reserve (when applicable).

Restricted includes any Governor's Expenditure Restriction (when applicable).

### **NOTES:**

TANF Work programs were transferred to the Missouri Work Program in FY 2021.

(1) FY 2021 - Funding for this program was placed in restriction. As a result, contracts were not renewed for FY 2021. In FY 2022, Children's Division and the Workforce Initiatives Team will work together to restructure and oversee the program.

<sup>\*</sup>Current year restricted amount is as of January 15, 2022.

# **CORE RECONCILIATION DETAIL**

# DEPARTMENT OF SOCIAL SERVICES FOSTER CARE JOBS PROGRAM

# **5. CORE RECONCILIATION DETAIL**

	Budget Class	FTE	GR		Federal	Other		Total	Е
TAFP AFTER VETOES	-								
	PD	0.00		0	1,000,000		0	1,000,000	)
	Total	0.00		0	1,000,000		0	1,000,000	_ ) _
DEPARTMENT CORE REQUEST									=
	PD	0.00		0	1,000,000		0	1,000,000	)
	Total	0.00		0	1,000,000		0	1,000,000	- ) -
GOVERNOR'S RECOMMENDED	CORE								-
	PD	0.00		0	1,000,000		0	1,000,000	<u>)</u>
	Total	0.00		0	1,000,000		0	1,000,000	

# **DECISION ITEM SUMMARY**

Budget Unit									
Decision Item	FY 2021	FY	<b>/</b> 2021	FY 2022	FY 2022	FY 2023	FY 2023	GOV AS	GOV AS
Budget Object Summary	ACTUAL	AC	CTUAL	BUDGET	BUDGET	DEPT REQ	DEPT REQ	AMENDED REC	AMENDED REC
Fund	DOLLAR	ı	FTE	DOLLAR	FTE	DOLLAR	FTE	DOLLAR	FTE
FOSTER CARE JOBS PROGRAM									
CORE									
PROGRAM-SPECIFIC									
TEMP ASSIST NEEDY FAM FEDERAL		0	0.00	1,000,000	0.00	1,000,000	0.00	1,000,000	0.00
TOTAL - PD		0	0.00	1,000,000	0.00	1,000,000	0.00	1,000,000	0.00
TOTAL		0	0.00	1,000,000	0.00	1,000,000	0.00	1,000,000	0.00
GRAND TOTAL		\$0	0.00	\$1,000,000	0.00	\$1,000,000	0.00	\$1,000,000	0.00

# **DECISION ITEM DETAIL**

Budget Unit	FY 2021	FY 2021	FY 2022	FY 2022	FY 2023	FY 2023	GOV AS	GOV AS
Decision Item	ACTUAL	ACTUAL	BUDGET	BUDGET	DEPT REQ	DEPT REQ	AMENDED REC	AMENDED REC
Budget Object Class	DOLLAR	FTE	DOLLAR	FTE	DOLLAR	FTE	DOLLAR	FTE
FOSTER CARE JOBS PROGRAM								
CORE								
PROGRAM DISTRIBUTIONS	C	0.00	1,000,000	0.00	1,000,000	0.00	1,000,000	0.00
TOTAL - PD	O	0.00	1,000,000	0.00	1,000,000	0.00	1,000,000	0.00
GRAND TOTAL	\$0	0.00	\$1,000,000	0.00	\$1,000,000	0.00	\$1,000,000	0.00
GENERAL REVENUE	\$0	0.00	\$0	0.00	\$0	0.00	\$0	0.00
FEDERAL FUNDS	\$0	0.00	\$1,000,000	0.00	\$1,000,000	0.00	\$1,000,000	0.00
OTHER FUNDS	\$0	0.00	\$0	0.00	\$0	0.00	\$0	0.00

Department: Social Services HB Section(s): 11.150

**Program Name: Foster Care Jobs Program** 

Program is found in the following core budget(s): Missouri Work Programs

### 1a. What strategic priority does this program address?

Move families to economic independence

## 1b. What does this program do?

The Missouri Foster Care Jobs program provides short-term training for youth ages 14-23, who are or were in foster care and youth who are or were in the custody of Children's Division. The department will partner with training providers that aid in building a foundation of skills that serve to increase employability and positively impact any career choice. The providers will coordinate with the Children's Division, Chafee providers, and other agencies providing services to Foster Care youth.

### 2a. Provide an activity measure(s) for the program.

Measure will be developed upon implementation.

### 2b. Provide a measure(s) of the program's quality.

Measure will be developed upon implementation.

# 2c. Provide a measure(s) of the program's impact.

Measure will be developed upon implementation.

# 2d. Provide a measure(s) of the program's efficiency.

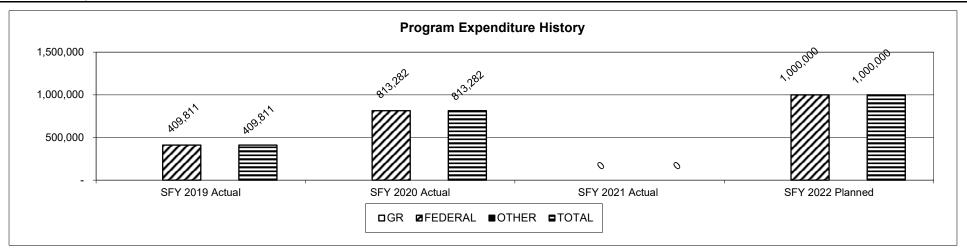
Measure will be developed upon implementation.

Department: Social Services HB Section(s): 11.150

**Program Name: Foster Care Jobs Program** 

Program is found in the following core budget(s): Missouri Work Programs

# 3. Provide actual expenditures for the prior three fiscal years and planned expenditures for the current fiscal year. (Note: Amounts do not include fringe benefit costs.)



In SFY 2019, the contract was restructured. In SFY 2021, funding for this program was placed in restriction and contracts were not renewed.

### 4. What are the sources of the "Other" funds?

N/A

# 5. What is the authorization for this program, i.e., federal or state statute, etc.? (Include the federal program number, if applicable.)

State statute: Section 208.040, RSMo. Federal law: PL 104-193 and PRWORA of 1996

# 6. Are there federal matching requirements? If yes, please explain.

Expenditures are claimed to Temporary Assistance for Needy Families (TANF) Block Grant (100% FF). There is also State Maintenance of Effort (MOE) required to earn the TANF block grant. Expenditures from other programs also provide state MOE required to earn the TANF block grant.

# 7. Is this a federally mandated program? If yes, please explain.

No.

Department: Social Services Budget Unit: 90110C

**Division: Family Support** 

Core: Missouri Work Program- ArtsTech HB Section: 11.150

### 1. CORE FINANCIAL SUMMARY

		FY 2023 Budge	t Request			FY 2	023 Governor's I	Recommendation	n
	GR	Federal	Other	Total		GR	Federal	Other	Total
PS	0	0	0	0	PS	 0	0	0	0
EE	0	0	0	0	EE	0	0	0	0
PSD	0	0	0	0	PSD	0	0	0	0
TRF	0	0	0	0	TRF	0	0	0	0
Total	0	0	0	0	Total	 0	0	0	0
FTE	0.00	0.00	0.00	0.00	FTE	0.00	0.00	0.00	0.00
					_				

| Est. Fringe | 0 | 0 | 0 | 0 | Note: Fringes budgeted in House Bill 5 except for certain fringes budgeted directly to MoDOT, Highway Patrol, and Conservation.

**Est. Fringe**0

0

0

Note: Fringes budgeted in House Bill 5 except for certain fringes budgeted directly to MoDOT, Highway Patrol, and Conservation.

Other Funds: N/A

Other Funds: N/A

### 2. CORE DESCRIPTION

The Department of Social Services, Family Support Division receives a Temporary Assistance for Needy Families (TANF) block grant from the US Department of Health and Human Services, Administration for Children and Families. TANF was created in the 1996 welfare reform law (P. L. 104-193). TANF provides a variety of employment and training programs that meet one or more of the four purposes of TANF.

The four purposes of the TANF program are:

- To provide assistance to needy families to help keep children in the home
- To end dependence of needy parents by promoting job preparation, work, and marriage
- To prevent and reduce out-of-wedlock pregnancies
- To encourage the formation and maintenance of two-parent families

Missouri Department of Social Services is administering the Youth Employment and Training program. The funding is allocated to Greater Kansas City Local Investment Commission (LINC), who partners w/ ArtsTech to assist teens in transitioning from school to employment by promoting job preparation, work and marriage.

# 3. PROGRAM LISTING (list programs included in this core funding)

ArtsTech

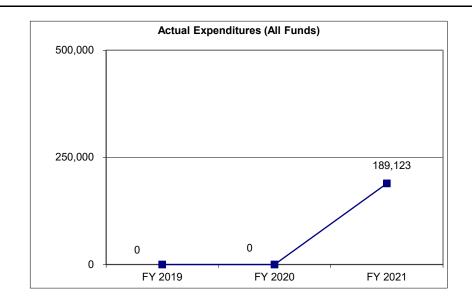
Department: Social Services Budget Unit: 90110C

**Division: Family Support** 

Core: Missouri Work Program- ArtsTech HB Section: 11.150

## 4. FINANCIAL HISTORY

	FY 2019 Actual	FY 2020 Actual	FY 2021 Actual	FY 2022 Current Yr.
Appropriation (All Funds)	0	0	250,000	100,000
Less Reverted (All Funds)	0	0	0	N/A
Less Restricted (All Funds)	0	0	0	N/A
Budget Authority (All Funds)	0	0	250,000	100,000
Actual Expenditures (All Funds)	0	0	189,123	N/A
Unexpended (All Funds)	0	0	60,877	N/A
Unexpended, by Fund:				
General Revenue	0	0	0	N/A
Federal	0	0	60,877	N/A
Other	0	0	0	N/A
			(1)	(2,3)



Reverted includes the statutory three- percent reserve (when applicable).

Restricted includes any Governor's Expenditure Restriction (when applicable).

### **NOTES:**

- (1) FY 2021 There was one-time funding of \$250,000 FF for Youth Builds Work, Operation Restart.
- (2) FY 2022 There was core reduction of one-time funding of \$250,000 FF for Youth Builds Work, Operation Restart.
- (3) FY 2022 There was one-time funding for ArtsTech of \$100,000.

<sup>\*</sup>Current year restricted amount is as of January 15, 2022.

## **CORE RECONCILIATION DETAIL**

# DEPARTMENT OF SOCIAL SERVICES YOUTH BUILD WORKS PROGRAM

# **5. CORE RECONCILIATION DETAIL**

	Budget Class	FTE	GR	Federal	Other	Total	Explanation
TAED AFTED VETOES	Class	FIE	GK	reuerai	Other	IOlai	Explanation
TAFP AFTER VETOES	PD	0.00	0	100,000	0	100,000	
	Total	0.00	0	•	0	100,000	_
DEPARTMENT CORE ADJUSTM	ENTS						=
1x Expenditures 441 8407	PD	0.00	0	(100,000)	0	(100,000)	Core reduction of one-time funding.
NET DEPARTMENT CHANG		0.00	0	(100,000)	0	(100,000)	
DEPARTMENT CORE REQUEST							
	PD	0.00	0	0	0	C	)
	Total	0.00	0	0	0	C	-    -
GOVERNOR'S RECOMMENDED	CORE						
	PD	0.00	0	0	0	C	)
	Total	0.00	0	0	0	C	-  -  -

# **DECISION ITEM SUMMARY**

Budget Unit								
Decision Item	FY 2021	FY 2021	FY 2022	FY 2022	FY 2023	FY 2023	GOV AS	GOV AS
Budget Object Summary	ACTUAL	ACTUAL	BUDGET	BUDGET	DEPT REQ	DEPT REQ	AMENDED REC	AMENDED REC
Fund	DOLLAR	FTE	DOLLAR	FTE	DOLLAR	FTE	DOLLAR	FTE
YOUTH BUILD WORKS PROGRAM								
CORE								
PROGRAM-SPECIFIC								
TEMP ASSIST NEEDY FAM FEDERAL	189,123	0.00	100,000	0.00	0	0.00	(	0.00
TOTAL - PD	189,123	0.00	100,000	0.00	0	0.00		0.00
TOTAL	189,123	0.00	100,000	0.00	0	0.00	0	0.00
GRAND TOTAL	\$189,123	0.00	\$100,000	0.00	\$0	0.00	\$0	0.00

# DECISION ITEM DETAIL

Budget Unit	FY 2021	FY 2021	FY 2022	FY 2022	FY 2023	FY 2023	GOV AS	GOV AS	
Decision Item	ACTUAL	ACTUAL	BUDGET	BUDGET	DEPT REQ	DEPT REQ	AMENDED REC	AMENDED REC	
Budget Object Class	DOLLAR	FTE	DOLLAR	FTE	DOLLAR	FTE	DOLLAR	FTE	
YOUTH BUILD WORKS PROGRAM									
CORE									
PROGRAM DISTRIBUTIONS	189,123	0.00	100,000	0.00	0	0.00	0	0.00	
TOTAL - PD	189,123	0.00	100,000	0.00	0	0.00	0	0.00	
GRAND TOTAL	\$189,123	0.00	\$100,000	0.00	\$0	0.00	\$0	0.00	
GENERAL REVENUE	\$0	0.00	\$0	0.00	\$0	0.00		0.00	
FEDERAL FUNDS	\$189,123	0.00	\$100,000	0.00	\$0	0.00		0.00	
OTHER FUNDS	\$0	0.00	\$0	0.00	\$0	0.00		0.00	

Department: Social Services HB Section(s): 11.150

**Program Name: ARTS TECH** 

Program is found in the following core budget(s): Community Partnerships

### 1a. What strategic priority does this program address?

Build and engage community resources to support families in need.

### 1b. What does this program do?

Missouri Department of Social Services (DSS) is administering the Youth Employment and Training Program. The program is funded through the Temporary Assistance for Needy Families Block Grant. The funding is allocated to Greater Kansas City Local Investment Commission (LINC) who partners with ArtsTech to assist teens in transitioning from school to employment by promoting job preparation, work and marriage. This employment and training program combines career readiness training, case management and paid internships to help youth ages 14-24 successfully transition from school to work to help eliminate dependence of families on government benefits.

# 2a. Provide an activity measure(s) for the program.

The Youth employment and Training program (Arts Tech) is a voluntary program for Kansas City area at risk youth that combines career readiness training, case management and internships to help youth transition from school to work. Studies show that reducing the dropout rate is key to significantly improving personal income and reducing incarceration rates.

In SFY 2022, the program will recruit and enroll twenty-five (25) youth ages fourteen (14) through twenty-four (24).

# 2b. Provide a measure(s) of the program's quality.

This program will aid in developing the technical, education and skills of the participating youth. Courses will be offered that teach job readiness skills, soft skills, money management and healthy lifestyle tools.

Youth recruited and enrolled will complete Phase One (orientation) by completing 10 hours of course-time. In SFY 2022, it is estimated that 84% of youth participating will complete Phase One.

# 2c. Provide a measure(s) of the program's impact.

Participating youth will attain and maintain employment best suited to their interest and skill sets. Maintaining the employment is integral to the youth gaining the skills and knowledge to use in the future to gain self-sustaining employment. In SFY 2022, it is estimated that 81% of participating youth will attain and maintain employment best suited to their interest and skill sets.

# 2d. Provide a measure(s) of the program's efficiency.

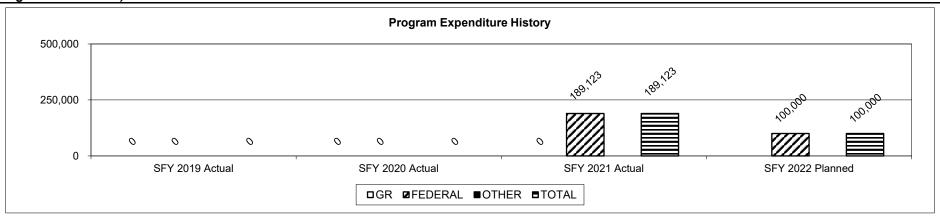
This program will help youth pursue meaningful careers and prepare for a future to decrease barriers and increase their earning potential. Youth completing Phase One through Four of the program are able to develop a plan for steps in planning for their future. In SFY 2022, it is estimated that 81% of participating youth will attain and maintain employment best suited to their interest and skill sets.

Department: Social Services HB Section(s): 11.150

**Program Name: ARTS TECH** 

Program is found in the following core budget(s): Community Partnerships

# 3. Provide actual expenditures for the prior three fiscal years and planned expenditures for the current fiscal year. (Note: Amounts do not include fringe benefit costs.)



SFY 2021 expenditures are for the Youth Build Works Operation Restart program.

### 4. What are the sources of the "Other " funds?

N/A

# 5. What is the authorization for this program, i.e., federal or state statute, etc.? (Include the federal program number, if applicable.)

State statute: Section 208.040, RSMo. Federal law: PL 104-193 and PRWORA of 1996

# 6. Are there federal matching requirements? If yes, please explain.

Expenditures are claimed to Temporary Assistance for Needy Families (TANF) Block Grant (100% FF). There is also State Maintenance of Effort (MOE) required to earn the TANF block grant. Expenditures from other programs also provide state MOE required to earn the TANF block grant.

# 7. Is this a federally mandated program? If yes, please explain.

No.

**Department: Social Services** 

Budget Unit: 90109C

**Division: Family Support** 

Core: Missouri Work Program- Save Our Sons

**HB Section:** 11.150

### 1. CORE FINANCIAL SUMMARY

		FY 2023 Budg	et Request			FY 2	023 Governor's I	Recommendatio	n
	GR	Federal	Other	Total		GR	Federal	Other	Total
PS	0	0	0	0	PS	0	0	0	0
EE	0	0	0	0	EE	0	0	0	0
PSD	0	500,000	0	500,000	PSD	0	500,000	0	500,000
TRF	0	0	0	0	TRF	0	0	0	0
Total	0	500,000	0	500,000	Total	0	500,000	0	500,000
FTE	0.00	0.00	0.00	0.00	FTE	0.00	0.00	0.00	0.00

Est. Fringe	0	0	0	0

Note: Fringes budgeted in House Bill 5 except for certain fringes budgeted directly to MoDOT, Highway Patrol, and Conservation.

Est. Fringe	0	0	0	(
Note: Fringe	es budgeted in Ho	use Bill 5 except	for certain fringes	s budgeted

Note: Fringes budgeted in House Bill 5 except for certain fringes budgeted directly to MoDOT, Highway Patrol, and Conservation.

Other Funds: N/A

Other Funds: N/A

### 2. CORE DESCRIPTION

The Department of Social Services, Family Support Division receives a Temporary Assistance for Needy Families (TANF) block grant from the US Department of Health and Human Services, Administration for Children and Families. TANF was created in the 1996 welfare reform law (P. L. 104-193). TANF provides a variety of employment and training programs that meet one or more of the four purposes of TANF.

The four purposes of the TANF program are:

- To provide assistance to needy families to help keep children in the home
- To end dependence of needy parents by promoting job preparation, work, and marriage
- To prevent and reduce out-of-wedlock pregnancies
- To encourage the formation and maintenance of two-parent families

The Department of Social Services, Family Support Division partners with Area Resources for Community and Human Services (ARCHS) to administer the Save Our Sons (SOS) program to help economically disadvantaged men living in the St. Louis Metropolitan region find jobs that provide the opportunity to earn living in the St. Louis Metropolitan region find jobs that provide the opportunity to earn living in the St. Louis Metropolitan region find jobs that provide the opportunity to earn living in the St. Louis Metropolitan region find jobs that provide the opportunity to earn living in the St. Louis Metropolitan region find jobs that provide the opportunity to earn living in the St. Louis Metropolitan region find jobs that provide the opportunity to earn living in the St. Louis Metropolitan region find jobs that provide the opportunity to earn living in the St. Louis Metropolitan region find jobs that provide the opportunity to earn living in the St. Louis Metropolitan region find jobs that provide the opportunity to earn living in the St. Louis Metropolitan region find jobs that provide the opportunity to earn living in the St. Louis Metropolitan region find jobs that provide the opportunity to earn living in the St. Louis Metropolitan region find jobs that provide the opportunity to earn living in the St. Louis Metropolitan region find jobs that provide the opportunity to earn living in the St. Louis Metropolitan region find jobs that provide the opportunity to earn living in the St. Louis Metropolitan region find jobs that provide the opportunity to earn living in the St. Louis Metropolitan region find jobs that provide the opportunity to earn living in the St. Louis Metropolitan region find jobs that provide the opportunity to earn living in the St. Louis Metropolitan region find jobs that provide the opportunity to earn living in the St. Louis Metropolitan region find jobs that provide the opportunity to earn living in the St. Louis Metropolitan region find jobs that provide the opportunity the st. Louis Metrop

# 3. PROGRAM LISTING (list programs included in this core funding)

Save Our Sons

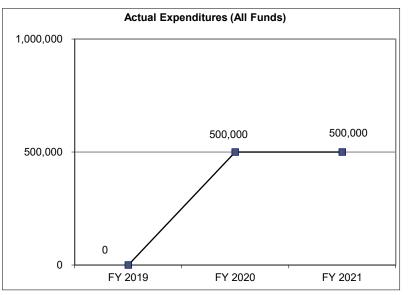
Department: Social Services Budget Unit: 90109C

**Division: Family Support** 

Core: Missouri Work Program- Save Our Sons HB Section: 11.150

## 4. FINANCIAL HISTORY

	FY 2019 Actual	FY 2020 Actual	FY 2021 Actual	FY 2022 Current Yr.	1,000,000 ¬	
Appropriation (All Funds)	0	500,000	500,000	500,000	, ,	
Less Reverted (All Funds) Less Restricted (All Funds)	0	0	0	0		
Budget Authority (All Funds)  Actual Expenditures (All Funds)	0	500,000	500,000	500,000 N/A	500,000 -	
Unexpended (All Funds)	0	0	0	N/A		
Unexpended, by Fund:		_				
General Revenue Federal	0	0 0	0	N/A N/A		
Other	0	0 <b>(1)</b>	0	N/A	0 4	



Reverted includes the statutory three- percent reserve (when applicable).

Restricted includes any Governor's Expenditure Restriction (when applicable).

### **NOTES:**

TANF Work programs were transferred to the Missouri Work Program in FY 2021.

(1) FY 2020 - There was a core increase of \$500,000 FF.

<sup>\*</sup>Current year restricted amount is as of January 15, 2022.

## **CORE RECONCILIATION DETAIL**

# DEPARTMENT OF SOCIAL SERVICES SAVE OUR SONS PROGRAM

# **5. CORE RECONCILIATION DETAIL**

		Budget							
		Class	FTE	GR	Federal	Other	Total	Explanation	
TAFP AFTER VETO	OES								
		PD	0.00	(	600,000	0	600,000	)	
		Total	0.00	(	600,000	0	600,000	- ) =	
DEPARTMENT CO	RE ADJUSTME	ENTS							
1x Expenditures	443 8393	PD	0.00	(	(100,000)	0	(100,000)	) Core reduction of one-time funding.	
NET DEPARTMENT CH		CHANGES	0.00	(	(100,000)	0	(100,000)	)	
DEPARTMENT CO	RE REQUEST								
		PD	0.00	(	500,000	0	500,000		
		Total	0.00	(	500,000	0	500,000	-    -	
GOVERNOR'S RECOMMENDED CORE									
		PD	0.00	(	500,000	0	500,000	)	
		Total	0.00	(	500,000	0	500,000	- ) -	

# **DECISION ITEM SUMMARY**

GRAND TOTAL	\$500,000	0.00	\$600,000	0.00	\$500,000	0.00	\$500,000	0.00
TOTAL	500,000	0.00	600,000	0.00	500,000	0.00	500,000	0.00
TOTAL - PD	500,000	0.00	600,000	0.00	500,000	0.00	500,000	0.00
PROGRAM-SPECIFIC TEMP ASSIST NEEDY FAM FEDERAL	500,000	0.00	600,000	0.00	500,000	0.00	500,000	0.00
CORE								
SAVE OUR SONS PROGRAM								
Decision Item Budget Object Summary Fund	FY 2021 ACTUAL DOLLAR	FY 2021 ACTUAL FTE	FY 2022 BUDGET DOLLAR	FY 2022 BUDGET FTE	FY 2023 DEPT REQ DOLLAR	FY 2023 DEPT REQ FTE	GOV AS AMENDED REC DOLLAR	GOV AS AMENDED REC FTE
Budget Unit								

im\_disummary

# **DECISION ITEM DETAIL**

Budget Unit	FY 2021	FY 2021	FY 2022	FY 2022	FY 2023	FY 2023	GOV AS	GOV AS
Decision Item	ACTUAL	ACTUAL	BUDGET	BUDGET	DEPT REQ	DEPT REQ	AMENDED REC	AMENDED REC
Budget Object Class	DOLLAR	FTE	DOLLAR	FTE	DOLLAR	FTE	DOLLAR	FTE
SAVE OUR SONS PROGRAM								
CORE								
PROGRAM DISTRIBUTIONS	500,000	0.00	600,000	0.00	500,000	0.00	500,000	0.00
TOTAL - PD	500,000	0.00	600,000	0.00	500,000	0.00	500,000	0.00
GRAND TOTAL	\$500,000	0.00	\$600,000	0.00	\$500,000	0.00	\$500,000	0.00
GENERAL REVENUE	\$0	0.00	\$0	0.00	\$0	0.00	\$0	0.00
FEDERAL FUNDS	\$500,000	0.00	\$600,000	0.00	\$500,000	0.00	\$500,000	0.00
OTHER FUNDS	\$0	0.00	\$0	0.00	\$0	0.00	\$0	0.00

Department: Social Services HB Section(s): 11.150

Program Name: Save our Sons

Program is found in the following core budget(s): Missouri Work Programs

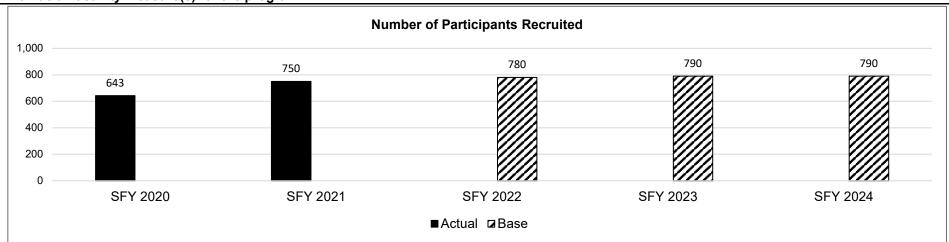
### 1a. What strategic priority does this program address?

Move families to economic independence

# 1b. What does this program do?

The Department of Social Services, Family Support Division partners with Area Resources for Community and Human Services (ARCHS) to administer the Save Our Sons (SOS) program to help economically disadvantaged men living in the St. Louis Metropolitan region find jobs that provide the opportunity to earn livable wages. The program completes these objectives by assisting the participants in obtaining post-secondary education and job training, teaching imperative career and life skills along with work ethics necessary to become successful employees in the current workforce. SOS is an employment assistance program designed to deliver a comprehensive program on employment counseling, case management, soft skills, job readiness training, life counseling, employment skills training, and job placement.



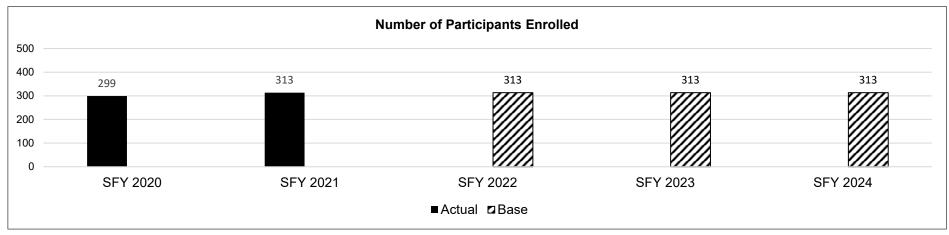


This was a new measure in SFY 2020; therefore, there is no data to report prior to SFY 2020.

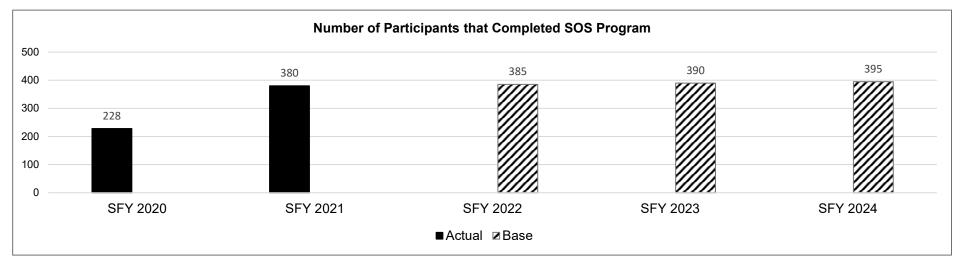
Department: Social Services HB Section(s): 11.150

Program Name: Save our Sons

Program is found in the following core budget(s): Missouri Work Programs



This was a new measure in SFY 2020; therefore, there is no data to report prior to SFY 2020.



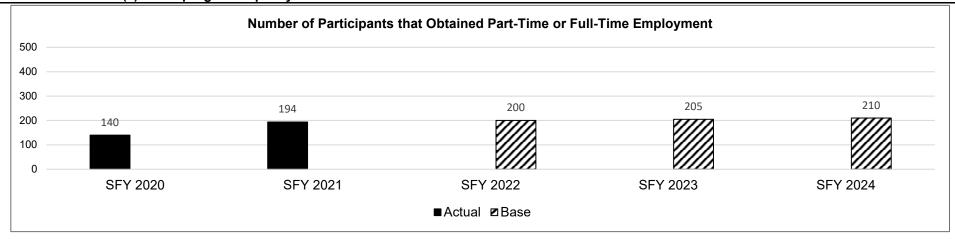
This was a new measure in SFY 2020; therefore, there is no data to report prior to SFY 2020.

Department: Social Services HB Section(s): 11.150

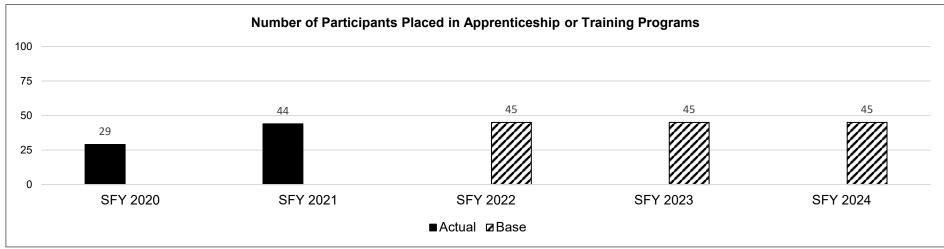
**Program Name:** Save our Sons

Program is found in the following core budget(s): Missouri Work Programs

# 2b. Provide a measure(s) of the program's quality.



This was a new measure in SFY 2020; therefore, there is no data to report prior to SFY 2020.



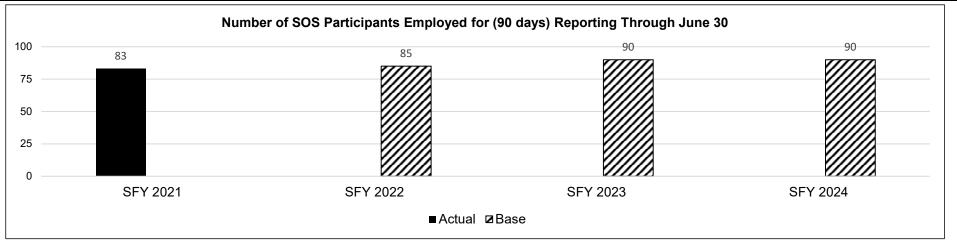
This was a new measure in SFY 2020; there therefore, there is no data to report prior to SFY 2020.

Department: Social Services HB Section(s): 11.150

Program Name: Save our Sons

Program is found in the following core budget(s): Missouri Work Programs

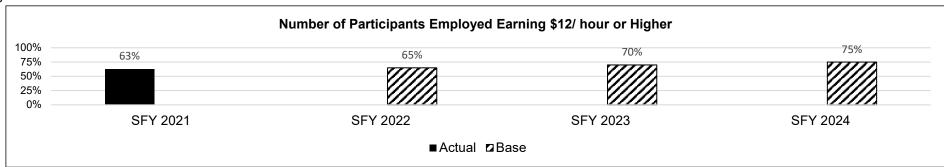
# 2c. Provide a measure(s) of the program's impact.



This was a new measure in SFY 2020; therefore, there is no data to report prior to SFY 2020.

# 2d. Provide a measure(s) of the program's efficiency.

The percentage of Save Our Sons participants who completed the program and were employed earning a living wage (\$13.00) within six months of enrollment in the program.



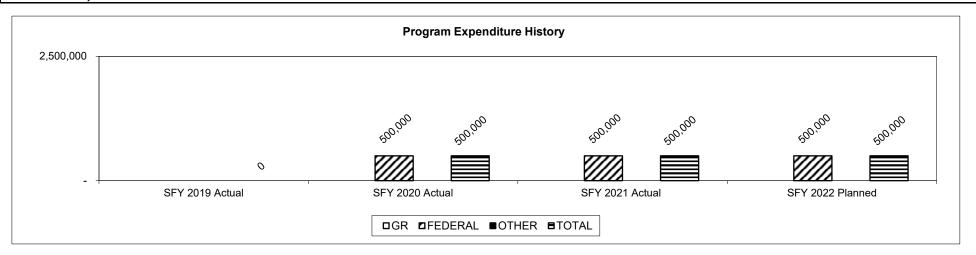
This was a new measure in SFY 2020; therefore, there is no data to report prior to SFY 2020.

Department: Social Services HB Section(s): 11.150

Program Name: Save our Sons

Program is found in the following core budget(s): Missouri Work Programs

# 3. Provide actual expenditures for the prior three fiscal years and planned expenditures for the current fiscal year. (Note: Amounts do not include fringe benefit costs.)



## 4. What are the sources of the "Other " funds?

N/A

# 5. What is the authorization for this program, i.e., federal or state statute, etc.? (Include the federal program number, if applicable.)

State statute: Section 208.040, RSMo. Federal law: PL 104-193 and PRWORA of 1996

# 6. Are there federal matching requirements? If yes, please explain.

There is a state Maintenance of Effort (MOE) required to earn the TANF block grant. Expenditures from other programs also provide state MOE required to earn the TANF block grant.

# 7. Is this a federally mandated program? If yes, please explain.

No.

**Department: Social Services** 

Budget Unit: 90109C

**Division: Family Support** 

Core: Missouri Work Program- Total Man Program

**HB Section:** 11.150

### 1. CORE FINANCIAL SUMMARY

		FY 2023 Budg	jet Request			FY 2023 Governor's Recommendation				ion
	GR	Federal	Other	Total			GR	Federal	Other	Total
PS	0	0	0	0	PS	·	0	0	0	0
EE	0	0	0	0	EE		0	0	0	0
PSD	0	0	0	0	PSD		0	0	0	0
TRF	0	0	0	0	TRF		0	0	0	0
Total	0	0	0	0	Total		0	0	0	0
FTE	0.00	0.00	0.00	0.00	FTE		0.00	0.00	0.00	0.00

Est. Fringe	0	0	0	0

Note: Fringes budgeted in House Bill 5 except for certain fringes budgeted directly to MoDOT, Highway Patrol, and Conservation.

Est. Fringe 0 0 0 0 Note: Fringes budgeted in House Bill 5 except for certain fringes budgeted

directly to MoDOT, Highway Patrol, and Conservation.

Other Funds: N/A

Other Funds: N/A

### 2. CORE DESCRIPTION

The Department of Social Services, Family Support Division receives a Temporary Assistance for Needy Families (TANF) block grant from the US Department of Health and Human Services, Administration for Children and Families. TANF was created in the 1996 welfare reform law (P. L. 104-193). TANF provides a variety of employment and training programs that meet one or more of the four purposes of TANF.

The four purposes of the TANF program are:

- To provide assistance to needy families to help keep children in the home
- To end dependence of needy parents by promoting job preparation, work, and marriage
- To prevent and reduce out-of-wedlock pregnancies
- To encourage the formation and maintenance of two-parent families

The Department of Social Services administers the Total Man Program to foster healthy relationships by strengthening families through developing parenting skills and employment placement.

# 3. PROGRAM LISTING (list programs included in this core funding)

Total Man Program

Department: Social Services Budget Unit: 90109C

**Division: Family Support** 

Core: Missouri Work Program- Total Man Program HB Section: 11.150

## 4. FINANCIAL HISTORY

	FY 2019	FY 2020 Actual	FY 2021	FY 2022 Current Yr.	500.000	Actual Exp	penditures (All Funds)	
	Actual	Actual	Actual	Current fr.	500,000			
Appropriation (All Funds)	0	0	0	100,000				
Less Reverted (All Funds)	0	0	0	0				
Less Restricted (All Funds)	0	0	0	0				
Budget Authority (All Funds)	0	0	0	100,000				
					250,000 -			
Actual Expenditures (All Funds)	0	0	0	N/A	230,000			
Unexpended (All Funds)	0	0	0	N/A				
				_				
Unexpended, by Fund:								
General Revenue	0	0	0	N/A				
Federal	0	0	0	N/A		0	0	0
Other	0	0	0	N/A	0 -	FV 2040	FV 2020	FV 2024
				(1)		FY 2019	FY 2020	FY 2021

<sup>\*</sup>Current year restricted amount is as of January 15, 2022.

Reverted includes the statutory three- percent reserve (when applicable).

Restricted includes any Governor's Expenditure Restriction (when applicable).

### **NOTES:**

(1) FY 2022 - There was a one-time core increase of \$100,000 FF.

Department: Social Services HB Section(s): 11.150

Program Name: Total Man Program

Program is found in the following core budget(s): Missouri Work Programs

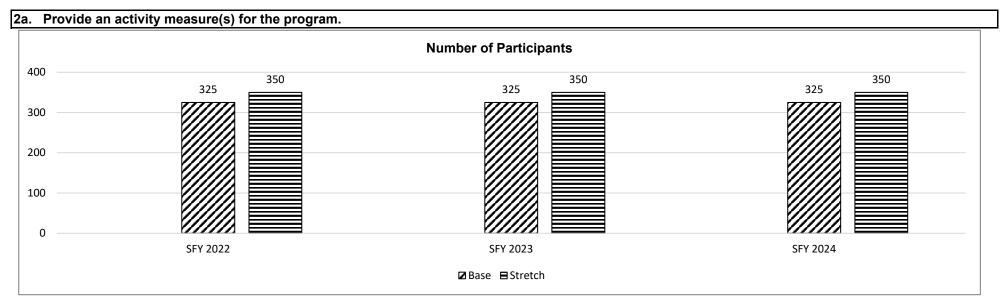
### 1a. What strategic priority does this program address?

Economic independence for Missourians and moving families to economic sustainability

# 1b. What does this program do?

The Department of Social Services, Family Support Division administers the Total Man Program to provide services to fathers to help support their children emotionally and financially by providing access to programs that deliver responsible parenting, healthy marriage, economic stability, and job training skills.

This program seeks to enroll fathers who have a desire to enhance parenting skills and improve co-parenting relationships; to connect participants to resources that support education, employment/career development, family/child support, health, housing, legal services, mediation/access/visitation, and economic stability; and to increase teens' understanding of the financial, legal, and emotional responsibilities of parenthood.



This is a new measure in FY 2022; therefore; there is no data to report prior to SFY 2022. FY 2022 data will be available July 2022.

Department: Social Services HB Section(s): 11.150

Program Name: Total Man Program

Program is found in the following core budget(s): Missouri Work Programs

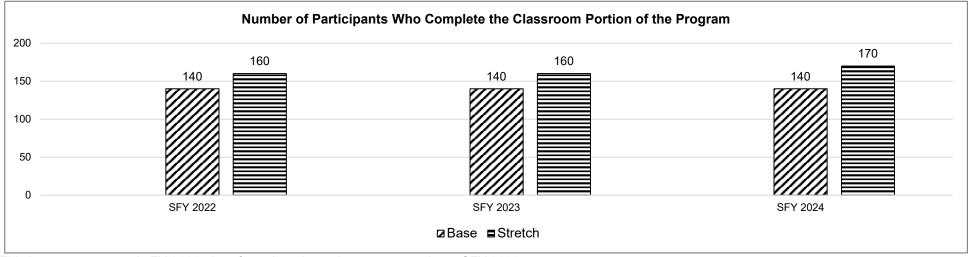
# 2b. Provide a measure(s) of the program's quality.

Quality control within the program is measured by a customer satisfaction survey, The questions are designed to determine:

- · Overall satisfaction with the services provided
- The degree to which the participant has received the services requested/needed
- Whether such services have made a difference in their ability to interact with their children
- Whether the services provided helped to overcome obstacles in their ability to interact with their children
- Whether they see themselves as better parents

Data to be reported in FY 2024 Budget Request.

### 2c. Provide a measure(s) of the program's impact.



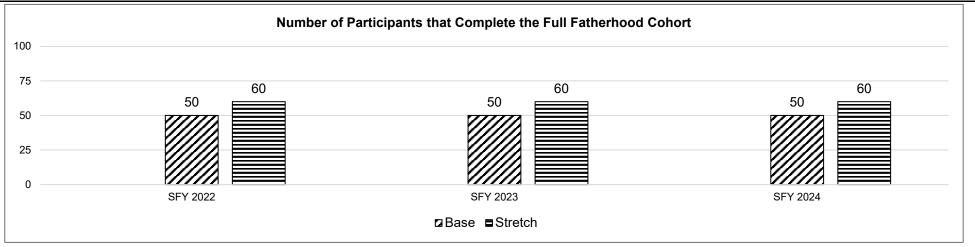
This is a new measure in FY 2022; therefore; there is no data to report prior to SFY 2022. FY 2022 data will be available July 2022.

Department: Social Services HB Section(s): 11.150

**Program Name: Total Man Program** 

Program is found in the following core budget(s): Missouri Work Programs

# 2d. Provide a measure(s) of the program's efficiency.



This is a new measure in FY 2022; therefore; there is no data to report prior to SFY 2022.


FY 2022 data will be available in July 2022.

Department: Social Services HB Section(s): 11.150

Program Name: Total Man Program

Program is found in the following core budget(s): Missouri Work Programs

# 3. Provide actual expenditures for the prior three fiscal years and planned expenditures for the current fiscal year. (Note: Amounts do not include fringe benefit costs.)



### 4. What are the sources of the "Other " funds?

N/A

# 5. What is the authorization for this program, i.e., federal or state statute, etc.? (Include the federal program number, if applicable.)

State statute: Section 208.040, RSMo. Federal law: PL 104-193 and PRWORA of 1996

# 6. Are there federal matching requirements? If yes, please explain.

There is a state Maintenance of Effort (MOE) required to earn the TANF block grant. Expenditures from other programs also provide state MOE required to earn the TANF block grant.

# 7. Is this a federally mandated program? If yes, please explain.

No.

Department: Social Services

Budget Unit: 90113C

**Division: Family Support** 

Core: Missouri Work Program- The Geek Foundation

**HB Section:** 11.150

### 1. CORE FINANCIAL SUMMARY

•		FY 2023 Budg	get Request			FY 2023 Governor's Recommendation			
	GR	Federal	Other	Total		GR	Federal	Other	Total
PS	0	0	0	0	PS	(	0	0	0
EE	0	0	0	0	EE	(	0	0	0
PSD	0	450,000	0	450,000	PSD	(	450,000	0	450,000
TRF	0	0	0	0	TRF	(	0	0	0
Total	0	450,000	0	450,000	Total		450,000	0	450,000
FTE	0.00	0.00	0.00	0.00	FTE	0.0	0.00	0.00	0.00

Est. Fringe	0	0	0	0
N 1 - 4	- 11411	Dill E t f	and the following of	

Note: Fringes budgeted in House Bill 5 except for certain fringes budgeted directly to MoDOT, Highway Patrol, and Conservation.

Est. Fringe	0	0	0	(
Note: Fringe:	s budgeted in Ho	use Bill 5 except	for certain fringe:	s budgeted

directly to MoDOT, Highway Patrol, and Conservation.

Other Funds: N/A Other Funds: N/A

### 2. CORE DESCRIPTION

The Department of Social Services, Family Support Division receives a Temporary Assistance for Needy Families (TANF) block grant from the US Department of Health and Human Services, Administration for Children and Families. TANF was created in the 1996 welfare reform law (P. L. 104-193). TANF provides a variety of employment and training programs that meet one or more of the four purposes of TANF.

The four purposes of the TANF program are:

- To provide assistance to needy families to help keep children in the home
- To end dependence of needy parents by promoting job preparation, work, and marriage
- To prevent and reduce out-of-wedlock pregnancies
- To encourage the formation and maintenance of two-parent families

The Geek Foundation is an innovative nonprofit organization that provides free interactive education, resources, and support to future tech professionals, enthusiasts, and makers. This project will serve those participants who are TANF eligible.

# 3. PROGRAM LISTING (list programs included in this core funding)

The Geek Foundation

Department: Social Services Budget Unit: 90113C

**Division: Family Support** 

Core: Missouri Work Program- The Geek Foundation HB Section: 11.150

## 4. FINANCIAL HISTORY

	FY 2019 Actual	FY 2020 Actual	FY 2021 Actual	FY 2022 Current Yr.	500,000	Actual Exp	enditures (All Funds)	
Appropriation (All Funds)	0	0	0	450,000				
Less Reverted (All Funds)	0	0	0	0				
Less Restricted (All Funds)	0	0	0	0				
Budget Authority (All Funds)	0	0	0	450,000				
Actual Expenditures (All Funds)	0	0	0	N/A				
Unexpended (All Funds)	0	0	0	N/A				
Unexpended, by Fund:								
General Revenue	0	0	0	N/A				
Federal	0	0	0	N/A		0	0	0
Other	0	0	0	N/A	0 +		-	
				(1)		FY 2019	FY 2020	FY 2021

<sup>\*</sup>Current year restricted amount is as of January 15, 2022.

Reverted includes the statutory three- percent reserve (when applicable).

Restricted includes any Governor's Expenditure Restriction (when applicable).

## **NOTES:**

(1) FY 2022 - There was a core increase in IT Training Programs of \$450,000 FF for the Geek Foundation.

# **CORE RECONCILIATION DETAIL**

# DEPARTMENT OF SOCIAL SERVICES THE GEEK FOUNDATION

# 5. CORE RECONCILIATION DETAIL

	Budget		O.D.	Endonal		Other		Takal	Explanation
	Class	FTE	GR		Federal	Other		Total	E
TAFP AFTER VETOES									
	PD	0.00		0	450,000	(	)	450,000	)
	Total	0.00		0	450,000	(	)	450,000	) =
DEPARTMENT CORE REQUEST									
	PD	0.00		0	450,000	(	)	450,000	)
	Total	0.00		0	450,000	(	)	450,000	- ) =
GOVERNOR'S RECOMMENDED	CORE								
	PD	0.00		0	450,000	(	)	450,000	<u>)</u>
	Total	0.00		0	450,000	(	)	450,000	)

# **DECISION ITEM SUMMARY**

Budget Unit								
Decision Item	FY 2021	FY 2021	FY 2022	FY 2022	FY 2023	FY 2023	GOV AS	GOV AS
Budget Object Summary	ACTUAL	ACTUAL	BUDGET	BUDGET	DEPT REQ	DEPT REQ	AMENDED REC	AMENDED REC
Fund	DOLLAR	FTE	DOLLAR	FTE	DOLLAR	FTE	DOLLAR	FTE
THE GEEK FOUNDATION								
CORE								
PROGRAM-SPECIFIC								
TEMP ASSIST NEEDY FAM FEDERAL		0.00	450,000	0.00	450,000	0.00	450,000	0.00
TOTAL - PD		0.00	450,000	0.00	450,000	0.00	450,000	0.00
TOTAL		0.00	450,000	0.00	450,000	0.00	450,000	0.00
GRAND TOTAL		\$0 0.00	\$450,000	0.00	\$450,000	0.00	\$450,000	0.00

# **DECISION ITEM DETAIL**

Budget Unit	FY 2021	FY 2021	FY 2022	FY 2022	FY 2023	FY 2023	GOV AS	GOV AS
Decision Item	ACTUAL	ACTUAL	BUDGET	BUDGET	DEPT REQ	DEPT REQ	AMENDED REC	AMENDED REC
Budget Object Class	DOLLAR	FTE	DOLLAR	FTE	DOLLAR	FTE	DOLLAR	FTE
THE GEEK FOUNDATION								
CORE								
PROGRAM DISTRIBUTIONS	(	0.00	450,000	0.00	450,000	0.00	450,000	0.00
TOTAL - PD	(	0.00	450,000	0.00	450,000	0.00	450,000	0.00
GRAND TOTAL	\$0	0.00	\$450,000	0.00	\$450,000	0.00	\$450,000	0.00
GENERAL REVENUE	\$(	0.00	\$0	0.00	\$0	0.00	\$0	0.00
FEDERAL FUNDS	\$0	0.00	\$450,000	0.00	\$450,000	0.00	\$450,000	0.00
OTHER FUNDS	\$0	0.00	\$0	0.00	\$0	0.00	\$0	0.00

Department: Social Services HB Section(s): 11.150

Program Name: The Geek Foundation

Program is found in the following core budget(s): Missouri Work Programs

## 1a. What strategic priority does this program address?

Move families to economic independence

#### 1b. What does this program do?

The Department of Social Services provides TANF funding for a new project with The Geek Foundation. The Geek Foundation delivers a comprehensive program of educational instruction, employment counseling, soft-skills, job-readiness training, personal development and life counseling, as well as mentorship to assist participants in entering the tech and IT fields in the greater Springfield Area. The goal is to assist participants to qualify for and retain employment in high-growth, high-demand industries or pursue advanced education in jobs that are currently available in the job market. This project will serve those participants who are TANF eligible.

#### 2a. Provide an activity measure(s) for the program.

The number of Geek Foundation participants that completed the program.

# 2b. Provide a measure(s) of the program's quality.

The number of Geek Foundation participants that obtained either part-time or full-time employment in a technology related field.

# 2c. Provide a measure(s) of the program's impact.

The number of Geek Foundation participants employed for 120 days or more.

# 2d. Provide a measure(s) of the program's efficiency.


The percentage of Geek Foundation participants who completed the program and were employed earning a living wage within six months of enrollment in the program.

Department: Social Services HB Section(s): 11.150

**Program Name:** The Geek Foundation

Program is found in the following core budget(s): Missouri Work Programs

3. Provide actual expenditures for the prior three fiscal years and planned expenditures for the current fiscal year. (Note: Amounts do not include fringe benefit costs.)



#### 4. What are the sources of the "Other " funds?

N/A

# 5. What is the authorization for this program, i.e., federal or state statute, etc.? (Include the federal program number, if applicable.)

State statute: Section 208.040, RSMo. Federal law: PL 104-193 and PRWORA of 1996

# 6. Are there federal matching requirements? If yes, please explain.

Expenditures are claimed to Temporary Assistance for Needy Families (TANF) Block Grant (100% FF). There is also State Maintenance of Effort (MOE) required to earn the TANF block grant. Expenditures from other programs also provide state MOE required to earn the TANF block grant.

# 7. Is this a federally mandated program? If yes, please explain.

No.

**Department: Social Services** 

Budget Unit: 90111C

**Division: Family Support** 

**Core: Missouri Work Program- Employment Connection** 

**HB Section:** 11.150

#### 1. CORE FINANCIAL SUMMARY

		FY 2023 Budg	et Request			FY 2	n		
	GR	Federal	Other	Total		GR	Federal	Other	Total
PS	0	0	0	0	PS	0	0	0	0
EE	0	0	0	0	EE	0	0	0	0
PSD	0	250,000	0	250,000	PSD	0	250,000	0	250,000
TRF	0	0	0	0	TRF	0	0	0	0
Total	0	250,000	0	250,000	Total	0	250,000	0	250,000
FTE	0.00	0.00	0.00	0.00	FTE	0.00	0.00	0.00	0.00

Est. Fringe	0	0	0	0

Note: Fringes budgeted in House Bill 5 except for certain fringes budgeted directly to MoDOT, Highway Patrol, and Conservation.

Est. Fringe	0	0	0	(
Note: Fringe:	s budgeted in Ho	use Bill 5 except	for certain fringe:	s budgeted

directly to MoDOT, Highway Patrol, and Conservation.

Other Funds: N/A

Other Funds: N/A

#### 2. CORE DESCRIPTION

The Department of Social Services, Family Support Division receives a Temporary Assistance for Needy Families (TANF) block grant from the US Department of Health and Human Services, Administration for Children and Families. TANF was created in the 1996 welfare reform law (P. L. 104-193). TANF provides a variety of employment and training programs that meet one or more of the four purposes of TANF.

The four purposes of the TANF program are:

- To provide assistance to needy families to help keep children in the home
- To end dependence of needy parents by promoting job preparation, work, and marriage
- To prevent and reduce out-of-wedlock pregnancies
- To encourage the formation and maintenance of two-parent families

The Department of Social Services administers funding for Employment Connection to provide hands-on job readiness training and support services for low-income individuals living in the City of St. Louis.

# 3. PROGRAM LISTING (list programs included in this core funding)

**Employment Connection** 

Department: Social Services Budget Unit: 90111C

**Division: Family Support** 

Core: Missouri Work Program- Employment Connection HB Section: 11.150

# 4. FINANCIAL HISTORY

	FY 2019	FY 2020	FY 2021	FY 2022		Actual Exp	enditures (All Funds)	
	Actual	Actual	Actual	Current Yr.	500,000			
Appropriation (All Funds)	0	0	200,000	250,000				
Less Reverted (All Funds)	0	0	0	0				
Less Restricted (All Funds)	0	0	0	0				
Budget Authority (All Funds)	0	0	200,000	250,000				
Actual Expenditures (All Funds)	0	0	0	N/A				
Unexpended (All Funds)	0	0	200,000	N/A				
Unexpended, by Fund: General Revenue	0	0	0	N/A				
Federal	0	0	200,000	N/A		0	0	0
Other	0	0	0 (1)	N/A (2)	0 +	FY 2019	FY 2020	FY 2021

<sup>\*</sup>Current year restricted amount is as of January 15, 2022.

Reverted includes the statutory three- percent reserve (when applicable).

Restricted includes any Governor's Expenditure Restriction (when applicable).

#### **NOTES:**

TANF Work Programs were transferred to the Missouri Work Programs in FY 2021.

- (1) FY 2021- This funding was in restriction partial year, not allowing enough time to be spent.
- (2) FY 2022- There was a core reduction of one-time funding of \$200,000 FF. There was an increase in Employment Connections of \$250,000 FF.

# **CORE RECONCILIATION DETAIL**

# DEPARTMENT OF SOCIAL SERVICES EMPLOYMENT CONNECTION

# **5. CORE RECONCILIATION DETAIL**

	Budget Class	FTE	GR		Federal	Other		Total	Ex
TAFP AFTER VETOES									
	PD	0.00		0	250,000		0	250,000	)
	Total	0.00		0	250,000		0	250,000	- ) =
DEPARTMENT CORE REQUEST									
	PD	0.00		0	250,000		0	250,000	)
	Total	0.00		0	250,000		0	250,000	- ) =
GOVERNOR'S RECOMMENDED	CORE								
	PD	0.00		0	250,000		0	250,000	<u>)</u>
	Total	0.00		0	250,000		0	250,000	

# **DECISION ITEM SUMMARY**

Budget Unit									
Decision Item	FY 2021	FY 2	2021	FY 2022	FY 2022	FY 2023	FY 2023	GOV AS	GOV AS
Budget Object Summary	ACTUAL	ACT	UAL	BUDGET	BUDGET	DEPT REQ	DEPT REQ	AMENDED REC	AMENDED REC
Fund	DOLLAR	F	ΓΕ	DOLLAR	FTE	DOLLAR	FTE	DOLLAR	FTE
EMPLOYMENT CONNECTION									
CORE									
PROGRAM-SPECIFIC									
TEMP ASSIST NEEDY FAM FEDERAL		0	0.00	250,000	0.00	250,000	0.00	250,000	0.00
TOTAL - PD		0	0.00	250,000	0.00	250,000	0.00	250,000	0.00
TOTAL		0	0.00	250,000	0.00	250,000	0.00	250,000	0.00
GRAND TOTAL		\$0	0.00	\$250,000	0.00	\$250,000	0.00	\$250,000	0.00

# **DECISION ITEM DETAIL**

Budget Unit	FY 2021	FY 2021	FY 2022	FY 2022	FY 2023	FY 2023	GOV AS	GOV AS
Decision Item	ACTUAL	ACTUAL	BUDGET	BUDGET	DEPT REQ	DEPT REQ	AMENDED REC	AMENDED REC
Budget Object Class	DOLLAR	FTE	DOLLAR	FTE	DOLLAR	FTE	DOLLAR	FTE
EMPLOYMENT CONNECTION								
CORE								
PROGRAM DISTRIBUTIONS	0	0.00	250,000	0.00	250,000	0.00	250,000	0.00
TOTAL - PD	0	0.00	250,000	0.00	250,000	0.00	250,000	0.00
GRAND TOTAL	\$0	0.00	\$250,000	0.00	\$250,000	0.00	\$250,000	0.00
GENERAL REVENUE	\$0	0.00	\$0	0.00	\$0	0.00	\$0	0.00
FEDERAL FUNDS	\$0	0.00	\$250,000	0.00	\$250,000	0.00	\$250,000	0.00
OTHER FUNDS	\$0	0.00	\$0	0.00	\$0	0.00	\$0	0.00

Department: Social Services HB Section(s): 11.150

**Program Name: Employment Connection** 

Program is found in the following core budget(s): Missouri Work Programs

#### 1a. What strategic priority does this program address?

Move families to economic independence

#### 1b. What does this program do?

The Department of Social Services administers funding for Employment Connection to provide hands-on job readiness training and support services for low-income individuals living in the City of St. Louis. While Employment Connection was originally founded to help justice-involved clients to obtain employment, today Employment Connection helps underserved people from all backgrounds to overcome the barriers they face to self-sufficiency, including homeless individuals, substance abusers, U.S. veterans, high school dropouts, at-risk youth, single parents, and recipients of public assistance.

## 2a. Provide an activity measure(s) for the program.

The number of Employment Connection participants that completed the program.

Data to be reported in the FY 2024 Budget Request.

# 2b. Provide a measure(s) of the program's quality.

The number of Employment Connection participants that obtained either part-time or full-time employment.

Data to be reported in the FY 2024 Budget Request.

# 2c. Provide a measure(s) of the program's impact.

The number of Employment Connection participants employed for 120 days or more.

Data to be reported in the FY 2024 Budget Request.

# 2d. Provide a measure(s) of the program's efficiency.

The percentage of Employment Connection participants who completed the program and were employed earning a living wage within six months of enrollment in the program.


Data to be reported in the FY 2024 Budget Request.

Department: Social Services HB Section(s): 11.150

**Program Name: Employment Connection** 

Program is found in the following core budget(s): Missouri Work Programs

3. Provide actual expenditures for the prior three fiscal years and planned expenditures for the current fiscal year. (Note: Amounts do not include fringe benefit costs.)



## 4. What are the sources of the "Other " funds?

N/A

# 5. What is the authorization for this program, i.e., federal or state statute, etc.? (Include the federal program number, if applicable.)

State statute: Section 208.040, RSMo. Federal law: PL 104-193 and PRWORA of 1996

# 6. Are there federal matching requirements? If yes, please explain.

There is a state Maintenance of Effort (MOE) required to earn the TANF block grant. Expenditures from other programs also provide state MOE required to earn the TANF block grant.

# 7. Is this a federally mandated program? If yes, please explain.

No.

Department: Social Services

Budget Unit: 90105C

**Division: Family Support** 

Core: Temporary Assistance - Cash Assistance

**HB Section:** 11.155

1. CORE FINAL	NCIAL SUMMAR								
		FY 2023 Budg	et Request			FY 202	3 Governor's F	Recommenda	tion
	GR	Federal	Other	Total		GR	Federal	Other	Total
PS	0	0	0	0	PS	0	0	0	0
EE	0	0	0	0	EE	0	0	0	0
PSD	3,856,800	23,948,631	0	27,805,431	PSD	3,856,800	23,948,631	0	27,805,431
TRF	0	0	0	0	TRF	0	0	0	0
Total	3,856,800	23,948,631	0	27,805,431	Total	3,856,800	23,948,631	0	27,805,431
FTE	0.00	0.00	0.00	0.00	FTE	0.00	0.00	0.00	0.00
Est. Fringe	0	0	0	0	Est. Fringe	0	0	0	0
Note: Fringes b	udgeted in House	Bill 5 except for ce	ertain fringes budge	eted directly to	Note: Fringes l	budgeted in Hou	ıse Bill 5 except	t for certain frii	nges
MoDOT, Highwa	ay Patrol, and Cor	nservation.		-	budgeted direct	tly to MoDOT. H	lighway Patrol, a	and Conserva	tion.

Other Funds: N/A Other Funds: N/A

#### 2. CORE DESCRIPTION

The Department of Social Services, Family Support Division receives a Temporary Assistance for Needy Families (TANF) block grant from the US Department of Health and Human Services, Administration for Children and Families. TANF was created in the 1996 welfare reform law (P. L. 104-193). TANF provides Temporary Assistance (TA) cash benefits and also provides basic needs and a variety of youth, parenting, and other programs that meet one or more of the four purposes of TANF.

The four purposes of the TANF program are:

- To provide assistance to needy families to help keep children in the home
- To end dependence of needy parents by promoting job preparation, work, and marriage
- To prevent and reduce out-of-wedlock pregnancies
- To encourage the formation and maintenance of two-parent families

The Department of Social Services, Family Support Division (FSD) is providing cash benefits to meet basic needs and a variety of employment opportunities to help low-income Missouri families overcome barriers to self-sufficiency with the assistance of a cash benefit, employment opportunities, and other program resources.

# 3. PROGRAM LISTING (list programs included in this core funding)

Temporary Assistance (TA) Cash Assistance, Transitional Employment Benefit, and TA Diversion Program

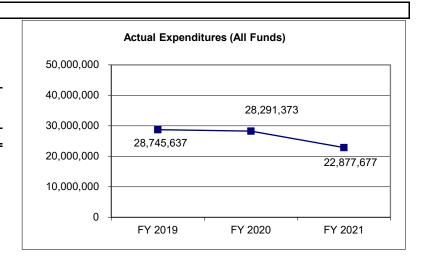
Department: Social Services Budget Unit: 90105C

Division: Family Support

Core: Temporary Assistance- Cash Assistance

HB Section: 11.155

4. FINANCIAL HISTORY				
	FY 2019	FY 2020	FY 2021	FY 2022
	Actual	Actual	Actual	Current Yr.
Appropriation (All Funds) Less Reverted (All Funds)	43,364,341	39,019,681	31,736,136	27,805,431
	0	0	0	0
Budget Authority (All Funds)	43,364,341	39,019,681	31,736,136	27,805,431
Actual Expenditures (All Funds) Unexpended (All Funds)	28,745,637	28,291,373	22,877,677	N/A
	14,618,704	10,728,308	8,858,459	N/A
Unexpended, by Fund: General Revenue Federal Other	14,618,704 0 <b>(1)</b>	1,928,400 8,799,908 0 <b>(2)</b>	0 8,858,459 N/A <b>(3)</b>	N/A N/A N/A <b>(4)</b>



Reverted includes the statutory three percent reserve (when applicable).

Restricted includes any Governor's Expenditure Restriction (when applicable).

#### **NOTES:**

- (1) FY 2019- There was a core reduction of \$4,000,000 GR and a core increase of \$1,280,000 FF (TANF Cash to allow for TANF Contingency Fund expenditures).
- (2) FY 2020- There was a core reduction of \$4,344,660 FF (\$2 million Infant Mortality, \$2,344,660 due to caseload decline).
- (3) FY 2021- There was a core reduction of \$3,500,000 FF for TANF Cash Excess Authroity. In addition, there was a core reallocation of \$3,783,545 FF.
- (4) FY 2022- There was a core reduction of \$3,930,705 FF due to a lapse in TANF cash benefit.

<sup>\*</sup>Current year restricted amount is as of January 15, 2022.

# **CORE RECONCILIATION DETAIL**

# DEPARTMENT OF SOCIAL SERVICES TEMPORARY ASSISTANCE

# **5. CORE RECONCILIATION DETAIL**

			Budget Class	FTE	GR	Federal	Other		Total	Explanation
TAFP AFTER VETOR	ES									
	_		PD	0.00	3,856,800	38,148,631	(	0	42,005,431	
			Total	0.00	3,856,800	38,148,631	(	0	42,005,431	-
DEPARTMENT COR	E ADJ	USTME	NTS							-
1x Expenditures	445	8408	PD	0.00	0	(200,000)	(	0	(200,000)	Core reduction of one-time funding.
1x Expenditures	446	4943	PD	0.00	0	(300,000)	(	0	(300,000)	Core reduction of one-time funding.
NET DE	PARTI	IENT C	HANGES	0.00	0	(500,000)	(	0	(500,000)	
DEPARTMENT COR	E REQ	UEST								
			PD	0.00	3,856,800	37,648,631	(	0	41,505,431	_
			Total	0.00	3,856,800	37,648,631	(	0	41,505,431	=
GOVERNOR'S RECO	OMME	NDED (	CORE							
			PD	0.00	3,856,800	37,648,631	(	0	41,505,431	_
			Total	0.00	3,856,800	37,648,631		0	41,505,431	- -

# **DECISION ITEM SUMMARY**

Budget Unit								
Decision Item	FY 2021	FY 2021	FY 2022	FY 2022	FY 2023	FY 2023	GOV AS	GOV AS
Budget Object Summary	ACTUAL	ACTUAL	BUDGET	BUDGET	DEPT REQ	DEPT REQ	AMENDED REC	AMENDED REC
Fund	DOLLAR	FTE	DOLLAR	FTE	DOLLAR	FTE	DOLLAR	FTE
TEMPORARY ASSISTANCE								
CORE								
EXPENSE & EQUIPMENT								
TEMP ASSIST NEEDY FAM FEDERAL	81,652	0.00	0	0.00	0	0.00	0	0.00
TOTAL - EE	81,652	0.00	0	0.00	0	0.00	0	0.00
PROGRAM-SPECIFIC								
GENERAL REVENUE	3,856,800	0.00	3,856,800	0.00	3,856,800	0.00	3,856,800	0.00
TEMP ASSIST NEEDY FAM FEDERAL	32,366,725	0.00	38,148,631	0.00	37,648,631	0.00	37,648,631	0.00
TOTAL - PD	36,223,525	0.00	42,005,431	0.00	41,505,431	0.00	41,505,431	0.00
TOTAL	36,305,177	0.00	42,005,431	0.00	41,505,431	0.00	41,505,431	0.00
GRAND TOTAL	\$36,305,177	0.00	\$42,005,431	0.00	\$41,505,431	0.00	\$41,505,431	0.00

# **DECISION ITEM DETAIL**

Budget Unit	FY 2021	FY 2021	FY 2022	FY 2022	FY 2023	FY 2023	GOV AS	GOV AS
Decision Item	ACTUAL	ACTUAL	BUDGET	BUDGET	DEPT REQ	DEPT REQ	AMENDED REC	AMENDED REC
Budget Object Class	DOLLAR	FTE	DOLLAR	FTE	DOLLAR	FTE	DOLLAR	FTE
TEMPORARY ASSISTANCE								
CORE								
PROFESSIONAL SERVICES	81,652	0.00	0	0.00	0	0.00	0	0.00
TOTAL - EE	81,652	0.00	0	0.00	0	0.00	0	0.00
PROGRAM DISTRIBUTIONS	36,223,525	0.00	42,005,431	0.00	41,505,431	0.00	41,505,431	0.00
TOTAL - PD	36,223,525	0.00	42,005,431	0.00	41,505,431	0.00	41,505,431	0.00
GRAND TOTAL	\$36,305,177	0.00	\$42,005,431	0.00	\$41,505,431	0.00	\$41,505,431	0.00
GENERAL REVENUE	\$3,856,800	0.00	\$3,856,800	0.00	\$3,856,800	0.00	\$3,856,800	0.00
FEDERAL FUNDS	\$32,448,377	0.00	\$38,148,631	0.00	\$37,648,631	0.00	\$37,648,631	0.00
OTHER FUNDS	\$0	0.00	\$0	0.00	\$0	0.00	\$0	0.00

Department: Social Services HB Section(s): 11.155

Program Name: Cash Assistance

Program is found in the following core budget(s): Temporary Assistance

#### 1a. What strategic priority does this program address?

Move families to economic independence

# 1b. What does this program do?

The Department of Social Services, Family Support Division (FSD) is providing cash benefits to meet basic needs and a variety of employment opportunities to help low-income Missouri families overcome barriers to self-sufficiency with the assistance of a cash benefit, employment opportunities, and other program resources. FSD determines eligibility for and administers the Temporary Assistance (TA) program providing cash assistance to families based on income and family size for a period not to exceed a lifetime total of 45 months with some exceptions. Prior to being approved for benefits, the applicant must sign a personal responsibility plan, complete an orientation to benefits and requirements, and register on jobs.mo.gov. The state does not extend TA past 45 months unless there is a documented hardship (domestic violence, substance abuse treatment, mental health, or family crisis). Parents/caretakers are exempt from the lifetime limit if they are age 60 and over, or permanently disabled. Missouri extended lifetime limits to 49 months during the COVID-19 pandemic, due to hardships. Any participant who was due to close for meeting the Forty Five (45) month Lifetime Limit and did not qualify for any exemptions during the months of March, April, May and June 2020 received the Hardship Extension. This extension stopped for households reaching their 45th month effective July 2020.

Applicants who attest to using a controlled substance and refuse treatment or applicants who refuse to complete an attestation stating they do not use controlled substances are not authorized to receive benefits on themselves. However, their child(ren) in the household can receive benefits. In addition, applicants who have a prior felony drug conviction cannot receive benefits for themselves. TA recipients cannot access cash benefits at ATMs in unauthorized locations including liquor stores, gaming establishments, and establishments that provide adult entertainment.

TA recipients are referred to Missouri Work Assistance (MWA) providers for employment and training services, unless they meet a federally defined reason they do not have to participate. The parents/caretakers must comply with the minimum required work participation hours per week. Failure to comply with MWA will result in a 50% reduction in benefits after 10 weeks, and the family no longer receiving benefits after 16 weeks. To receive benefits again following termination, the TA participant has to participate in work activities for the required hours for two consecutive weeks and provide the requested documentation or provide documentation indicating they meet a federally defined reason they do not have to participate in work activities.

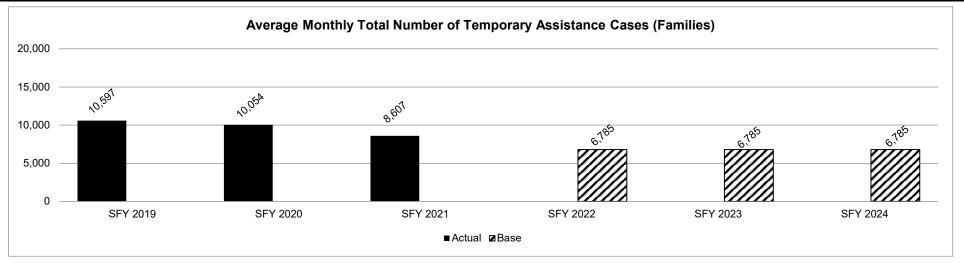
TA recipients who earn wages or additional wages after becoming eligible and receiving TA, while on benefits, will have a portion of their income disregarded. TA recipients no longer receiving TA due to increased wages earned from employment will receive a six (6) month transitional benefit of \$50. The disregarded earnings and transitional benefits are intended to help recipients stabilize household incomes.

Department: Social Services HB Section(s): 11.155

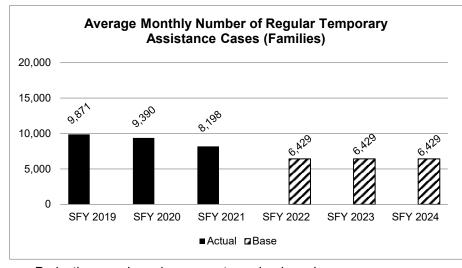
Program Name: Cash Assistance

Program is found in the following core budget(s): Temporary Assistance

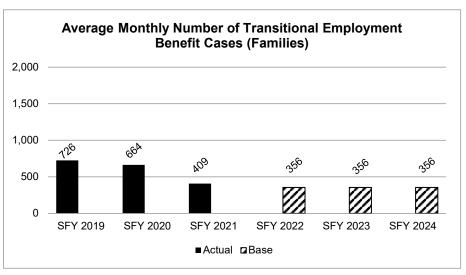
# 2a. Provide an activity measure(s) for the program.



Projections are based on current caseload numbers.



Projections are based on current caseload numbers.



Projections are based on current caseload numbers.

Department: Social Services HB Section(s): 11.155


Program Name: Cash Assistance

Program is found in the following core budget(s): Temporary Assistance

#### 2b. Provide a measure(s) of the program's quality.

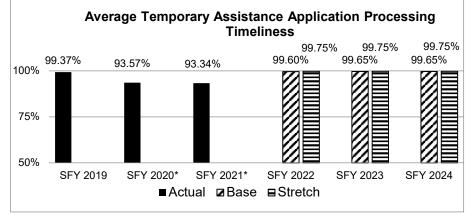
Refer to 2b of the Missouri Work Assistance (MWA) program description HB Section 11.150, as TA-Cash Assistance recipients are referred to MWA unless exempt.

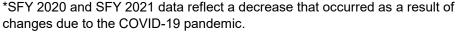
# 2c. Provide a measure(s) of the program's impact.

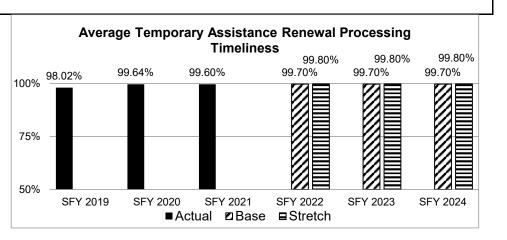


Projections are based on current caseload numbers.

# 2d. Provide a measure(s) of the program's efficiency.





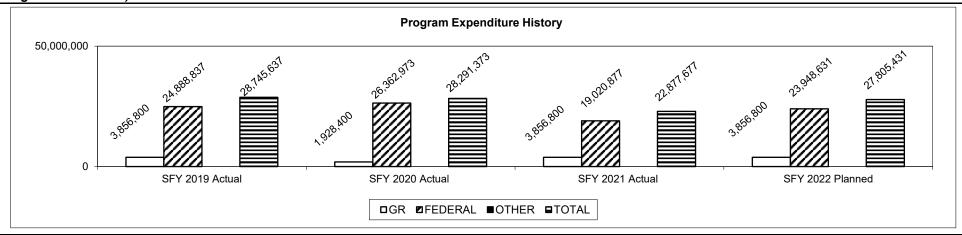


Department: Social Services HB Section(s): 11.155

Program Name: Cash Assistance

Program is found in the following core budget(s): Temporary Assistance

3. Provide actual expenditures for the prior three fiscal years and planned expenditures for the current fiscal year. (Note: Amounts do not include fringe benefit costs.)



#### 4. What are the sources of the "Other " funds?

N/A

# 5. What is the authorization for this program, i.e., federal or state statute, etc.? (Include the federal program number, if applicable.)

State statute: Section 208.040, RSMo. Federal law: PL 104-193 and PRWORA of 1996

# 6. Are there federal matching requirements? If yes, please explain.

Expenditures are claimed to Temporary Assistance for Needy Families (TANF) Block Grant (100% FF) or State Maintenance of Effort (MOE) required to earn the TANF block grant. Expenditures from other programs also provide state MOE required to earn the TANF block grant.

# 7. Is this a federally mandated program? If yes, please explain.

No.

**Department: Social Services** 

**Budget Unit:** 90105C

GR

0

0

0

0.00

**Division: Family Support** 

**HB Section:** 11.155

PS

ΕE

**PSD** 

**TRF** 

Total FTE

Core: Temporary Assistance- Food Banks

1. CORE FIN	IANCIAL SUMMA		Jacob Daniera d							
Í	FY 2023 Budget Request									
	GR	Federal	Other	Total						
PS	0	0	0	0						
EE	0	0	0	0						
PSD	0	10,000,000	0	10,000,000						
TRF	0	0	0	0						
Total	0	10,000,000	0	10,000,000						
FTE	0.00	0.00	0.00	0.00						
Est. Fringe	0	0	0	0						
Note: Fringes budgeted in House Bill 5 except for certain fringes budgeted directly to										
MADOT LIST		N								

MoDOT, Highway Patrol, and Conservation.

Est. Fringe	0	0	0	C
Note: Fringes	s budgeted in Ho	use Bill 5 exce <sub>l</sub>	pt for certain fr	inges
budgeted dire	ctly to MoDOT, F	Highway Patrol,	, and Conserva	ation.

**Federal** 

10.000.000

10,000,000

FY 2023 Governor's Recommendation

0

0

0.00

Other

0

0

0.00

**Total** 

10.000.000

10,000,000

0

0.00

Other Funds: N/A Other Funds: N/A

#### 2. CORE DESCRIPTION

The Department of Social Services, Family Support Division receives a Temporary Assistance for Needy Families (TANF) block grant from the US Department of Health and Human Services, Administration for Children and Families, TANF was created in the 1996 welfare reform law (P. L. 104-193). TANF provides Temporary Assistance (TA) cash benefits and also provides basic needs and a variety of youth, parenting, and other programs that meet one or more of the four purposes of TANF.

The four purposes of the TANF program are:

- To provide assistance to needy families to help keep children in the home
- To end dependence of needy parents by promoting job preparation, work, and marriage
- To prevent and reduce out-of-wedlock pregnancies
- To encourage the formation and maintenance of two-parent families

The Department of Social Services, Family Support Division partners with six food banks across Missouri to help low-income individuals by distributing needed food to local food pantries.

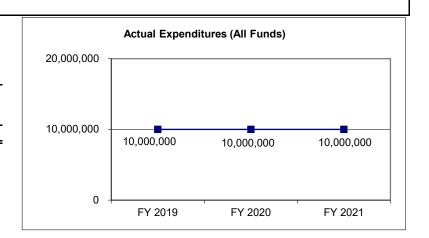
# 3. PROGRAM LISTING (list programs included in this core funding)

Food Banks

**Department: Social Services Budget Unit:** 90105C

**Division: Family Support** Core: Temporary Assistance- Food Banks **HB Section:** 11.155

4. FINANCIAL HISTORY				
	FY 2019 Actual	FY 2020 Actual	FY 2021 Actual	FY 2022 Current Yr.
Appropriation (All Funds) Less Reverted (All Funds)	10,000,000 0	10,000,000 0	10,000,000 0	10,000,000 0
Budget Authority (All Funds)	10,000,000	10,000,000	10,000,000	10,000,000
Actual Expenditures (All Funds) Unexpended (All Funds)	10,000,000	10,000,000	10,000,000	N/A N/A
Unexpended, by Fund: General Revenue Federal Other	0 0 0	0 0 0	0 0 0	N/A N/A N/A



Reverted includes the statutory three percent reserve (when applicable). Restricted includes any Governor's Expenditure Restriction (when applicable).

#### **NOTES:**

<sup>\*</sup>Current year restricted amount is as of January 15, 2022.

Department: Social Services HB Section(s): 11.155

**Program Name: Food Banks** 

Program is found in the following core budget(s): Temporary Assistance

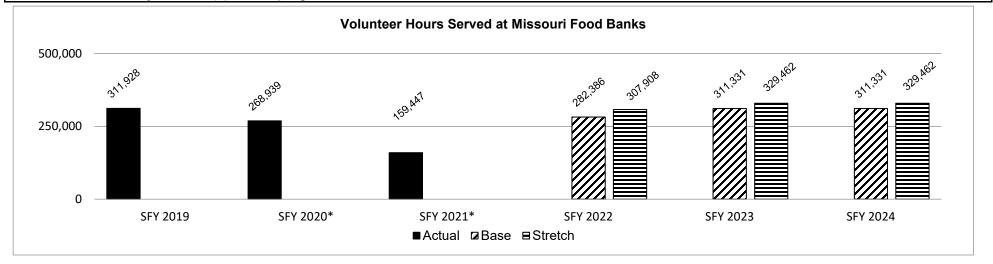
# 1a. What strategic priority does this program address?

Build and engage community resources to support families in need

#### 1b. What does this program do?

The Department of Social Services, Family Support Division partners with six food banks across Missouri to help low-income individuals by distributing needed food to local food pantries.

# 2a. Provide an activity measure(s) for the program.



# 2b. Provide a measure(s) of the program's quality.

Feeding Missouri is partnering with the University of Missouri's Interdisciplinary Center for Food Security to develop and implement a survey to measure consumer satisfaction with Missouri's Food Banks, pantries and congregate feeding sites. Annual data from this survey will be available in March 2022.

Missouri's Food Banks distribute food to over one million Missourians each year.

Department: Social Services HB Section(s): 11.155

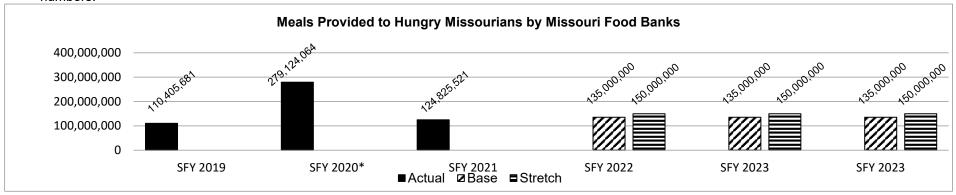
**Program Name: Food Banks** 

Program is found in the following core budget(s): Temporary Assistance

# Pounds of Food Distributed by Missouri Food Banks 200,000,000 200,000,000 SFY 2019 SFY 2020\* SFY 2021 ARACTUAL Base Stretch Pounds of Food Distributed by Missouri Food Banks SFY 2021 SFY 2022 SFY 2023 SFY 2024

\*In SFY 2020, an unprecedented amount of donations were received from the public which substantially increased the pounds of food distributed by Missouri Food Banks.

Note: The rising cost of food and the focus of Food Banks on providing healthier options and quality products will have significant impact on overall distribution numbers.



<sup>\*</sup>In SFY 2020, an unprecedented amount of donations were received from the public which substantially increased the meals provided to hungry Missourians by Missouri Food Banks.

Department: Social Services HB Section(s): 11.155

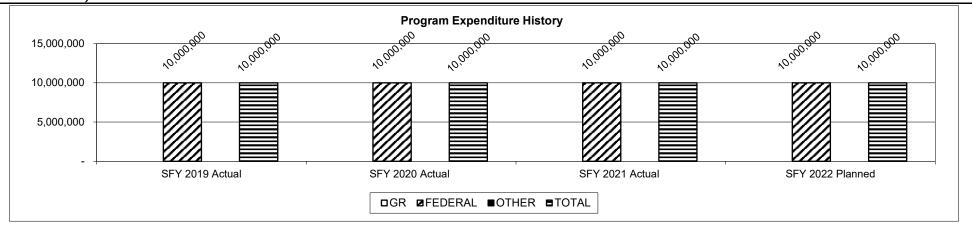
**Program Name: Food Banks** 

Program is found in the following core budget(s): Temporary Assistance

## 2d. Provide a measure(s) of the program's efficiency.

Missouri's Food Banks are able to provide at least four meals to eligible Missourians for every \$1.00 received.

# 3. Provide actual expenditures for the prior three fiscal years and planned expenditures for the current fiscal year. (Note: Amounts do not include fringe benefit costs.)



#### 4. What are the sources of the "Other " funds?

N/A

# 5. What is the authorization for this program, i.e., federal or state statute, etc.? (Include the federal program number, if applicable.)

State statute: Section 208.040, RSMo. Federal law: PL 104-193 and PRWORA of 1996

# 6. Are there federal matching requirements? If yes, please explain.

There is a state Maintenance of Effort (MOE) required to earn the TANF block grant. Expenditures from other programs also provide state MOE required to earn the TANF block grant.

# 7. Is this a federally mandated program? If yes, please explain.

No.

Department: Social Services

Budget Unit: 90105C

**Division: Family Support** 

Core: Temporary Assistance- ABC Today

**HB Section:** 11.155

1. CORE FINAN		FY 2023 Budg	et Request		FY 2023	3 Governor's R	ecommendati	on	
	GR	Federal	Other	Total		GR	Federal	Other	Total
PS	0	0	0	0	PS	0	0	0	
EE	0	0	0	0	EE	0	0	0	
PSD	0	500,000	0	500,000	PSD	0	500,000	0	500,00
TRF	0	0	0	0	TRF	0	0	0	
Total	0	500,000	0	500,000	Total	0	500,000	0	500,00
FTE	0.00	0.00	0.00	0.00	FTE	0.00	0.00	0.00	0.0
Est. Fringe	0	0	0	0	Est. Fringe	0	0	0	(
_	udgeted in House by Patrol, and Cor	Bill 5 except for co	ertain fringes budg	eted directly to	Note: Fringes budgeted direct	•	•		-

Other Funds: N/A

Other Funds: N/A

#### 2. CORE DESCRIPTION

The Department of Social Services, Family Support Division receives a Temporary Assistance for Needy Families (TANF) block grant from the US Department of Health and Human Services, Administration for Children and Families. TANF was created in the 1996 welfare reform law (P. L. 104-193). TANF provides Temporary Assistance (TA) cash benefits and also provides basic needs and a variety of youth, parenting, and other programs that meet one or more of the four purposes of TANF.

The four purposes of the TANF program are:

- To provide assistance to needy families to help keep children in the home
- To end dependence of needy parents by promoting job preparation, work, and marriage
- To prevent and reduce out-of-wedlock pregnancies
- To encourage the formation and maintenance of two-parent families

The Department of Social Services partners with Big Brothers, Big Sisters for a mentoring program to help children living in low income families improve Attendance, Behavior, and Course (ABC) performance in reading and math by identifying students in need, and creating a response plan to address the root causes, and bring coordinated supports to the child and family.

# 3. PROGRAM LISTING (list programs included in this core funding)

**ABC Today** 

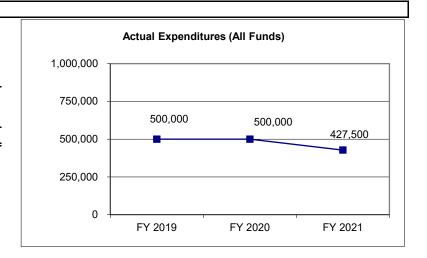
Department: Social Services Budget Unit: 90105C

Division: Family Support Core: Temporary Assistance- ABC Today

HB Section: 11.155

4. FINANCIAL HISTORY

4. FINANCIAL HISTORY				
	FY 2019	FY 2020	FY 2021	FY 2022
	Actual	Actual	Actual	Current Yr.
Appropriation (All Funds) Less Reverted (All Funds)	500,000	500,000	500,000	500,000
	0	0	0	0
Budget Authority (All Funds) Actual Expenditures (All Funds)	500,000	500,000	500,000	500,000
	500,000	500,000	427,500	N/A
Unexpended (All Funds)	0	0	72,500	N/A
Unexpended, by Fund: General Revenue	0	0	0	N/A
Federal	0	0	72,500	N/A
Other	0	0	0	N/A
			(1)	



Reverted includes the statutory three percent reserve (when applicable).

Restricted includes any Governor's Expenditure Restriction (when applicable).

#### **NOTES:**

(1) In FY 2021, \$72,500 in expenditures were coded in error to FSD Administration appropriations, HB 11.100.

<sup>\*</sup>Current year restricted amount is as of January 15, 2022.

Department: Social Services HB Section(s): 11.155

**Program Name: ABC Today** 

Program is found in the following core budget(s): Temporary Assistance

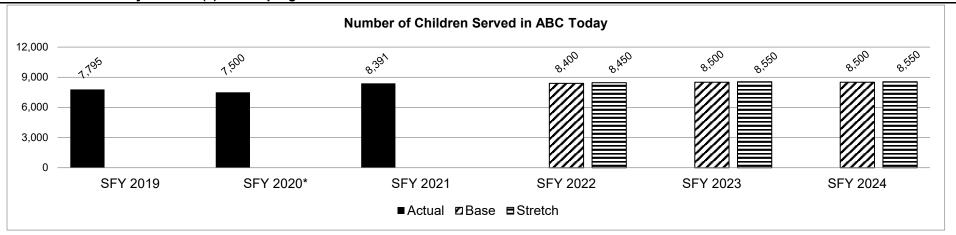
# 1a. What strategic priority does this program address?

Build and engage community resources to support families in need

#### 1b. What does this program do?

The Department of Social Services partners with Big Brothers, Big Sisters for a mentoring program to help children living in low income families improve Attendance, Behavior, and Course (ABC) performance in reading and math by identifying students in need, and creating a response plan to address the root causes, and bring coordinated supports to the child and family. This program recruits and retains community partners who work with up to 19 schools.

#### 2a. Provide an activity measure(s) for the program.



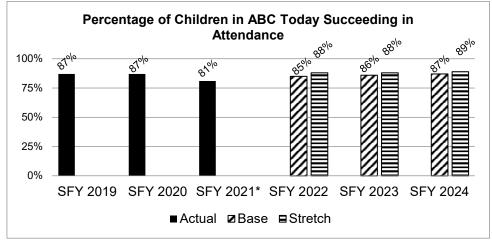
<sup>\*</sup>SFY 2020 reflects a disruption in normal processes due to COVID-19.

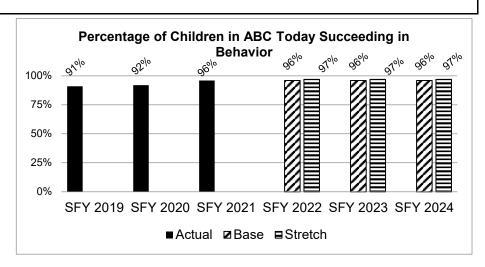
Department: Social Services HB Section(s): 11.155

**Program Name: ABC Today** 

Program is found in the following core budget(s): Temporary Assistance

# 2b. Provide a measure(s) of the program's quality.





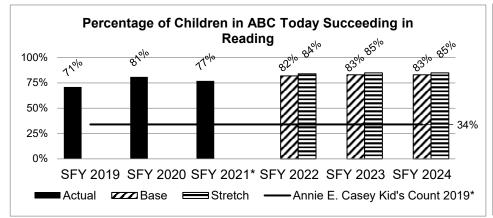
<sup>\*</sup>SFY 2021 reflects a disruption in normal processes due to COVID-19.

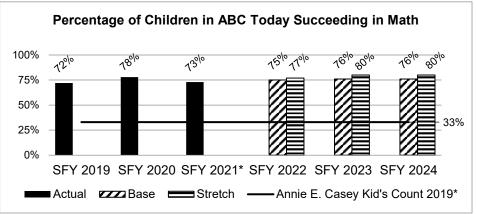
Department: Social Services HB Section(s): 11.155

**Program Name: ABC Today** 

Program is found in the following core budget(s): Temporary Assistance

## 2c. Provide a measure(s) of the program's impact.





ABC Today participants are students in grade level K-12. The Annie E. Casey Kids Count 2019 data provides a benchmark for U.S. students in 8th grade with proficiency in Math and U.S. students in the 4th grade with proficiency in Reading. The Annie E. Casey Kid's Count for 2019 was changed from 35% to 34% to reflect accurate data.

\*SFY 2021 reflects a disruption in normal processes due to COVID-19.

ABC Today participants are students in grade level K-12. The Annie E. Casey Kids Count 2019 data provides a benchmark for U.S. students in 8th grade with proficiency in Math and U.S. students in the 4th grade with proficiency in Reading.

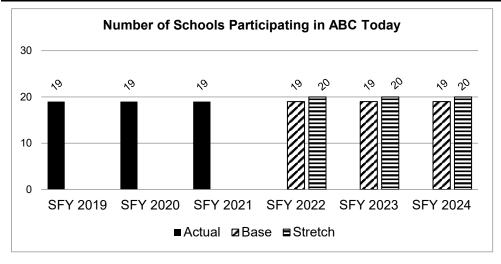
\*SFY 2021 reflects a disruption in normal processes due to COVID-19.

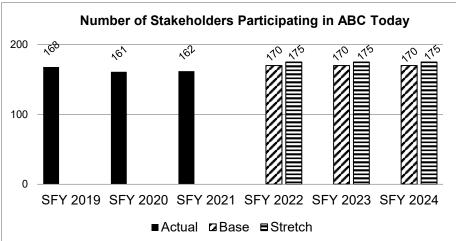
Department: Social Services HB Section(s): 11.155

**Program Name: ABC Today** 

Program is found in the following core budget(s): Temporary Assistance

# 2d. Provide a measure(s) of the program's efficiency.



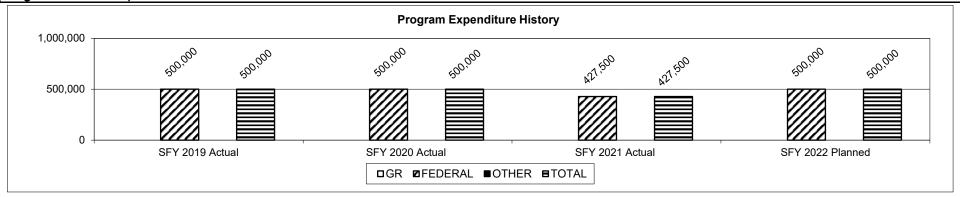


Department: Social Services HB Section(s): 11.155

**Program Name: ABC Today** 

Program is found in the following core budget(s): Temporary Assistance

# 3. Provide actual expenditures for the prior three fiscal years and planned expenditures for the current fiscal year. (Note: Amounts do not include fringe benefit costs.)



In SFY 2021, \$72,500 in expenditures were coded in error to FSD Administration appropriations, HB 11.100.

# 4. What are the sources of the "Other " funds?

N/A

# 5. What is the authorization for this program, i.e., federal or state statute, etc.? (Include the federal program number, if applicable.)

State statute: Section 208.040, RSMo. Federal law: PL 104-193 and PRWORA of 1996

# 6. Are there federal matching requirements? If yes, please explain.

Expenditures are claimed to Temporary Assistance for Needy Families (TANF) Block Grant (100% FF). There is also State Maintenance of Effort (MOE) required to earn the TANF block grant. Expenditures from other programs also provide state MOE required to earn the TANF block grant.

# 7. Is this a federally mandated program? If yes, please explain.

No.

Department: Social Services

Budget Unit: 90105C

**Division: Family Support** 

Core: Temporary Assistance- Before and After School Program

**HB Section:** 11.155

1. CORE FINAN	CIAL SUMMAR								
		FY 2023 Budg	et Request		_	FY 2023	Governor's R	<u>Recommendat</u>	ion
	GR	Federal	Other	Total		GR	Federal	Other	Total
PS	0	0	0	0	PS	0	0	0	0
EE	0	0	0	0	EE	0	0	0	0
PSD	0	1,000,000	0	1,000,000	PSD	0	1,000,000	0	1,000,000
TRF	0	0	0	0	TRF	0	0	0	0
Total	0	1,000,000	0	1,000,000	Total	0	1,000,000	0	1,000,000
FTE	0.00	0.00	0.00	0.00	FTE	0.00	0.00	0.00	0.00
Est. Fringe	0	0	0	0	Est. Fringe	0	0	0	0
Note: Fringes bu	idgeted in House	Bill 5 except for ce	ertain fringes budge	eted directly to	Note: Fringes	budgeted in Hous	se Bill 5 except	for certain frin	ges
MoDOT, Highway Patrol, and Conservation. budgeted directly to MoDOT, Highway Patrol, and Conserva				ion.					

Other Funds: N/A Other Funds: N/A

## 2. CORE DESCRIPTION

The Department of Social Services, Family Support Division receives a Temporary Assistance for Needy Families (TANF) block grant from the US Department of Health and Human Services, Administration for Children and Families. TANF was created in the 1996 welfare reform law (P. L. 104-193). TANF provides Temporary Assistance (TA) cash benefits and also provides basic needs and a variety of youth, parenting, and other programs that meet one or more of the four purposes of TANF.

The four purposes of the TANF program are:

- To provide assistance to needy families to help keep children in the home
- To end dependence of needy parents by promoting job preparation, work, and marriage
- To prevent and reduce out-of-wedlock pregnancies
- To encourage the formation and maintenance of two-parent families

The Department of Social Services has an agreement through the Local Investment Commission (LINC) with Missouri Alliance of Boys and Girls Clubs to provide activities in before and after school settings.

### 3. PROGRAM LISTING (list programs included in this core funding)

Before and After School Program

**Department: Social Services Budget Unit:** 90105C **Division: Family Support** 

Core: Temporary Assistance- Before and After School Program **HB Section:** 11.155

4. FINANCIAL HISTORY				
	FY 2019	FY 2020	FY 2021	FY 2021
	Actual	Actual	Actual	Current Yr.
Appropriation (All Funds)	1,000,000	1,000,000	1,000,000	1,000,000
Less Reverted (All Funds)	0	0	0	0
Budget Authority (All Funds)	1,000,000	1,000,000	1,000,000	1,000,000
Actual Expenditures (All Funds)	1,000,000	1,000,000	1,000,000	N/A
Unexpended (All Funds)	0	0	0	N/A
Unexpended, by Fund:				
General Revenue	0	0	0	N/A
Federal	0	0	0	N/A
Other	0	0	0	N/A
	(1)			

	Actual Expend	itures (All Funds)	
3,000,000 -			
2,500,000 -			
2,000,000 -			
1,500,000 -			
1,000,000 -			
500,000 -	1,000,000	1,000,000	1,000,000
0 -			
	FY 2019	FY 2020	FY 2021

Reverted includes the statutory three percent reserve (when applicable). Restricted includes any Governor's Expenditure Restriction (when applicable).

## **NOTES:**

(1) FY 2019- There was a core increase of \$1,000,000 FF.

<sup>\*</sup>Current year restricted amount is as of January 15, 2022.

Department: Social Services HB Section(s): 11.155

Program Name: Before and After School Program

Program is found in the following core budget(s): Temporary Assistance

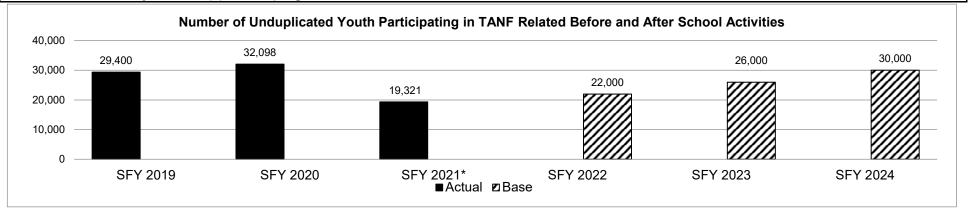
## 1a. What strategic priority does this program address?

Build and engage community resources to support families in need

## 1b. What does this program do?

The Department of Social Services has an agreement through the Local Investment Commission (LINC) with Missouri Alliance of Boys and Girls Clubs to provide activities in before and after school settings, to help Temporary Assistance for Needy Families (TANF) eligible children by promoting the health, social, educational, vocational, and character development of youth with the aim of assuring these youth are prepared to be capable, work ready, and successful citizens as they move into adulthood.

## 2a. Provide an activity measure(s) for the program.



SFY 2019 and 2020 actual was updated to reflect accurate data.

A more gradual increase is anticipated to reach pre-COVID numbers in SFY 2022, 2023, and 2024.

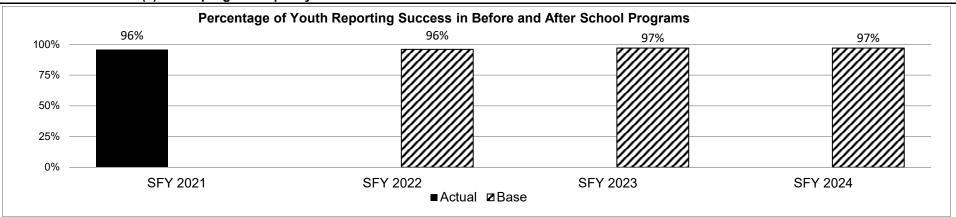
<sup>\*</sup>In SFY 2021, the decrease can be attributed to the COVID-19 pandemic.

Department: Social Services HB Section(s): 11.155

Program Name: Before and After School Program

Program is found in the following core budget(s): Temporary Assistance

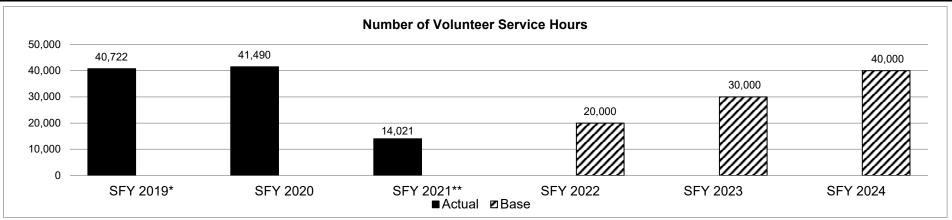
## 2b. Provide a measure(s) of the program's quality.



Youth reporting an understanding of how to manage their behavior, identify their strengths, feel good about themselves, and gain more knowledge about the dangers of drug use.

This is a new measure in SFY 2021; therefore, there is no data available prior to SFY 2021.

## 2c. Provide a measure(s) of the program's impact.



<sup>\*</sup>SFY 2019 was updated to reflect more accurate data.

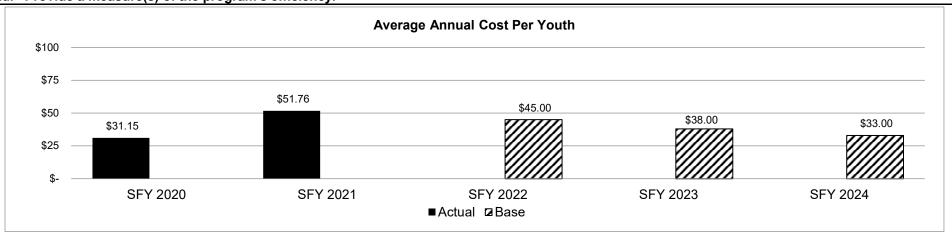
<sup>\*\*</sup>In SFY 2021, the opportunity for Volunteer participation in Club programming was limited due to COVID-19 safety guidelines. Due to the pandemic, a more gradual increase is anticipated to reach pre-COVID numbers in SFY 2022, 2023, and 2024.

Department: Social Services HB Section(s): 11.155

**Program Name: Before and After School Program** 

Program is found in the following core budget(s): Temporary Assistance

# 2d. Provide a measure(s) of the program's efficiency.



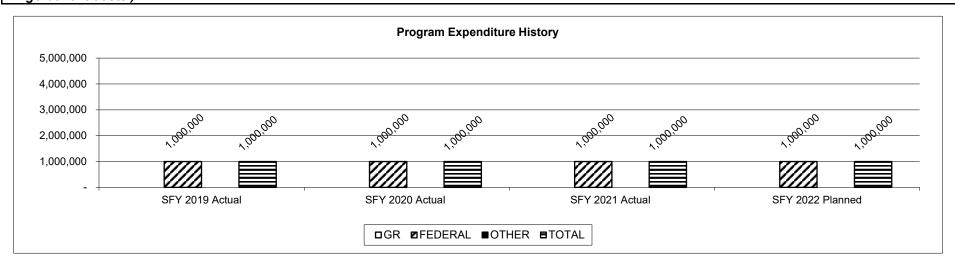
This is a new measure in SFY 2020; therefore, there is no data available prior to SFY 2020.

Department: Social Services HB Section(s): 11.155

Program Name: Before and After School Program

Program is found in the following core budget(s): Temporary Assistance

3. Provide actual expenditures for the prior three fiscal years and planned expenditures for the current fiscal year. (Note: Amounts do not include fringe benefit costs.)



## 4. What are the sources of the "Other" funds?

N/A

# 5. What is the authorization for this program, i.e., federal or state statute, etc.? (Include the federal program number, if applicable.)

State statute: Section 208.040, RSMo. Federal law: PL 104-193 and PRWORA of 1996

# 6. Are there federal matching requirements? If yes, please explain.

Expenditures are claimed to Temporary Assistance for Needy Families (TANF) Block Grant (100% FF). There is also State Maintenance of Effort (MOE) required to earn the TANF block grant. Expenditures from other programs also provide state MOE required to earn the TANF block grant.

# 7. Is this a federally mandated program? If yes, please explain.

No.

Department: Social Services Budget Unit: 90105C

**Division: Family Support** 

Core: Temporary Assistance- Out of School Support HB Section: 11.155

		FY 2023 Budg	et Request			FY 2023	3 Governor's F	Recommendat	tion
	GR	Federal	Other	Total		GR	Federal	Other	Total
PS	0	0	0	0	PS	0	0	0	0
EE	0	0	0	0	EE	0	0	0	0
PSD	0	2,000,000	0	2,000,000	PSD	0	2,000,000	0	2,000,000
TRF	0	0	0	0	TRF	0	0	0	0
Total	0	2,000,000	0	2,000,000	Total	0	2,000,000	0	2,000,000
FTE	0.00	0.00	0.00	0.00	FTE	0.00	0.00	0.00	0.00
Est. Fringe	0	0	0	0	Est. Fringe	0	0	0	0
Note: Fringes bu	udgeted in House	Bill 5 except for co	ertain fringes budg	eted directly to	Note: Fringes b	udgeted in Hous	se Bill 5 except	for certain frin	ges
MoDOT, Highway Patrol, and Conservation. budgeted directly to MoDOT, Highway Patrol, and Conservation.				and Conservati	on.				

Other Funds: N/A Other Funds: N/A

#### 2. CORE DESCRIPTION

The Department of Social Services, Family Support Division receives a Temporary Assistance for Needy Families (TANF) block grant from the US Department of Health and Human Services, Administration for Children and Families. TANF was created in the 1996 welfare reform law (P. L. 104-193). TANF provides Temporary Assistance (TA) cash benefits and also provides basic needs and a variety of youth, parenting, and other programs that meet one or more of the four purposes of TANF.

The four purposes of the TANF program are:

- To provide assistance to needy families to help keep children in the home
- To end dependence of needy parents by promoting job preparation, work, and marriage
- To prevent and reduce out-of-wedlock pregnancies
- To encourage the formation and maintenance of two-parent families

The Department of Social Services has an agreement with the Local Investment Commission (LINC) in Kansas City to provide Out of School Support such as assistance with homework, general mentoring to school-age children, constructive leisure time activities, and guidance under trained leadership.

## 3. PROGRAM LISTING (list programs included in this core funding)

Out of School Support

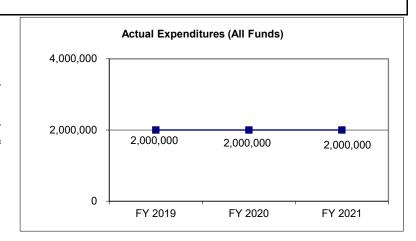
Department: Social Services Budget Unit: 90105C

Division: Family Support

Core: Temporary Assistance- Out of School Support

HB Section: 11.155

4. FINANCIAL HISTORY				
	FY 2019 Actual	FY 2020 Actual	FY 2021 Actual	FY 2022 Current Yr.
Appropriation (All Funds)	2,000,000	2,000,000	2,000,000	2,000,000
Less Reverted (All Funds)	0	0	0	0
Budget Authority (All Funds)	2,000,000	2,000,000	2,000,000	2,000,000
Actual Expenditures (All Funds)	2,000,000	2,000,000	2,000,000	N/A
Unexpended (All Funds)	0	0	0	N/A
Unexpended, by Fund:				
General Revenue	0	0	0	N/A
Federal	0	0	0	N/A
Other	0	0	0	N/A
	(1)			



Reverted includes the statutory three percent reserve (when applicable).

Restricted includes any Governor's Expenditure Restriction (when applicable).

## **NOTES:**

(1) FY 2019- There was a core increase of \$1,000,000 FF

<sup>\*</sup>Current year restricted amount is as of January 15, 2022.

Department: Social Services HB Section(s): 11.155

**Program Name: Out of School Support** 

Program is found in the following core budget(s): Temporary Assistance

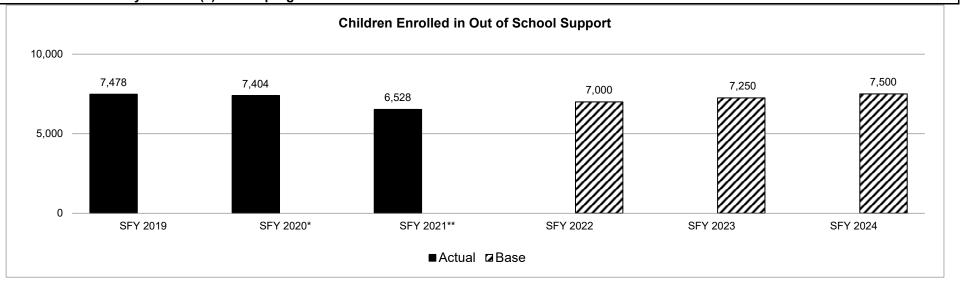
## 1a. What strategic priority does this program address?

Build and engage community resources to support families in need

## 1b. What does this program do?

The Department of Social Services has an agreement with the Local Investment Commission (LINC) in Kansas City to help Temporary Assistance for Needy Families (TANF) eligible children with activities in after school settings to promote the health, social, educational, vocational, and character development of youth. These programs provide Out of School Support such as assistance with homework, general mentoring to school-age children, constructive leisure time activities, and guidance under trained leadership.

## 2a. Provide an activity measure(s) for the program.



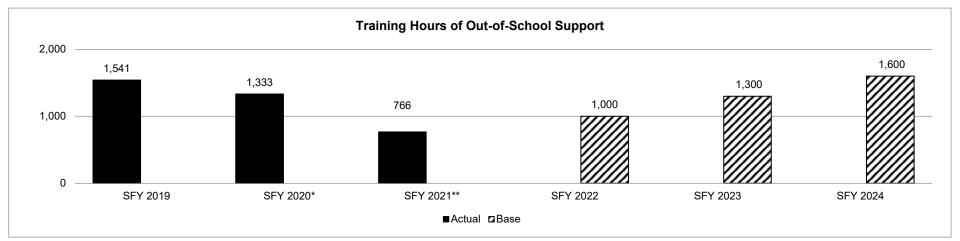
<sup>\*</sup>SFY 2020 reflects children enrolled through the last day of programming in March due to COVID-19.

<sup>\*\*</sup>SFY 2021 data reflects a decrease that occurred as a result of the COVID-19 pandemic.

Department: Social Services HB Section(s): 11.155

Program Name: Out of School Support

Program is found in the following core budget(s): Temporary Assistance



<sup>\*</sup>SFY 2020 reflects data that includes no training during the fourth quarter due to COVID-19.

# 

This is a new measure in SFY 2021; therefore, there is no data available prior to SFY 2021.

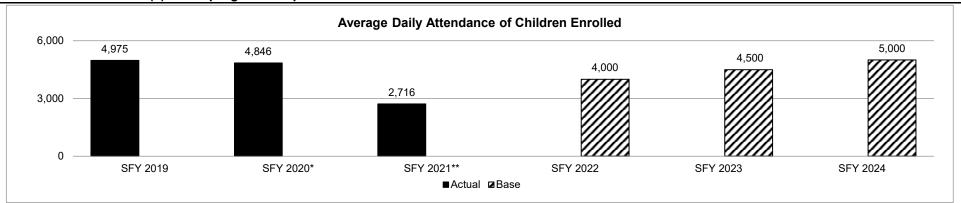
<sup>\*\*</sup>SFY 2021 data reflects a decrease that occurred as a result of the COVID-19 pandemic.

Department: Social Services HB Section(s): 11.155

Program Name: Out of School Support

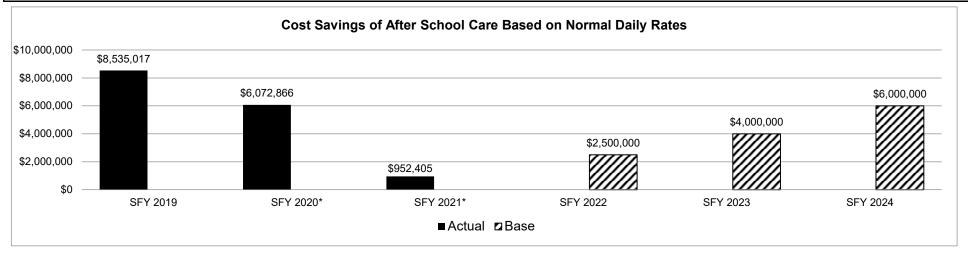
Program is found in the following core budget(s): Temporary Assistance

# 2c. Provide a measure(s) of the program's impact.



<sup>\*</sup>SFY 2020 reflects attendance through the last day of programming in March due to COVID-19.

# 2d. Provide a measure(s) of the program's efficiency.



<sup>\*</sup>FY 2020 and FY 2021 data reflects a decrease that occurred as a result of the COVID-19 pandemic.

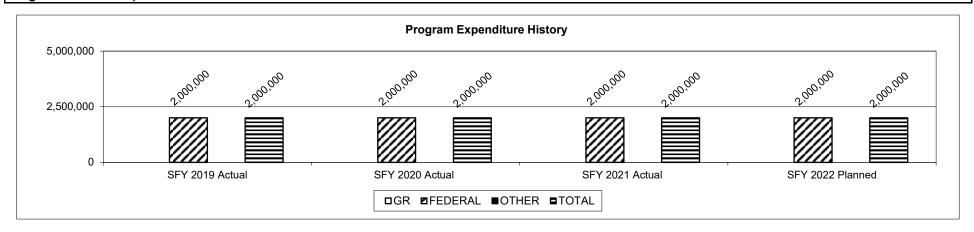
<sup>\*\*</sup>SFY 2021 data reflects a decrease that occurred as a result of the COVID-19 pandemic.

Department: Social Services HB Section(s): 11.155

Program Name: Out of School Support

Program is found in the following core budget(s): Temporary Assistance

# 3. Provide actual expenditures for the prior three fiscal years and planned expenditures for the current fiscal year. (Note: Amounts do not include fringe benefit costs.)



# 4. What are the sources of the "Other " funds?

N/A

# 5. What is the authorization for this program, i.e., federal or state statute, etc.? (Include the federal program number, if applicable.)

State statute: Section 208.040, RSMo. Federal law: PL 104-193 and PRWORA of 1996

# 6. Are there federal matching requirements? If yes, please explain.

There is a state Maintenance of Effort (MOE) required to earn the TANF block grant. Expenditures from other programs also provide state MOE required to earn the TANF block grant.

# 7. Is this a federally mandated program? If yes, please explain.

No.

PS

ΕE

**PSD** 

**TRF** 

Total

FTE

**Department: Social Services** 

**CORE FINANCIAL SUMMARY** 

**Budget Unit:** 90105C

**Division: Family Support** 

**HB Section:** 11.155

GR

0

0

0

0.00

**Core: Temporary Assistance- Mattie Rhodes** 

	F i 2023 Budget Request						
	GR	Federal	Other	Total			
PS	0	0	0	0			
EE	0	0	0	0			
PSD	0	0	0	0			
TRF	0	0	0	0			
Total	0	0	0	0			
FTE	0.00	0.00	0.00	0.00			
Est. Fringe	0	0	0	0			
Note: Fringes budgeted in House Bill 5 except for certain fringes budgeted directly to							
1.4 5 6 7 1 11 1							

EV 2023 Buildant Poqueet

Note:	Fringes budgeted in I	House Bill 5 except fo	r certain fringes bi	udgeted directly to
MoDC	DT, Highway Patrol, ar	d Conservation.		

Est. F	ringe	0	0	0	0
Note:	Fringe	s budgeted in Ho	use Bill 5 exce	ot for certain fr	inges

**Federal** 

FY 2023 Governor's Recommendation

0

0

0

0

0.00

Other

0

0

0

0

0.00

**Total** 

0

0

0

0 0

0.00

budgeted directly to MoDOT, Highway Patrol, and Conservation.

Other Funds: N/A Other Funds: N/A

#### 2. CORE DESCRIPTION

The Department of Social Services, Family Support Division receives a Temporary Assistance for Needy Families (TANF) block grant from the US Department of Health and Human Services, Administration for Children and Families, TANF was created in the 1996 welfare reform law (P. L. 104-193). TANF provides Temporary Assistance (TA) cash benefits and also provides basic needs and a variety of youth, parenting, and other programs that meet one or more of the four purposes of TANF.

The four purposes of the TANF program are:

- To provide assistance to needy families to help keep children in the home
- To end dependence of needy parents by promoting job preparation, work, and marriage
- To prevent and reduce out-of-wedlock pregnancies
- To encourage the formation and maintenance of two-parent families

The Department of Social Services provides TANF funding for a new project with The Mattie Rhodes Center to provide a holistic approach to individual and family well-being through social services, behavioral health counseling and the arts.

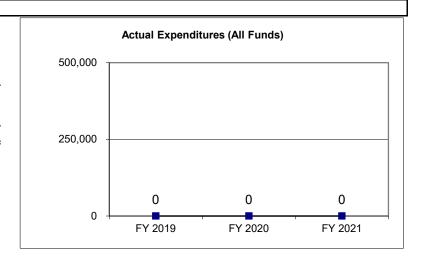
## 3. PROGRAM LISTING (list programs included in this core funding)

Mattie Rhodes

**Department: Social Services Budget Unit:** 90105C

**Division: Family Support** Core: Temporary Assistance- Mattie Rhodes **HB Section:** 11.155

4. FINANCIAL HISTORY				
	FY 2019	FY 2020	FY 2021	FY 2022
	Actual	Actual	Current Yr.	Current Yr.
Appropriation (All Funds)	0	0	0	200,000
Less Reverted (All Funds)	0	0	0	0
Budget Authority (All Funds)	0	0	0	200,000
Actual Expenditures (All Funds)	0	0	0	N/A
Unexpended (All Funds)	0	0	0	N/A
Unexpended, by Fund:				
General Revenue	0	0	0	N/A
Federal	0	0	0	N/A
Other	0	0	0	N/A
				(1)



Reverted includes the statutory three percent reserve (when applicable). Restricted includes any Governor's Expenditure Restriction (when applicable).

## **NOTES:**

(1) FY 2022- There was a one-time core increase of \$200,000.

<sup>\*</sup>Current year restricted amount is as of January 15, 2022.

Department: Social Services HB Section(s): 11.155

Program Name: Mattie Rhodes

Program is found in the following core budget(s): Temporary Assistance

## 1a. What strategic priority does this program address?

Build and engage community resources to support families in need.

## 1b. What does this program do?

The Department of Social Services provides TANF funding for a new project with The Mattie Rhodes Center. This is a community development program dedicated to individual and family well-being through social services, behavioral health counseling and the arts, in order to build a stronger city by working toward creating a community for individuals and families to be healthy, safe and able to thrive through embracing inclusion, cultivating growth and inspiring hope.

## 2a. Provide an activity measure(s) for the program.

- 1. The number of participants recruited into the program.
- 2. The number of active participants.

Data to be reported in the FY 2024 Budget Request

## 2b. Provide a measure(s) of the program's quality.

Quality control within the programs is measured by a customer satisfaction survey, designed by the state agency and the programs administrator. The survey will be conducted on a quarterly basis. The questions are designed to determine:

- · Overall satisfaction with the services provided
- The degree to which the participant has received the services requested/needed
- Whether the services provided helped to overcome identified obstacles

Data to be reported in the FY 2024 Budget Request

# 2c. Provide a measure(s) of the program's impact.

The number of community families using the resources.

Data to be reported in the FY 2024 Budget Request

# 2d. Provide a measure(s) of the program's efficiency.

The number of participants successfully completed the program.

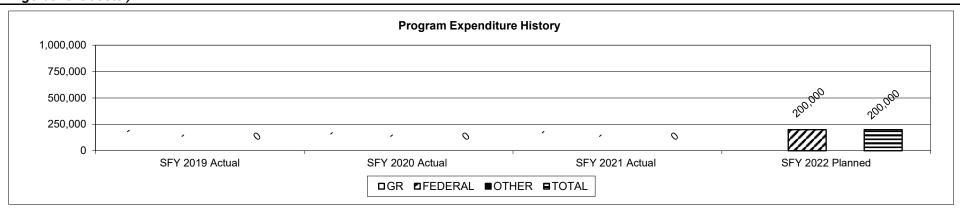
Data to be reported in the FY 2024 Budget Request

Department: Social Services HB Section(s): 11.155

Program Name: Mattie Rhodes

Program is found in the following core budget(s): Temporary Assistance

3. Provide actual expenditures for the prior three fiscal years and planned expenditures for the current fiscal year. (Note: Amounts do not include fringe benefit costs.)



## 4. What are the sources of the "Other" funds?

N/A

# 5. What is the authorization for this program, i.e., federal or state statute, etc.? (Include the federal program number, if applicable.)

State statute: Section 208.040, RSMo. Federal law: PL 104-193 and PRWORA of 1996

# 6. Are there federal matching requirements? If yes, please explain.

There is a state Maintenance of Effort (MOE) required to earn the TANF block grant. Expenditures from other programs also provide state MOE required to earn the TANF block grant.

## 7. Is this a federally mandated program? If yes, please explain.

No.

**Department: Social Services** 

**CORE FINANCIAL SUMMARY** 

**Budget Unit:** 90116C

**Division: Family Support** 

Core: Temporary Assistance- Midtown Youth

**HB Section:** 11.150

GR

0

0

0

0.00

_	FY 2023 Budget Request										
	GR	Federal	Other	Total							
PS	0	0	0	0							
EE	0	0	0	0							
PSD	0	0	0	0							
TRF	0	0	0	0							
Total	0	0	0	0							
FTE	0.00	0.00	0.00	0.00							
Est. Fringe	0	0	0	0							
Note: Fringes	s budgeted in Hou	se Bill 5 except for	certain fringes bu	udaeted directly to							

Est. Fringe Note: Fringes budgeted in House Bill 5 except for certain fringes

budgeted directly to MoDOT, Highway Patrol, and Conservation.

**Federal** 

FY 2023 Governor's Recommendation

0

0

0

0.00

Other

0

0

0

0

0.00

**Total** 

0

0

0

0 0

0.00

MoDOT, Highway Patrol, and Conservation.

Other Funds: N/A

PS

ΕE

**PSD** 

**TRF** 

Total

FTE

## 2. CORE DESCRIPTION

Other Funds: N/A

The Department of Social Services, Family Support Division receives a Temporary Assistance for Needy Families (TANF) block grant from the US Department of Health and Human Services, Administration for Children and Families, TANF was created in the 1996 welfare reform law (P. L. 104-193). TANF provides Temporary Assistance (TA) cash benefits and also provides basic needs and a variety of youth, parenting, and other programs that meet one or more of the four purposes of TANF.

The four purposes of the TANF program are:

- To provide assistance to needy families to help keep children in the home
- To end dependence of needy parents by promoting job preparation, work, and marriage
- To prevent and reduce out-of-wedlock pregnancies
- To encourage the formation and maintenance of two-parent families

The Department of Social Services provides funding to Midtown Youth Facility, through Area Resources for Community and Human Services (ARCHS), to help TANF eligible families by connecting the parents of youth with needed services.

# 3. PROGRAM LISTING (list programs included in this core funding)

Midtown Youth

Department: Social Services Bu 90116C 90105C

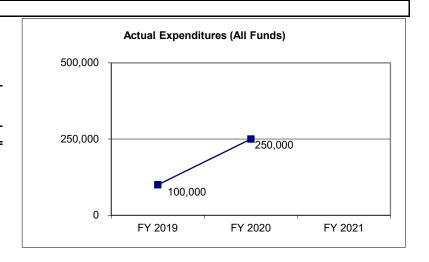
Division: Family Support

Core: Temporary Assistance- Midtown Youth

HB 11.150

11.155

4. FINANCIAL HISTORY				
	FY 2019 Actual	FY 2020 Actual	FY 2021 Actual	FY 2022 Current Yr.
Appropriation (All Funds) Less Reverted (All Funds)	100,000 0	250,000 0	0	300,000
Budget Authority (All Funds)	100,000	250,000	0	300,000
Actual Expenditures (All Funds) _ Unexpended (All Funds)	100,000	250,000 0	0	N/A N/A
Unexpended, by Fund: General Revenue Federal Other	0 0 0	0 0 0	0 0 0	N/A N/A N/A
	(1)	(2)	(3)	(4)



Reverted includes the statutory three percent reserve (when applicable).

Restricted includes any Governor's Expenditure Restriction (when applicable).

#### **NOTES:**

- (1) FY 2019- There was a one-time core increase of \$100,000 FF.
- (2) FY 2020- There was a core increase of \$250,000 FF.
- (3) FY 2021- There was a reduction for one-time funding of \$250,000 FF.
- (4) FY 2022- There was a one-time core increase for one-time funding of \$300,000 FF.

<sup>\*</sup>Current year restricted amount is as of January 15, 2022.

Department: Social Services 90116C HB Section(s): 11.155

**Program Name: Midtown Youth** 

Program is found in the following core budget(s): Temporary Assistance

## 1a. What strategic priority does this program address?

Build and engage community resources to support families in need

## 1b. What does this program do?

The Department of Social Services provides funding to Midtown Youth Facility, through Area Resources for Community and Human Services (ARCHS), to help TANF eligible families by connecting the parents of youth with needed services. These services help reduce family stressors that contribute to child abuse and neglect by focusing on activities that promote the five strengthening Families Protective Factors developed by the Center for Study of Social Policy. Factors include parental resilience, social connections, knowledge of parenting and child development, concrete support in times of need, and the social and emotional competence of children.

## 2a. Provide an activity measure(s) for the program.

The number of parents and number of children served through Midtown Youth.

Data will be reported in the FY 2024 Budget Request.

## 2b. Provide a measure(s) of the program's quality.

The percentage of youth who will Agree/Strongly Agree they are having a good experience due to the program.

Data will be reported in the FY 2024 Budget Request.

# 2c. Provide a measure(s) of the program's impact.

The number of parents who report gained knowledge as a result of attendance.

Data will be reported in the FY 2024 Budget Request.

# 2d. Provide a measure(s) of the program's efficiency.

The number of parents who reported improved interactions with child as a result of attendance.

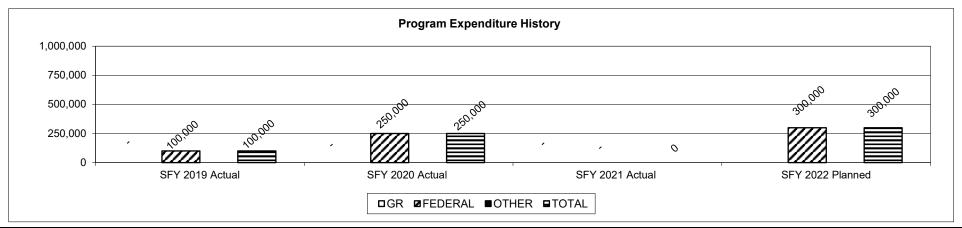
Data will be reported in the FY 2024 Budget Request.

Department: Social Services 90116C HB Section(s): 11.155

**Program Name: Midtown Youth** 

Program is found in the following core budget(s): Temporary Assistance

3. Provide actual expenditures for the prior three fiscal years and planned expenditures for the current fiscal year. (Note: Amounts do not include fringe benefit costs.)



#### 4. What are the sources of the "Other " funds?

N/A

# 5. What is the authorization for this program, i.e., federal or state statute, etc.? (Include the federal program number, if applicable.)

State statute: Section 208.040, RSMo. Federal law: PL 104-193 and PRWORA of 1996

# 6. Are there federal matching requirements? If yes, please explain.

Expenditures are claimed to Temporary Assistance for Needy Families (TANF) Block Grant (100% FF). There is also State Maintenance of Effort (MOE) required to earn the TANF block grant. Expenditures from other programs also provide state MOE required to earn the TANF block grant.

# 7. Is this a federally mandated program? If yes, please explain.

No.

**Department: Social Services** 

1 CORF FINANCIAL SUMMARY

**Budget Unit:** 90105C

**Division: Family Support** 

Core: Temporary Assistance-Cochran Youth

**HB Section:** 11.155

GR

0

0

0

0.00

I. OOKLIII	ANCIAL SUMMA		dget Request		
	GR	Federal	Other	Total	
PS	0	0	0	0	PS
EE	0	0	0	0	EE
PSD	0	200,000	0	200,000	PSD
TRF	0	0	0	0	TRF
Total	0	200,000	0	200,000	Total
FTE	0.00	0.00	0.00	0.00	FTE
Est. Fringe	0	0	0	0	Est.
Note: Fringe:	s budgeted in Hou	se Bill 5 except for	certain fringes bu	idgeted directly to	Note:

inges budgeted in House Bill 5 except for certain fringes

**Federal** 

200.000

200,000

FY 2023 Governor's Recommendation

0

0

0.00

Other

0

0

0

0.00

**Total** 

200.000

200.000

0.00

0

MoDOT, Highway Patrol, and Conservation.

budgeted directly to MoDOT, Highway Patrol, and Conservation.

Other Funds: N/A

Other Funds: N/A

#### 2. CORE DESCRIPTION

The Department of Social Services, Family Support Division receives a Temporary Assistance for Needy Families (TANF) block grant from the US Department of Health and Human Services, Administration for Children and Families, TANF was created in the 1996 welfare reform law (P. L. 104-193). TANF provides Temporary Assistance (TA) cash benefits and also provides basic needs and a variety of youth, parenting, and other programs that meet one or more of the four purposes of TANF.

The four purposes of the TANF program are:

- To provide assistance to needy families to help keep children in the home
- To end dependence of needy parents by promoting job preparation, work, and marriage
- To prevent and reduce out-of-wedlock pregnancies
- To encourage the formation and maintenance of two-parent families

DSS provides funding to the Cochran Youth and Family Center to help youth, families, and older adults in the St. Louis area by providing innovative social, educational and recreational resources.

## 3. PROGRAM LISTING (list programs included in this core funding)

Cochran Youth

**Budget Unit: Department: Social Services** 90105C

**Division: Family Support** 

**Core: Temporary Assistance- Cochran Youth HB Section:** 11.155

4. FINANCIAL HISTORY				
	FY 2019 Actual	FY 2020 Actual	FY 2021 Actual	FY 2022 Current Yr.
Appropriation (All Funds)	0	250,000	0	200,000
Less Reverted (All Funds)	0	0	0	0
Budget Authority (All Funds)	0	250,000	0	200,000
Actual Expenditures (All Funds)	0	0	0	N/A
Unexpended (All Funds)	0	250,000	0	N/A
Unexpended, by Fund:				
General Revenue	0	0	0	N/A
Federal	0	250,000	0	N/A
Other	0	0	0	N/A
		(1)	(2)	(3)

Actual Expendit	tures (All Funds)	
		FY 2021
	Actual Expendit	Actual Expenditures (All Funds)  FY 2019  FY 2020

Reverted includes the statutory three percent reserve (when applicable). Restricted includes any Governor's Expenditure Restriction (when applicable).

## **NOTES:**

- (1) FY 2020- There was a core increase of \$250,000 FF.
- (2) FY 2021- There was a core reduction of \$250,000 FF.
- (3) FY 2022- There was a core increase of \$200,000 FF.

<sup>\*</sup>Current year restricted amount is as of January 15, 2022.

Department: Social Services HB Section(s): 11.155

**Program Name: Cochran Youth** 

Program is found in the following core budget(s): Temporary Assistance

## 1a. What strategic priority does this program address?

Build and engage community resources to support families in need

# 1b. What does this program do?

DSS provides funding to the Cochran Youth and Family Center to help youth, families, and older adults in the St. Louis area by providing innovative social, educational and recreational resources.

## 2a. Provide an activity measure(s) for the program.

Measure will be developed upon implementation.

# 2b. Provide a measure(s) of the program's quality.

Measure will be developed upon implementation.

## 2c. Provide a measure(s) of the program's impact.

Measure will be developed upon implementation.

# 2d. Provide a measure(s) of the program's efficiency.

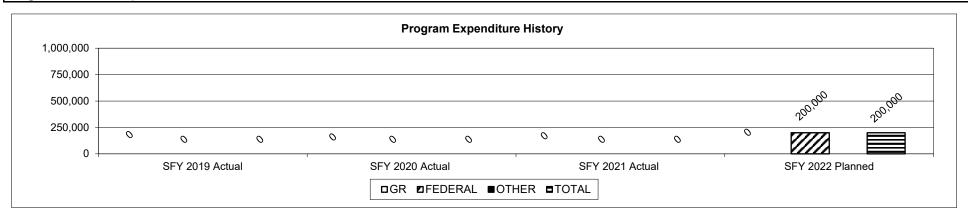
Measure will be developed upon implementation.

Department: Social Services HB Section(s): 11.155

**Program Name: Cochran Youth** 

Program is found in the following core budget(s): Temporary Assistance

# 3. Provide actual expenditures for the prior three fiscal years and planned expenditures for the current fiscal year. (Note: Amounts do not include fringe benefit costs.)



## 4. What are the sources of the "Other " funds?

N/A

# 5. What is the authorization for this program, i.e., federal or state statute, etc.? (Include the federal program number, if applicable.)

State statute: Section 208.040, RSMo. Federal law: PL 104-193 and PRWORA of 1996

# 6. Are there federal matching requirements? If yes, please explain.

Expenditures are claimed to Temporary Assistance for Needy Families (TANF) Block Grant (100% FF). There is also State Maintenance of Effort (MOE) required to earn the TANF block grant. Expenditures from other programs also provide state MOE required to earn the TANF block grant.

# 7. Is this a federally mandated program? If yes, please explain.

No.

Department: Social Services

Budget Unit: 90112C

**Division: Family Support** 

Core: Temporary Assistance-Integrated Student Support Services (ISSS)

**HB Section:** 11.155

1. CORE FINAN	ICIAL SUIVINAR	FY 2023 Budg	et Request			FY 2023	3 Governor's F	Recommendat	ion
	GR	Federal	Other	Total		GR	Federal	Other	Total
PS	0	0	0	0	PS	0	0	0	0
EE	0	0	0	0	EE	0	0	0	0
PSD	0	600,000	0	600,000	PSD	0	600,000	0	600,000
TRF	0	0	0	0	TRF	0	0	0	0
Total	0	600,000	0	600,000	Total	0	600,000	0	600,000
FTE	0.00	0.00	0.00	0.00	FTE	0.00	0.00	0.00	0.00
Est. Fringe	0	0	0	0	Est. Fringe	0	0	0	0
Note: Fringes bu	Note: Fringes budgeted in House Bill 5 except for certain fringes budgeted directly to					budgeted in Hou	se Bill 5 except	t for certain frin	ges
MoDOT, Highway Patrol, and Conservation.					budgeted direct	tly to MoDOT, H	ighway Patrol, a	and Conservati	on.

Other Funds: N/A Other Funds: N/A

## 2. CORE DESCRIPTION

The Department of Social Services, Family Support Division receives a Temporary Assistance for Needy Families (TANF) block grant from the US Department of Health and Human Services, Administration for Children and Families. TANF was created in the 1996 welfare reform law (P. L. 104-193). TANF provides Temporary Assistance (TA) cash benefits and also provides basic needs and a variety of youth, parenting, and other programs that meet one or more of the four purposes of TANF.

The four purposes of the TANF program are:

- To provide assistance to needy families to help keep children in the home
- To end dependence of needy parents by promoting job preparation, work, and marriage
- To prevent and reduce out-of-wedlock pregnancies
- To encourage the formation and maintenance of two-parent families

The Department of Social Services, Family Support Division administers the Integrated Student Support Services (ISSS) Program to connect community resources to students and families with needs that may include anything from basic nutrition and material needs to social services support. The focus is removing barriers to student attendance and academic attainment.

## 3. PROGRAM LISTING (list programs included in this core funding)

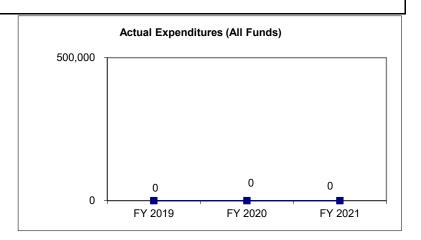
Integrated Student Support Services (ISSS) Program

**Department: Social Services Budget Unit:** 90112C

**Division: Family Support** 

Core: Temporary Assistance-Integrated Student Support Services (ISSS) 11.155 **HB Section:** 

4. FINANCIAL HISTORY				
	FY 2019	FY 2020	FY 2021	FY 2022
	Actual	Actual	Actual	Current Yr.
Appropriation (All Funds)	0	0	0	600,000
Less Reverted (All Funds)	0	0	0	0
Budget Authority (All Funds)	0	0	0	600,000
Actual Expenditures (All Funds)	0	0	0	N/A
Unexpended (All Funds)	0	0	0	N/A
Unexpended, by Fund:				
General Revenue	0	0	0	N/A
Federal	0	0	0	N/A
Other	0	0	0	N/A



Reverted includes the statutory three percent reserve (when applicable). Restricted includes any Governor's Expenditure Restriction (when applicable).

## NOTES:

(1) FY 2022- There was a core increase of \$600,000 FF.

<sup>\*</sup>Current year restricted amount is as of January 15, 2022.

# **CORE RECONCILIATION DETAIL**

# DEPARTMENT OF SOCIAL SERVICES ISSS

# 5. CORE RECONCILIATION DETAIL

	Budget Class	FTE	GR		Federal	Other		Total	E>
TAFP AFTER VETOES									
	PD	0.00		0	600,000		0	600,000	)
	Total	0.00		0	600,000		0	600,000	)
DEPARTMENT CORE REQUEST									
	PD	0.00		0	600,000		0	600,000	)
	Total	0.00		0	600,000		0	600,000	- ) =
GOVERNOR'S RECOMMENDED	CORE								
	PD	0.00		0	600,000		0	600,000	)
	Total	0.00		0	600,000		0	600,000	<u> </u>

# **DECISION ITEM SUMMARY**

Budget Unit									
Decision Item	FY 2021	FY 2021		FY 2022	FY 2022	FY 2023	FY 2023	GOV AS	GOV AS
Budget Object Summary	ACTUAL	ACTUAL		BUDGET	BUDGET	DEPT REQ	DEPT REQ	AMENDED REC	AMENDED REC
Fund	DOLLAR	FTE		DOLLAR	FTE	DOLLAR	FTE	DOLLAR	FTE
ISSS									
CORE									
PROGRAM-SPECIFIC									
TEMP ASSIST NEEDY FAM FEDERAL		0	0.00	600,000	0.00	600,000	0.00	600,000	0.00
TOTAL - PD		0	0.00	600,000	0.00	600,000	0.00	600,000	0.00
TOTAL		0	0.00	600,000	0.00	600,000	0.00	600,000	0.00
GRAND TOTAL		\$0	0.00	\$600,000	0.00	\$600,000	0.00	\$600,000	0.00

# **DECISION ITEM DETAIL**

Budget Unit	FY 2021	FY 2021	FY 2022	FY 2022	FY 2023	FY 2023	GOV AS	GOV AS
Decision Item	ACTUAL	ACTUAL	BUDGET	BUDGET	DEPT REQ	DEPT REQ	AMENDED REC	AMENDED REC
Budget Object Class	DOLLAR	FTE	DOLLAR	FTE	DOLLAR	FTE	DOLLAR	FTE
ISSS								
CORE								
PROGRAM DISTRIBUTIONS	0	0.00	600,000	0.00	600,000	0.00	600,000	0.00
TOTAL - PD	0	0.00	600,000	0.00	600,000	0.00	600,000	0.00
GRAND TOTAL	\$0	0.00	\$600,000	0.00	\$600,000	0.00	\$600,000	0.00
GENERAL REVENUE	\$0	0.00	\$0	0.00	\$0	0.00	\$0	0.00
FEDERAL FUNDS	\$0	0.00	\$600,000	0.00	\$600,000	0.00	\$600,000	0.00
OTHER FUNDS	\$0	0.00	\$0	0.00	\$0	0.00	\$0	0.00

Department: Social Services HB Section(s): 11.155

Program Name: Integrated Student Support Services (ISSS)

Program is found in the following core budget(s): Temporary Assistance

## 1a. What strategic priority does this program address?

Engage community resources to support families to achieve success ready students

## 1b. What does this program do?

The Department of Social Services, Family Support Division administers the Integrated Student Support Services (ISSS) Program to connect community resources to students and families with needs that may include anything from basic nutrition and material needs to social services support. The focus is removing barriers to student attendance and academic attainment.

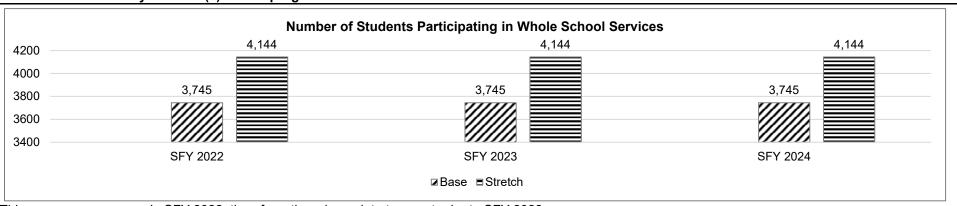
Support and services are provided to students and families through the work of a Student Support Coordinator who is placed full-time in each partner school to help overcome challenges that prevent students from being able to attend school regularly in the best condition to learn. The project uses the proven Integrated Student Support Services (ISSS) model to work with school partners to tailor school wide services for all students, meeting the needs of the school and local community. Additionally, the model includes individualized support for a caseload of students experiencing the most intense barriers to learning. The program also includes extensive efforts to meet basic needs such as hunger; clothing and personal care items; and school supplies for all students in partner schools. In this project, Integrated Student Support Service (ISSS) will operate six programs serving ten schools in three school districts. Partner school districts can select the conventional Integrated Student Support Services (ISSS) program with one Student Support Coordinator serving one school or a shared services model with each program consisting of one Student Support Coordinator serving multiple schools. In this project, two partner districts have selected the shared services model and will have two Integrated Student Support Services (ISSS) programs with Student Support Coordinators serving two schools each.

Department: Social Services HB Section(s): 11.155

Program Name: Integrated Student Support Services (ISSS)

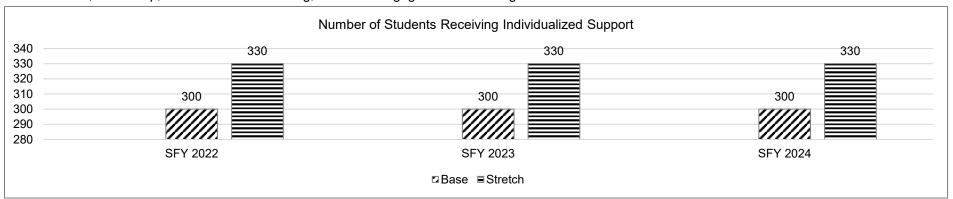
Program is found in the following core budget(s): Temporary Assistance

#### 2a. Provide an activity measure(s) for the program.



This was a new measure in SFY 2022; therefore, there is no data to report prior to SFY 2022.

Whole school services are available to all students in each partner school. They are identified and planned in collaboration with school staff and tailored to align with school needs and leverage school and community resources. They typically include services such as: parent engagement and support, attendance initiatives, life/social skills, leadership, social emotional learning, academic engagement and college/career readiness.



This was a new measure in SFY 2022; therefore, there is no data to report prior to SFY 2022.

Individualized support for students on caseload is provided in two ways: through small groups for students facing similar challenges and one-on-one for the most intense situations and challenges unique to each student. Each student on caseload will have a student support plan developed through a needs and assets assessment and designed to establish individual goals targeted to meet each student's unique situation. Individual supports often include: enrichment/motivation activities, attendance monitoring, behavior interventions/social-emotional learning support, academic assistance and coordination of outside services.

Department: Social Services HB Section(s): 11.155

**Program Name: Integrated Student Support Services (ISSS)** 

Program is found in the following core budget(s): Temporary Assistance

#### 2b. Provide a measure(s) of the program's quality.

Surveys assessing program quality and engagement will be provided to school leadership throughout the school year and to the full school staff, community partners and parents at the end of the school year. Projections for FY 2022 include a participation rate of 85% with a program quality satisfaction rate of 80%. Data to be reported in FY 2024 Budget Request.

### 2c. Provide a measure(s) of the program's impact.

The impact of the program will be measured by the following:

- 1. School Attendance Rate of Youth Participating in the Program
- 2. Percentage of Graduates Among Youth Participating in the Program Data to be reported in FY 2024 Budget Request.

#### 2d. Provide a measure(s) of the program's efficiency.


The efficiency of the program will be measured by the average cost per student. Data to be reported in FY 2024 Budget Request.

Department: Social Services HB Section(s): 11.155

Program Name: Integrated Student Support Services (ISSS)

Program is found in the following core budget(s): Temporary Assistance

3. Provide actual expenditures for the prior three fiscal years and planned expenditures for the current fiscal year. (Note: Amounts do not include fringe benefit costs.)



#### 4. What are the sources of the "Other " funds?

N/A

## 5. What is the authorization for this program, i.e., federal or state statute, etc.? (Include the federal program number, if applicable.)

State statute: Section 208.040, RSMo. Federal law: PL 104-193 and PRWORA of 1996

## 6. Are there federal matching requirements? If yes, please explain.

There is a state Maintenance of Effort (MOE) required to earn the TANF block grant. Expenditures from other programs also provide state MOE required to earn the TANF block grant.

## 7. Is this a federally mandated program? If yes, please explain.

No.

#### **CORE DECISION ITEM**

**Department: Social Services** 

Budget Unit: 90114C

**Division: Family Support** 

**Core: Temporary Assistance- Drew Lewis Foundation** 

HB Section: 11.155

		FY 2023 Budg	et Request			FY 2023	3 Governor's R	Recommendati	on
	GR	Federal	Other	Total		GR	Federal	Other	Total
PS	0	0	0	0	PS	0	0	0	0
EE	0	0	0	0	EE	0	0	0	0
PSD	0	700,000	0	700,000	PSD	0	700,000	0	700,000
TRF	0	0	0	0	TRF	0	0	0	0
Total	0	700,000	0	700,000	Total	0	700,000	0	700,000
FTE	0.00	0.00	0.00	0.00	FTE	0.00	0.00	0.00	0.00
Est. Fringe	0	0	0	0	Est. Fringe	0	0	0	0
_	•	Bill 5 except for co	ertain fringes budg	eted directly to	Note: Fringes b	•	•		-
MoDOT, Highwa	ay Patrol, and Col	nservation.			budgeted directi	ly to MoDOT, H	ighway Patrol, a	and Conservati	on.

Other Funds: N/A Other Funds: N/A

#### 2. CORE DESCRIPTION

The Department of Social Services, Family Support Division receives a Temporary Assistance for Needy Families (TANF) block grant from the US Department of Health and Human Services, Administration for Children and Families. TANF was created in the 1996 welfare reform law (P. L. 104-193). TANF provides Temporary Assistance (TA) cash benefits and also provides basic needs and a variety of youth, parenting, and other programs that meet one or more of the four purposes of TANF.

The four purposes of the TANF program are:

- To provide assistance to needy families to help keep children in the home
- To end dependence of needy parents by promoting job preparation, work, and marriage
- To prevent and reduce out-of-wedlock pregnancies
- To encourage the formation and maintenance of two-parent families

The mission of the Drew Lewis Foundation (DLF) Poverty Prevention Program (PPP) is to educate, empower, and support underserved families through personalized programs and coaching to increase quality of life and build resilient communities. DLF works with youth and adults from diverse socioeconomic backgrounds and aims to improve their quality of life through access to resources and community engagement. DLF has a number of community betterment initiatives that will help to improve the quality of life for the people of Southwest Missouri.

#### 3. PROGRAM LISTING (list programs included in this core funding)

Drew Lewis Foundation Poverty Prevention Program

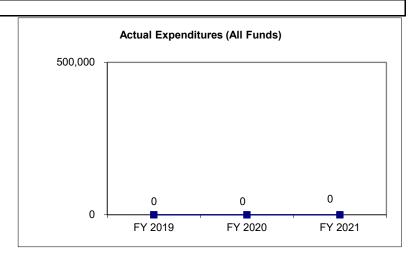
#### **CORE DECISION ITEM**

**Department: Social Services Budget Unit:** 90114C

**Division: Family Support** 

Core: Temporary Assistance - Drew Lewis Foundation **HB Section:** 11.155

4. FINANCIAL HISTORY				
	FY 2019 Actual	FY 2020 Actual	FY 2021 Actual	FY 2022 Current Yr.
Appropriation (All Funds)	0	0	0	700,000
Less Reverted (All Funds)	0	0	0	0
Budget Authority (All Funds)	0	0	0	700,000
Actual Expenditures (All Funds)	0	0	0	N/A
Unexpended (All Funds)	0	0	0	N/A
Unexpended, by Fund:				
General Revenue	0	0	0	N/A
Federal	0	0	0	N/A
Other	0	0	0	N/A
				(1)



Reverted includes the statutory three percent reserve (when applicable). Restricted includes any Governor's Expenditure Restriction (when applicable).

#### **NOTES:**

(1) FY 2022- There was a core increase of \$700,000 FF.

<sup>\*</sup>Current year restricted amount is as of January 15, 2022.

## **CORE RECONCILIATION DETAIL**

# DEPARTMENT OF SOCIAL SERVICES RISE DREW LEWIS SPFLD

## **5. CORE RECONCILIATION DETAIL**

	Budget Class	FTE	GR		Federal	Other		Total	E
TAFP AFTER VETOES									
	PD	0.00		0	700,000		0	700,000	)
	Total	0.00		0	700,000		0	700,000	_ ) _
DEPARTMENT CORE REQUEST									
	PD	0.00		0	700,000		0	700,000	)
	Total	0.00		0	700,000		0	700,000	
GOVERNOR'S RECOMMENDED	CORE								
	PD	0.00		0	700,000		0	700,000	<u>)</u>
	Total	0.00		0	700,000		0	700,000	_ 

# **DECISION ITEM SUMMARY**

Budget Unit								
Decision Item	FY 2021	FY 2021	FY 2022	FY 2022	FY 2023	FY 2023	GOV AS	GOV AS
Budget Object Summary	ACTUAL	ACTUAL	BUDGET	BUDGET	DEPT REQ	DEPT REQ	AMENDED REC	AMENDED REC
Fund	DOLLAR	FTE	DOLLAR	FTE	DOLLAR	FTE	DOLLAR	FTE
RISE DREW LEWIS SPFLD								
CORE								
PROGRAM-SPECIFIC								
TEMP ASSIST NEEDY FAM FEDERAL		0.00	700,000	0.00	700,000	0.00	700,000	0.00
TOTAL - PD		0.00	700,000	0.00	700,000	0.00	700,000	0.00
TOTAL		0.00	700,000	0.00	700,000	0.00	700,000	0.00
GRAND TOTAL	!	\$0 0.00	\$700,000	0.00	\$700,000	0.00	\$700,000	0.00

# **DECISION ITEM DETAIL**

Budget Unit	FY 2021	FY 2021	FY 2022	FY 2022	FY 2023	FY 2023	GOV AS	GOV AS
Decision Item	ACTUAL	ACTUAL	BUDGET	BUDGET	DEPT REQ	DEPT REQ	AMENDED REC	AMENDED REC
Budget Object Class	DOLLAR	FTE	DOLLAR	FTE	DOLLAR	FTE	DOLLAR	FTE
RISE DREW LEWIS SPFLD								
CORE								
PROGRAM DISTRIBUTIONS	(	0.00	700,000	0.00	700,000	0.00	700,000	0.00
TOTAL - PD	(	0.00	700,000	0.00	700,000	0.00	700,000	0.00
GRAND TOTAL	\$0	0.00	\$700,000	0.00	\$700,000	0.00	\$700,000	0.00
GENERAL REVENUE	\$0	0.00	\$0	0.00	\$0	0.00	\$0	0.00
FEDERAL FUNDS	\$0	0.00	\$700,000	0.00	\$700,000	0.00	\$700,000	0.00
OTHER FUNDS	\$0	0.00	\$0	0.00	\$0	0.00	\$0	0.00

Department: Social Services HB Section(s): 11.155

Program Name: Rise Drew Lewis SPFLD

Program is found in the following core budget(s): Temporary Assistance

#### 1a. What strategic priority does this program address?

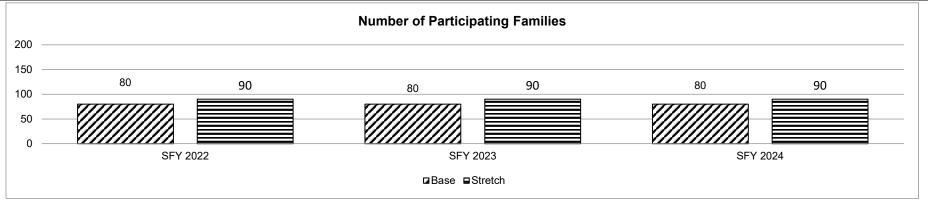
Prevent poverty by increasing family's household income, social capital, and community engagement

#### 1b. What does this program do?

The primary program of the Drew Lewis Foundation (DLF) is Reaching Independence through Support and Education (RISE). RISE provides unique approaches, proven methodologies, and solutions to help underserved families overcome the challenges that have kept them living in poverty. RISE members focus on ten key areas to build stability and self-sufficiency in their lives. They include: accountability, parent training, reliable transportation, affordable housing, quality childcare, budgeting/banking, financial planning, job training/education, resolved legal issues, and health and well-being. The program focuses on providing resources, support, and education - empowering families through cohorts to increase their self-sufficiency and stability. RISE is distinctive in its approach and includes things like, case management, individualized goal setting, personalized financial coaching, accountability, connection with community mentors, and extensive data collection to monitor upward mobility.

The Poverty Prevention Program (PPP) will also utilize DLF's Blue House Project (BHP) which gives low-income families in Southwest Missouri a chance at safe and affordable housing. DLF purchases and renovates old houses in the community with the intent of leasing them out to members in the RISE program, where the family will eventually own the home.

## 2a. Provide an activity measure(s) for the program.



This is a new measure in SFY 2022; therefore, there is no data to report prior to SFY 2022.

Department: Social Services HB Section(s): 11.155

Program Name: Rise Drew Lewis SPFLD

Program is found in the following core budget(s): Temporary Assistance

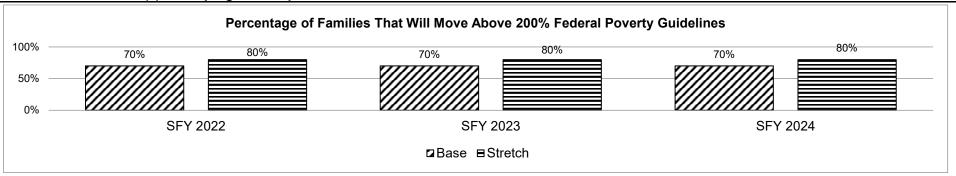
#### 2b. Provide a measure(s) of the program's quality.

Quality control within the programs is measured by a customer satisfaction survey, designed by the state agency and the programs administrator. The survey will be conducted on a quarterly basis. The questions are designed to determine:

- Overall satisfaction with the services provided.
- \* The degree to which the participant has received the services requested/needed
- Whether such services have made a difference in their economic status
- Whether the services provided helped to overcome identified obstacles

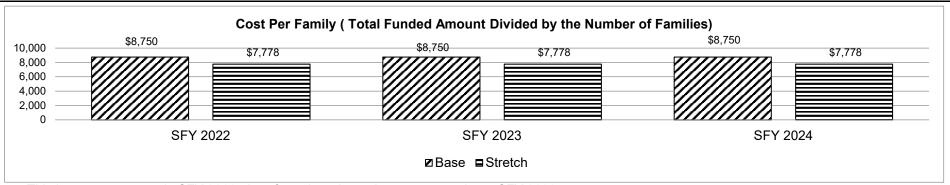
Data to be reported in the FY 2024 Budget Request.

## 2c. Provide a measure(s) of the program's impact.



This is a new measure in SFY 2022; therefore, there is no data to report prior to SFY 2022.

## 2d. Provide a measure(s) of the program's efficiency.




This is a new measure in SFY 2022; therefore, there is no data to report prior to SFY 2022.

Department: Social Services HB Section(s): 11.155

Program Name: Rise Drew Lewis SPFLD

Program is found in the following core budget(s): Temporary Assistance

3. Provide actual expenditures for the prior three fiscal years and planned expenditures for the current fiscal year. (Note: Amounts do not include fringe benefit costs.)



#### 4. What are the sources of the "Other" funds?

N/A

## 5. What is the authorization for this program, i.e., federal or state statute, etc.? (Include the federal program number, if applicable.)

State statute: Section 208.040, RSMo. Federal law: PL 104-193 and PRWORA of 1996

## 6. Are there federal matching requirements? If yes, please explain.

Expenditures are claimed to Temporary Assistance for Needy Families (TANF) Block Grant (100% FF). There is also State Maintenance of Effort (MOE) required to earn the TANF block grant. Expenditures from other programs also provide state MOE required to earn the TANF block grant.

## 7. Is this a federally mandated program? If yes, please explain.

No.

**Department: Social Services Budget Unit:** 90121C

Division: Family Support
DI Name: Temporary Assistance for Needy 11.155 DI#1886021 **HB Section** 

Families (TANF), Pandemic Emergency Assistance

Funds (PEAF) ARPA

	•	FY 2023 Bud	get Request	•		FY 2023 Gove	ernor's Rec	ommendation	•	
	GR	Federal	Other	Total			GR	Federal	Other	Total
PS	0	0	0	0		PS	0	0	0	(
EE	0	0	0	0		EE	0	0	0	(
PSD	0	14,530,873	0	14,530,873		PSD	0	14,530,873	0	14,530,873
TRF	0	0	0	0		TRF	0	0	0	(
Total	0	14,530,873	0	14,530,873		Total	0	14,530,873	0	14,530,87
FTE	0.00	0.00	0.00	0.00		FTE	0.00	0.00	0.00	0.0
Est. Fringe	0	0	0	0		Est. Fringe	0	0	0	
Note: Fringes	s budgeted in	House Bill 5 e.	xcept for certai	n fringes		Note: Fringes bu				inges budgeted
budgeted dire	ctly to MoDC	)T, Highway Pa	trol, and Cons	ervation.		directly to MoDO	T, Highway	Patrol, and Con	servation.	
Other Funds:						Other Funds:				
Non-Counts:						Non-Counts:				
2. THIS REQ	JEST CAN E	BE CATEGORIA	ZED AS:							
1	New Legislati	on	_		New Program		F	und Switch		
F	ederal Mand	date			Program Expansion		X	Cost to Continue		
	GR Pick-Up		_		Space Request		E	quipment Repla	cement	
	Pay Plan		-		Other:					

Department: Social Services Budget Unit: 90121C

**Division: Family Support** 

DI Name: Temporary Assistance for Needy DI#1886021 HB Section 11.155

Families (TANF), Pandemic Emergency Assistance

**Funds (PEAF) ARPA** 

# 3. WHY IS THIS FUNDING NEEDED? PROVIDE AN EXPLANATION FOR ITEMS CHECKED IN #2. INCLUDE THE FEDERAL OR STATE STATUTORY OR CONSTITUTIONAL AUTHORIZATION FOR THIS PROGRAM.

On March 11, 2021 HR 1319 (American Rescue Plan) was signed into law. This included pandemic emergency funds for the Temporary Assistance for Needy Families program. This funding cannot be used to supplant funding for a purpose covered by other pandemic or federal funds.

The American Rescue Plan Act of 2021, Public Law 117-2, amends section 403 of the Social Security Act to create a new \$1 billion Pandemic Emergency Assistance Fund (PEAF) to assist needy families impacted by the COVID-19 pandemic. Missouri's allocation is \$14,530,873.

**Use of Funds:** Grantees may use funds only to provide certain non-recurrent, short term (NRST) benefits. Funding is designed for a specific crisis or episode of need and is specifically for a non-reoccurring benefit of 4 months or less.

ACF Requirements, states need to ensure:

- 1) Expenditures meet a TANF Purpose area;
- 2) Funds are being provided to an eligible family;
- 3) Expenditures meet the definition of a non-recurrent short-term benefit; and
- 4) Benefits issued MUST be connected to the Pandemic.

Also as noted in ACF Guidance, Funds may NOT be used for:

- 1) Tax Credits;
- 2) Child Care;
- 3) Transportation; and
- 4) Short-term education and training.

Funds will be distributed to community-based providers for citizens experiencing crisis events with documented need.

Timeline for Expending Funds: A grantee has from April 1, 2021 to September 30, 2022 to expend its initial allotment of funds. The funds must be obligated and liquidated by 9/30/2022.

**Department: Social Services** 

**Budget Unit:** 

90121C

**Division: Family Support** 

DI Name: Temporary Assistance for Needy

DI#1886021

5. BREAK DOWN THE REQUEST BY BUDGET OBJECT CLASS, JOB CLASS, AND FUND SOURCE. IDENTIFY ONE-TIME COSTS.

HB Section

11.155

Dept

Families (TANF), Pandemic Emergency Assistance

**Funds (PEAF) ARPA** 

4. DESCRIBE THE DETAILED ASSUMPTIONS USED TO DERIVE THE SPECIFIC REQUESTED AMOUNT. (How did you determine that the requested number of FTE were appropriate? From what source or standard did you derive the requested levels of funding? Were alternatives such as outsourcing or automation considered? If based on new legislation, does request tie to TAFP fiscal note? If not, explain why. Detail which portions of the request are one-times and how those amounts were calculated.)

Missouri's allocation is \$14,530,873.

	Dept Req	Dept Req GR	Dept Req FED	Dept Req FED	Dept Req	Req OTHE R	Dept Req	Dept Req	Dept Req One-Time	
Budget Object Class/Job Class	GR DOLLARS	FTE	DOLLARS	FTE	DOLLARS	FTE	DOLLARS	FTE	DOLLARS	
Program Distributions (BOBC 800)			14,530,873	_			0 14,530,873	_		
Total PSD	0		14,530,873			0	14,530,873			0
Grand Total	0	0.0	14,530,873	0.0		0 0.0	14,530,873	0.0		0
						Gov				
	Gov Rec	Gov Rec	Gov Rec	Gov Rec	Gov Rec	Rec OTHE	Gov Rec	Gov Rec	Gov Rec	
	GR	GR	FED	FED	OTHER	R	TOTAL	TOTAL	One-Time	
Budget Object Class/Job Class	DOLLARS	FTE	DOLLARS	FTE	DOLLARS	FTE	DOLLARS	FTE	DOLLARS	
							0			
Program Distributions (BOBC 800)	0		14,530,873			0	14,530,873			0
Total PSD	0		14,530,873			0	14,530,873	_		0
Grand Total	0	0.0	14,530,873	0.0		0 0.0	14,530,873	0.0		

Department: Social Services Budget Unit: 90121C

**Division: Family Support** 

DI Name: Temporary Assistance for Needy DI#1886021 HB Section 11.155

Families (TANF), Pandemic Emergency Assistance

**Funds (PEAF) ARPA** 

6. PERFORMANCE MEASURES (If new decision item has an associated core, separately identify projected performance with & without additional funding.)

6a. Provide an activity measure(s) for the program. 6b. Provide a measure(s) of the program's quality.

Number of Families Assisted with Pandemic Emergency Assistance Funding.

A measure of quality will be developed upon implementation.

6c. Provide a measure(s) of the program's impact.

6d. Provide a measure(s) of the program's efficiency.

A measure of impact will be developed upon implementation.

A measure of efficiency will be developed upon implementation.

## 7. STRATEGIES TO ACHIEVE THE PERFORMANCE MEASUREMENT TARGETS:

Strategies are in development.

# **DECISION ITEM SUMMARY**

GRAND TOTAL		\$0	0.00		\$0	0.00	\$14,530,873	0.00	\$14,530,873	0.00
TOTAL		0	0.00		0	0.00	14,530,873	0.00	14,530,873	0.00
TOTAL - PD		0	0.00		0	0.00	14,530,873	0.00	14,530,873	0.00
PROGRAM-SPECIFIC DSS FEDERAL STIM 2021 FUND		0	0.00		0 _	0.00	14,530,873	0.00	14,530,873	0.00
TANF PANDEMIC ASST ARPA TANF Pandemic Assistance CTC 1886021										
Decision Item Budget Object Summary Fund	FY 2021 ACTUAL DOLLAR		FY 2021 ACTUAL FTE	FY 2022 BUDGET DOLLAR		FY 2022 BUDGET FTE	FY 2023 DEPT REQ DOLLAR	FY 2023 DEPT REQ FTE	GOV AS AMENDED REC DOLLAR	GOV AS AMENDED REC FTE

# **DECISION ITEM DETAIL**

Budget Unit	FY 2021	FY 2021	FY 2022	FY 2022	FY 2023	FY 2023	GOV AS	GOV AS
Decision Item	ACTUAL	ACTUAL	BUDGET	BUDGET	DEPT REQ	DEPT REQ	AMENDED REC	AMENDED REC
Budget Object Class	DOLLAR	FTE	DOLLAR	FTE	DOLLAR	FTE	DOLLAR	FTE
TANF PANDEMIC ASST ARPA								
TANF Pandemic Assistance CTC 1886021								
PROGRAM DISTRIBUTIONS	0	0.00	0	0.00	14,530,873	0.00	14,530,873	0.00
TOTAL - PD	0	0.00	0	0.00	14,530,873	0.00	14,530,873	0.00
GRAND TOTAL	\$0	0.00	\$0	0.00	\$14,530,873	0.00	\$14,530,873	0.00
GENERAL REVENUE	\$0	0.00	\$0	0.00	\$0	0.00	\$0	0.00
FEDERAL FUNDS	\$0	0.00	\$0	0.00	\$14,530,873	0.00	\$14,530,873	0.00
OTHER FUNDS	\$0	0.00	\$0	0.00	\$0	0.00	\$0	0.00