FY 2018 BUDGET REQUEST

WITH GOVERNOR'S RECOMMENDATIONS

DEPARTMENT OF PUBLIC SAFETY



Office of the Director
Missouri Capitol Police
Missouri State Highway Patrol
Division of Alcohol & Tobacco Control
Division of Fire Safety

Missouri Veterans Commission Missouri Gaming Commission Office of the Adjutant General State Emergency Management Agency

TABLE OF CONTENTS BOOK 1

DEPARTMENT INFORMATION	Page
Department Overview	1
State Auditor Reports	2
DEPARTMENT WIDE DECLIECTS	
DEPARTMENT WIDE REQUESTS Federal Overtime Rule Change	3
rederal overallie Rule Change	3
DIRECTOR'S OFFICE	
Core-Administration & Programs (OVC, POST, HS)	9
Increase-Fund Switch Missori Operability Center	37
Increase-Additional POST Staff	45
Increase-Additional VOCA Staff	49
Increase-Capitol Security	54 60
Increase-Blue Alert System Core-Juvenile Justice & Delinquency Prevention	65
Core-Juvenile Accountability Block Grant	73
Core-Narcotics Controls Assistance/JAG	73 78
Core-Deputy Sheriff Salary Supplemental	89
Core-State Cyber Crime Grant	95
Increase-Cyber Crime Grant Increase	103
Core-Funding For The Fallen	107
Core-State Services to Victims Grant	114
Core-Victim of Crime Act (VOCA) Grant	122
Core-Violence Against Women Grant	130
Core-Crime Victims Compensation/SAFE	142
Core-National Forensic Improvement Grant	149
Core-State Forensic Labs	157
Core-Residential Substance Abuse & Treatment	165
Core-POST Training	173
Core-Crisis Intervention Training	178
CAPITOL POLICE	
Core-Capitol Police	183
MISSOURI STATE HIGHWAY PATROL	
Core-Administration	193
Core-Fringe Benefits	203
Increase-Fringe Benefits New Employees	209
Increase-Fringe Benefits Increases	214
Core-Enforcement	219
Increase-Aircraft Maintenance	260
Increase-Uniform/Vest Allowance	266
Increase-Drug And Crime Control	271
Increase-Patrol Records Division FTE	276
Increase-Evidence Storage System	281 286
Increase-Taser Purchase Core-Water Division	200 292
Core-Gasoline Purchase	303
Core-Vehicle Replacement	308
Increase-Scale Maintenance Truck	313
Core-Crime Labs	318
Increase-Crime Labs-Hwy Fund Alignment	331
Increase-Crime Lab Backlog	336
Core-Academy	341
Core-Vehicle & Driver Safety	352
Core-Refund Unused Stickers	368
Core-Technical Service	373
Increase Took Infrastructure Ungrade	394
Increase-Tech Infrastructure Upgrade	399 404
Increase-Tech Service-Hwy Fund Alignment Core-Personal Equipment Core	404 409
Core reisonal Equipment Core	せいど

The Department of Public Safety is organized into nine separate functional agencies: Office of the Director, Missouri Capitol Police, Division of Fire Safety, Division of Alcohol & Tobacco Control, Missouri State Highway Patrol, Missouri National Guard (Office of the Adjutant General), State Emergency Management Agency, Missouri Veterans Commission and the Missouri Gaming Commission.

Office of the Director provides support and coordination to the other divisions, handles several federal and state grant programs and includes the Office of Homeland Security, the Missouri Office of Victims of Crime, Crime Victims Compensation and Peace Officers Standards and Training (POST).

Missouri Capitol Police is the primary law enforcement agency for the Capitol Complex, as well as other state buildings in Jefferson City, patrolling the buildings and grounds in their jurisdiction on 24 hours a day, seven days a week basis.

Fire Safety provides training and certification to firefighters and emergency response personnel, investigates all suspicious fires in the state and has responsibilities in the areas of fireworks, elevator safety, explosives, amusements rides, day care centers and boilers.

Alcohol & Tobacco Control responsibilities include revenue collection, liquor licensing along with liquor and tobacco enforcement and also provides training to licensees in these areas.

The Highway Patrol is responsible for law enforcement on the state's highways, as well as motor vehicle and commercial vehicle inspections, criminal investigations, criminal laboratory analysis and public education on safety issues. As well as for law enforcement on the state's waterways including criminal investigations are transferred along with promoting boating safety and other duties including boat inspections, administering boating education courses and underwater recovery operations.

The Adjutant General is the administrative head of the 11,000 member Missouri Army and Air National Guard, who perform federal or state duty at the call of the Governor or President as the need arises to include floods, homeland security and overseas duty.

SEMA responds to major disasters including major snow and ice storms, floods, tornadoes, severe weather, earthquakes, hazardous materials incidents, nuclear power plant accidents, radiological or biological hazards and terrorism as well as preparedness.

The Veterans Commission is charged with meeting the needs of the Missouri veterans through Veterans Homes that provide long-term nursing care, service officers to provide benefits assistance to veterans and veterans cemeteries placed throughout the state.

The Missouri Gaming Commission regulates riverboat and charitable gaming activities, including fairness of the games and ensuring non-infiltration by criminal elements with assistance from the Highway Patrol in investigative and enforcement duties.

State Auditor's Reports and Oversight Evaluation

Program or Division Name	Type of Report	Date Issued	Website
Missouri State Highway Patrol's Use of Highway Funds Year Ended June 30, 2016	Audit	Dec-16	http://www.auditor.mo.gov
PUBLIC SAFETY Missouri Veterans Commission	Audit	Mar-16	http://www.auditor.mo.gov
Public Safety Missouri State Highway Patrol's Use of Highway Funds Year Ended June 30, 2015	Audit	Dec-15	http://www.auditor.mo.gov
Missouri Veterans Commission Capital Improvement Trust Fund	Audit	Nov-15	http://www.auditor.mo.gov
Public Safety Gaming Commission	Audit	Oct-15	http://www.auditor.mo.gov
Highway Patrol Criminal Justice Information Security Management	Audit	Apr-15	http://www.auditor.mo.gov
Statewide State Flight Operations	Audit	Jan-15	http://www.auditor.mo.gov
Public Safety Missouri State Highway Patrol's Use of Highway Funds Year Ended June, 30 2014	Audit	Dec-14	http://www.auditor.mo.gov
Missouri Veterans Commission - VA Claim Filing Assistance	Audit	Nov-14	http://www.auditor.mo.gov
Public Safety Missouri State Highway Patrol's Use of Highway Funds Year Ended June 30,2013	Audit	Dec-13	http://www.auditor.mo.gov
Public Safety Office of the Director	Audit	Dec-13	http://www.auditor.mo.gov
Public Safety - Missouri Gaming Commission	Audit	Oct-13	http://www.auditor.mo.gov
Missouri Veterans Commission Capital Improvement Trust Fund	Audit	Aug-13	http://www.auditor.mo.gov
Public Safety - Missouri State Highway Patrol	Audit	Jun-13	http://www.auditor.mo.gov
Department of Public Safety - State Emergency Management Agency	Audit	Apr-13	http://www.auditor.mo.gov
Public Safety / Missouri State Highway Patrol's Use of Highway Funds / Year Ended June 30, 2012	Audit	Sep-12	http://www.auditor.mo.gov
Public Safety / Missouri State Highway Patrol's Use of Highway Funds / Year Ended June 30, 2011	Audit	Nov-11	http://www.auditor.mo.gov
Public Safety / Missouri State Water Patrol	Audit	Sep-11	http://www.auditor.mo.gov
Public Safety / Office of Adjutant General	Audit	Dec-10	http://www.auditor.mo.gov
Public Safety / Missouri State Highway Patrol's Use of Highway Funds / Year Ended June 30, 2010	Audit	Nov-10	http://www.auditor.mo.gov
Missouri Sexual Offender Registration Program Follow-Up	Audit	Aug-10	http://www.auditor.mo.gov
Public Safety / Missouri Veterans Commission	Audit	Apr-10	http://www.auditor.mo.gov
Compilation of 2009 Criminal Activity Forfeiture Act Seizures	Audit	Feb-10	http://www.auditor.mo.gov

NEW DECISION ITEM

				RANK:_	5OF	27				
	nt of Public Safety				Budget Unit					
Division - A										
U.S. Depar	tment of Labor Ov	ertime Rule C	hange [0000016	HB Section					
1. AMOUN	IT OF REQUEST									
	FY	2018 Budget	Request			FY 2018	Governor's	Recommend	lation	
	GR	Federal	Other	Total E		GR	Federal	Other	Total E	
PS	0	0	17,710	17,710	PS	0	0	0	0	
EE	0	0	0	0	EE	0	0	0	0	
PSD	0	0	0	0	PSD	0	0	0	0	
TRF	0	0	0	0	TRF	0	0	0	0	
Total	0	0	17,710	17,710	Total	0	0	0	0	
FTE	0.00	0.00	0.00	0.00	FTE	0.00	0.00	0.00	0.00	
Est. Fringe	e 0 ges budgeted in Hou	0 use Bill 5 excer	4,835	4,835	Est. Fringe	0 budgeted in Ho	0	0	0	
_	lirectly to MoDOT, H	•		· 1	_	ctly to MoDOT,		•		
Other Fund	ls:Veterans Home F Criminal Recourds		CITF)0304)		Other Funds:					
2. THIS RE	QUEST CAN BE C		AS:	-		. <u>.</u>		· - · · ·		
	New Legislation			ı	New Program		F	und Switch		
Х	Federal Mandate		_		Program Expansion	_		Cost to Contin	iue	
	GR Pick-Up		_		Space Request	_	E	Equipment Re	placement	
	Pay Plan		_		Other:					
	THIS FUNDING NE				FOR ITEMS CHECKED IN	N #2. INCLUDE	THE FEDE	RAL OR STA	TE STATUTO	RY OR
1, 2016, e year. In a	employees making le	ess than \$47,4 will index the	76 per year v income thres	vill earn time hold every th	d an overtime rule change and a half pay after working ree years. State agencies dditional expenses.	g 40 hours per	week. The p	revious thres	hold was \$23,6	660 per

NEW DECISION ITEM

RANK:	5	OF	27
		_	

Department of Public Safety	Budget Unit
Division - All	
U.S. Department of Labor Overtime Rule Change DI# 0000016	HB Section
4. DESCRIBE THE DETAILED ASSUMPTIONS USED TO DERIVE THE SPECI	FIC REQUESTED AMOUNT. (How did you determine that the requested

4. DESCRIBE THE DETAILED ASSUMPTIONS USED TO DERIVE THE SPECIFIC REQUESTED AMOUNT. (How did you determine that the requested number of FTE were appropriate? From what source or standard did you derive the requested levels of funding? Were alternatives such as outsourcing or automation considered? If based on new legislation, does request tie to TAFP fiscal note? If not, explain why. Detail which portions of the request are one-times and how those amounts were calculated.)

	Dept Req GR	Dept Req GR	Dept Req FED	Dept Req FED	Dept Req OTHER	Dept Req OTHER	Dept Req TOTAL	Dept Req TOTAL	Dept Req One-Time	
Budget Object Class/Job Class	DOLLARS	FTE	DOLLARS	FTE	DOLLARS	FTE	DOLLARS	FTE	DOLLARS	Е
Veterans Homes	·			· ·	10,688		10,688			
Veterans Cemeteries					745		745			
MSHP Tech Services					6,277		6,277	0.0		
Total PS	0	0.0	0	0.0	17,710	0.0	17,710	0.0	0	
							0			
							0			
Total EE	0		0		0		0		0	
Program Distributions							0			
Total PSD	0				0		0		0	
Fransfers										
Total TRF	0		0		0		0	•	0	
Grand Total		0.0	0	0.0	17,710	0.0	17,710	0.0	0	

NEW DECISION ITEM

RANK: 5 OF 27

Department of Public Safety				Budget Unit						
Division - All U.S. Department of Labor Overtime F	Rule Change	DI# 0000016		HB Section						
Budget Object Class/Job Class	Gov Rec GR DOLLARS	Gov Rec GR FTE	Gov Rec FED DOLLARS	Gov Rec FED FTE	Gov Rec OTHER DOLLARS	Gov Rec OTHER FTE	Gov Rec TOTAL DOLLARS	Gov Rec TOTAL FTE	Gov Rec One-Time DOLLARS	E
							0	0.0		
Total PS	0	0.0	0	0.0	0	0.0		0.0		
							0 0 0			
Total EE	0		0		0		0		0	
Program Distributions Total PSD	0		0		0		0 0		0	
Transfers Total TRF	0		0	-	0		0		0	
Grand Total		0.0	0	0.0	0	0.0	0	0.0	0	

MISSOURI DEPARTMENT OF PUB	LIC SAFETY	7					DECISION IT	EM DETAIL
Budget Unit	FY 2016	FY 2016	FY 2017	FY 2017	FY 2018	FY 2018	FY 2018	FY 2018
Decision Item	ACTUAL	ACTUAL	BUDGET	BUDGET	DEPT REQ	DEPT REQ	GOV REC	GOV REC
Budget Object Class	DOLLAR	FTE	DOLLAR	FTE	DOLLAR	FTE	DOLLAR	FTE
SHP TECHNICAL SERVICE								
Federal Overtime Change - 0000016								
OTHER	0	0.00	0	0.00	6,277	0.00	0	0.00
TOTAL - PS	0	0.00	0	0.00	6,277	0.00	0	0.00
GRAND TOTAL	\$0	0.00	\$0	0.00	\$6,277	0.00	\$0	0.00
GENERAL REVENUE	\$0	0.00	\$0	0.00	\$0	0.00		0.00
FEDERAL FUNDS	\$0	0.00	\$0	0.00	\$0	0.00		0.00
OTHER FUNDS	\$0	0.00	\$0	0.00	\$6.277	0.00		0.00

MISSOURI DEPARTMENT OF PUB	LIC SAFET	Υ					DECISION ITI	EM DETAIL
Budget Unit	FY 2016	FY 2016	FY 2017	FY 2017	FY 2018	FY 2018	FY 2018	FY 2018
Decision Item	ACTUAL	ACTUAL	BUDGET	BUDGET	DEPT REQ	DEPT REQ	GOV REC	GOV REC
Budget Object Class	DOLLAR	FTE	DOLLAR	FTE	DOLLAR	FTE	DOLLAR	FTE
ADMIN & SERVICE TO VETERANS								
Federal Overtime Change - 0000016				•				
OTHER	0	0.00	0	0.00	745	0.00	0	0.00
TOTAL - PS	0	0.00	0	0.00	745	0.00	0	0.00
GRAND TOTAL	\$0	0.00	\$0	0.00	\$745	0.00	\$0	0.00
GENERAL REVENUE	\$0	0.00	\$0	0.00	\$0	0.00		0.00
FEDERAL FUNDS	\$0	0.00	\$0	0.00	\$0	0.00		0.00
OTHER FUNDS	\$0	0.00	\$0	0.00	\$745	0.00		0.00

MISSOURI DEPARTMENT OF PUB	LIC SAFETY	•				Ε	DECISION ITE	EM DETAIL
Budget Unit	FY 2016	FY 2016	FY 2017	FY 2017	FY 2018	FY 2018	FY 2018	FY 2018
Decision Item	ACTUAL	ACTUAL	BUDGET	BUDGET	DEPT REQ	DEPT REQ	GOV REC	GOV REC
Budget Object Class	DOLLAR	FTE	DOLLAR	FTE	DOLLAR	FTE	DOLLAR	FTE
VETERANS HOMES OVERTIME				<u>-</u>				
Federal Overtime Change - 0000016								
OTHER	0	0.00	0	0.00	10,688	0.00	0	0.00
TOTAL - PS	0	0.00	0	0.00	10,688	0.00	0	0.00
GRAND TOTAL	\$0	0.00	\$0	0.00	\$10,688	0.00	\$0	0.00
GENERAL REVENUE	\$0	0.00	\$0	0.00	\$0	0.00		0.00
FEDERAL FUNDS	\$0	0.00	\$0	0.00	\$0	0.00		0.00
OTHER FUNDS	\$0	0.00	\$0	0.00	\$10,688	0.00		0.00

CORE DECISION ITEM

Budget Unit 81313C

Department of 1 t	dbiic Galety					Duaget Offic	010100	_			
Division - Office	of the Director					_		-			
Core - Administra	ation					HB Section	8.005	-			
1. CORE FINANC	CIAL SUMMARY	,									
	F	Y 2018 Budge	et Request				FY 2018	Governor's	Recommend	dation	
	GR	Federal	Other	Total	E		GR	Federal	Other	Total	Е
PS	1,014,206	2,033,599	629,435	3,677,240	E VOCA PS*	PS	1,014,206	2,033,599	629,435	3,677,240	
EE	153,118	1,358,391	2,294,495	3,806,004		EE	153,118	1,358,391	2,241,310	3,752,819	
PSD	1,847,949	18,883,600	1,000	20,732,549		PSD	1,847,949	18,883,600	1,000	20,732,549	
TRF	0	0	0	0	_	TRF	0	0	0	0	
Total	3,015,273	22,275,590	2,924,930	28,215,793	- =	Total	3,015,273	22,275,590	2,871,745	28,162,608	<u>-</u>
FTE	20.22	34.72	13.86	68.80	1	FTE	20.22	34.72	13.86	68.80)
Est. Fringe	485,306	913,066	314,705	1,713,077		Est. Fringe	485,306	913,066	314,705	1,713,077	٦
Note: Fringes bud	dgeted in House	Bill 5 except fo	or certain frin	ges	1	Note: Fringes	budgeted in Ho	ouse Bill 5 exc	ept for certai	n fringes	1
budgeted directly t	to MoDOT, High	way Patrol, an	d Conservat	ion.		budgeted direc	ctly to MoDOT,	Highway Patro	ol, and Cons	ervation.	
*-This E would onl	ly be used as ne	eded for VOC	A PS		_		<u> </u>	_			
Other Funds:	State Services to V	ictims (0592), Cri	me Prevention	(0253),		Other Funds:	State Services to V	ictims (0592), Cri	me Prevention	(0253),	
	MODEX (0867). An Crime Victims Com						MODEX (0867). An Crime Victims Com				
2 CORF DESCRI	PTION										

Department of Public Safety

The Administration section provides support to the federal and state grant programs as well as the Peace Officer Standards and Training, the Office of Victims of Crime. Crime Victims Compensation, the Office of Homeland Security and the Missouri Data Exchange. This includes purchasing, grant payments to local jurisdictions and nonprofit organizations, fixed assets, payroll, etc. In addition, the Director's Office provides coordination with the DPS divisions in areas of budget, legislation, personnel, etc. Staff for the Office of the Director are included in the Administration section, including all programs. The Antiterrorism fund resources come from donations and fees from Anti-terrorism license plates.

3. PROGRAM LISTING (list programs included in this core funding)

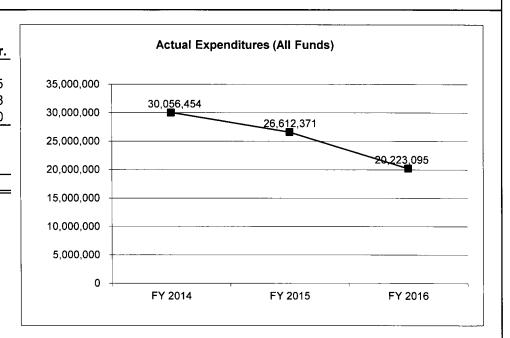
Missouri Office of Victims of Crime Peace Officer Standards and Training Office of Homeland Security Missoui Data Exchange (MoDEx) Missouri Interoperability Center

CORE DECISION ITEM

Department of Public Safety	Budget Unit 81313C	
Division - Office of the Director		
Core - Administration	HB Section <u>8.005</u>	

4. FINANCIAL HISTORY

	FY 2014 Actual	FY 2015 Actual	FY 2016 Actual	FY 2017 Current Yr.
		-		
Appropriation (All Funds)	54,628,892	49,474,869	40,340,578	33,410,985
Less Reverted (All Funds)	64,189	51,929	49,315	90,458
Less Restricted (All Funds)	0	0	0	0
Budget Authority (All Funds)	54,693,081	49,526,798	40,389,893	N/A
Actual Expenditures (All Funds)	30,056,454	26,612,371	20,223,095	N/A
Unexpended (All Funds)	24,636,627	22,914,427	20,166,798	N/A
			-	
Unexpended, by Fund:				
General Revenue	75,946	21,231	41,693	N/A
Federal	24,223,166	22,548,168	19,690,044	N/A
Other	209,137	241,170	336,431	N/A



Reverted includes the statutory three-percent reserve amount (when applicable).

Restricted includes any Governor's Expenditure Restrictions which remained at the end of the fiscal year (when applicable).

NOTES:

CORE RECONCILIATION DETAIL

STATE DIRECTOR - ADMIN

5. CORE RECONCILIATION DETAIL

			Budget Class	FTE	GR	Federal	Other	Total	Explanation
TAFP AFTER VETO	ES								· · · · · · · · · · · · · · · · · · ·
			PS	69.80	1,012,605	2,078,791	629,435	3,720,831	
			EE	0.00	152,803	1,358,391	2,294,495	3,805,689	
			PD	0.00	1,849,865	24,033,600	1,000	25,884,465	
			Total	69.80	3,015,273	27,470,782	2,924,930	33,410,985	- -
DEPARTMENT COR	RE ADJU	JSTME	NTS						
Core Reduction	895	7116	PD	0.00	0	(5,000,000)	0	(5,000,000)	Decrease in federal grant
Core Reallocation	124	1603	PS	(0.70)	0	0	0	0	Core reallocation to actual
Core Reallocation	124	4340	PS	0.70	0	0	0	0	Core reallocation to actual
Core Reallocation	124	8779	PS	0.00	1,601	0	0	1,601	Core reallocation to actual
Core Reallocation	124	7116	EE	0.00	0	(7,500)	0	(7,500)	Core reallocation to actual
Core Reallocation	124	1429	EE	0.00	0	7,500	0	7,500	Core reallocation to actual
Core Reallocation	124	0783	EE	0.00	0	0	(5,000)	(5,000)	Core reallocation to actual
Core Reallocation	124	7530	EE	0.00	0	0	5,000	5,000	Core reallocation to actual
Core Reallocation	124	8780	EE	0.00	315	0	0	315	Core reallocation to actual
Core Reallocation	124	8562	PD	0.00	(1,916)	0	0	(1,916)	Core reallocation to actual
Core Reallocation	340	7115	PS	(1.00)	0	(45,192)	0	(45,192)	Funding to SEMA for Fire Mutual Aid Coordinator & PHEP Grant Increase
Core Reallocation	340	7116	PD	0.00	0	(150,000)	0	(150,000)	Funding to SEMA for Fire Mutual Aid Coordinator & PHEP Grant Increase
NET DE	PARTN	IENT (CHANGES	(1.00)	0	(5,195,192)	0	(5,195,192)	
DEPARTMENT COR	RE REQ	UEST							
			PS	68.80	1,014,206	2,033,599	629,435	3,677,240	

CORE RECONCILIATION DETAIL

STATE

DIRECTOR - ADMIN

5. CORE RECONCILIATION DETAIL

		Budget Class	FTE	GR	Federal	Other	Total	ı
DEPARTMENT COR	RE REQUEST		· ' -	<u> </u>	1 Cuciui	Other	Total	_
BEI ARTIMENT GOT	(L INEGOLO)	EE	0.00	153,118	1,358,391	2,294,495	3,806,004	
		PD	0.00	1,847,949	18,883,600	1,000	20,732,549	1
		Total	68.80	3,015,273	22,275,590	2,924,930	28,215,793	-
GOVERNOR'S ADD	ITIONAL COR	RE ADJUST	MENTS					
Reduce One Time	1910 5220	EE	0.00	0	0	(53,185)	(53,185))
NET G	OVERNOR CH	IANGES	0.00	0	0	(53,185)	(53,185))
GOVERNOR'S REC	OMMENDED	CORE						
		PS	68.80	1,014,206	2,033,599	629,435	3,677,240)
		EE	0.00	153,118	1,358,391	2,241,310	3,752,819)
		PD	0.00	1,847,949	18,883,600	1,000	20,732,549)
		Total	68.80	3,015,273	22,275,590	2,871,745	28,162,608	}

MISSOURI DEPARTMENT OF PUBLIC SAFETY

DECISION ITEM SUMMARY

Budget Unit	<u> </u>			-				
Decision Item	FY 2016	FY 2016	FY 2017	FY 2017	FY 2018	FY 2018	FY 2018	FY 2018
Budget Object Summary	ACTUAL	ACTUAL	BUDGET	BUDGET	DEPT REQ	DEPT REQ	GOV REC	GOV REC
Fund	DOLLAR	FTE	DOLLAR	FTE	DOLLAR	FTE	DOLLAR	FTE
DIRECTOR - ADMIN								
CORE								
PERSONAL SERVICES								
GENERAL REVENUE	889,101	16.62	1,012,605	20.22	1,014,206	20.22	1,014,206	20.22
DEPT OF PUBLIC SAFETY - JAIBG	6,967	0.16	1,607	0.70	1,607	0.00	1,607	0.00
DEPT PUBLIC SAFETY	343,686	8.72	474,515	8.01	474,515	8.71	474,515	8.71
DPS-FED-HOMELAND SECURITY	856,248	16.38	1,289,561	20.75	1,244,369	19.75	1,244,369	19.75
JUSTICE ASSISTANCE GRANT PROGR	243,334	6.09	313,108	6.26	313,108	6.26	313,108	6.26
SERVICES TO VICTIMS	41,573	1.17	71,465	0.40	71,465	0.40	71,465	0.40
CRIME VICTIMS COMP FUND	408,815	12.49	467,692	12.46	467,692	12.46	467,692	12.46
MODEX	70,008	1.00	90,278	1.00	90,278	1.00	90,278	1.00
TOTAL - PS	2,859,732	62.63	3,720,831	69.80	3,677,240	68.80	3,677,240	68.80
EXPENSE & EQUIPMENT								
GENERAL REVENUE	117,232	0.00	152,803	0.00	153,118	0.00	153,118	0.00
DEPT OF PUBLIC SAFETY - JAIBG	2,110	0.00	905	0.00	905	0.00	905	0.00
DEPT PUBLIC SAFETY	158,428	0.00	712,286	0.00	719,786	0.00	719,786	0.00
DPS-FED-HOMELAND SECURITY	220,442	0.00	545,400	0.00	537,900	0.00	537,900	0.00
JUSTICE ASSISTANCE GRANT PROGR	29,943	0.00	99,800	0.00	99,800	0.00	99,800	0.00
SERVICES TO VICTIMS	3,043	, 0.00	15,042	0.00	10,042	0.00	10,042	0.00
CRIME VICTIMS COMP FUND	1,399,481	0.00	1,506,453	0.00	1,506,453	0.00	1,453,268	0.00
ANTITERRORISM	3,525	0.00	10,000	0.00	15,000	0.00	15,000	0.00
MOSMART	5	0.00	0	0.00	0	0.00	0	0.00
MODEX	596,622	0.00	763,000	0.00	763,000	0.00	763,000	0.00
TOTAL - EE	2,530,831	0.00	3,805,689	0.00	3,806,004	0.00	3,752,819	0.00
PROGRAM-SPECIFIC								
GENERAL REVENUE	1,414,455	0.00	1,849,865	0.00	1,847,949	0.00	1,847,949	0.00
DEPT PUBLIC SAFETY	1,011,443	0.00	2,459,000	0.00	2,459,000	0.00	2,459,000	0.00
DPS-FED-HOMELAND SECURITY	12,406,634	0.00	21,574,600	0.00	16,424,600	0.00	16,424,600	0.00
MO CRIME PREVENT INFO & PROG	0	0.00	1,000	0.00	1,000	0.00	1,000	0.00
TOTAL - PD	14,832,532	0.00	25,884,465	0.00	20,732,549	0.00	20,732,549	0.00
TOTAL	20,223,095	62.63	33,410,985	69.80	28,215,793	68.80	28,162,608	68.80

Interop Staff - Fund Switch - 1812001

PERSONAL SERVICES

1/27/17 14:59

im_disummary

MISSOLIDI	DEPARTMENT	OF DURI I	COAFETY
コカリンシのハロスエ	LICEARINGENI	VIC ELIDLE	LAMEELL

DECISION ITEM SUMMARY

Budget Unit								
Decision Item	FY 2016	FY 2016	FY 2017	FY 2017	FY 2018	FY 2018	FY 2018	FY 2018
Budget Object Summary	ACTUAL	ACTUAL	BUDGET	BUDGET	DEPT REQ	DEPT REQ	GOV REC	GOV REC
Fund	DOLLAR	FTE	DOLLAR	FTE	DOLLAR	FTE	DOLLAR	FTE
DIRECTOR - ADMIN								
Interop Staff - Fund Switch - 1812001								
PERSONAL SERVICES								
GENERAL REVENUE	(0.00	0	0.00	156,678	3.00	150,144	4.00
TOTAL - PS		0.00	0	0.00	156,678	3.00	150,144	4.00
EXPENSE & EQUIPMENT								
GENERAL REVENUE	(0.00	0	0.00	14,880	0.00	22,660	0.00
TOTAL - EE		0.00	0	0.00	14,880	0.00	22,660	0.00
TOTAL		0.00	0	0.00	171,558	3.00	172,804	4.00
POST Staff - 1812003								
PERSONAL SERVICES								
GENERAL REVENUE		0.00	0	0.00	0	0.00	115,290	3.00
TOTAL - PS		0.00	0	0.00	0	0.00	115,290	3.00
EXPENSE & EQUIPMENT								
GENERAL REVENUE		0.00	0	0.00	0	0.00	29,205	0.00
TOTAL - EE	1	0.00	0	0.00	0	0.00	29,205	0.00
TOTAL		0.00	0	0.00	0	0.00	144,495	3.00
Victims of Crime Act Staff - 1812004								•
PERSONAL SERVICES								
DEPT PUBLIC SAFETY		0.00	0	0.00	0	0.00	110,772	3.00
TOTAL - PS		0.00	0	0.00	0	0.00	110,772	3.00
EXPENSE & EQUIPMENT								
DEPT PUBLIC SAFETY		0.00	0	0.00	0	0.00	38,269	0.00
TOTAL - EE		0.00	0	0.00	0	0.00	38,269	0.00
TOTAL		0.00	0	0.00	0	0.00	149,041	3.00
GRAND TOTAL	\$20,223,09	5 62.63	\$33,410,985	69.80	\$28,387,351	71.80	\$28,628,948	78.80

im_disummary

FLEXIBILITY REQUEST FORM

BUDGET UNIT NAME: DIRECTOR ADMIN HOUSE BILL SECTION: 8.005 DIVISION: Office of the Director 1. Provide the amount by fund of personal service flexibility and the amount by fund of expense and equipment flexibility you are requesting in dollar and percentage terms and explain why the flexibility is needed. If flexibility is being requested among divisions, provide the amount by fund of flexibility you are requesting in dollar and percentage terms and explain why the flexibility is needed. DEPARTMENT REQUEST SOVERNOR'S RECOMMENDATION Provided that not more than 25% flexibility is allowed between personal service and expense & equipment, and not more than 25% flexibility is allowed between divisions within the department, and not more than 10% flexibility is allowed to reallocation of personal service and expense & equipment between executive branch departments provided that the total fre for the state does not increase. 2. Estimate how much flexibility will be used for the budget year. How much flexibility was used in the Prior Year Budget and the Current Year Budget? Please specify the amount. CURRENT YEAR PRIOR YEAR SESTIMATED AMOUNT OF ESTIMATED AMOUNT OF FLEXIBILITY THAT WILL BE USED None None None None None CURRENT YEAR ESTIMATED AMOUNT OF FLEXIBILITY THAT WILL BE USED None None None CURRENT YEAR ESTIMATED AMOUNT OF FLEXIBILITY THAT WILL BE USED None None CURRENT YEAR ESTIMATED AMOUNT OF FLEXIBILITY THAT WILL BE USED None None	BUDGET UNIT NUMBER:	81313C		DEPARTMENT:	Public Safety			
HOUSE BILL SECTION: 8.005 DIVISION: Office of the Director 1. Provide the amount by fund of personal service flexibility and the amount by fund of expense and equipment flexibility you are requesting in dollar and percentage terms and explain why the flexibility is needed. If flexibility is being requested among divisions, provide the amount by fund of flexibility you are requesting in dollar and percentage terms and explain why the flexibility is needed. DEPARTMENT REQUEST DEPARTMENT REQUEST SOVERNOR'S RECOMMENDATION Provided that not more than 25% flexibility is allowed between personal service and expense & equipment, and not more than 10% flexibility is allowed to reallocation of personal service and expense & equipment between executive branch departments provided that the total fle for the state does not increase. 2. Estimate how much flexibility will be used for the budget year. How much flexibility was used in the Prior Year Budget and the Current Year Budget? Please specify the amount. CURRENT YEAR PRIOR YEAR PRIOR YEAR ACTUAL AMOUNT OF FLEXIBILITY USED None None None None CURRENT YEAR BUDGET REQUEST ESTIMATED AMOUNT OF FLEXIBILITY THAT WILL BE USED None None None None CURRENT YEAR CURRENT YEAR CURRENT YEAR					,			
requesting in dollar and percentage terms and explain why the flexibility is needed. If flexibility is being requested among divisions, provide the amount by fund of flexibility you are requesting in dollar and percentage terms and explain why the flexibility is needed. DEPARTMENT REQUEST GOVERNOR'S RECOMMENDATION	HOUSE BILL SECTION:			DIVISION:	Office of the Director			
DEPARTMENT REQUEST None None None DEPARTMENT REQUEST OVERNOR'S RECOMMENDATION Provided that not more than 25% flexibility is allowed between personal service and expense & equipment, and not more than 10% flexibility is allowed to reallocation of personal service and expense & equipment, and not more than 10% flexibility is allowed to reallocation of personal service and expense & equipment between executive branch departments provided that the total fle for the state does not increase. 2. Estimate how much flexibility will be used for the budget year. How much flexibility was used in the Prior Year Budget and the Current Year Budget? Please specify the amount. CURRENT YEAR ESTIMATED AMOUNT OF FLEXIBILITY USED None None None None None CURRENT YEAR CURRENT YEAR BUDGET REQUEST ESTIMATED AMOUNT OF FLEXIBILITY THAT WILL BE USED None None None None CURRENT YEAR	1	•	_	_				
DEPARTMENT REQUEST Covering the provided that not more than 25% flexibility is allowed between personal service and expense & equipment, and not more than 10% flexibility is allowed to treallocation of personal service and expense & equipment, and not more than 10% flexibility is allowed to reallocation of personal service and expense & equipment between executive branch departments provided that the total fte for the state does not increase. 2. Estimate how much flexibility will be used for the budget year. How much flexibility was used in the Prior Year Budget and the Current Year Budget? Please specify the amount. Current Year Budget Request Estimated Amount of Estimated Amount of Flexibility That will be used Flexibility Flexibil		•		<u>-</u>	• • • • • • • • • • • • • • • • • • • •			
Provided that not more than 25% flexibility is allowed between personal service and expense & equipment, and not more than 25% flexibility is allowed between divisions within the department, and not more than 10% flexibility is allowed to reallocation of personal service and expense & equipment between executive branch departments provided that the total fte for the state does not increase. 2. Estimate how much flexibility will be used for the budget year. How much flexibility was used in the Prior Year Budget and the Current Year Budget? Please specify the amount. CURRENT YEAR PRIOR YEAR ACTUAL AMOUNT OF FLEXIBILITY USED None None None None None CURRENT YEAR BUDGET REQUEST ESTIMATED AMOUNT OF FLEXIBILITY THAT WILL BE USED FLEXIBILITY THAT WILL BE USED None None CURRENT YEAR	provide the amount by fund o	f flexibility you a	re requesting in dollar a	nd percentage te	rms and explain why the flexibility is needed.			
and expense & equipment, and not more than 25% flexibility is allowed between divisions within the department, and not more than 10% flexibility is allowed to reallocation of personal service and expense & equipment between executive branch departments provided that the total fte for the state does not increase. 2. Estimate how much flexibility will be used for the budget year. How much flexibility was used in the Prior Year Budget and the Current Year Budget? Please specify the amount. PRIOR YEAR	DEPAR	TMENT REQUEST			GOVERNOR'S RECOMMENDATION			
and expense & equipment, and not more than 25% flexibility is allowed between divisions within the department, and not more than 10% flexibility is allowed to reallocation of personal service and expense & equipment between executive branch departments provided that the total fte for the state does not increase. 2. Estimate how much flexibility will be used for the budget year. How much flexibility was used in the Prior Year Budget and the Current Year Budget? Please specify the amount. PRIOR YEAR				Provided that not m	nore than 25% flexibility is allowed between personal service			
divisions within the department, and not more than 10% flexibility is allowed to reallocation of personal service and expense & equipment between executive branch departments provided that the total fte for the state does not increase. 2. Estimate how much flexibility will be used for the budget year. How much flexibility was used in the Prior Year Budget and the Current Year Budget? Please specify the amount. Current Year Prior Year Budget and the Current Prior Year Budget and the Current Budget? Please specify the amount. Current Year Prior Year Budget and the Current Budget and the Current Prior Year Budget and the Current Prior Year Budget and the Current Budget? Please specify the amount. Current Year Prior Year Budget and the Current Prior Year Budget And The Year Bud		None	I I	·				
reallocation of personal service and expense & equipment between executive branch departments provided that the total fte for the state does not increase. 2. Estimate how much flexibility will be used for the budget year. How much flexibility was used in the Prior Year Budget and the Current Year Budget? Please specify the amount. PRIOR YEAR		None	[]					
branch departments provided that the total fte for the state does not increase. 2. Estimate how much flexibility will be used for the budget year. How much flexibility was used in the Prior Year Budget and the Current Year Budget? Please specify the amount. CURRENT YEAR			I I		•			
Year Budget? Please specify the amount. CURRENT YEAR PRIOR YEAR ACTUAL AMOUNT OF FLEXIBILITY USED None None None PRIOR YEAR ESTIMATED AMOUNT OF FLEXIBILITY THAT WILL BE USED None None None CURRENT YEAR BUDGET REQUEST ESTIMATED AMOUNT OF FLEXIBILITY THAT WILL BE USED None None CURRENT YEAR CURRENT YEAR								
Year Budget? Please specify the amount. CURRENT YEAR PRIOR YEAR ACTUAL AMOUNT OF FLEXIBILITY USED None None None PRIOR YEAR ESTIMATED AMOUNT OF FLEXIBILITY THAT WILL BE USED None None None CURRENT YEAR BUDGET REQUEST ESTIMATED AMOUNT OF FLEXIBILITY THAT WILL BE USED None None CURRENT YEAR CURRENT YEAR	2 Estimate how much flevibi	lity will be used:	for the hudget year. How	w much flevihility	was used in the Prior Veer Budget and the Current			
PRIOR YEAR ACTUAL AMOUNT OF FLEXIBILITY USED None None None None PRIOR YEAR ESTIMATED AMOUNT OF FLEXIBILITY THAT WILL BE USED None None None None CURRENT YEAR BUDGET REQUEST ESTIMATED AMOUNT OF FLEXIBILITY THAT WILL BE USED FLEXIBILITY THAT WILL BE USED None None CURRENT YEAR CURRENT YEAR			ioi tile budget year. Hot	w illucii liexibility	was used in the Phor rear budget and the Current			
PRIOR YEAR ACTUAL AMOUNT OF FLEXIBILITY USED None None None None PRIOR YEAR ESTIMATED AMOUNT OF FLEXIBILITY THAT WILL BE USED FLEXIBILITY THAT WILL BE USED None CURRENT YEAR CURRENT YEAR	Land Budget. Trouse speeling	the amount.						
ACTUAL AMOUNT OF FLEXIBILITY USED None					·			
None None None 3. Please explain how flexibility was used in the prior and/or current years. PRIOR YEAR CURRENT YEAR		NI ITY HOED						
3. Please explain how flexibility was used in the prior and/or current years. PRIOR YEAR CURRENT YEAR	ACTUAL AMOUNT OF FLEXIE	SILIT USED	FLEXIBILITY IMAL W	ILL BE 02ED	FLEXIBILITY THAT WILL BE USED			
3. Please explain how flexibility was used in the prior and/or current years. PRIOR YEAR CURRENT YEAR								
PRIOR YEAR CURRENT YEAR	None		None		None			
PRIOR YEAR CURRENT YEAR								
PRIOR YEAR CURRENT YEAR	3 Please explain how flexibility	was used in the nr	ior and/or current years					
	or reads explain new nextonity	was asca in the pr	ior anaror carrent years.					
EXPLAIN ACTUAL USE EXPLAIN PLANNED USE	EXPL	AIN ACTUAL USE			EXPLAIN PLANNED USE			
None		None		None				
					110110			

Budget Unit	FY 2016	FY 2016	FY 2017	FY 2017	FY 2018	FY 2018	FY 2018	FY 2018
Decision Item	ACTUAL	ACTUAL	BUDGET	BUDGET	DEPT REQ	DEPT REQ	GOV REC	GOV REC
Budget Object Class	DOLLAR	FTE	DOLLAR	FTE	DOLLAR	FTE	DOLLAR	FTE
DIRECTOR - ADMIN								
CORE								
ADMIN OFFICE SUPPORT ASSISTANT	11,817	0.37	0	0.00	0	0.00	0	0.00
OFFICE SUPPORT ASSISTANT	23,160	1.00	22,973	1.00	22,973	1.00	22,973	1.00
SR OFFICE SUPPORT ASSISTANT	37,850	1.46	68,368	2.00	68,714	2.00	68,714	2.00
ACCOUNTANT II	73,716	1.91	85,859	2.25	85,859	2.25	85,859	2.25
ACCOUNTING SPECIALIST I	10,293	0.26	0	0.00	0	0.00	0	0.00
MANAGEMENT ANALYSIS SPEC I	40,380	1.00	41,180	1.00	41,180	1.00	41,180	1.00
PLANNER I	7,280	0.21	37,087	1.00	0	0.00	0	0.00
PLANNER II	0	0.00	41,211	1.00	41,211	1.00	41,211	1.00
INVESTIGATOR II	37,548	1.00	38,527	1.00	39,453	1.00	39,453	1.00
INVESTIGATOR III	40,380	1.00	41,180	1.00	42,420	1.00	42,420	1.00
FISCAL & ADMINISTRATIVE MGR B2	61,692	1.00	62,926	1.00	64,816	1.00	64,816	1.00
HUMAN RESOURCES MGR B1	61,692	1.00	62,926	1.00	64,816	1.00	64,816	1.00
PUBLIC SAFETY MANAGER BAND 1	61,692	1.00	62,926	1.00	62,926	1.00	62,926	1.00
PUBLIC SAFETY MANAGER BAND 2	179,790	2.91	248,453	3.00	251,560	3.00	251,560	3.00
PUBLIC SAFETY PROG REP I	110,451	3.56	26,991	0.00	26,991	0.00	26,991	0.00
PUBLIC SAFETY PROG REP II	273,195	7.51	364,897	12.00	366,498	12.00	366,498	12.00
PUBLIC SAFETY PROG SPEC	226,287	5.54	323,835	6.00	323,835	6.00	323,835	6.00
PROCESSING TECHNICIAN I	60,081	2.52	0	0.00	0	0.00	0	0.00
PROCESSING TECHNICIAN II	75,256	2.79	144,513	5.00	144,513	5.00	144,513	5.00
PROCESSING TECHNICIAN III	29,004	1.00	33,646	1.00	33,646	1.00	33,646	1.00
PROCESSING TECHNICIAN SUPV	32,628	1.00	31,597	1.00	31,597	1.00	31,597	1.00
STATE DEPARTMENT DIRECTOR	83,669	0.69	89,628	1.00	89,628	1.00	89,628	1.00
DESIGNATED PRINCIPAL ASST DEPT	125,148	1.78	256,596	4.00	256,596	4.00	256,596	4.00
PROJECT SPECIALIST	15,353	0.28	26,785	0.40	26,785	0.40	26,785	0.40
PROGRAM SPECIALIST	31,842	0.60	92,719	1.20	92,719	1.20	92,719	1.20
LEGAL COUNSEL	24,369	0.25	23,571	1.00	23,571	1.00	23,571	1.00
CLERK	18,598	0.71	75,124	0.00	75,124	0.00	75,124	0.0
ACCOUNTANT	9,900	0.19	0	0.00	0	0.00	0	0.0
MISCELLANEOUS TECHNICAL	8,932	0.20	0	0.00	0	0.00	0	0.0
MISCELLANEOUS PROFESSIONAL	102,724	1.90	103,019	1.50	103,019	1.50	103,019	1.5
SPECIAL ASST PROFESSIONAL	887,484	15.33	1,145,007	17.45	1,127,503	17.45	1,127,503	17.4
SPECIAL ASST TECHNICIAN	46,980	1.00	47,940	1.00	47,940	1.00	47,940	1.0

1/27/17 17:23 im_didetail

Page 1 of 130

MISSOURI DEPARTMENT OF PU	FY 2016	FY 2016	FY 2017	FY 2017	FY 2018	FY 2018	PY 2018	FY 2018
Decision Item	ACTUAL	ACTUAL	BUDGET	BUDGET	DEPT REQ	DEPT REQ	GOV REC	GOV REC
_ + + + + + + + + + + + + + + + + + + +			DOLLAR	FTE			DOLLAR	
Budget Object Class	DOLLAR	FTE	DOLLAR	FIE	DOLLAR	FTE	DULLAR	FTE
DIRECTOR - ADMIN								
CORE								
SPECIAL ASST OFFICE & CLERICAL	23,273	0.83	43,269	1.00	43,269	1.00	43,269	1.00
LABORER	27,268	0.83	30,824	0.00	30,824	0.00	30,824	0.00
OTHER	0	0.00	47,254	0.00	47,254	0.00	47,254	0.00
TOTAL - PS	2,859,732	62.63	3,720,831	69.80	3,677,240	68.80	3,677,240	68.80
TRAVEL, IN-STATE	44,563	0.00	97,310	0.00	76,838	0.00	76,838	0.00
TRAVEL, OUT-OF-STATE	46,035	0.00	62,274	0.00	59,274	0.00	59,274	0.00
FUEL & UTILITIES	0	0.00	2,200	0.00	2,200	0.00	2,200	0.00
SUPPLIES	94,678	0.00	202,565	0.00	214,650	0.00	214,650	0.00
PROFESSIONAL DEVELOPMENT	25,563	0.00	51,727	0.00	52,477	0.00	52,477	0.00
COMMUNICATION SERV & SUPP	63,489	0.00	67,917	0.00	68,332	0.00	68,332	0.00
PROFESSIONAL SERVICES	751,408	0.00	1,085,053	0.00	1,034,103	0.00	1,034,103	0.00
HOUSEKEEPING & JANITORIAL SERV	0	0.00	300	0.00	300	0.00	300	0.00
M&R SERVICES	1,269,033	0.00	1,841,670	0.00	1,871,370	0.00	1,818,185	0.00
COMPUTER EQUIPMENT	16,654	0.00	9,505	0.00	9,505	0.00	9,505	0.00
MOTORIZED EQUIPMENT	0	0.00	201	0.00	201	0.00	201	0.00
OFFICE EQUIPMENT	23,308	0.00	22,040	0.00	22,040	0.00	22,040	0.00
OTHER EQUIPMENT	195,404	0.00	122,253	0.00	153,718	0.00	153,718	0.00
PROPERTY & IMPROVEMENTS	0	0.00	206,200	0.00	206,200	0.00	206,200	0.00
BUILDING LEASE PAYMENTS	420	0.00	101	0.00	423	0.00	423	0.00
EQUIPMENT RENTALS & LEASES	0	0.00	9,551	0.00	9,551	0.00	9,551	0.00
MISCELLANEOUS EXPENSES	276	0.00	24,822	0.00	24,822	0.00	24,822	0.00
TOTAL - EE	2,530,831	0.00	3,805,689	0.00	3,806,004	0.00	3,752,819	0.00
PROGRAM DISTRIBUTIONS	14,832,532	0.00	25,884,465	0.00	20,732,549	0.00	20,732,549	0.00

1/27/17 17:23 im_didetail

GRAND TOTAL

TOTAL - PD

Page 2 of 130

0.00

68.80

20.22

34.72

13.86

25,884,465

\$33,410,985

\$3,015,273

\$27,470,782

\$2,924,930

0.00

69.80

20.22

35.72

13.86

20,732,549

\$28,215,793

\$3,015,273

\$22,275,590

\$2,924,930

0.00

68.80

20.22

34.72

13.86

20,732,549

\$28,162,608

\$3,015,273

\$2,871,745

\$22,275,590

0.00

62.63

16.62

31.35

14.66

14,832,532

\$20,223,095

\$2,420,788

\$15,279,235

\$2,523,072

GENERAL REVENUE

FEDERAL FUNDS

OTHER FUNDS

Department of Public Safety	
Missouri Office for Victims of Crimes	
Program is found in the following core budget(s): Administration	1

1. What does this program do?

In an effort to better inform victims of their rights, reduce the trauma to victims, and train personnel in dealing with victims, the Missouri Office for Victims of Crime will develop multiple levels of coordination. This includes training personnel by means of the Missouri Victim Services Academy and resource referral, in not only dealing with the psychological, physical, and practical issues associated with victimization but also in comprehensive knowledge of victims rights and notification of the victim by the criminal justice system. In an effort to reduce the trauma to the victim, funding will be provided on a competitive basis, to non-profit and governmental agencies through state and federal grant programs for which we are the administrative agency. These grant programs include the following: STOP Violence Against Women (VAWA), Victims of Crime (VOCA), and State Services to Victims Fund (SSVF). As we seek to better inform victims of their rights, county and municipal agencies throughout the state will be trained in the use of the Missouri Victim Automated Notification System (MoVANS); and databases will be used to best inform victims of services available. It is also the purpose of the office to encourage cohesive information, sharing, and training through a variety of programs.

Missouri Office for Victims of Crime (MOVC) provides guidance to non-for-profit agencies, local and state governments on practices and policies that impact crime victims and provides funding, training, and consultation to help communities develop programs to serve crime victims. This activity also includes assisting victims who encounter difficulty accessing services or who believe they have been deprived of their statutory or constitutional rights. Additional activities include notification and assistance to victims whose offenders are scheduled to be released from custody or have an upcoming court hearing, or informing them the service status of their Protection Order.

MOVC staff provides individual and system support for crime victims. Individual victims may receive information, referral and assistance in accessing benefits or services, and support for their constitutional rights. Systems serving crime victims benefit from MOVC representation of their interests at the state level. Those interests include laws, policies, and funding that impact the development or enhancement of victim services at the community level.

2. What is the authorization for this program, i.e., federal or state statute, etc.? (Include the federal program number, if applicable.)

RSMo 650.310, July 2001

3. Are there federal matching requirements? If yes, please explain.

NO

4. Is this a federally mandated program? If yes, please explain.

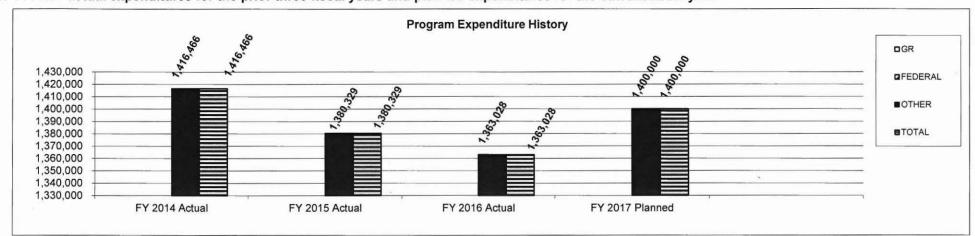
NO

Department of Public Safety

Missouri Office for Victims of Crimes

Program is found in the following core budget(s): Administration


5. Provide actual expenditures for the prior three fiscal years and planned expenditures for the current fiscal year.

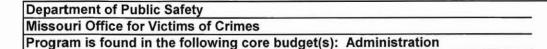


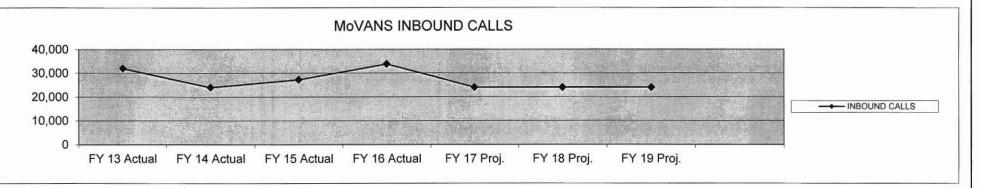
6. What are the sources of the "Other" funds?

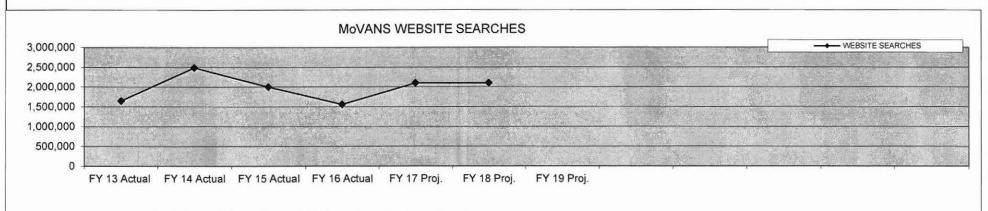
Crime Victims Compensation (0681)

7a. Provide an effectiveness measure.









Registration = the number of people registered with MoVANS (VINE) to receive a notification on an offender.

Inbound Calls = the number of people that called into the MoVANS (VINE) System to get information on an offender or court event.

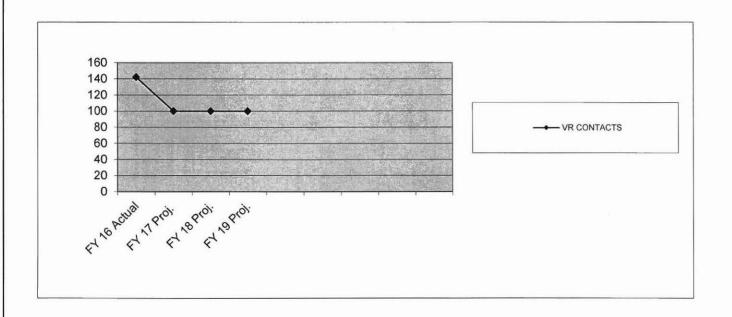
Website Searches = the number of people that used the web to access the MoVANS System to get information on an offender or court event.

Department of Public Safety

Missouri Office for Victims of Crimes

Program is found in the following core budget(s): Administration

Number of Victim Rights Complaints and Office Contacts



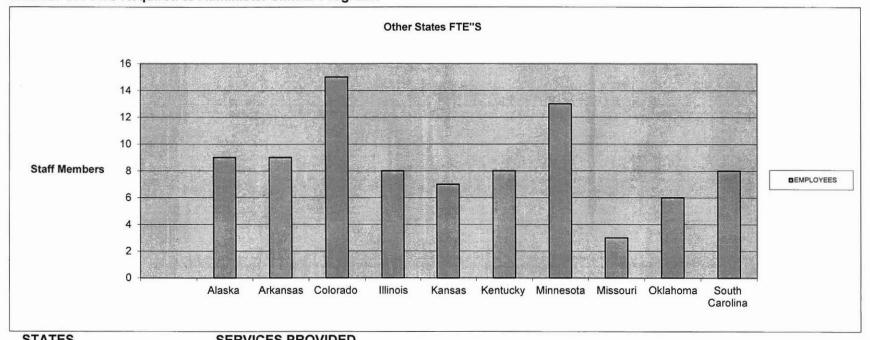
Department of Public Safety

Missouri Office for Victims of Crimes

Program is found in the following core budget(s): Administration

7b. Provide an efficiency measure.

Number of FTE's Required to Administer Similar Programs



STATES SERVICES PROVIDED

VINE, Advocacy in Court, Victim Rights Compliance Alaska

Arkansas VINE, Advocacy in Court,

Colorado Policy, Training, Education, Victim Service Grants, Data Collection, and Crime Victim Rights Compliance

VINE, Referral, Training and Education *Cook County not included in Employees section, they have 35 employees* Illinois

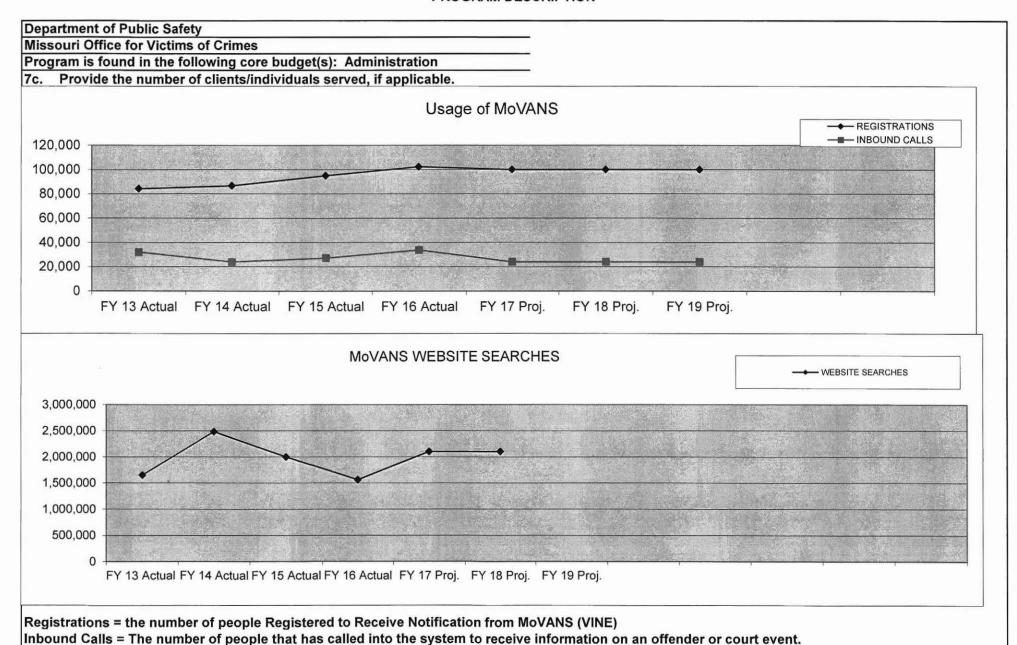
Victim advocacy, Referrals, Education Kansas

VINE, Referrals, Hotline, Education, Victim Rights Compliance Kentucky

VINE, Referrals, Crime Victim Compensation, Victim Rights Compliance Minnesota

VINE, Referrals, Policy, Training, Education, Victim Rights Compliance, Data Collection, State Liaison Missouri

Referrals, Advocacy in Court, Crime Victim Compensation Oklahoma South Carolina VINE, Referrals, State Liaison, Victim Rights Compliance



Department of Public Safety	
Peace Officer Standards and Training Program	
Program is found in the following core budget(s): Administration	

1. What does this program do?

The Department of Public Safety's Peace Officer Standards and Training (POST) Program is a regulatory program that is responsible for the licensing of peace officers, reserve peace officers, basic training instructors, basic training curriculum, basic training centers and continuing law enforcement education training providers. The POST Program has an unpaid eleven member commission appointed by the Governor that is responsible for determining the basic and continuing education training standards of all licensed peace officers and reserve peace officers. The POST Program is responsible for investigating complaints against licensed peace officers, instructors, basic training centers and continuing education providers. The POST Program administers the POST Commission training fund which provides a mechanism for paying the costs of continuing law enforcement education training for Missouri's 17,198 licensed and commissioned officers. The POST Program also reviews continuing education courses submitted by law enforcement agencies and unlicensed training providers.

- 2. What is the authorization for this program, i.e., federal or state statute, etc.? (Include the federal program number, if applicable.)
 Chapter 590 of the Revised Statutes of Missouri
- 3. Are there federal matching requirements? If yes, please explain.

No

4. Is this a federally mandated program? If yes, please explain.

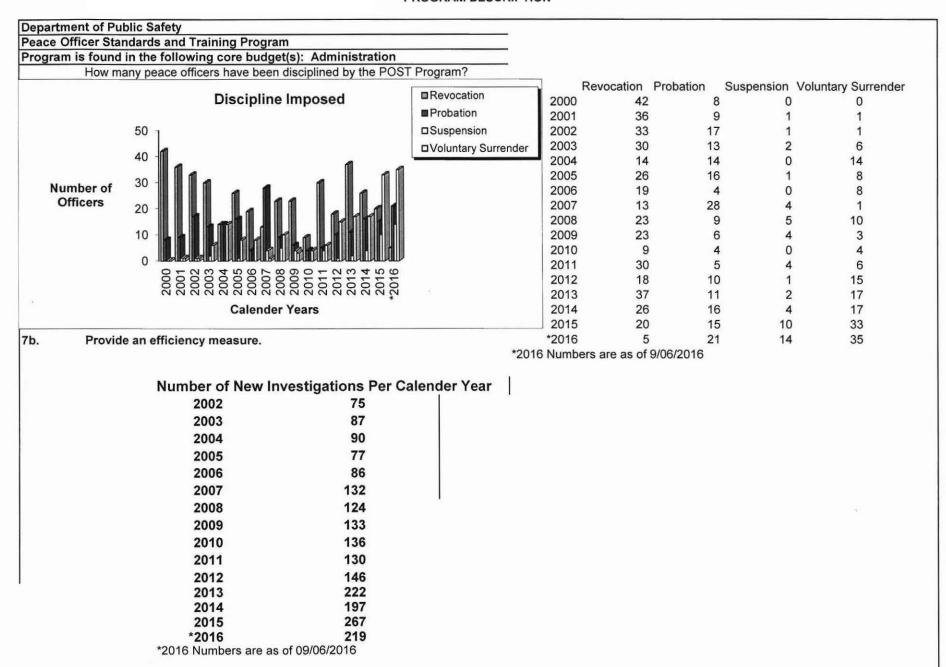
In 1967, the President's Commission on Law Enforcement and the Administration of Justice recommended that each state establish a Peace Officer Standards and Training (POST) Commission. At that time, seventeen states had already established POST bodies. Forty-nine states had them by 1981 and all states but Hawaii continue to maintian them.

5. Provide actual expenditures for the prior three fiscal years and planned expenditures for the current fiscal year. **GR Program Expenditure History** DFEDERAL 302,000 302,000 ■ OTHER 350,000 287.484 287.484 BTOTAL 300,000 234,419 234,419 **GR** 219,534 219,534 250,000 **Ø**FEDERAL 200,000 150,000 100,000 50,000 FY 2014 Actual FY 2015 Actual FY 2016 Actual FY 2017 Planned

Š.	What are	the	sources	of the	"Other	" funds?	?

N/A

Provide an effectiveness measure.



	ent of Public Safety		
Peace Off	Peace Officer Standards and Training Program		
Program i	is found in the following core budget(s): Administration		
7c.	Provide the number of clients/individuals served, if applicable.		
	As of September 6, 2016, there are 17,198 licensed and commissioned peace officers; there are 2,662 actively licensed basic training instructors; there are nineteen licensed basic training centers and an additional nine licensed in-state continuing education providers; and there are currently 189 peace officer investigative cases, 174 pending cases filed with the AG, and 22 peace officer applicant cases managed by the POST Program. The activites of the POST Program clearly have a direct impact upon the quality of law enforcement in Missouri and ultimately the safety of all Missourians.		
7d.	Provide a customer satisfaction measure, if available. N/A		
1			
l			

Department MO DPS Office of the Director	HB Section(s): 8.005
Program Name MO Interoperability Office	
Program is found in the following core budget(s):	

1. What does this program do?

See supplemental documentation

Administrates, Operates, Maintains MOSWIN - Missouri Statewide Interoperability Network. MOSWIN is the common radio platform for approximately 1,200 fire, police and emgergency medical response agencies totally over 32,000 radios. MIC provides day-to-day network operational functions, maintaince, agency provisioning, training and technical assistance. MIC is the primary ESF-2 staff for MO SEMA during emergency declarations. The MIC facilitates the US Dept of Commerce, NTIA, State and Local Implementation Planning Grant. SLIGP is a planning grant designed to educate MO public safety stakeholders about FirstNet, the national public safety broadband network.

MIC supports the MO OHS regionalization program through supporting training and technical assistance and prepareness planning to the UASIs, 9 RHSOC regions, HSAC, Additionally, MIC facilitates the MO DPS communications conferences and is key contributor to the SEMA conference.

regions, HSAC. Additionally, MIC faciliatates the MO DPS communications conferences and is key contributor to the SEMA conference.

2. What is the authorization for this program, i.e., federal or state statute, etc.? (Include the federal program number, if applicable.)

FEDERAL COMMUNICATIONS COMMISSION 47 CFR Part 90

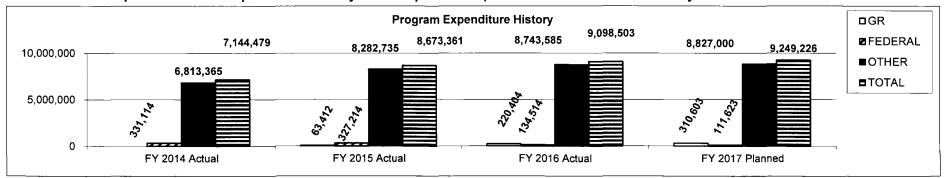
3. Are there federal matching requirements? If yes, please explain.

Νo

4. Is this a federally mandated program? If yes, please explain.

FCC Narrowbanding Mandate

5. Provide actual expenditures for the prior three fiscal years and planned expenditures for the current fiscal year.



6. What are the sources of the "Other " funds?

Highway

Department MO DPS Office of the Director	HB Section(s): 8.005
Program Name MO Interoperability Office	
Program is found in the following core budget(s):	

7a. Provide an effectiveness measure.

MOSWIN - system avalability for users

SLIGP - meeting in the grant deliverables/milestones withhin the program period of performance

HSGP - meeting the grant deliverables/milestones within the program period of performance

7b. Provide an efficiency measure.

MOSWIN - system membership/user growth in relationship to zero increase in operating budget/staffing.

SLIGP - meeting in the grant deliverables/milestones withhin the program period of performance

HSGP - meeting the grant deliverables/milestones within the program period of performance

7c. Provide the number of clients/individuals served, if applicable.

		Agencies	Agencies	
	Agencies	Type 1	Type 2	Radios
2013	709	93	616	19,334
2014	931	119	812	26,042
2015	1035	142	893	33,198
2016	1145	150	995	35,168

7d. Provide a customer satisfaction measure, if available.

N/A

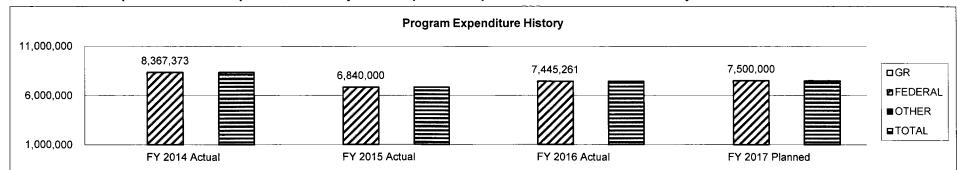
Department: Department of Public Safety - Office of Homeland Security	HB Section(s): 8.005
Program Name: Homeland Security Grant Program	
Program is found in the following core budget(s): DPS/OHS	

1. What does this program do?

The primary purpose is to enhance the ability of the State and local governments to prepare, prevent, respond to, and recover from terrorist attacks and other disasters. The Homeland Security Grant Program (HSGP) is the primary funding mechanism for building and sustaining national preparedness capabilities. HSGP is comprised of three separate grant programs, (State Homeland Security Grant Program, Urban Area Security Initiative (UASI), and Urban Area Security Initiative Nonprofit Security Grant Program (NSGP).

This core assistance program provides funds to build capabilities at the state and local levels and to implement the goals and objectives included in the state homeland strategy and initiatives in the State Preparedness Report. Consistent with the implementing recommendations of the 9/11 Act of 2007 (Public Law 110-53) 9/11 Act.

- 2. What is the authorization for this program, i.e., federal or state statute, etc.? (Include the federal program number, if applicable.)
 The Homeland Security Act of 2002 (Public Law 107-296), as amended by section 101 of the Implementing Recommendations of the 9/11 Comission Act of 2003 (Public Law 113.6)
- 3. Are there federal matching requirements? If yes, please explain.
- 4. Is this a federally mandated program? If yes, please explain.
- 5. Provide actual expenditures for the prior three fiscal years and planned expenditures for the current fiscal year.



6. What are the sources of the "Other" funds? N/A

Department: Departm	ent of Public Safety	y - Office of Homeland Security

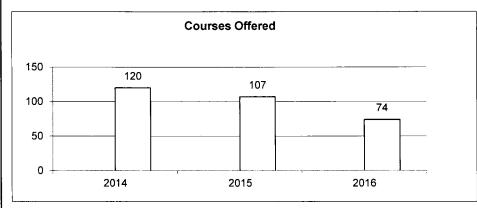
HB Section(s): 8

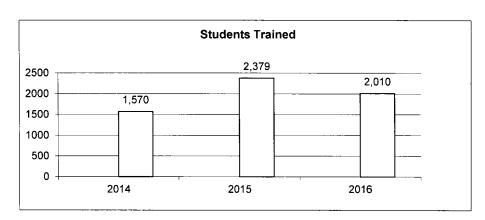
8.005

Program Name: Homeland Security Grant Program

Program is found in the following core budget(s): DPS/OHS

7a. Provide an effectiveness measure.





Training is made available through the State Emergency Managment Agency (SEMA) for state and local government personnel for all hazards training that includes courses on incident command, and the federally mandated National Incident Managment System (NIMS) courses required for grant eligibility. Course topics include healthcare leadership, first responder operations and terrorism awareness, etc.

7b. Provide an efficiency measure.

N/A

HB Section(s):

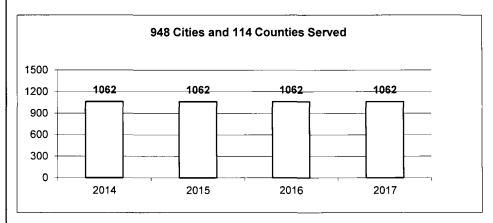
8.005

Department: Department of Public Safety - Office of Homeland Security

Program Name: Homeland Security Grant Program

Program is found in the following core budget(s): DPS/OHS

7c. Provide the number of clients/individuals served, if applicable.



7d. Provide a customer satisfaction measure, if available. N/A

Department of Public Safety	HB Section(s):	8.005
Program Name - Missouri Law Enforcement Data Exchange (MoDEx)		
Program is found in the following core budget(s):		

1. What does this program do?

The funding maintains the Missouri Data Exchange (MoDEx) Program within the Missouri Department of Public Safety and provides for the ongoing development and sustainment of the exchange system. The MoDEx Program provides secure law enforcement information sharing services statewide in support of local, county and state level agencies. The program focus is on meeting strategic goals for improving, automating, and standardizing the exchange of justice information between various disparate systems to promote the development of a secure Missouri Information Sharing Environment.

2. What is the authorization for this program, i.e., federal or state statute, etc.? (Include the federal program number, if applicable.)

The MoDEx fund was created by Section 488.5320 RSMo and statuatory authority for administration of the fund is the Peace Officers Standards and Training Commission (POST) as established in Section 590.12. The MoDEx Program was created under the authority of the Criminal Records and Justice Information Advisory Committee established under Section 43.518 RSMo.

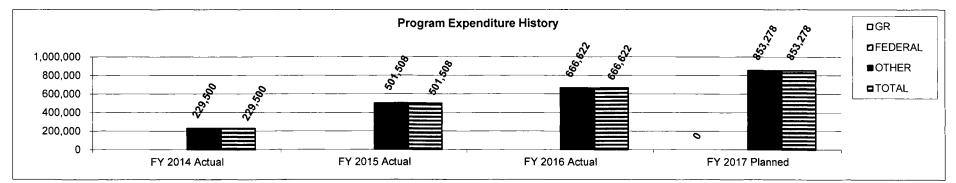
3. Are there federal matching requirements? If yes, please explain.

No.

4. Is this a federally mandated program? If yes, please explain.

No.

5. Provide actual expenditures for the prior three fiscal years and planned expenditures for the current fiscal year.



Department of Public Safety
Program Name - Missouri Law Enforcement Data Exchange (MoDEx)
Program is found in the following core budget(s):

6. What are the sources of the "Other" funds?

Court fees

7a. Provide an effectiveness measure.

Completed Agency Interfaces

Sharing Agreements

50

2009 2010 2011 2012 2013 2014 2015 2016

HB Section(s):

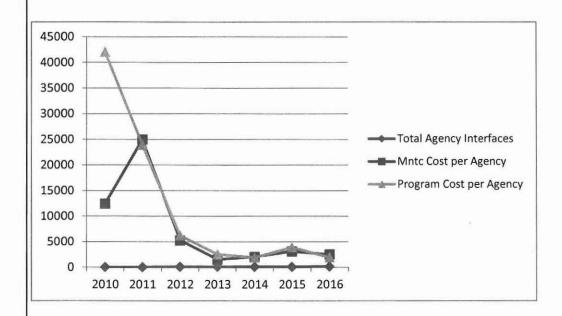
8.005

Department of Public Safety

Program Name - Missouri Law Enforcement Data Exchange (MoDEx)

Program is found in the following core budget(s):

7b. Provide an efficiency measure.



7c. Provide the number of clients/individuals served, if applicable.

7d. Provide a customer satisfaction measure, if available.

Department MO DPS Office of the Director	HB Section(s): 8.005
Program Name MO Interoperability Office	
Program is found in the following core budget(s):	·

1. What does this program do?

See supplemental documentation

Administrates, Operates, Maintains MOSWIN - Missouri Statewide Interoperability Network. MOSWIN is the common radio platform for approximately 1,200 fire, police and emgergency medical response agencies totally over 32,000 radios. MIC provides day-to-day network operational functions, maintaince, agency provisioning, training and technical assistance. MIC is the primary ESF-2 staff for MO SEMA during emergency declarations. The MIC facilitates the US Dept of Commerce, NTIA, State and Local Implementation Planning Grant. SLIGP is a planning grant designed to educate MO public safety stakeholders about FirstNet, the national public safety broadband network.

MIC supports the MO OHS regionalization program through supporting training and technical assistance and prepareness planning to the UASIs, 9 RHSOC

regions, HSAC. Additionally, MIC faciliatates the MO DPS communications conferences and is key contributor to the SEMA conference.

2. What is the authorization for this program, i.e., federal or state statute, etc.? (Include the federal program number, if applicable.)

FEDERAL COMMUNICATIONS COMMISSION 47 CFR Part 90

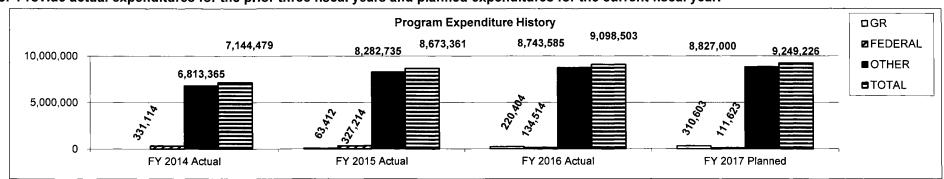
3. Are there federal matching requirements? If yes, please explain.

No

4. Is this a federally mandated program? If yes, please explain.

FCC Narrowbanding Mandate

5. Provide actual expenditures for the prior three fiscal years and planned expenditures for the current fiscal year.



6. What are the sources of the "Other " funds?

Highway

Department MO DPS Office of the Director	HB Section(s): 8.005
Program Name MO Interoperability Office	
Program is found in the following core budget(s):	_

7a. Provide an effectiveness measure.

MOSWIN - system avalability for users

SLIGP - meeting in the grant deliverables/milestones withhin the program period of performance

HSGP - meeting the grant deliverables/milestones within the program period of performance

7b. Provide an efficiency measure.

MOSWIN - system membership/user growth in relationship to zero increase in operating budget/staffing.

SLIGP - meeting in the grant deliverables/milestones withhin the program period of performance

HSGP - meeting the grant deliverables/milestones within the program period of performance

7c. Provide the number of clients/individuals served, if applicable.

		Agencies	Agencies	
	Agencies	Type 1	Type 2	Radios
2013	709	93	616	19,334
2014	931	119	812	26,042
2015	1035	142	893	33,198
2016	1145	150	995	35,168

7d. Provide a customer satisfaction measure, if available.

N/A

Departmen	t of Public Safety				В	udget Unit	81313C				
Division - C	Office of the Direct	or									
DI Name - I	nteroperability Ess	sential Staff F	und Switch [DI#1812001	H	B Section	8.005				
1. AMOUN	T OF REQUEST	 								 -	
	FY	2018 Budget	Request	•			FY 2018	Governor's	Recommend	dation	
	GR	Federal	Other	Total	E		GR	Federal	Other	Total E	
PS	156,678	0	0	156,678	P	S	150,144	0	0	150,144	
EE	14,880	0	0	14,880	El	E	22,660	0	0	22,660	
PSD	0	0	0	0	P:	SD	0	0	0	0	
TRF	0	0	0	0	TI	RF	0	0	0	0	
Total	171,558	0	0	171,558	To	otal	172,804	0	0	172,804	
FTE	3.00	0.00	0.00	3.00	F	TE	4.00	0.00	0.00	4.00	
Est. Fringe		. 0	0	73,697		st. Fringe	82,221	0	0	82,221	
_	ies budgeted in Hou	•		~	N	ote: Fringe	s budgeted in F	louse Bill 5 e	xcept for certa	ain fringes	
budgeted di	irectly to MoDOT, H	ighway Patrol,	and Conserv	⁄ation.	bı	udgeted dire	ectly to MoDOT	, Highway Pa	trol, and Cons	servation.	
Other Funds	S:				0	ther Funds:					
2. THIS RE	QUEST CAN BE CA	ATEGORIZED	AS:	-							
	New Legislation				New Program			X i	Fund Switch		
	Federal Mandate		_		Program Expar	nsion	_		Cost to Contin	nue	
	GR Pick-Up		_		Space Reques		_		Equipment Re	placement	
	Pay Plan		_		Other:						
3. WHY IS	THIS FUNDING NE	EDED? PRO	VIDE AN EX	PLANATIO	N FOR ITEMS (CHECKED I	N #2. INCLUD	E THE FEDE	RAL OR STA	ATE STATUTO	ORY OR
CONSTITU	TIONAL AUTHORIZ	ZATION FOR	THIS PROG	RAM.							
This decision	on item will fund swit	ch four key pe	rsonnel in the	e Missouri Ir	teroperability from	om Homela	nd Security to 0	General Reve	nue due to the	e loss of feder	al funds.
Their prim	ary duties include	supporting l	ocal and sta	ite agencie	s in their comr	nunication	ıs needs, anal	yzing data, p	roviding tra	ining and out	reach, and
updating N	MOSWIN informat	ion both in vi	irtual and p	rint medias	i .						
	esponsibilities by po re System Technicia		ctly with IT, r	adios, etc.							

RANK:	7	OF	27

Department of Public Safety	Budget Unit 81313C
Division - Office of the Director	
DI Name - Interoperability Essential Staff Fund Switch DI#1812001	HB Section 8.005

Network Data Analysis & Site loading

Network Management System Control Technician (Terminal)

Outreach Coordinator

A detailed list of the daily operations of each position is attached.

4. DESCRIBE THE DETAILED ASSUMPTIONS USED TO DERIVE THE SPECIFIC REQUESTED AMOUNT. (How did you determine that the requested number of FTE were appropriate? From what source or standard did you derive the requested levels of funding? Were alternatives such as outsourcing or automation considered? If based on new legislation, does request tie to TAFP fiscal note? If not, explain why. Detail which portions of the request are one-times and how those amounts were calculated.)

The amounts requested for these positions are based on actual salaries and expenditures from prior years.

GR DOLLARS 156,678	GR FTE 3.0	FED DOLLARS	FED FTE	OTHER DOLLARS	OTHER FTE	TOTAL DOLLARS	TOTAL FTE	One-Time DOLLARS	_
156,678	3.0							DOLLARS	E
						156,678	3.0		
						0	0.0		
156,678	3.0	0	0.0	0	0.0	156,678	3.0	0	
6,600						6,600			
0						0		,	
1,800						1,800			
6,000						6,000			
480						480			
14,880		0		0	•	14,880		0	
						0			
0		0		0	•	0		0	
0		0		0	•	0		0	
	6,600 0 1,800 6,000 480	6,600 0 1,800 6,000 480	6,600 0 1,800 6,000 480 14,880 0	6,600 0 1,800 6,000 480 14,880 0	6,600 0 1,800 6,000 480 14,880 0 0	6,600 0 1,800 6,000 480 14,880 0 0	6,600 6,600 0 1,800 6,000 6,000 480 480 14,880 0 0 0	6,600 6,600 0 0 1,800 6,000 480 480 14,880 0 0 0 0 0	6,600 6,600 0 0 1,800 1,800 6,000 6,000 480 480 14,880 0 0 0 0 0

NEW DECISION ITEM
RANK: ____7 OF ____27 ___

			Budget Unit	81313Č			-		
Staff Fund Switch	DI#1812001		HB Section	8.005					
171,558	3.0	0	0.0	0	0.0	171,558	3.0	0	
Gov Rec	Gov Rec	Gov Rec	Gov Rec	Gov Rec	Gov Rec	Gov Rec	Gov Rec	Gov Rec	,
= = = = = = = = = = = = = = = = = = = =									
DOLLARS			FTE	DOLLARS	FTE				<u>E</u>
150,144	4.0					150,144			
						0			
150,144	4.0	0	0.0	0	0.0	150,144	4.0	0	
13,200						13,200			
1,500						1,500			
3,760						3,760			
4,200						4,200			
0						0			
22,660		0		0	•	22,660		0	
						0			
0		0		0	,	0		0	
0		0		0		0		0	
172,804	4.0	0	0.0	0	0.0	172,804	4.0	0	
	171,558 Gov Rec GR DOLLARS 150,144 150,144 13,200 1,500 3,760 4,200 0 22,660	Gov Rec Gov Rec GR GR DOLLARS FTE 150,144 4.0 150,144 4.0 13,200 1,500 3,760 4,200 0 22,660	Staff Fund Switch DI#1812001	Staff Fund Switch DI#1812001 HB Section	171,558 3.0 0 0.0 0 0 0 0 0 0 0	Staff Fund Switch DI#1812001 HB Section 8.005	Staff Fund Switch Di#1812001 HB Section 8.005	Total Staff Fund Switch Diff Di	Staff Fund Switch DI#1812001

MISSOURI DEPARTMENT OF PUB	LIC SAFET	Y					DECISION ITI	EM DETAIL
Budget Unit	FY 2016	FY 2016	FY 2017	FY 2017	FY 2018	FY 2018	FY 2018	FY 2018
Decision Item	ACTUAL	ACTUAL	BUDGET	BUDGET	DEPT REQ	DEPT REQ	GOV REC	GOV REC
Budget Object Class	DOLLAR	FTE_	DOLLAR	FTE	DOLLAR	FTE	DOLLAR	FTE
DIRECTOR - ADMIN								-
Interop Staff - Fund Switch - 1812001								
SPECIAL ASST PROFESSIONAL	(0.00	C	0.00	156,678	3.00	150,144	4.00
TOTAL - PS		0.00	C	0.00	156,678	3.00	150,144	4.00
TRAVEL, IN-STATE	(0.00	C	0.00	6,600	0.00	13,200	0.00
TRAVEL, OUT-OF-STATE	(0.00	C	0.00	0	0.00	1,500	0.00
SUPPLIES	(0.00	C	0.00	1,800	0.00	3,760	0.00
COMMUNICATION SERV & SUPP	(0.00	C	0.00	6,000	0.00	4,200	0.00
COMPUTER EQUIPMENT	(0.00	(0.00	480	0.00	0	0.00
TOTAL - EE		0.00		0.00	14,880	0.00	22,660	0.00
GRAND TOTAL	\$(0.00	\$0	0.00	\$171,558	3.00	\$172,804	4.00
GENERAL REVENUE	\$(0.00	\$0	0.00	\$171,558	3.00	\$172,804	4.00
FEDERAL FUNDS	\$0	0.00	\$0	0.00	\$0	0.00	\$0	0.00
OTHER FUNDS	\$0	0.00	\$0	0.00	\$0	0.00	\$0	0.00

DAILY OPERATIONS (#1)

- Provides MO DPS MOSWIN System Administration with in-house technical expertise to evaluate Motorola Solutions system recommendations for maintenance and repair of network infrastructure.
- Provides MO DPS MOSWIN System Administration with in-house technical expertise to integrate new remote sites into the network.
- This is a highly technical position that involve provides detailed diagnosis and recommendations to MOSWIN System Administration in reference to system performance including master sites, remote sites, system load studies, dispatch operations, and subscriber performance.
- Provides system level diagnosis preventative maintenance and repair functions on routers, servers, base-stations and other network related hardware components at the;
 - o 3 Master Sites
 - o 91 Remote sites
- Assists MOSWIN System Administration in determining radio service issues, system service issues, and warranty issues.
- Utilize complex diagnostic equipment to:
 - Determine remote site coverage
 - o Performance of remote site base stations
 - o Performance of remote site antennas and feedline
 - Performance of vehicle installations
 - o Performance of console installation and operations
 - Align radios and base stations
 - o Identify RF interference
- Provides preventative maintenance and repair services for the Genesis system diagnostic software program
- Provides preventative maintenance and repair services for the NICE logging recorder equipment
- Develops and maintains code plug for all Project 25 compatible radios.
- Assists with the development of local agency talkgroup template.
- Develops and writes radio templates using Customer Programming Software (CPS).
- Assists local agencies on template changes/revisions for submission to MOSWIN System Administration for review and approval.
- Collects and reports local agency radio templates to MOSWIN System Administration.
- Creates a troubleshooting flowchart for radio and dispatch console problems.

DAILY OPERATIONS (#2)

- Coordinate grant programs for local agencies to receive funding and/or radio equipment to access the MOSWIN system
 - Provide technical review for other DPS grant programs regarding radio communication equipment
- Assist MIC with managing and complying with federal grant programs they are currently awarded to the office
- Maintain MOSWIN user database and update as necessary to reflect changes to the MOSWIN system and adapt to any changes that have been made in the system
- Produce weekly updates for State elected and appointed officials to maintain awareness of the MOSWIN system
- Perform weekly data analysis of the MOSWIN system to monitor system usage, system health and track any usage anomalies.
 - o Utilize data analysis to produce weekly dashboards for MOSWIN Administration
 - Make suggestions to the MOSWIN Director for ways to enhance or further strengthen the MOSWIN user experience
- Update annually, maps and reports for local agencies to determine which neighboring agencies have access to MOSWIN and the level of access to MOSWIN
- Respond to special data requests and reports for Local, State and Federal data calls related to MOSWIN users and activity
- Work with contractors and vendors to notify MOSWIN system users of potential outages or changes to the system that may long-term or temporarily alter their system user experience
- Assist agencies with transitioning onto MOSWIN and expanding an agencies presence on MOSWIN
 - Provide updates to existing agencies regarding their radios and talkgroups currently provisioned on the system
 - Update existing agencies contact information to maintain an up-to-date list of contacts for system outage messages
- Provide back-up to provisioning radios and other resources on the MOSWIN network on a daytoday bases
- Support and conduct MOSWIN system training for potential MOSWIN system users
- Provide support to local agencies by answering questions regarding the MOSWIN system and/or radio equipment to access the MOSWIN system
- Maintain availability to provide presentation or participation in panel style discussions on MOSWIN at conferences and meetings
- Support communications during emergency situations that can directly or indirectly impact the MOSWIN system
- Maintain ability to remotely access office and MOSWIN System resources to be available due to possible facility outages or travel status
- Work with Office of Administration to maintain and update MOSWIN website as system policies and procedures as they change
- Maintain the online training calendar and other important MOSWIN dates pertinent to local agencies

DAILY OPERATIONS (#3)

- Oversee operations of the Missouri Statewide Interoperability Network by interacting with users to ensure their system needs are met.
- Make operational changes that impact users with Radio Control Manager (RCM) by:
- Selectively inhibiting and un-inhibiting radios.
- Monitoring system radios and emergency alarms.
- Change MOSWIN radio system network, as necessary, by using the Unified Network Configurator (UNC).
- Generate System Historical Reports by producing reports on radio infrastructure and radio resource usage via PRNM Suite and Genesis software.
- Ensure compliance with talkgroup administration
- Assign talkgroup id's
- Assign talkgroup zone and site assignments
- Maintain detailed records of system talkgroups
- Initiating event talkgroups pertaining to ICS205 communication plans.
- Local Agency and System Access Maintain inventory of all system subscribers to include:
- Make of Radio, model, serial, system ID
- Sharepoint/Access Database Records
- Maintain records of each local agency's radio inventory
- Maintain a record of all agency-to-agency talkgroup sharing agreements
- Maintain a record of all radio programming security agreements
- Maintain records of MOU's and system user agreements.
- Maintain records of MOSWIN user ICS205 Communication Plans
- Network Operation Center Duties:
- Monitor radio traffic and provide any assistance to radio users as needed
- Verify Moscad digital/analog input alarms and initiate digital output functions such as remotely arming/disarming security system and remotely unlocking door for authorized access.
- Access analog/ip video camera systems to identify events such as intrusion alarms, site access, etc.
- Administrative/Office Responsibilities:
- Provides office support including using sound judgment and knowledge of the organization and its policies and procedures in order to respond to questions, requests, or needs.
- Copy, distribute, file appropriate materials
- Answer incoming phone calls, greet/direct visitors, disseminate mail
- Work closely with vendors pertaining to radio programming security agreements and advanced system keys
- Assist with organizing and coordinating meetings/conferences by arranging necessary facilities and equipment
- Attend meetings and when required take/record/transcribe meeting minutes.
- Make necessary travel arrangements and provide required documentation pertaining to all MOSWIN in-state/out-of-state travel
- Monitor and maintain office supplies
- Sam II Financial Software inquiries/entries related to Fixed Assets pertaining to MOSWIN inventoried equipment

DAILY OPERATIONS (#4)

- Maintain up to date knowledge level of FirstNet developments
- Prepare and share relevant information with the public safety community about FirstNet (email, newsletters, personal reports)
- Attend meetings, events involving public safety / first responders who may have FirstNet questions and be prepared to discuss the current status of FirstNet
- Communicate with FirstNet as needed to obtain latest programmatic information and disseminate that information to the stakeholder community
- Solicit first responder community for participants in data collection, policy recommendations, minimum standards (public safety grade) of security, both physical and cyber, as part of the iterative and ongoing consultation process
- Assist the SPOC with other duties as assigned
- Be an attentive resource for local agencies, potential FirstNet subscribers, and other state/federal agencies. Be available to assist in supporting local agencies when they transition to the FirstNet system
- Assist other departments and local agencies, to facilitate participation as a FirstNet subscriber, including how to obtain services, equipment, enroll new users, remove users from the network that are no longer authorized to subscribe
- Communicate to FirstNet, the needs of Missouri's first responder community for a wireless broadband network

OF

27

RANK:

Department o	f Public Safety				Budget Unit	81313C				
	ice of the Direct	or			_					
DI Name - Ado	ditional POST S	taff	D	I#1812002	HB Section	8.005				
1. AMOUNT	OF REQUEST									
	FY	2018 Budget	Request			FY 2018	B Governor's	Recommend	lation	
	GR	Federal	Other	Total	E	GR	Federal	Other	Total	E
PS	0	0	0	0	PS	115,290	0	0	115,290	
EE	0	0	0	0	EE	29,205	0	0	29,205	
PSD	0	0	0	0	PSD	0	0	0	0	
TRF	0	0	0	0	TRF	0	0	0	0	
Total =	0	Ö	0	0	Total	144,495	0	0	144,495	
FTE	0.00	0.00	0.00	0.00	FTE	3.00	0.00	0.00	3.00	
Est. Fringe	0	0	0	0	Est. Fringe	62,398	0	0	62,398	
Note: Fringes	budgeted in Hou	se Bill 5 excep	ot for certain f	ringes	Note: Fringe	s budgeted in I	House Bill 5 ex	cept for certa	ain fringes	
budgeted_dired	ctly to MoDOT, H	ighway Patrol,	and Conserv	ation.	budgeted dire	ectly to MoDOT	r, Highway Pa	trol, and Cons	servation.	
Other Funds:					Other Funds:					
2. THIS REQU	JEST CAN BE C	ATEGORIZED	AS:	_						
N	lew Legislation				New Program		F	und Switch		
F	ederal Mandate				Program Expansion	_	(Cost to Contin	nue	
G	R Pick-Up		_		Space Request	=	E	Equipment Re	placement	
P	ay Plan		_	X	Other: Change in Tr	aining Require	ments		<u> </u>	
2 14// 12/ 15 71	IIO ELINDINO NE	EDEDA ESA	ANDE AN EV	DI ANIATION	LEOD ITEMS OUTCOMES	N #0 INOL !!	SE THE SESS	DAL OB 67	TE 0747::-	FODY OF
					FOR ITEMS CHECKED	IN #2. INCLUE	E THE FEDE	KAL OR STA	ALE STATUT	ORY OR
	ONAL AUTHORI									
This decision i	tom will fund thro	a additional ft	s in the Deace	Officer Sta	ndarde & Traing (DOST) e	action Thece r	ocitione will a	coict local law	, anfaraamar	at in

Starting May 30, 2016, the following new training topics must be incorporated into basic law enforcement training for all newly licensed peace officers:

- Training on Officer well-being, including mental health awareness;

meeting the new training requirements established by the POST Commission.

- Training on Fair and impartial policing practices including implicit bias recognition;

RANK:	8	OF	27

Department of Public Safety		Budget Unit 81313	С	 	
Division - Office of the Director					
DI Name - Additional POST Staff	DI#1812002	HB Section	8.005		
			_		

- Training on Handling persons with mental health and cognitive impairment issues; and
- Training on Tactical training to include de-escalation techniques, crisis management, critical thinking and social intelligence.

These same training topics are also included in the new annual Continuing Law Enforcement Education (CLEE) training requirements that take effect on January 1, 2017. These new positions are needed to help implement these new basic and CLEE training requirements.

4. DESCRIBE THE DETAILED ASSUMPTIONS USED TO DERIVE THE SPECIFIC REQUESTED AMOUNT. (How did you determine that the requested number of FTE were appropriate? From what source or standard did you derive the requested levels of funding? Were alternatives such as outsourcing or automation considered? If based on new legislation, does request tie to TAFP fiscal note? If not, explain why. Detail which portions of the request are one-times and how those amounts were calculated.)

The amounts requested for these positions are based on actual salaries and projected expenditures per OA-IT and the budget instructions. These costs are based on a Basic Training Coordinator, Continuing Educations Coordinator and a Clerk.

5. BREAK DOWN THE REQUEST BY BU	JDGET OBJEC	CT CLASS, J		ND FUND SC	DURCE. IDEN	NTIFY ONE-T	IME COSTS.			
	Dept Req	Dept Req	Dept Req	Dept Req	Dept Req	Dept Req	Dept Req	Dept Req	Dept Req	
	GR	GR	FED	FED	OTHER	OTHER	TOTAL	TOTAL	One-Time	
Budget Object Class/Job Class	DOLLARS	FTE	DOLLARS	FTE	DOLLARS	FTE	DOLLARS	FTE	DOLLARS	Ε
				. 			0	0.0		-
							_ 0	0.0		
Total PS	0	0.0	0	0.0	0	0.0	0	0.0	0	
							0			
							0			
							0			
							0			
							0			
Total EE	0		0		0		0		0	
Brogram Distributions							0			
Program Distributions Total PSD							<u> </u>			
I Olai F3D	U		U		U		U		U	

NEW DECISION ITEM
RANK: 8 OF 27

Department of Public Safety				Budget Unit	81313C			-		
Division - Office of the Director					_					
DI Name - Additional POST Staff		DI#1812002	1	HB Section	8.005					
Transfers										
Total TRF	0	·	0		0		0		0	
Grand Total	0	0.0	0	0.0	0	0.0	0	0.0	0	
	Gov Rec GR	Gov Rec GR	Gov Rec FED	Gov Rec FED	Gov Rec OTHER	Gov Rec OTHER	Gov Rec	Gov Rec	Gov Rec One-Time	
Budget Object Class/Job Class	DOLLARS	FTE	DOLLARS	FTE	DOLLARS	FTE	DOLLARS	FTE	DOLLARS	E
Program Specialist	87,360	2.0					87,360	2.0		
Sr. Office Support Asst.(Keyboarding)	27,930	1.0					27,930	1.0		
Total PS	115,290	3.0	0	0.0	0	0.0	115,290	3.0	0	
In-state travel	10,000						10,000			
Supplies	1,116						1,116			
Communications Serv & Supplies	1,080						1,080			
Computer Equipment	6,646						6,646		5,146	
Office Equipment	10,363						10,363		10,363	
Total EE	29,205		0		0		29,205		15,509	
 Program Distributions							0			
Total PSD	0		0		0		0		0	
Transfers										
Total TRF	0		0		0		0		0	
Grand Total	144,495	3.0	0	0.0	0	0.0	144,495	3.0	15,509	

MISSOURI DEPARTMENT OF PUBLIC SAFETY **DECISION ITEM DETAIL Budget Unit** FY 2016 FY 2016 FY 2017 FY 2017 FY 2018 FY 2018 FY 2018 FY 2018 **Decision Item ACTUAL ACTUAL BUDGET BUDGET DEPT REQ DEPT REQ GOV REC GOV REC DOLLAR** FTE **DOLLAR** FTE **DOLLAR** FTE **DOLLAR** FTE **Budget Object Class DIRECTOR - ADMIN** POST Staff - 1812003 0 0.00 0 0.00 0 0.00 27,930 1.00 SR OFFICE SUPPORT ASSISTANT PUBLIC SAFETY PROG SPEC 0 0.00 0 0.00 0 0.00 87,360 2.00 **TOTAL - PS** 0 0.00 0 0.00 0 0.00 115,290 3.00 TRAVEL, IN-STATE 0 0.00 0 0.00 0 0.00 10,000 0.00 0 0 0 SUPPLIES 0.00 0.00 1,116 0.00 0.00 0 0 0.00 0 0.00 1,080 0.00 **COMMUNICATION SERV & SUPP** 0.00 0 0 0 6.646 COMPUTER EQUIPMENT 0.00 0.00 0.00 0.00 0 0 0 OFFICE EQUIPMENT 0.00 0.00 0.00 10,363 0.00 TOTAL - EE 0 0.00 0 0.00 0 0.00 29.205 0.00 **GRAND TOTAL** \$0 0.00 \$0 0.00 \$0 0.00 \$144,495 3.00 \$0 \$0 0.00 \$0 \$144,495 **GENERAL REVENUE** 0.00 0.00 3.00 \$0 **FEDERAL FUNDS** \$0 0.00 0.00 \$0 0.00 \$0 0.00 \$0 0.00 \$0 0.00 \$0 0.00 \$0 0.00

OTHER FUNDS

 NEW DECISION ITEM

 RANK:
 12
 OF
 27

Department of Pu					Budget Unit _8	31313C				_
Division - Office o										
DI Name - Additio	nal VOCA Sta	a <u>ff</u>	<u>D</u>	I#1812003	HB Section _	8.005				
I. AMOUNT OF R	EQUEST	_								
	FY 2	2018 Budget I	Request			FY 2018	Governor's	Recommend	dation	
	GR	Federal	Other	Total E	_	GR	Federal	Other	Total E	
PS	0	0	0	0	PS	0	110,772	0	110,772	
E	0	0	0	0	EE	0	38,269	0	38,269	
PSD	0	0	0	0	PSD	0	0	0	0	
ΓRF	0	0	0	0	TRF	0	0	0	0	
Γotal	0	0	0	0	Total =	0	149,041	0	149,041	
TE	0.00	0.00	0.00	0.00	FTE	0.00	3.00	0.00	3.00	
Est. Fringe	0	0	0	0	Est. Fringe	0	61,165	0	61,165	
Vote: Fringes bud	~	~	~		Note: Fringes	-		cent for certa		
budgeted directly to					budgeted direc	-		•	- 1	
Other Funds: 2. THIS REQUEST	CAN BE CA	TEGORIZED	AS:		Other Funds:					
New L	_egislation			N	ew Program		F	Fund Switch		
	al Mandate		_		rogram Expansion	-		Cost to Contin	nue	
	ick-Up		_		pace Request	_		Equipment Re		
Pay P	•		_		ther:	-		1 la 1 1 1 1 1	- j	
~y ·			_							
CONSTITUTIONA	L AUTHORIZ	ATION FOR	THIS PROGE	RAM.	FOR ITEMS CHECKED IN			RAL OR STA	ATE STATUTO	RY OF
The amount of the	Victim Of Crit	me Act (VOCA	A) grant incre	ased from \$8	,500,000 to \$36,700,000 du	iring the curre	ent cycle.			
n addition, the f	ederal agend	cy that overs	ees this gra	nt was extre	ne Director and the sub- mely late in providing gu e original awards, policies,	idance and				
umouit for the part	ies ilivolved.	i ilis resulted l	ii iiuiiicious (onanges to the	e original awarus, policies,	CIU.				
DPS feels that the	se additional f	te will help in i	making this p	rocess be mo	ore efficient. It should be no	ted that the c	urrent staff is	responsible f	or the awarding	dina.

RANK:	12	OF	27
·			

Department of Public Safety		Budget Unit 81313C	
Division - Office of the Director			
DI Name - Additional VOCA Staff	DI#1812003	HB Section 8.005	

managing and monitoring of four differerent victims grants.

At this time the next cycle of the VOCA Grant is expected to be even larger (approximately \$42 miliion). Although at the current time the federal budget is in "continuing resolution" status making the the amount is currently unknown.

4. DESCRIBE THE DETAILED ASSUMPTIONS USED TO DERIVE THE SPECIFIC REQUESTED AMOUNT. (How did you determine that the requested number of FTE were appropriate? From what source or standard did you derive the requested levels of funding? Were alternatives such as outsourcing or automation considered? If based on new legislation, does request tie to TAFP fiscal note? If not, explain why. Detail which portions of the request are one-times and how those amounts were calculated.)

The amounts requested for these positions are based on actual salaries and projected expenditures per OA-IT and the budget instructions.

5. BREAK DOWN THE REQUEST BY B				<u>IND FUND SC</u>						
	Dept Req	Dept Req	Dept Req	Dept Req	Dept Req	Dept Req	Dept Req	Dept Req	Dept Req	
	GR	GR	FED	FED	OTHER	OTHER	TOTAL	TOTAL	One-Time	ŀ
Budget Object Class/Job Class	DOLLARS	FTE	DOLLARS	FTE	DOLLARS	FTE	DOLLARS	FTE	DOLLARS	E
							0	0.0		
Total PS	0	0.0	0	0.0	0	0.0	0 0	0.0		
Total EE						•			0	
Program Distributions					·-		0			
Total PSD	0		0		0		0		0	
Transfers										
Total TRF					0	-			0	
1	_		•		_		•		•	- 1

0.0 v Rec GR TE	9,000 1,000 1,080	Gov Rec FED FTE 3.0		Gov Rec OTHER FTE	Gov Rec TOTAL DOLLARS 110,772 0 110,772	0.0 Gov Rec TOTAL FTE 3.0 0.0 3.0	Gov Rec One-Time DOLLARS	E
v Rec GR FTE	Gov Rec FED DOLLARS 110,772 110,772 9,000 1,000 1,233	Gov Rec FED FTE	Gov Rec OTHER DOLLARS	Gov Rec OTHER FTE	Gov Rec TOTAL DOLLARS 110,772 0 110,772	Gov Rec TOTAL FTE 3.0 0.0	Gov Rec One-Time DOLLARS	E
GR TE	FED DOLLARS 110,772 110,772 9,000 1,000 1,233	FED FTE 3.0	OTHER DOLLARS	OTHER FTE	TOTAL DOLLARS 110,772 0 110,772	TOTAL FTE 3.0 0.0	One-Time DOLLARS	
0.0	9,000 1,000 1,233			0.0	9,000	0.0	0	
0.0	9,000 1,000 1,233	3.0	Ū	0.0	9,000	3.0	U	
	1,000 1,233							
					1,233 1,080			
_	6,987 18,969 38,269		0		6,987 18,969 38,269		5,487 18,969 24,456	<u></u>
-	0		0		0		0	_
-	0		0		0		0	
0.0	149,041	3.0	0	0.0	149,041	3.0	24,456	
	0.0	0	 0		0 0	0 0 0	0 0 0	0 0 0 0

MISSOURI DEPARTMENT OF PUBLIC SAFETY **DECISION ITEM DETAIL Budget Unit** FY 2016 FY 2017 FY 2016 FY 2017 FY 2018 FY 2018 FY 2018 FY 2018 **DEPT REQ ACTUAL BUDGET BUDGET GOV REC Decision Item ACTUAL** DEPT REQ **GOV REC** DOLLAR **Budget Object Class DOLLAR** FTE FTE **DOLLAR** FTE **DOLLAR** FTE **DIRECTOR - ADMIN** Victims of Crime Act Staff - 1812004 PUBLIC SAFETY PROG REP II 0 0.00 0 0.00 0 0.00 110,772 3.00 **TOTAL - PS** 0 0.00 0 0.00 0 0.00 110,772 3.00 TRAVEL, IN-STATE 0 0.00 0 0.00 0 0.00 9,000 0.00 TRAVEL, OUT-OF-STATE 0 0.00 0 0.00 0 0.00 1,000 0.00 **SUPPLIES** 0 0.00 0 0.00 0 0.00 1,233 0.00 0 0 **COMMUNICATION SERV & SUPP** 0.00 0.00 0 0.00 1,080 0.00 COMPUTER EQUIPMENT 0 0.00 0 0.00 0 0.00 6,987 0.00 OFFICE EQUIPMENT 0 0 0.00 0.00 0 0.00 18,969 0.00 TOTAL - EE 0 0 0.00 0 0.00 0.00 38.269 0.00 **GRAND TOTAL** \$0 \$0 0.00 0.00 \$0 0.00 \$149,041 3.00 **GENERAL REVENUE** \$0 0.00 \$0 0.00 \$0 0.00 \$0 0.00 **FEDERAL FUNDS** \$0 0.00 \$0 0.00 \$0 0.00 \$149,041 3.00 OTHER FUNDS \$0 0.00 \$0 0.00 \$0 0.00 \$0 0.00

27

RANK:

Department of	Public S	afety				Budget Unit	81320C				
ivision - Offic			or								
I Name - Cap	itol Secu	rity)I#1812006	HB Section	8.010				
. AMOUNT O	F REQUE	EST									
		FY	2018 Budget	Request			FY 2018	8 Governor's	Recommend	dation	
	GR		Federal	Other	Total	E	GR	Federal	Other	Total E	E
PS —		0	0	0	0	PS	0	0	0	0	
EE		0	0	0	0	EE	750,000	0	0	750,000	
PSD		0	0	0	0	PSD	0	0	0	0	
ΓRF		0	0	0	0	TRF	0	0	0	0	
Γotal		0	0	0	0	Total	750,000	0	0	750,000	
FTE		0.00	0.00	0.00	0.00	FTE	0.00	0.00	0.00	0.00	
St. Fringe Note: Fringes	_		,		_	, ,	0 s budgeted in F		•		÷
oudgeted direc	uy to Mod	<u>Ю1, ні</u>	griway Patroi,	and Conserv	ration.		ectly to MoDOT	, підп <i>way</i> Ра	troi, and Con	servation.	
Other Funds:						Other Funds:					
2. THIS REQU	EST CAN	BE CA	ATEGORIZED	AS:							
Ne	ew Legisla	ation		_	X	New Program	_	i	Fund Switch		
Fe	ederal Mar	ndate		_		Program Expansion		(Cost to Contir	nue	
GI	R Pick-Up)		_		Space Request	_	F	Equipment Re	eplacement	
Pa	ay Plan			_		Other:					
CONSTITUTIO	NAL AUT	THORIZ	ZATION FOR	THIS PROGE	RAM.	N FOR ITEMS CHECKED I					
for magneton	neters, X-	-ray co	onveyors, 25	hand-held n	netal dete	ctor wands, electronic ba	dge scanners	for locked d	loors was fu	nded from ti	he \$40
million hand i	iccup for	Canito	ol ranaire and	1 ranguation	s authoriza	ad in 2016 state hudget	This was initia	ated by the C	Office of Adr	ministration	as there

was a consensus among members of the legislature and staff, the executive branch and Missouri Capitol Police that there was a need to enhance security measures to better protect the Capitol's visitors. This includes; school children, special interest groups, employees, and legislators inside

the Capitol, and in light of attacks around the country, including at State Capitols. Of Missouri's 8 contiguous states, 7 use metal detectors:

RANK:	6	OF	27
-		_	

Department of Public Safety		Budget Unit 81320C
Division - Office of the Director		
DI Name - Capitol Security	DI#1812006	HB Section <u>8.010</u>

Arkansas, Illinois, Iowa, Kansas, Kentucky, Oklahoma and Tennessee; Nebraska does not.

4. DESCRIBE THE DETAILED ASSUMPTIONS USED TO DERIVE THE SPECIFIC REQUESTED AMOUNT. (How did you determine that the requested number of FTE were appropriate? From what source or standard did you derive the requested levels of funding? Were alternatives such as outsourcing or automation considered? If based on new legislation, does request tie to TAFP fiscal note? If not, explain why. Detail which portions of the request are one-times and how those amounts were calculated.)

Private security contractors will cover various areas of the Capitol determined to be areas of vulnerability at the egresses and controlled entries as assigned.

5. BREAK DOWN THE REQUEST BY BU	OGET OBJEC	T CLASS, J	OB CLASS, A	ND FUND SC	URCE. IDE	NTIFY ONE-T	IME COSTS.			
	Dept Req	Dept Req	Dept Req	Dept Req	Dept Req	Dept Req	Dept Req	Dept Req	Dept Req	
	GR	GR	FED	FED	OTHER	OTHER	TOTAL	TOTAL	One-Time	
Budget Object Class/Job Class	DOLLARS	FTE	DOLLARS	FTE	DOLLARS	FTE	DOLLARS	FTE	DOLLARS	Е
	_						0			
							0	0.0		
Total PS	0	0.0	0	0.0	0	0.0	0	0.0	0	
							0			
							0			
							0			
Total EE	0		U		U		O		0	
Browner Dietaikutione							0			
Program Distributions										
Total PSD	U		U		U		U		0	
Transfers										
Total TRF					0	•	<u> </u>			
	J		U		Ū		U		U	
Grand Total	0	0.0	0	0.0	0	0.0	0	0.0	0	

RANK:	6	OF_	27
' <u>'</u>			

Department of Public Safety				Budget Unit	81320C			<u> </u>		
Division - Office of the Director DI Name - Capitol Security		DI#1812006		HB Section	8.010					
Budget Object Class/Job Class	Gov Rec GR DOLLARS	Gov Rec GR FTE	Gov Rec FED DOLLARS	Gov Rec FED FTE	Gov Rec OTHER DOLLARS	Gov Rec OTHER FTE	Gov Rec TOTAL DOLLARS	Gov Rec TOTAL FTE	Gov Rec One-Time DOLLARS	E
							0	0.0		
Total PS	0	0.0	0	0.0	0	0.0		0.0		
Professional Services	750,000						750,000 0 0			
Total EE	750,000		0		0		7 50,000		0	
Program Distributions Total PSD	0		0				0 0		0	
Transfers Total TRF	0		0		0		0		0	
Grand Total	750,000	0.0	0	0.0	0	0.0	750,000	0.0	0	

	F	RANK:6	_ OF	27
	ent of Public Safety		Budget Unit	81320C
Division	- Office of the Director			
DI Name	- Capitol Security DI#18	312006	HB Section	8.010
6. PERI	•	nn associated core	, separately id	lentify projected performance with & without additional
6a.	Provide an effectiveness measure.		6b.	Provide an efficiency measure.
	The screening of individuals (for weapons, etc.) en provide state employees and the citizens of Missogreater feeling of safety and piece of mind.	_		
6c.	Provide the number of clients/individuals serve applicable.	ed, if	6d.	Provide a customer satisfaction measure, if available.
	There are approximately 450,000 visitors to the Mannually.	1issouri Capitol		
7. STRA	TEGIES TO ACHIEVE THE PERFORMANCE MEASU	UREMENT TARGE	TS:	
	employment of security contractors as well as mstances arise.	DPS personnel	will be used	as needed allowing flexibility to meet whatever

MISSOLIRI	DEPARTMENT	OF DURI	IC SVEETA
MISSOURI	DEFAULIMENT		

DECISION ITEM SUMMARY

Budget Unit Decision Item Budget Object Summary Fund	FY 2016 ACTUAL DOLLAR	FY 2016 ACTUAL FTE	FY 2017 BUDGET DOLLAR	FY 2017 BUDGET FTE	FY 2018 DEPT REQ DOLLAR	FY 2018 DEPT REQ FTE	FY 2018 GOV REC DOLLAR	FY 2018 GOV REC FTE
CAPITOL SECURITY								
Capitol Security - 1812006								
EXPENSE & EQUIPMENT GENERAL REVENUE		0 0.00		0 0.00	0	0.00	750,000	0.00
TOTAL - EE		0.00		0.00	0	0.00	750,000	0.00
TOTAL		0.00		0.00	0	0.00	750,000	0.00
GRAND TOTAL	•	\$0.00	\$	0.00	\$0	0.00	\$750,000	0.00

im_disummary

MISSOURI DEPARTMENT OF PUBI	LIC SAFET`	Y					DECISION ITI	EM DETAIL	
Budget Unit	FY 2016	FY 2016	FY 2017	FY 2017	FY 2018	FY 2018	FY 2018	FY 2018	
Decision Item	ACTUAL	ACTUAL	BUDGET	BUDGET	DEPT REQ	DEPT REQ FTE	GOV REC DOLLAR	GOV REC	
Budget Object Class	DOLLAR	FTE	DOLLAR	FTE	DOLLAR			FTE	
CAPITOL SECURITY									
Capitol Security - 1812006									
PROFESSIONAL SERVICES	0	0.00	0	0.00	0	0.00	750,000	0.00	
TOTAL - EE	C	0.00	0	0.00	0	0.00	750,000	0.00	
GRAND TOTAL	\$0	0.00	\$0	0.00	\$0	0.00	\$750,000	0.00	
GENERAL REVENUE	\$0	0.00	\$0	0.00	\$0	0.00	\$750,000	0.00	
FEDERAL FUNDS	\$0	0.00	\$0	0.00	\$0	0.00	\$0	0.00	
OTHER FUNDS	\$0	0.00	\$0	0.00	\$0	0.00	\$0	0.00	

NEW DECISION ITEM
RANK: 6 OF 27

Department of Public Safety					Budget Uni	t 81325C			· · · · · · · · · · · · · · · · · · ·
Division - Office DI Name - Blue	e of the Director Alert System	•	D	I#1812007	HB Section	8.010			
. AMOUNT OF					-	-			
. ANIOUNT OF		018 Budget	Paguaet			EV 2011	B Governor's	Pacomman	dation
		Federal	Other	Total	E	GR	Federal	Other	Total E
-s —	0	0	0	0	- PS	0	0	0	0
E	0	0	0	0	EE	250,000	0	0	250,000
SD	0	0	0	0	PSD	. 0	0	0	0
RF	0	0	0	0	TRF	0	0	0	0
otal	0	0	0	0	Total	250,000	0	0	250,000
TE	0.00	0.00	0.00	0.00	FTE	0.00	0.00	0.00	0.00
Est. Fringe	0	0	0	0	Est. Fringe		0	0	0
	udgeted in House	- 1	ot for certain f			es budgeted in I	House Bill 5 e		ain fringes
Other Funds:	y to MoDOT, Hig	· · · · · ·			Other Funds	rectly to MoDO7 s:	· · · · · · · · · · · · · · · · · · ·		
. THIS REQUE	ST CAN BE CAT	regorized	AS:						
Nev	v Legislation			X	New Program			Fund Switch	
	leral Mandate				Program Expansion	-		Cost to Conti	nue
GR	Pick-Up		_		Space Request	-		Equipment R	eplacement
Pay	Plan		_		Other:	•			
	FUNDING NEE				FOR ITEMS CHECKED	IN #2. INCLUE	E THE FEDE	ERAL OR ST	ATE STATUTORY O
The "Blue Alert	: System" aids i	n the ident	ification, loc	ation, and	apprehension of any in	dividual or ind	ividuals susr	ected of kil	ling or seriously
	cal, state, or fed				11				
					ıblic Safety, State Departr	ments of Transp	ortation, broa	dcasters, law	enforcement agencie
and the genera	•		•		•	'	,	,	, J
2	•								
27 states have	adopted the Bl	lue Alert Sy	stem.						

RANK:	6	OF	27	

Department of Public Safety		Budget Unit 81325C
Division - Office of the Director		
DI Name - Blue Alert System	DI#1812007	HB Section 8.010
	······································	

4. DESCRIBE THE DETAILED ASSUMPTIONS USED TO DERIVE THE SPECIFIC REQUESTED AMOUNT. (How did you determine that the requested number of FTE were appropriate? From what source or standard did you derive the requested levels of funding? Were alternatives such as outsourcing or automation considered? If based on new legislation, does request tie to TAFP fiscal note? If not, explain why. Detail which portions of the request are one-times and how those amounts were calculated.)

The Department of Public Safety will coordinate with local law enforcement agencies and public commercial television and radio broadcasters to effectively implement the system.

5. BREAK DOWN THE REQUEST BY	Dept Req	Dept Req								
	GR	GR	FED	FED	OTHER	OTHER	TOTAL	TOTAL	One-Time	
Budget Object Class/Job Class	DOLLARS	FTE	DOLLARS	FTE	DOLLARS	FTE	DOLLARS	FTE	DOLLARS	Ε
							0	, , , , , , , , , , , , , , , , , , , 		
							0	0.0		
Total PS	0	0.0	0	0.0	0	0.0	0	0.0	0	
							Ü			
							0			
Total EE	0		0		0		0		0	
							_			
Program Distributions							0			
Total PSD	U		U		0		O		0	
Transfers										
Total TRF	0		0		0		0		0	
Grand Total		0.0	0	0.0	0	0.0		0.0	<u></u>	

NEW DECISION ITEM
RANK: ____6 OF ___27

Department of Public Safety				Budget Unit	81325C			<u> </u>		
Division - Office of the Director DI Name - Blue Alert System		DI#1812007	_	HB Section	8.010					
Budget Object Class/Job Class	Gov Rec GR DOLLARS	Gov Rec GR FTE	Gov Rec FED DOLLARS	Gov Rec FED FTE	Gov Rec OTHER DOLLARS	Gov Rec OTHER FTE	Gov Rec TOTAL DOLLARS	Gov Rec TOTAL FTE	Gov Rec One-Time DOLLARS	E
,							0	0.0		
Total PS	0	0.0	0	0.0	0	0.0	0	0.0		
Professional Services	250,000						250,000 0 0			
Total EE	250,000		0	-			<u>250,000</u>		0	
Program Distributions Total PSD	0		0	-	0		0		0	
Transfers Total TRF	0			-	0		0		0	
Grand Total	250,000	0.0	0	0.0	0	0.0	250,000	0.0	0	

		AA DECISION II EINI	
	RANK:	6OF	F
Depart	ment of Public Safety	Budget Unit	t 81325C
	n - Office of the Director	•	
DI Nan	e - Blue Alert System DI#1812007	HB Section	8.010
6. PER	FORMANCE MEASURES (If new decision item has an associg.)	ated core, separately id	dentify projected performance with & without additional
6a.	Provide an effectiveness measure.	6b.	Provide an efficiency measure.
	Number of Blue Alerts issued each year	Tin	meliness for the issuance of Blue Alerts
6c.	Provide the number of clients/individuals served, if applicable. **ATEGIES TO ACHIEVE THE PERFORMANCE MEASUREMEN	6d.	Provide a customer satisfaction measure, if available.
7. 515	ATEGIES TO ACHIEVE THE PERFORMANCE MEASUREMEN	I TARGETS:	
Trac	king will be developed for number of alerts, timeliness and apprel	hension.	

DECISION ITEM SUMMARY

Budget Unit								
Decision Item Budget Object Summary Fund	FY 2016 ACTUAL DOLLAR	FY 2016 ACTUAL FTE	FY 2017	FY 2017 BUDGET FTE	FY 2018 DEPT REQ DOLLAR	FY 2018 DEPT REQ FTE	FY 2018 GOV REC DOLLAR	FY 2018 GOV REC FTE
			BUDGET					
			DOLLAR					
BLUE ALERT SYSTEM						·		
Blue Alert System - 1812007								
EXPENSE & EQUIPMENT GENERAL REVENUE		0 0.00	0	0.00	0	0.00	250,000	0.00
TOTAL - EE		0.00	0	0.00	0	0.00	250,000	0.00
TOTAL		0.00	0	0.00	0	0.00	250,000	0.00
GRAND TOTAL		0.00	\$0	0.00	\$0	0.00	\$250,000	0.00

im_disummary

MISSOURI DEPARTMENT OF PUB	LIC SAFET	Y					DECISION ITE	EM DETAII
Budget Unit	FY 2016	FY 2016	FY 2017	FY 2017	FY 2018	FY 2018	FY 2018	FY 2018
Decision Item	ACTUAL	ACTUAL	BUDGET	BUDGET	DEPT REQ	DEPT REQ	GOV REC	GOV REC
Budget Object Class	DOLLAR	FTE	DOLLAR	FTE	DOLLAR	FTE	DOLLAR	FTE
BLUE ALERT SYSTEM						-		
Blue Alert System - 1812007								
PROFESSIONAL SERVICES	C	0.00	0	0.00	0	0.00	250,000	0.00
TOTAL - EE	(0.00	0	0.00	0	0.00	250,000	0.00
GRAND TOTAL	\$0	0.00	\$0	0.00	\$0	0.00	\$250,000	0.00
GENERAL REVENUE	\$0	0.00	\$0	0.00	\$0	0.00	\$250,000	0.00
FEDERAL FUNDS	\$0	0.00	\$0	0.00	\$0	0.00	\$0	0.00
OTHER FUNDS	\$0	0.00	\$0	0.00	\$0	0.00	\$0	0.00

D. 4 11 .. 14 040050

	IAL SUMMARY F)	/ 2018 Budge	t Request				FY 2018	Governor's R	ecommenda	tion	
	GR	Federal	Other	Total	E		GR	Federal	Other	Total	Ε
PS (0	0	0	0		PS	0	0	0	0	
EE	0	22,492	0	22,492		EE	0	22,492	0	22,492	
PSD	1,000,000	700,000	0	1,700,000		PSD	0	700,000	0	700,000	
TRF	0	0	0	0		TRF	0	0	0	0	
Total	1,000,000	722,492	0	1,722,492	=	Total	0	722,492	0	722,492	•
FTE	0.00	0.00	0.00	0.00)	FTE	0.00	0.00	0.00	0.00	
Est. Fringe	0	0	0	0]	Est. Fringe	0	0	0	0]
Note: Fringes bud	lgeted in House E	Bill 5 except fo	r certain fring	ges		Note: Fringes be	udgeted in Ho	use Bill 5 exce	pt for certain	fringes	
budgeted directly t	o MoDOT, Highw	av Patrol, and	d Conservation	on.	ŀ	budgeted directly	y to MoDOT, F	lighway Patrol	l, and Conser	vation.	

2. CORE DESCRIPTION

4 - CD - LII - O - C - C

The Juvenile Justice and Delinquency Prevention Act of 1974, as amended, Section 102(b) states, "It is therefore the further declared policy of Congress to provide the necessary resources, leadership, and coordination (1) to develop and implement effective methods of preventing and reducing juvenile delinquency, including methods with a special focus on preserving and strengthening families so that juveniles may be retained in their homes; (2) to develop and conduct effective programs to prevent delinquency, to divert juveniles from the traditional juvenile justice system and to provide critically needed alternatives to institutionalization; (3) to improve the quality of juvenile justice in the United States; (4) to increase the capacity of state and local governments and public and private agencies to conduct effective juvenile justice and delinquency prevention and rehabilitation programs and to provide research, evaluation, and training services in the field of juvenile delinquency prevention; (5) to encourage parental involvement in treatment and alternative disposition programs; (6) to provide for coordination of services between state, local, and community-based agencies and to promote interagency cooperation in providing such services."

3. PROGRAM LISTING (list programs included in this core funding)

Formula Grants Program (Title II)

Department of Public Safety

Budget Unit 81335C

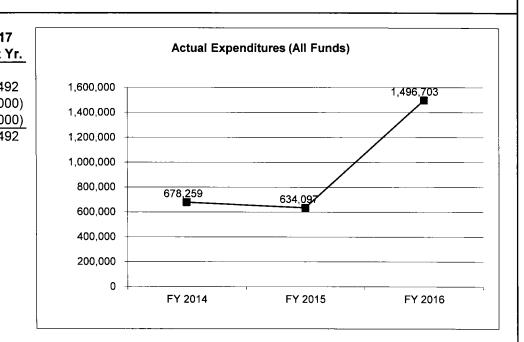
Division - Office of the Director

Core - Juvenile Justice and Delinquency Prevention

HB Section 08.010

4. FINANCIAL HISTORY

	FY 2014 Actual	FY 2015 Actual	FY 2016 Actual	FY 2017 Current Yr.
Appropriation (All Funds)	1,240,042	2,240,042	1,840,042	1,722,492
Less Reverted (All Funds)	. 0	0	(30,000)	(15,000)
Less Restricted (All Funds)	0	(1,000,000)	o´	(500,000)
Budget Authority (All Funds)	1,240,042	1,240,042	1,810,042	1,207,492
Actual Expenditures (All Funds)	678,259	634,097	1,496,703	N/A
Unexpended (All Funds)	561,783	605,945	313,339	
Unexpended, by Fund: General Revenue Federal Other	0 561,783 0	1,000,000 605,495 0	0 313,339 0	N/A N/A N/A



Reverted includes the statutory three-percent reserve amount (when applicable).

Restricted includes any Governor's Expenditure Restrictions which remained at the end of the fiscal year (when applicable).

NOTES:

CORE RECONCILIATION DETAIL

STATE				
JUV. JUSTICE DELINQUENC	YP	RE\	1	

5. CORE RECONCILIATION DETAIL

		Budget Class	FTE	GR	Federal	Other	Total	Explana
TAFP AFTER VETOES	;							.,,,,,
		EE	0.00	0	22,492	0	22,492	2
		PD	0.00	1,000,000	700,000	0	1,700,000)
		Total	0.00	1,000,000	722,492	0	1,722,492	2
DEPARTMENT CORE	REQUEST							
		EĒ	0.00	0	22,492	0	22,492	2
		PD	0.00	1,000,000	700,000	0	1,700,000)
		Total	0.00	1,000,000	722,492	0	1,722,492	2
GOVERNOR'S ADDIT	ONAL COR	E ADJUST	MENTS					
Core Reduction	1583 9140	PD	0.00	(1,000,000)	0	0	(1,000,000))
NET GOV	ERNOR CH	ANGES	0.00	(1,000,000)	0	0	(1,000,000))
GOVERNOR'S RECOI	MMENDED (CORE						
		EE	0.00	0	22,492	0	22,492	2
		PD	0.00	0	700,000	0	700,000)
		Total	0.00	0	722,492	0	722,492	2

DECISION ITEM SUMMARY

Budget Unit								
Decision Item	FY 2016	FY 2016	FY 2017	FY 2017	FY 2018	FY 2018	FY 2018	FY 2018
Budget Object Summary	ACTUAL	ACTUAL	BUDGET	BUDGET	DEPT REQ	DEPT REQ	GOV REC	GOV REC
Fund	DOLLAR	FTE	DOLLAR	FTE	DOLLAR	FTE	DOLLAR	FTE
JUV. JUSTICE DELINQUENCY PREV								
CORE								
EXPENSE & EQUIPMENT								
DEPT PUBLIC SAFETY	26,407	0.00	22,492	0.00	22,492	0.00	22,492	0.00
TOTAL - EE	26,407	0.00	22,492	0.00	22,492	0.00	22,492	0.00
PROGRAM-SPECIFIC								
GENERAL REVENUE	970,000	0.00	1,000,000	0.00	1,000,000	0.00	0	0.00
DEPT PUBLIC SAFETY	500,296	0.00	700,000	0.00	700,000	0.00	700,000	0.00
TOTAL - PD	1,470,296	0.00	1,700,000	0.00	1,700,000	0.00	700,000	0.00
TOTAL	1,496,703	0.00	1,722,492	0.00	1,722,492	0.00	722,492	0.00
GRAND TOTAL	\$1,496,703	0.00	\$1,722,492	0.00	\$1,722,492	0.00	\$722,492	0.00

im_disummary

DECISION ITEM DETAIL

Budget Unit	FY 2016	FY 2016	FY 2017	FY 2017	FY 2018	FY 2018	FY 2018	FY 2018
Decision Item	ACTUAL	ACTUAL	BUDGET	BUDGET	DEPT REQ	DEPT REQ	GOV REC	GOV REC
Budget Object Class	DOLLAR	FTE _	DOLLAR	FTE	DOLLAR	FTE	DOLLAR	FTE
JUV. JUSTICE DELINQUENCY PREV					-			
CORE								
TRAVEL, IN-STATE	9,689	0.00	5,042	0.00	5,042	0.00	5,042	0.00
TRAVEL, OUT-OF-STATE	7,300	0.00	5,000	0.00	5,000	0.00	5,000	0.00
FUEL & UTILITIES	0	0.00	75	0.00	75	0.00	75	0.00
SUPPLIES	121	0.00	3,625	0.00	3,625	0.00	3,625	0.00
PROFESSIONAL DEVELOPMENT	9,105	0.00	3,500	0.00	3,500	0.00	3,500	0.00
COMMUNICATION SERV & SUPP	119	0.00	50	0.00	50	0.00	50	0.00
PROFESSIONAL SERVICES	70	0.00	1,350	0.00	1,350	0.00	1,350	0.00
M&R SERVICES	3	0.00	600	0.00	600	0.00	600	0.00
OFFICE EQUIPMENT	0	0.00	250	0.00	250	0.00	250	0.00
EQUIPMENT RENTALS & LEASES	0	0.00	500	0.00	500	0.00	500	0.00
MISCELLANEOUS EXPENSES	0	0.00	2,500	0.00	2,500	0.00	2,500	0.00
TOTAL - EE	26,407	0.00	22,492	0.00	22,492	0.00	22,492	0.00
PROGRAM DISTRIBUTIONS	1,470,296	0.00	1,700,000	0.00	1,700,000	0.00	700,000	0.00
TOTAL - PD	1,470,296	0.00	1,700,000	0.00	1,700,000	0.00	700,000	0.00
GRAND TOTAL	\$1,496,703	0.00	\$1,722,492	0.00	\$1,722,492	0.00	\$722,492	0.00
GENERAL REVENUE	\$970,000	0.00	\$1,000,000	0.00	\$1,000,000	0.00	\$0	0.00
FEDERAL FUNDS	\$526,703	0.00	\$722,492	0.00	\$722,492	0.00	\$722,492	0.00
OTHER FUNDS	\$0	0.00	\$0	0.00	\$0	0.00	\$0	0.00

Department: Department of Public Safety

Program Name: Title II Formula Grants Program

Program is found in the following core budget(s): Juvenile Justice Delinquency Prevention

1. What does this program do?

To increase the capacity of State and local governments to support a variety of programs related to delinquency prevention and reduction, juvenile justice system improvement, research, evaluation, statistical analysis, and training and technical assistance.

2. What is the authorization for this program, i.e., federal or state statute, etc.? (Include the federal program number, if applicable.)

The Formula Grants Program is authorized under Sections 221–223 of the Juvenile Justice and Delinquency Prevention Act (JJDP Act) of 1974, as amended, 42 U.S.C. §§ 5631–5633. CFDA: 16.540

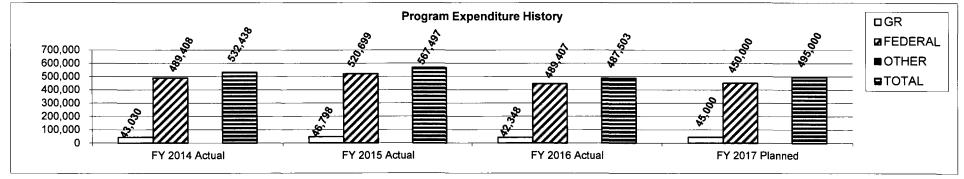
3. Are there federal matching requirements? If yes, please explain.

Yes-50% on administrative funds only

4. Is this a federally mandated program? If yes, please explain.

No

5. Provide actual expenditures for the prior three fiscal years and planned expenditures for the current fiscal year.



6. What are the sources of the "Other " funds?

N/A

7a. Provide an effectiveness measure.

Number of juveniles who reoffended and were referred to the juvenile courts

Depa	artment: Departr	nent of Public Safety	
		II Formula Grants Program	
Prog	ram is found in	the following core budget(s):	Juvenile Justice Delinquency Prevention
			
	FY2013	313 Actual	
	FY2014	242 Actual	
	FY2015	475 Actual	
	FY2016	206 Actual	
	FY2017	225 Projected	
	Number of juver	niles who reoffended and were t	hen committed to DYS
	FY2013	72 Actual	
	FY2014	90 Actual	
	FY2015	24 Actual	
	FY2016	29 Actual	
	FY2017	25 Projected	
	Number of juver	niles who reoffended and then o	ertified as adults
	FY2013	2 Actual	
	FY2014	1 Actual	
	FY2015	2 Actual	
	FY2016	0 Actual	·
	FY2017	2 Projected	
7b.		ciency measure.	
""			programs (Based on number of youth served and total amount expended.)
	, o. ago ooo. p.		grante (= acce on mannaer or journ correction and come announce of personal,
[FY2013	\$411.08 Actual	
	FY2014	\$394.00 Actual	
	FY2015	\$174.26 Actual	
	FY2016	\$192.30 Actual	
	FY2017	\$195.00 Projected	

Department: Department of Public Safety

Program Name: Title II Formula Grants Program
Program is found in the following core budget(s): Juvenile Justice Delinquency Prevention

7c. Provide the number of clients/individuals served, if applicable.

FY2013	2,330 juveniles	Actual
FY2014	1,789 juveniles	Actual
FY2015	3,056 juveniles	Actual
FY2016	2,545 juveniles	Actual
FY2017	2,500 juveniles	Projected

7d. Provide a customer satisfaction measure, if available.

N/A

Note: In 2015, the monthly reporting for one statewide coordination project was corrected to more accurately reflect the total number of youth served by Title II funding.

	lic Safety				Budget Unit 8	1336C			
Division - Office of									
ore - Juvenile Acc	countability Blo	ock Grant			HB Section N	<u>/A</u>			
. CORE FINANCIA	AL SUMMARY								
	FY	2018 Budge	t Request			FY 2018	Governor's R	ecommenda	tion
	GR	Federal	Other	Total E		GR	Federal	Other	Total E
S	0	0	0	0	PS	0	0	0	0
E	0	300	0	300	EE	0	300	0	300
SD	0	100,000	0	100,000	PSD	0	100,000	0	100,000
RF _	0	0	0	<u> </u>	TRF	0	0	0	0
otal	0	100,300	0	100,300	Total	0	100,300	0	100,300
TE	0.00	0.00	0.00	0.00	FTE	0.00	0.00	0.00	0.00
st. Fringe	0	0	0	0	Est. Fringe	0		οΤ	0
Note: Fringes budge	-		-		Note: Fringes to	•	~ I	• 1	
oudgeted directly to					budgeted direct				
augutua amuutiy tu		ay r alron, arre	. 001100114 <u>11</u> 0		budgotou dii oot		ng.n.vay i aao	, 4114 5511551	vacion.
Other Funds:					Other Funds:				
. CORE DESCRIP	TION								
	IION								
. CORE DESCRIP									
	the federal level	-finalized Jun	e 30, 2017.						
Grant eliminated at t	the federal level	-finalized Jun	e 30, 2017.						
Grant eliminated at t									
Grant eliminated at t									
Grant eliminated at t									
Grant eliminated at t									
Grant eliminated at t	nds will be return	ned in OJJDP	in FY 2018.						
Grant eliminated at t	nds will be return	ned in OJJDP	in FY 2018.	e funding)					
Grant eliminated at t	nds will be return	ned in OJJDP	in FY 2018.	e funding)					
Grant eliminated at t	nds will be return	ned in OJJDP	in FY 2018.	e funding)					
Grant eliminated at t	nds will be return	ned in OJJDP	in FY 2018.	e funding)					
Grant eliminated at t	nds will be return	ned in OJJDP	in FY 2018.	e funding)					

Department of Public Safety

Division - Office of the Director

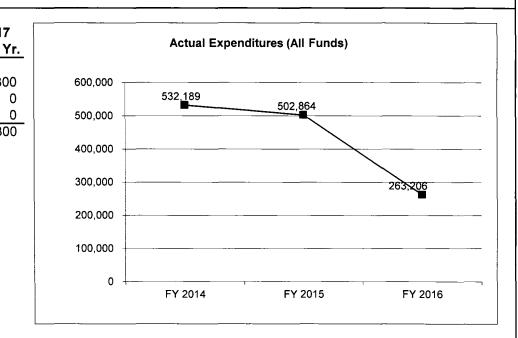
Core - Juvenile Accountability Block Grant

Budget Unit 81336C

HB Section N/A

4. FINANCIAL HISTORY

			- 34.0040	=\(004=
	FY 2014	FY 2015 Actual	FY 2016 Actual	FY 2017 Current Yr
	Actual	Actual	Actual	Current 11.
Appropriation (All Funds)	996,000	686,000	600,000	100,300
Less Reverted (All Funds)	0	0	0	0
Less Restricted (All Funds)	0	0	0	0
Budget Authority (All Funds)	996,000	686,000	600,000	100,300
Actual Expenditures (All Funds)	532,189	502,864	263,206	N/A
Unexpended (All Funds)	463,811	183,136	336,794	N/A
				-
Unexpended, by Fund:				
General Revenue	0	0	0	N/A
Federal	463,811	193,136	336,794	N/A
Other	0	0	0	N/A



Reverted includes the statutory three-percent reserve amount (when applicable).

Restricted includes any Governor's Expenditure Restrictions which remained at the end of the fiscal year (when applicable).

NOTES:

CORE RECONCILIATION DETAIL

STATE

JUV JUSTICE ACCTABILITY GRANT

5. CORE RECONCILIATION DETAIL

	Budget		0 D		Fishers	041		T.4.1	
	Class	FTE	GR		Federal	Other		Total	E
TAFP AFTER VETOES									
	EE	0.00		0	300	(0	300)
	PD	0.00		0	100,000	(0	100,000)
	Total	0.00		0	100,300	(0	100,300	-) =
DEPARTMENT CORE REQUEST									
	ΕĒ	0.00		0	300	(0	300)
	PD	0.00		0	100,000	(0	100,000)
	Total	0.00		0	100,300		0	100,300	-) =
GOVERNOR'S RECOMMENDED	CORE								
	EE	0.00		0	300	(0	300)
	PD	0.00		0	100,000	(0	100,000)
	Total	0.00		0	100,300	(0	100,300)

DECISION ITEM SUMMARY

Budget Unit				EV 004E	57/ 00/10	EV 0040	51,0010	
Decision Item	FY 2016	FY 2016	FY 2017	FY 2017	FY 2018	FY 2018	FY 2018	FY 2018
Budget Object Summary	ACTUAL	ACTUAL	BUDGET	BUDGET	DEPT REQ	DEPT REQ	GOV REC	GOV REC
Fund	DOLLAR	FTE	DOLLAR	FTE	DOLLAR	FTE	DOLLAR	FTE
JUV JUSTICE ACCTABILITY GRANT	-						*-	
CORE								
EXPENSE & EQUIPMENT								
DEPT OF PUBLIC SAFETY - JAIBG	240	0.00	300	0.00	300	0.00	300	0.00
TOTAL - EE	240	0.00	300	0.00	300	0.00	300	0.00
PROGRAM-SPECIFIC								
DEPT OF PUBLIC SAFETY - JAIBG	262,966	0.00	100,000	0.00	100,000	0.00	100,000	0.00
TOTAL - PD	262,966	0.00	100,000	0.00	100,000	0.00	100,000	0.00
TOTAL	263,206	0.00	100,300	0.00	100,300	0.00	100,300	0.00
GRAND TOTAL	\$263,206	0.00	\$100,300	0.00	\$100,300	0.00	\$100,300	0.00

DECISION ITEM DETAIL

Budget Unit	FY 2016	FY 2016	FY 2017	FY 2017	FY 2018	FY 2018	FY 2018	FY 2018	
Decision Item	ACTUAL	ACTUAL	BUDGET	BUDGET	DEPT REQ	DEPT REQ	GOV REC	GOV REC	
Budget Object Class	DOLLAR	FTE	DOLLAR	FTE	DOLLAR	FTE	DOLLAR	FTE_	
JUV JUSTICE ACCTABILITY GRANT									
CORE									
TRAVEL, IN-STATE	0	0.00	100	0.00	100	0.00	100	0.00	
SUPPLIES	240	0.00	100	0.00	100	0.00	100	0.00	
COMMUNICATION SERV & SUPP	0	0.00	100	0.00	100	0.00	100	0.00	
TOTAL - EE	240	0.00	300	0.00	300	0.00	300	0.00	
PROGRAM DISTRIBUTIONS	262,966	0.00	100,000	0.00	100,000	0.00	100,000	0.00	
TOTAL - PD	262,966	0.00	100,000	0.00	100,000	0.00	100,000	0.00	
GRAND TOTAL	\$263,206	0.00	\$100,300	0.00	\$100,300	0.00	\$100,300	0.00	
GENERAL REVENUE	\$0	0.00	\$0	0.00	\$0	0.00	\$0	0.00	
FEDERAL FUNDS	\$263,206	0.00	\$100,300	0.00	\$100,300	0.00	\$100,300	0.00	
OTHER FUNDS	\$0	0.00	\$0	0.00	\$0	0.00	\$0	0.00	

Budget Unit 81339C.

Department of Public Safety						Budget Offit 61539C					
Division - Office of the Directo Core - Justice Assistance Gra						HB Section 08.020					
I. CORE FINANCIAL SUMMA	RY										
	FY	⁷ 2018 Budget	Request				FY 2018	Governor's R	Recommend	ation	
GR		Federal	Other	Total	E		GR	Federal	Other	Total	Ε
PS	0	0	0	0		PS	0	0	0	0	
EE	0	0	0	0		EE	0	0	0	0	
PSD	0	4,510,000	0	4,510,000		PSD	0	4,510,000	0	4,510,000	
ΓRF	0	0	0	0		TRF	0	0	0	0	
Total	0	4,510,000	0	4,510,000	_ =	Total	0	4,510,000	0	4,510,000	- =
FTE 0	.00	0.00	0.00	0.0	0	FTE	0.00	0.00	0.00	0.00	
Est. Fringe	0	0	0	0	7	Est. Fringe	0	0	0	0	7
Note: Fringes budgeted in Hou	se E	Bill 5 except for	certain fring	ges		Note: Fringes bu	idgeted in Ho	use Bill 5 exce	ept for certain	n fringes	1
budgeted directly to MoDOT, H	ighw	ay Patrol, and	Conservation	on.		budgeted directly	to MoDOT, I	Highway Patro	I, and Conse	ervation.	
Other Funds:					_	Other Funds:					

2. CORE DESCRIPTION

Department of Public Safety

BYRNE/JAG-The purpose of this grant is to reduce and prevent illegal drug activity, crime, and violence and to improve the functioning of the criminal justice system. The majority of this funding goes to multi-jurisdictional drug task forces.

LLEBG-To provide funds to units of local government for the purposes of reducing crime and improving public safety. Funds may be used for one or more of seven program purpose areas. Larger agencies receive direct awards, this funds smaller agencies for items such as portable radios, vehicle radios, bulletproof vests, used patrol vehicles, light bars, etc.

These two programs were once separate grants but have been rolled up into one grant called "Justice Assistance Grants" (JAG). The John R. Justice grant was first available FY2011 and funds the repayment of student loans for lawyers in the prosecution and public defenders, who must commit to staying in their current field for an additional three years.

3. PROGRAM LISTING (list programs included in this core funding)

Narcotics Control Assistance (Byrne/JAG) John R. Justice Grant

Department of Public Safety	Budget Unit 81339C
Division - Office of the Director	- · · · · · · · · · · · · · · · · · · ·
Core - Justice Assistance Grant	HB Section <u>08.020</u>

4. FINANCIAL HISTORY

	FY 2014 Actual	FY 2015 Actual	FY 2016 Actual	FY 2017 Current Yr.
Appropriation (All Funds)	6,180,000	4,680,000	5,080,000	5,080,000
Less Reverted (All Funds)	0, 180,000	4,000,000	5,080,000	N/A
Less Restricted (All Funds)	0	0	0	N/A
Budget Authority (All Funds)	6,180,000	4,680,000	5,080,000	N/A
Actual Expenditures (All Funds)	4,432,607	4,245,223	3,742,578	N/A
Unexpended (All Funds)	1,747,393	434,777	1,337,422	N/A
Unexpended, by Fund: General Revenue Federal Other	0 0 0	0 0 0	0 0 0	N/A N/A N/A

	Actual Expen	ditures (All Funds)	
,600,000			
400,000	4,432,607	4.045.000	
200,000		4.245,223	
000,000			
800,000			3,742,578
600,000			
400,000			
200,000	FY 2014	FY 2015	FY 2016

Reverted includes the statutory three-percent reserve amount (when applicable).
Restricted includes any Governor's Expenditure Restrictions which remained at the end of the fiscal year (when applicable).

NOTES:

CORE RECONCILIATION DETAIL

STATE

NARCOTICS CONTROL ASSISTANCE

5. CORE RECONCILIATION DETAIL

			Budget Class	FTE	GR		Federal	Other		Total	Explanation
TAFP AFTER VETOR	≣S										
			PD	0.00		0	5,080,000		0	5,080,000	 -
			Total	0.00		0	5,080,000		0	5,080,000	
DEPARTMENT COR	E ADJ	USTME	NTS								
Core Reduction	197	2251	PD	0.00		0	(450,000)		0	(450,000)	Reduction in federal grant
Core Reduction	198	0961	PD	0.00		0	(120,000)		0	(120,000)	Reduction in federal grant
NET DE	PARTI	MENT (CHANGES	0.00		0	(570,000)		0	(570,000)	
DEPARTMENT COR	E REQ	UEST									
			PD	0.00		0	4,510,000		0	4,510,000	
			Total	0.00		0	4,510,000		0	4,510,000	-) =
GOVERNOR'S REC	OMME	NDED	CORE								
			PD	0.00		0	4 <u>,</u> 510,000		0	4,510,000)
			Total	0.00		0	4,510,000		0	4,510,000	

DECISION ITEM SUMMARY

Budget Unit								,
Decision Item	FY 2016	FY 2016	FY 2017	FY 2017	FY 2018	FY 2018	FY 2018	FY 2018
Budget Object Summary	ACTUAL	ACTUAL	BUDGET	BUDGET	DEPT REQ	DEPT REQ	GOV REC	GOV REC
Fund	DOLLAR	FTE	DOLLAR	FTE	DOLLAR	FTE	DOLLAR	FTE
NARCOTICS CONTROL ASSISTANCE								,
CORE								
EXPENSE & EQUIPMENT								
JUSTICE ASSISTANCE GRANT PROGR	5,883	0.00	0	0.00	0	0.00	0	0.00
TOTAL - EE	5,883	0.00	0	0.00	0	0.00	0	0.00
PROGRAM-SPECIFIC								
DEPT PUBLIC SAFETY	62,757	0.00	180,000	0.00	60,000	0.00	60,000	0.00
JUSTICE ASSISTANCE GRANT PROGR	3,673,938	0.00	4,900,000	0.00	4,450,000	0.00	4,450,000	0.00
TOTAL - PD	3,736,695	0.00	5,080,000	0.00	4,510,000	0.00	4,510,000	0.00
TOTAL	3,742,578	0.00	5,080,000	0.00	4,510,000	0.00	4,510,000	0.00
GRAND TOTAL	\$3,742,578	0.00	\$5,080,000	0.00	\$4,510,000	0.00	\$4,510,000	0.00

MISSOURI DEPARTMENT OF PUBI	LIC SAFETY						ECISION ITE	M DETAIL
Budget Unit	FY 2016	FY 2016	FY 2017	FY 2017	FY 2018	FY 2018	FY 2018	FY 2018
Decision Item	ACTUAL	ACTUAL	BUDGET	BUDGET	DEPT REQ	DEPT REQ	GOV REC	GOV REC
Budget Object Class	DOLLAR	FTE	DOLLAR	FTE	DOLLAR	FTE	DOLLAR	FTE
NARCOTICS CONTROL ASSISTANCE				-				
CORE								
SUPPLIES	2,736	0.00	0	0.00	0	0.00	0	0.00
OTHER EQUIPMENT	3,147	0.00	0	0.00	0	0.00	0	0.00
TOTAL - EE	5,883	0.00	0	0.00	0	0.00	0	0.00
PROGRAM DISTRIBUTIONS	3,736,695	0.00	5,080,000	0.00	4,510,000	0.00	4,510,000	0.00
TOTAL - PD	3,736,695	0.00	5,080,000	0.00	4,510,000	0.00	4,510,000	0.00
GRAND TOTAL	\$3,742,578	0.00	\$5,080,000	0.00	\$4,510,000	0.00	\$4,510,000	0.00
GENERAL REVENUE	\$0	0.00	\$0	0.00	\$0	0.00	\$0	0.00
FEDERAL FUNDS	\$3,742,578	0.00	\$5,080,000	0.00	\$4,510,000	0.00	\$4,510,000	0.00
OTHER FUNDS	\$0	0.00	\$0	0.00	\$0	0.00	\$0	0.00

Department of Public Safety	HB Section(s):
Edward Byrne Memorial Justice Assistance Grant (JAG)	
Program is found in the following core budget(s): Edward Byrne Memor	rial Justice Assistance Grant (JAG)

1. What does this program do?

The Edward Byrne Memorial Justice Assistance Grant (JAG) Program assists state, local, and tribal efforts to prevent or reduce crime and violence. The JAG Program is the primary provider of federal criminal justice funding to state and local jurisdictions. The JAG Program provides states and units of local governments with critical funding necessary to support a range of program areas including law enforcement, prosecution and court programs, prevention and education programs, corrections and community corrections, drug treatment and enforcement, crime victim and witness initiatives, and planning, evaluation, and technology improvement programs.

The Department of Justice (DOJ), Office of Justice Programs (OJP), Bureau of Justice Assistance (BJA) is the federal awarding agency.

2. What is the authorization for this program, i.e., federal or state statute, etc.? (Include the federal program number, if applicable.)

Title XI, Section 1111, Subtitle B of the federal Violence Against Women and Department of Justice Reauthorization Act of 2005, as amended and reauthorized [Public Law 109-162, 42 U.S.C. 3751(a)]; CFDA #16.738

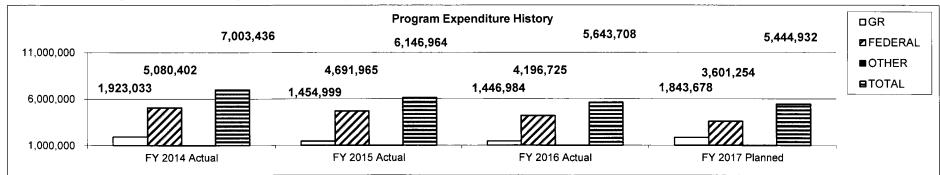
3. Are there federal matching requirements? If yes, please explain.

No

4. Is this a federally mandated program? If yes, please explain.

No

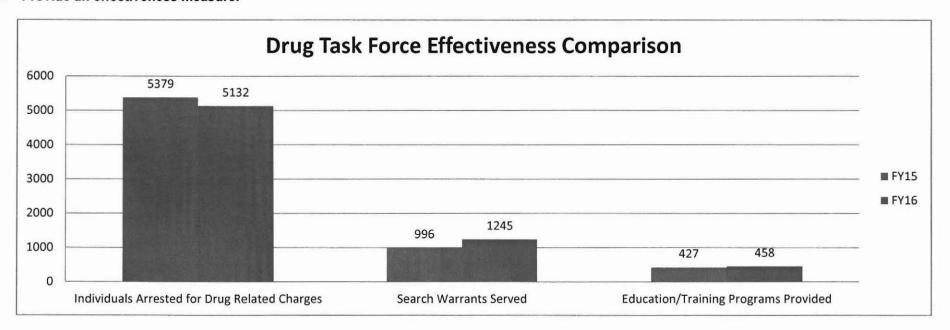
5. Provide actual expenditures for the prior three fiscal years and planned expenditures for the current fiscal year.

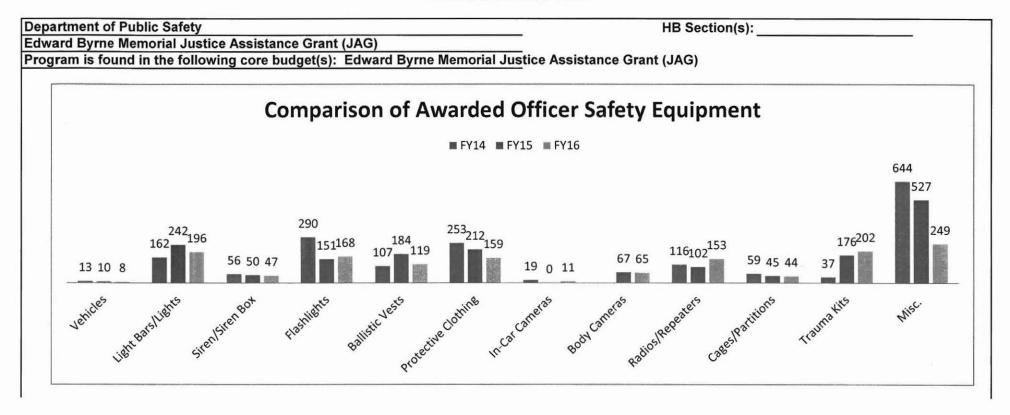


6. What are the sources of the "Other " funds?

Department of Public Safety	HB Section(s):
Edward Byrne Memorial Justice Assistance Grant (JAG)	
Program is found in the following core budget(s): Edward Byrne Memorial Justic	ce Assistance Grant (JAG)

7a. Provide an effectiveness measure.





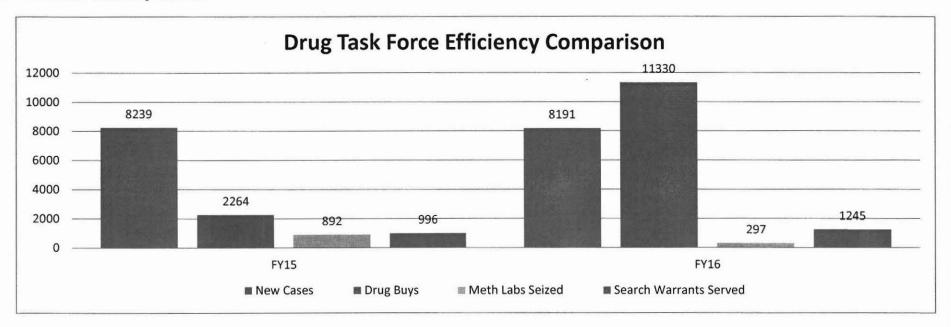
Department of Pu	blic Safety
------------------	-------------

HB Section(s):

Edward Byrne Memorial Justice Assistance Grant (JAG)

Program is found in the following core budget(s): Edward Byrne Memorial Justice Assistance Grant (JAG)

7b. Provide an efficiency measure.



7c. Provide the number of clients/individuals served, if applicable.

N/A

7d. Provide a customer satisfaction measure, if available.

Department of Public Safety	HB Section(s):
John R. Justice (JRJ) Program	
Program is found in the following core budget(s): John R. Justice (JRJ) Program	

1. What does this program do?

The John R. Justice (JRJ) Program was created to encourage qualified attorneys to choose careers as prosecutors and public defenders and to continue in that service.

The JRJ Program provides loan repayment assistance for local, state, and federal public defenders and local and state prosecutors who commit to continued employment as public defenders and prosecutors for at least three (3) years. An attorney must not be in default on repayment of any federal student loans.

The U.S. Department of Justice (DOJ), Office of Justice Programs (OJP), Bureau of Justice (BJA) is the federal awarding agency.

2. What is the authorization for this program, i.e., federal or state statute, etc.? (Include the federal program number, if applicable.)

John R. Justice Prosecutors and Defenders Incentive Act, codified at 42 U.S.C. 3797cc-21; CFDA #16.816

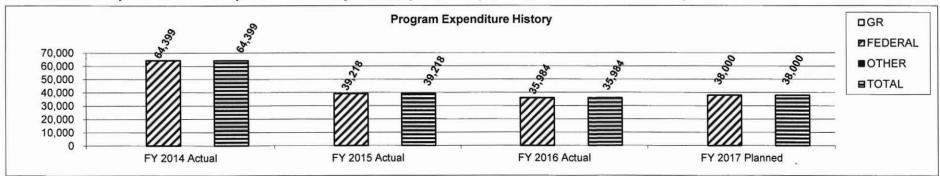
3. Are there federal matching requirements? If yes, please explain.

No

4. Is this a federally mandated program? If yes, please explain.

No

5. Provide actual expenditures for the prior three fiscal years and planned expenditures for the current fiscal year.



6. What are the sources of the "Other " funds?

Departmen	t of	f Publi	c S	afety	1
-----------	------	---------	-----	-------	---

HB Section(s):

John R. Justice (JRJ) Program

Program is found in the following core budget(s): John R. Justice (JRJ) Program

7a. Provide an effectiveness measure.

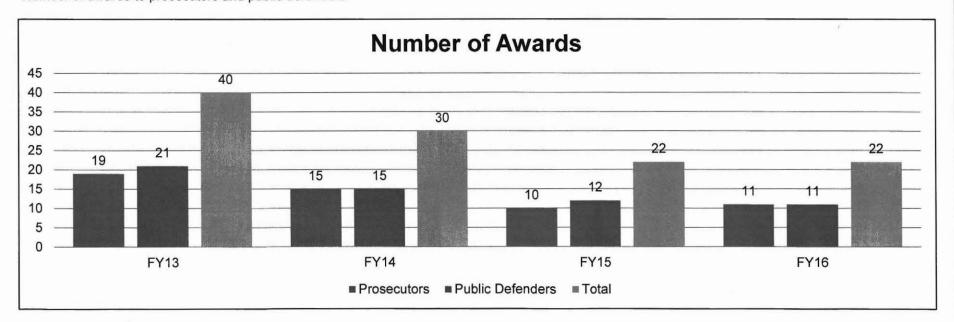
Prosecutors and public defenders remaining employed with their current positions

7b. Provide an efficiency measure.

Years of service in the field

7c. Provide the number of clients/individuals served, if applicable.

Number of awards to prosecutors and public defenders



7d. Provide a customer satisfaction measure, if available.

Budget Unit 81360C

· OOKETHAR	IAL SUMMARY FY	′ 2018 Budg	et Request			FY 2018	Governor's F	Recommend	ation	
	GR	Federal	Other	Total E		GR	Federal	Other	Total	Е
PS	0	0	0	0	PS	0	0	0	0	
E	0	0	0	0	EE	0	, 0	0	0	
PSD	5,130,000	0	7,200,000	12,330,000	PSD	0	0	7,200,000	7,200,000	
ΓRF	0	0	0	0	TRF	0	0	0	0	
Γotal	5,130,000	0	7,200,000	12,330,000	Total	0	0	7,200,000	7,200,000	
FTE	0.00	0.00	0.00	0.00	FTE	0.00	0.00	0.00	0.00	
Est. Fringe	0	0	0	0	Est. Fringe	0	0	0	0	
Note: Fringes bud	lgeted in House E	Bill 5 except fo	or certain frin	ges	Note: Fringes b	udgeted in Ho	use Bill 5 exc	ept for certair	n fringes	
budgeted directly t	d directly to MoDOT, Highway Patrol, and Conservation. budgeted directly to MoDOT, Highway Patrol, and Conservation.									

2. CORE DESCRIPTION

Department of Public Safety

The Deputy Sheriff Salary Supplementation Fund was created through the passage HB 2224 in the 2008 session(Section 57.278 RSMo). It provided that the sheriff shall receive an additional \$10 fee for service of any civil summons, writ, subpoena or other court order. The money received by the sheriff shall be collected by the county treasurer and made payable to the state treasurer. The money paid to the state treasurer shall be deposited into the "Deputy Sheriff Salary Supplementation Fund".

The Missouri Sheriff Methamphetamine Relief Taskforce (MoSMART) shall administer the fund. MoSMART is responsible for administering the Deputy Sheriff Salary Supplementation Fund that is used to supplement the salaries of county deputy sheriffs. In addition, MoSMART is responsible for approving applications for the fund.

The money in the fund shall be used solely to supplement the salaries, and employee benefits resulting from such salary increases, of county deputy sheriffs.

For the 2017 budget three items were included for the MSA.

For the purpose of funding grants related to the issuance of the conceal and carry permits for all counties of real time sharing of MoDex core, MoDex core interfaced mobile evidence collection software documenting crime for accident, and incidents, class III counties CCW equipment, and class III counties enhanced sheriff and deputy training and products through the MSATA. The grant recipient shall not use more than four percent (4%) of the grant award for administrative costs (\$1,630,000) GR

Department of Public Safety Budget Unit 81360C

Division - Office of the Director

Core - MOSMART/Deputy Sheriff Salary Supplemental Fund HB Section 08.025

For the purpose of funding grants related to the issuance of a Jail Management System. The grant recipient shall not use more than four percent (4%) of the grant award for administrative costs. (\$1,000,000) GR

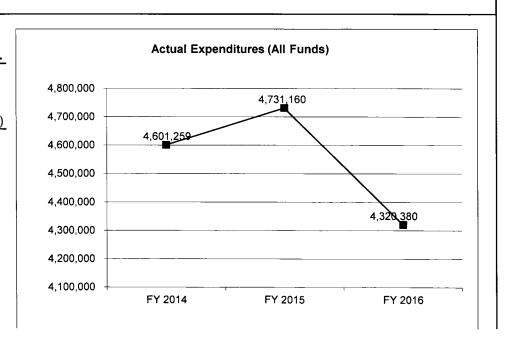
For the purpose of funding grants related to the issuance of a Multi-Modal Biometric Identification System. The grant recipient shall not use more than four percent (4%) of the grant award for administrative costs. (\$2,500,000) GR

3. PROGRAM LISTING (list programs included in this core funding)

The DSSSF program is administered by the Missouri Sheriff Methamphetamine Relief Taskforce (MoSMART) created under Section 650.350 RSMo. Technical assistance through administrative duties is provided to the MoSMART Board by the Missouri Department of Public Safety, Office of the Director.

4. FINANCIAL HISTORY

	FY 2014 Actual	FY 2015 Actual	FY 2016 Actual	FY 2017 Current Yr.
Appropriation (All Funds) Less Reverted (All Funds)	5,400,000 0	9,500,000	7,200,000	12,330,000
Less Restricted (All Funds) Budget Authority (All Funds)	5,400,000	9,500,000	7,200,000	(5,130,000) 7,200,000
Actual Expenditures (All Funds) Unexpended (All Funds)	4,601,259 798,741	4,731,160 4,768,840	4,320,380 2,879,620	_N/A _N/A
Unexpended, by Fund: General Revenue Federal Other	0 0 798,741	4,100,000 0 668,840	0 0 2,879,620	N/A N/A N/A



Department of Public Safety Division - Office of the Director	Budget Unit 81360C	
Core - MOSMART/Deputy Sheriff Salary Supplemental Fund	HB Section 08.025	
Reverted includes the statutory three-percent reserve amount (when applica Restricted includes any Governor's Expenditure Restrictions which remained	·	
NOTES:		

CORE RECONCILIATION DETAIL

STATE

MOSMART

5. COF	RE F	REC	ONCIL	IATION	DETAIL
--------	------	-----	-------	---------------	---------------

		Budget Class	FTE	GR	Federal	Other	Total	Explanation
TAFP AFTER VET	OES						·	
		PD	0.00	5,130,000	0	7,200,000	12,330,000)
		Total	0.00	5,130,000	0	7,200,000	12,330,000	_
DEPARTMENT CO	RE REQUEST							_
		PD	0.00	5,130,000	0	7,200,000	12,330,000)
		Total	0.00	5,130,000	0	7,200,000	12,330,000	-) =
GOVERNOR'S AD	DITIONAL COR	E ADJUST	MENTS					
Core Reduction	1584 2457	PD	0.00	(1,630,000)	0	0	(1,630,000)) FY 18 core reduction
Core Reduction	1585 2458	PD	0.00	(1,000,000)	0	0	(1,000,000)) FY 18 core reduction
Core Reduction	1586 2459	PD	0.00	(2,500,000)	0	0	(2,500,000)) FY 18 core reduction
NET (SOVERNOR CH	ANGES	0.00	(5,130,000)	0	0	(5,130,000))
GOVERNOR'S RE	COMMENDED	CORE						
		PD	0.00	0	0	7,200,000	7,200,000	<u>)</u>
		Total	0.00	0	0	7,200,000	7,200,000	<u> </u>

DECISION ITEM SUMMARY

Budget Unit		-						
Decision Item	FY 2016	FY 2016	FY 2017	FY 2017	FY 2018	FY 2018	FY 2018	FY 2018
Budget Object Summary	ACTUAL	ACTUAL	BUDGET	BUDGET	DEPT REQ	DEPT REQ	GOV REC	GOV REC
Fund	DOLLAR	FTE	DOLLAR	FTE	DOLLAR	FTE	DOLLAR	FTE
MOSMART								
CORE								
PROGRAM-SPECIFIC								
GENERAL REVENUE	0	0.00	5,130,000	0.00	5,130,000	0.00	0	0.00
DEPUTY SHERIFF SALARY SUPPL	4,320,380	0.00	7,200,000	0.00	7,200,000	0.00	7,200,000	0.00
TOTAL - PD	4,320,380	0.00	12,330,000	0.00	12,330,000	0.00	7,200,000	0.00
TOTAL	4,320,380	0.00	12,330,000	0.00	12,330,000	0.00	7,200,000	0.00
GRAND TOTAL	\$4,320,380	0.00	\$12,330,000	0.00	\$12,330,000	0.00	\$7,200,000	0.00

MISSOURI DEPARTMENT OF PUB	LIC SAFETY						DECISION ITI	EM DETAIL
Budget Unit	FY 2016	FY 2016	FY 2017	FY 2017	FY 2018	FY 2018	FY 2018	FY 2018
Decision Item	ACTUAL	ACTUAL	BUDGET	BUDGET	DEPT REQ	DEPT REQ	GOV REC	GOV REC
Budget Object Class	DOLLAR	FTE	DOLLAR	FTE	DOLLAR	FTE	DOLLAR	FTE
MOSMART								
CORE								
PROGRAM DISTRIBUTIONS	4,320,380	0.00	12,330,000	0.00	12,330,000	0.00	7,200,000	0.00
TOTAL - PD	4,320,380	0.00	12,330,000	0.00	12,330,000	0.00	7,200,000	0.00
GRAND TOTAL	\$4,320,380	0.00	\$12,330,000	0.00	\$12,330,000	0.00	\$7,200,000	0.00
GENERAL REVENUE	\$0	0.00	\$5,130,000	0.00	\$5,130,000	0.00	\$0	0.00
FEDERAL FUNDS	\$0	0.00	\$0	0.00	\$0	0.00	\$0	0.00
OTHER FUNDS	\$4,320,380	0.00	\$7,200,000	0.00	\$7,200,000	0.00	\$7,200,000	0.00

Department of Pi	ublic Safety					Budget Unit 8	1356C				
Division - Office of the Director						_					
Core - Cyber Crir	me Task Force G	rants				HB Section <u>0</u>	8.030				
I. CORE FINANC	CIAL SUMMARY				<u>.</u>						
	FY	/ 2018 Budge	t Request				FY 2018	Governor's R	ecommend	ation	
	GR	Federal	Other	Total	E		GR	Federal	Other	Total	E
PS	15,500	0	0	15,500		PS	15,500	0	0	15,500	
EE	8,500	0	0	8,500		EE	8,500	0	0	8,500	
PSD	1,476,700	0	0	1,476,700		PSD	1,476,700	0	0	1,476,700	
ΓRF	0	0	0	0		TRF	0	0	0	0	
Γotal	1,500,700	0	0	1,500,700	- =	Total _	1,500,700	0	0	1,500,700	- =
FTE	0.00	0.00	0.00	0.00	ı	FTE	0.00	0.00	0.00	0.00)
Est. Fringe	4,232	0	0	4,232	1	Est. Fringe	4,232	0	0	4,232]
Vote: Fringes bud	dgeted in House E	Bill 5 except fo	r certain frin	ges	1	Note: Fringes	budgeted in Hol	use Bill 5 exce	pt for certair	n fringes	1
oudgeted directly	to MoDOT, Highw	ay Patrol, and	d Conservati	on.		budgeted direc	tly to MoDOT, F	Highway Patrol	, and Conse	rvation.	
Other Funds:						Other Funds:					
2. CORE DESCR	IPTION										

The State Cyber Crime Grant (SCCG) Program was created to continue funding for the multi-jurisdictional cyber crime task forces. Funds are awarded to law enforcement entities to reduce Internet sex crimes against children and improve public safety through investigations, forensics, and prevention.

These grants were previously funded through state appropriated Internet Cyber Crime Grant (ICCG) and federal appropriated ARRA (stimulus) funds.

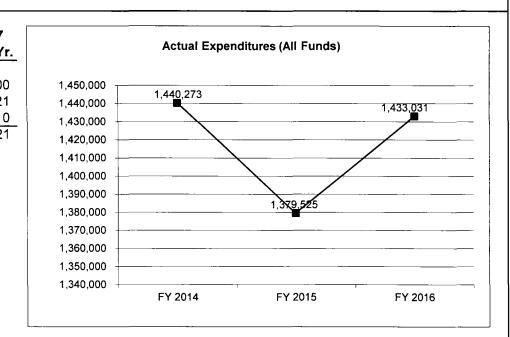
3. PROGRAM LISTING (list programs included in this core funding)

State Cyber Crime Task Forces

Department of Public Safety	Budget Unit 81356C
Division - Office of the Director	
Core - Cyber Crime Task Force Grants	HB Section <u>08.030</u>

4. FINANCIAL HISTORY

1				
	FY 2014 Actual	FY 2015 Actual	FY 2016 Actual	FY 2017 Current Yr
A	4 500 000	4 500 000	4 500 000	4 500 700
Appropriation (All Funds)	1,500,000	1,500,000	1,500,000	1,500,700
Less Reverted (All Funds)	45,000	45,000	45,000	45,021
Less Restricted (All Funds)	0	0	0	0
Budget Authority (All Funds)	1,545,000	1,545,000	1,545,000	1,545,721
Actual Expenditures (All Funds)	1,440,273	1,379,525	1,433,031	N/A
Unexpended (All Funds)	104,727	165,475	111,969	N/A
Unexpended, by Fund: General Revenue Federal Other	0 0 0	0 0 0	0 0 0	N/A N/A N/A



Reverted includes the statutory three-percent reserve amount (when applicable).

Restricted includes any Governor's Expenditure Restrictions which remained at the end of the fiscal year (when applicable).

NOTES:

STATE

INTERNET SEX CRIMES TSF GRANTS

5. CORE RECONCILIATION DETAIL

			Budget Class	FTE	GR	Federal	Other	Total	Explanation
TAFP AFTER VETO	FS								
.,,			PS	0.00	35,700	0	0	35,700	
			EE	0.00	10,000	0	0	10,000	
			PD	0.00	1,455,000	0	0	1,455,000	
			Total	0.00	1,500,700	0	0	1,500,700	
DEPARTMENT COR	E ADJ	USTME	NTS						
Core Reallocation	327	2941	PS	0.00	(20,200)	0	0	(20,200)	Core reallocation to provide more funds to task forces
Core Reallocation	327	2951	EE	0.00	(1,500)	0	0	(1,500)	Core reallocation to provide more funds to task forces
Core Reallocation	327	3231	PD	0.00	21,700	0	0	21,700	Core reallocation to provide more funds to task forces
NET DE	PART	MENT (CHANGES	0.00	0	0	0	0	
DEPARTMENT COR	E REQ	UEST							
			PS	0.00	15,500	0	0	15,500	1
			EE	0.00	8,500	0	0	8,500	
			PD	0.00	1,476,700	0	0	1,476,700	<u> </u>
			Total	0.00	1,500,700	0	0	1,500,700	 -
GOVERNOR'S REC	OMME	NDED (CORE						
			PS	0.00	15,500	0	0	15,500	l
			EE	0.00	8,500	0	0	8,500	
			PD	0.00	1,476,700	0	0	1,476,700)
			Total	0.00	1,500,700	0	0	1,500,700	1

MICCOLIDI	DEPARTMENT	OF DURI	IC SAFETY
IMIGGUURI	DEPARTMENT	UE FUDL	JUSAFELL

DECISION ITEM SUMMARY

Budget Unit								_
Decision Item	FY 2016	FY 2016	FY 2017	FY 2017	FY 2018	FY 2018	FY 2018	FY 2018
Budget Object Summary	ACTUAL	ACTUAL	BUDGET	BUDGET	DEPT REQ	DEPT REQ	GOV REC	GOV REC
Fund	DOLLAR	FTE	DOLLAR	FTE	DOLLAR	FTE	DOLLAR	FTE
INTERNET SEX CRIMES TSF GRANTS		·					· ·	
CORE								
PERSONAL SERVICES								
GENERAL REVENUE	17,003	0.43	35,700	0.00	15,500	0.00	15,500	0.00
TOTAL - PS	17,003	0.43	35,700	0.00	15,500	0.00	15,500	0.00
EXPENSE & EQUIPMENT								
GENERAL REVENUE	9,167	0.00	10,000	0.00	8,500	0.00	8,500	0.00
TOTAL - EE	9,167	0.00	10,000	0.00	8,500	0.00	8,500	0.00
PROGRAM-SPECIFIC								
GENERAL REVENUE	1,406,861	0.00	1,455,000	0.00	1,476,700	0.00	1,476,700	0.00
TOTAL - PD	1,406,861	0.00	1,455,000	0.00	1,476,700	0.00	1,476,700	0.00
TOTAL	1,433,031	0.43	1,500,700	0.00	1,500,700	0.00	1,500,700	0.00
Cyber Crimes Task Force Grant - 1812002								
PERSONAL SERVICES								
GENERAL REVENUE	0	0.00	0	0.00	0	0.00	15,000	0.00
TOTAL - PS	0	0.00	0	0.00	0	0.00	15,000	0.00
PROGRAM-SPECIFIC								
GENERAL REVENUE	0	0.00	0	0.00	0	0.00	485,000	0.00
TOTAL - PD	0	0.00	0	0.00	0	0.00	485,000	0.00
TOTAL	0	0.00	0	0.00	0	0.00	500,000	0.00
GRAND TOTAL	\$1,433,031	0.43	\$1,500,700	0.00	\$1,500,700	0.00	\$2,000,700	0.00

DECISION ITEM DETAIL MISSOURI DEPARTMENT OF PUBLIC SAFETY

Budget Unit	FY 2016	FY 2016	FY 2017	FY 2017	FY 2018	FY 2018	FY 2018	FY 2018
Decision Item	ACTUAL	ACTUAL	BUDGET	BUDGET	DEPT REQ	DEPT REQ	GOV REC	GOV REC
Budget Object Class	DOLLAR	FTE	DOLLAR	FTE	DOLLAR	FTE	DOLLAR	FTE
INTERNET SEX CRIMES TSF GRANTS								
CORE								
ACCOUNTANT II	327	0.01	918	0.00	418	0.00	418	0.00
PUBLIC SAFETY MANAGER BAND 2	5,286	0.09	10,302	0.00	4,302	0.00	4,302	0.00
PUBLIC SAFETY PROG REP I	5,725	0.18	6,630	0.00	5,630	0.00	5,630	0.00
PUBLIC SAFETY PROG REP II	2,418	0.07	7,890	0.00	1,890	0.00	1,890	0.00
PUBLIC SAFETY PROG SPEC	3,178	0.08	9,122	0.00	3,122	0.00	3,122	0.00
CLERK	69	0.00	838	0.00	138	0.00	138	0.00
TOTAL - PS	17,003	0.43	35,700	0.00	15,500	0.00	15,500	0.00
TRAVEL, IN-STATE	1,518	0.00	4,490	0.00	1,490	0.00	1,490	0.00
TRAVEL, OUT-OF-STATE	2,333	0.00	0	0.00	1,500	0.00	1,500	0.00
SUPPLIES	306	0.00	1,900	0.00	900	0.00	900	0.00
PROFESSIONAL DEVELOPMENT	255	0.00	0	0.00	300	0.00	300	0.00
COMMUNICATION SERV & SUPP	1,775	0.00	1,995	0.00	1,995	0.00	1,995	0.00
PROFESSIONAL SERVICES	396	0.00	715	0.00	715	0.00	715	0.00
M&R SERVICES	166	0.00	100	0.00	100	0.00	100	0.00
MOTORIZED EQUIPMENT	0	0.00	0	0.00	300	0.00	300	0.00
OFFICE EQUIPMENT	1,066	0.00	500	0.00	500	0.00	500	0.00
OTHER EQUIPMENT	1,352	0.00	300	0.00	700	0.00	700	0.00
TOTAL - EE	9,167	0.00	10,000	0.00	8,500	0.00	8,500	0.00
PROGRAM DISTRIBUTIONS	1,406,861	0.00	1,455,000	0.00	1,476,700	0.00	1,476,700	0.00
TOTAL - PD	1,406,861	0.00	1,455,000	0.00	1,476,700	0.00	1,476,700	0.00
GRAND TOTAL	\$1,433,031	0.43	\$1,500,700	0.00	\$1,500,700	0.00	\$1,500,700	0.00
GENERAL REVENUE	\$1,433,031	0.43	\$1,500,700	0.00	\$1,500,700	0.00	\$1,500,700	0.00
FEDERAL FUNDS	\$0	0.00	\$0	0.00	\$0	0.00	\$0	0.00
OTHER FUNDS	\$0	0.00	\$0	0.00	\$0	0.00	\$0	0.00

Department of Public Safety	HB Section(s):
State Cyber Crime Grant (SCCG) Program	
Program is found in the following core budget(s): State Cyber Crime Grant (SCCG) Program	

1. What does this program do?

The State Cyber Crime Grant (SCCG) Program was created to continue funding for the multi-jurisdictional cyber crime task forces. Funds are awarded to law enforcement entities to reduce Internet sex crimes against children and improve public safety through investigations, forensics, and prevention.

Permissible budget categories include: personnel, travel, equipment, supplies/operations, and contractual. Funds may be used to pay the salaries of detectives and computer forensic personnel whose focus is investigating Internet sex crimes against children, including but not limited to, enticement of a child, possession or promotion of child pornography. Funds may also be used to fund training of law enforcement and forensic personnel as well as prosecuting attorneys and circuit attorneys; items directly related to digital imaging, preventing, or combating cyber crime activities, or evidence storage; costs directly associated with operating a cyber crime task force and its activities; or fees of a trainer or consultant to host training at the project agency site.

2. What is the authorization for this program, i.e., federal or state statute, etc.? (Include the federal program number, if applicable.)

HB 8.030

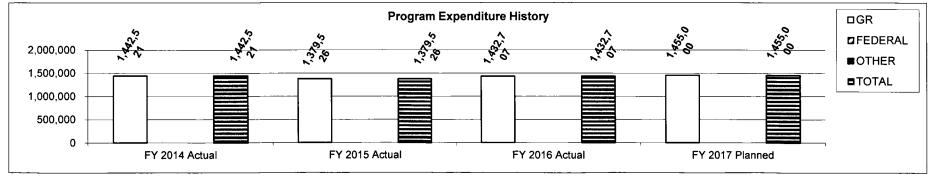
3. Are there federal matching requirements? If yes, please explain.

No

4. Is this a federally mandated program? If yes, please explain.

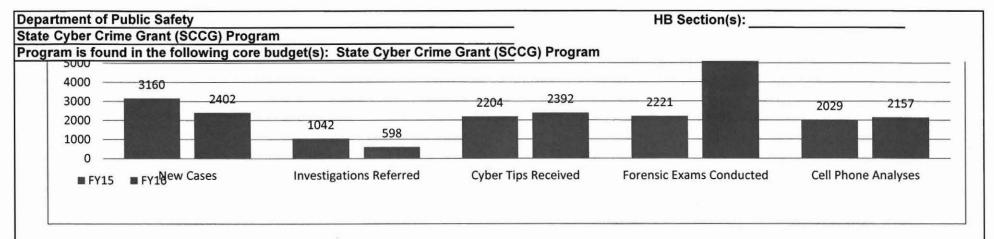
No

5. Provide actual expenditures for the prior three fiscal years and planned expenditures for the current fiscal year.



6. What are the sources of the "Other " funds?

partment of Pu			HB Section(s):				
	Grant (SCCG) Program	ate Cyber Crime Grant (SCCG) Program					
	in the following core budget(s): Sta	ate Cyber Crime Grant (SCCG) Program					
/A							
Provide an e	ffectiveness measure.						
		Effectiveness Compari	son	1 204			
700		620					
600		628					
600	1 - 1 - 1 - 1 - 1 - 1 - 1 - 1 - 1 - 1 -						
500							
400							
	318			■ FY15			
300	263		252 248	■ FY16			
200							
100							
100							
0	Individuals Arrested	Search Warrants Served	Prevention & Education Programs Provided				
Provide an e	fficiency measure.						
		Efficiency Communica					
		Efficiency Compariso	Ш				
10000			8620				
			0020				
8000				-			
7000 —— 6000 ——							
5000							



7c. Provide the number of clients/individuals served, if applicable.

N/A

7d. Provide a customer satisfaction measure, if available.

N/A

NEW DECISION ITEM

OF

RANK:

Department of Public Safety Division - Office of the Director					Budget Unit	81356C			
	ber Crime Grant l)I#1812004	HB Section	8.030			
1. AMOUNT	OF REQUEST								
	FY 2	2018 Budget	Request			FY 201	8 Governor's	Recommend	lation
	GR	Federal	Other	Total	E	GR	Federal	Other	Total E
PS	507	0	0	507	PS	15,000	0	0	15,000
EE	0	0	0	0	EE	0	0	0	0
PSD	499,493	0	0	499,493	PSD	485,000	0	0	485,000
TRF _	0	0	0	0	TRF	0	0	0	0_
Total =	500,000	0	0	500,000	Total	500,000	0	0	500,000
FTE	0.00	0.00	0.00	0.00	FTE	0.00	0.00	0.00	0.00
Est. Fringe	138	0	0	138	Est. Fringe	4,095	0	0	4,095
	s budgeted in Hous					es budgeted in l			
budgeted dire	ctly to MoDOT, Hig	ghway Patrol,	and Conserv	ration.	budgeted dir	ectly to MoDOT	r, Highway Pa	trol, and Cons	servation.
Other Funds:					Other Funds	:			
2. THIS REQ	UEST CAN BE CA	TEGORIZED	AS:			· · · · · · · · · · · · · · · · · · ·			
N	New Legislation				New Program	_	F	und Switch	
			Program Expansion	n Expansion Cost to Continue					
	GR Pick-Up		_		Space Request		E	Equipment Re	placement
F	Pay Plan				Other:				

The Cyber Crimes Grants have been at the same funding levels for the past nine years(\$1.5m). The grant faces problems with stress, turnover and retraining costs. The number of forensic exams increased from 2200 to 8600 last year but there were decreases in new cases dut to the problems previously mentioned. These multi-jurisdictional cyber task forces need additional resources to meet the increasing demand of stopping sexual predators and the ever evolving technology in the battle to protect the children of Missouri. The equipment needed to keep pace with the offenders has become exponentially more expensive, and additional personnel is

NEW DECISION ITEM

RANK:	13	OF	27

Department of Public Safety		Budget Unit	81356C
Division - Office of the Director			·
DI Name - Cyber Crime Grant Increase	DI#1812004	HB Section	8.030

needed.

4. DESCRIBE THE DETAILED ASSUMPTIONS USED TO DERIVE THE SPECIFIC REQUESTED AMOUNT. (How did you determine that the requested number of FTE were appropriate? From what source or standard did you derive the requested levels of funding? Were alternatives such as outsourcing or automation considered? If based on new legislation, does request tie to TAFP fiscal note? If not, explain why. Detail which portions of the request are one-times and how those amounts were calculated.)

The amounts requested for these positions are based on actual expected portion of salaries with a larger amount going to task forces.

5. BREAK DOWN THE REQUEST BY BU	Dept Req	Dept Req	Dept Req	Dept Req	Dept Req	Dept Req	Dept Req	Dept Req	Dept Req	
	GR	GR	FED	FED	OTHER	OTHER	TOTAL	TOTAL	One-Time	
Budget Object Class/Job Class	DOLLARS	FTE	DOLLARS	FTE	DOLLARS	FTE	DOLLARS	FTE	DOLLARS	Ε
Public Safety Program Representative II	507	0.0					507	0.0		
							0	0.0		
Total PS	507	0.0	0	0.0	0	0.0	507	0.0	0	
	0						0			
	0						0			
	0						0			
	0						0		0	
	0						0		0	
	0						0			
Total EE	0		0		0		0		0	
Program Distributions	499,493						499,493			
Total PSD	499,493		0		0		499,493		0	
Transfers										
Total TRF	0		0		0		0		0	
L										

NEW DECISION ITEM

RANK: 13 OF 27

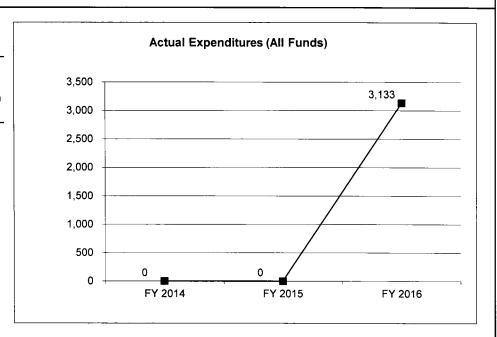
			Budget Unit	81356C					
Division - Office of the Director DI Name - Cyber Crime Grant Increase DI#1812004									
	DI#1812004	ŀ	B Section	8.030					
500,000	0.0	0	0.0	0	0.0	500,000	0.0	0	
Gov Rec GR	Gov Rec GR	Gov Rec FED	Gov Rec FED	Gov Rec OTHER	Gov Rec OTHER	Gov Rec TOTAL	Gov Rec TOTAL	Gov Rec One-Time	E
15,000		DOLLARO		<u> </u>	, , , _	15,000		DOLLARO	
15,000	0.0	0	0.0	0	0.0	15,000	0.0	0	
						0 0 0			
		0			-	0		0	
485,000 485,000		0		0	-	485,000 485,000		0	
0		0		0		0		0	
500,000	0.0		0.0	0	0.0	500,000	0.0	0	
	500,000 Gov Rec GR DOLLARS 15,000 15,000 485,000 485,000	Gov Rec Gov Rec GR GR DOLLARS FTE 15,000 0.0 15,000 0.0 485,000 485,000	500,000 0.0 0 Gov Rec GR GR GR DOLLARS FTE DOLLARS FED DOLLARS 15,000 0.0 0 485,000 0 0	Gov Rec FED FED FED FED FTE DOLLARS FTE 15,000 0 0 0.0 0	S00,000 0.0 0 0.0 0 Gov Rec GR GR GR FED DOLLARS GOV Rec FED OTHER DOLLARS FTE DOLLARS FTE DOLLARS 15,000 0 0 0 0 485,000 0 0 0 0	S00,000	500,000 0.0 0 0.0 0.0 500,000 Gov Rec GR GR GR FED DOLLARS Gov Rec FED FED OTHER OTHER TOTAL DOLLARS FTE DOLLARS FTE DOLLARS FTE DOLLARS FTE DOLLARS T15,000 0 0 0 0 0 15,000 0 0<	S00,000	S00,000

MISSOURI DEPARTMENT OF PUBLIC SAFETY **DECISION ITEM DETAIL Budget Unit** FY 2016 FY 2016 FY 2017 FY 2017 FY 2018 FY 2018 FY 2018 FY 2018 **Decision Item ACTUAL ACTUAL BUDGET BUDGET DEPT REQ DEPT REQ GOV REC GOV REC Budget Object Class DOLLAR** FTE **DOLLAR** FTE DOLLAR FTE **DOLLAR** FTE **INTERNET SEX CRIMES TSF GRANTS** Cyber Crimes Task Force Grant - 1812002 PUBLIC SAFETY PROG REP II 0.00 0.00 0 0.00 15,000 0.00 **TOTAL - PS** 0 0.00 0 0.00 0 0.00 15,000 0.00 PROGRAM DISTRIBUTIONS 0 0.00 0 0.00 0 0.00 485,000 0.00 **TOTAL - PD** 0 0.00 0 0.00 0 0.00 485,000 0.00 **GRAND TOTAL** \$0 0.00 \$0 0.00 \$0 0.00 \$500,000 0.00 \$0 \$0 **GENERAL REVENUE** 0.00 0.00 \$0 0.00 \$500,000 0.00 **FEDERAL FUNDS** \$0 0.00 \$0 0.00 \$0 0.00 \$0 0.00 OTHER FUNDS \$0 0.00 \$0 0.00 \$0 0.00 \$0 0.00

	Public Safety		·		Budget Unit	81358C				
	e of the Director				UD Coation	00 024				
Core - Funding For the Fallen					HB Section	06.031				
I. CORE FINAN	NCIAL SUMMARY									
	FY	2018 Budge	t Request			FY 2018 (Governor's R	ecommendat	tion	
	GR	Federal	Other	Total E		GR	Federal	Other	Total E	
PS	0	0	0	0	PS	0	0	0	0	
E	0	0	0	0	EE	0	0	0	0	
PSD	100,000	0	0	100,000	PSD	50,000	0	0	50,000	
ΓRF	0	0	0	0	TRF	0	0	0	0_	
Γotal	100,000	0	0	100,000	Total	50,000	0	0	50,000	
TE	0.00	0.00	0.00	0.00	FTE	0.00	0.00	0.00	0.00	
Est. Fringe	0 1	0	0	0	Est. Fringe	0 [0		0	
	- i		- 1			budgeted in Hou	- 1	• 1		
Vote: Fringes bi	unoceleo in House Bi									
Note: Fringes bu						_		•	•	
	ly to MoDOT, Highwa				budgeted dire	ctly to MoDOT, H		•	•	
						_		•	•	
oudgeted directly Other Funds:	ly to MoDOT, Highwa				budgeted dire	_		•	•	
oudgeted directly	ly to MoDOT, Highwa				budgeted dire	_		•	•	 -
Other Funds: 2. CORE DESCI This appropriation appropriat	ly to MoDOT, Highwa	y Patrol, and	d Conservatio	financial assistance	Other Funds: to the spouses and	ctly to MoDOT, H	ighway Patro	and Conserve	rs, paramedics	
Other Funds: 2. CORE DESCI This appropriation appropriat	RIPTION on funds not-for-profilical technicians, corr	y Patrol, and	d Conservatio	financial assistance	Other Funds: to the spouses and	ctly to MoDOT, H	ighway Patro	and Conserve	rs, paramedics	
Other Funds: C. CORE DESCI This appropriation are outside the property of th	RIPTION on funds not-for-profilical technicians, corr	t organizatio	ns to provide	financial assistance	Other Funds: to the spouses and	ctly to MoDOT, H	ighway Patro	and Conserve	rs, paramedics	
Other Funds: 2. CORE DESCI This appropriation of the property mediane outside the property mediane ou	RIPTION on funds not-for-profilical technicians, corrogram's scope	t organizatio	ns to provide	financial assistance	Other Funds: to the spouses and	ctly to MoDOT, H	ighway Patro	and Conserve	rs, paramedics	
Other Funds: C. CORE DESCI This appropriation are outside the property of th	RIPTION on funds not-for-profilical technicians, corrogram's scope	t organizatio	ns to provide	financial assistance	Other Funds: to the spouses and	ctly to MoDOT, H	ighway Patro	and Conserve	rs, paramedics	
Other Funds: 2. CORE DESCI This appropriation of the property mediane outside the property mediane ou	RIPTION on funds not-for-profilical technicians, corrogram's scope	t organizatio	ns to provide	financial assistance	Other Funds: to the spouses and	ctly to MoDOT, H	ighway Patro	and Conserve	rs, paramedics	

4. FINANCIAL HISTORY

	FY 2014 Actual	FY 2015 Actual	FY 2016 Actual	FY 2017 Current Yr.
Appropriation (All Funds)	0	0	100,000	100,000
Less Reverted (All Funds)	0	0	(3,000)	(3,000)
Less Restricted (All Funds)	0	0) O	O O
Budget Authority (All Funds)	0	0	97,000	97,000
Actual Expenditures (All Funds)	0	0	3,133	N/A
Unexpended (All Funds)	0	0	93,867	N/A
Unexpended, by Fund:				
General Revenue	0	0	93,867	N/A
Federal	0	0	0	N/A
Other	0	0	0	N/A



Reverted includes the statutory three-percent reserve amount (when applicable).

Restricted includes any Governor's Expenditure Restrictions which remained at the end of the fiscal year (when applicable).

NOTES:

CORE RECONCILIATION DETAIL

STATE

FUNDING FOR FALLEN

5. CORE RECONCILIATION DETAIL

		Budget Class	FTE	GR	Federal	Other		Total	Explanation
TAFP AFTER VETO	EC				- Cuciui	Other		10tai	Explanation
IAFP AFIER VEIO	ES	PD	0.00	100,000	0		0	100,000	
		Total	0.00	100,000	0		0	100,000	-
DEPARTMENT COR	RE REQUEST								=
		PD	0.00	100,000	0		0	100,000	•
		Total	0.00	100,000	0		0	100,000	- -
GOVERNOR'S ADD	ITIONAL COR	E ADJUST	MENTS						
Core Reduction	1587 9610	PD	0.00	(50,000)	0		0	(50,000)	FY 18 core reduction
NET GO	OVERNOR CH	ANGES	0.00	(50,000)	0		0	(50,000)	1
GOVERNOR'S REC	OMMENDED (CORE							
		PD	0.00	50,000	0		0	50,000	
		Total	0.00	50,000	0		0	50,000	- -

MISSOURI DEPARTMENT OF PUBLIC SAFETY

DECISION ITEM SUMMARY

			_					
Budget Unit								
Decision Item	FY 2016	FY 2016	FY 2017	FY 2017	FY 2018	FY 2018	FY 2018	FY 2018
Budget Object Summary	ACTUAL	ACTUAL	BUDGET	BUDGET	DEPT REQ	DEPT REQ	GOV REC	GOV REC
Fund	DOLLAR	FTE	DOLLAR	FTE	DOLLAR	FTE	DOLLAR	FTE
FUNDING FOR FALLEN								
CORE								
PROGRAM-SPECIFIC								
GENERAL REVENUE	3,133	0.00	100,000	0.00	100,000	0.00	50,000	0.00
TOTAL - PD	3,133	0.00	100,000	0.00	100,000	0.00	50,000	0.00
TOTAL	3,133	0.00	100,000	0.00	100,000	0.00	50,000	0.00
GRAND TOTAL	\$3,133	0.00	\$100,000	0.00	\$100,000	0.00	\$50,000	0.00

im_disummary

MISSOURI DEPARTMENT OF P	UBLIC SAFETY					L	DECISION III	EM DE TAIL
Budget Unit	FY 2016	FY 2016	FY 2017	FY 2017	FY 2018	FY 2018	FY 2018	FY 2018
Decision Item	ACTUAL	ACTUAL	BUDGET	BUDGET	DEPT REQ	DEPT REQ	GOV REC	GOV REC
Budget Object Class	DOLLAR	FTE	DOLLAR	FTE	DOLLAR	FTE	DOLLAR	FTE
FUNDING FOR FALLEN			,					
CORE								
PROGRAM DISTRIBUTIONS	3,133	0.00	100,000	0.00	100,000	0.00	50,000	0.00
TOTAL - PD	3,133	0.00	100,000	0.00	100,000	0.00	50,000	0.00
GRAND TOTAL	\$3,133	0.00	\$100,000	0.00	\$100,000	0.00	\$50,000	0.00

0.00

0.00

0.00

\$100,000

\$0

\$0

0.00

0.00

0.00

\$100,000

\$0

\$0

GENERAL REVENUE

FEDERAL FUNDS

OTHER FUNDS

\$3,133

\$0

\$0

\$50,000

\$0

\$0

0.00

0.00

0.00

0.00

0.00

0.00

Department: Public Safety	HB Section(s):
Program Name: Funding For The Fallen (Supporting Hero's)	
Program is found in the following core budget(s): Funding For Fallen	·

1. What does this program do?

For funding not for profit organizations to provide financial assistance to spouses and childres of any local law enforcement officers, paramedics, emergency medical technicians, correction officers, and or firefighters who have lost their lives performing their duties. Deaths from natural cuases, illnesses, or injuries are outside the program's scope.

2. What is the authorization for this program, i.e., federal or state statute, etc.? (Include the federal program number, if applicable.)

Appropriation by legislature-for FY2017 section 8.031

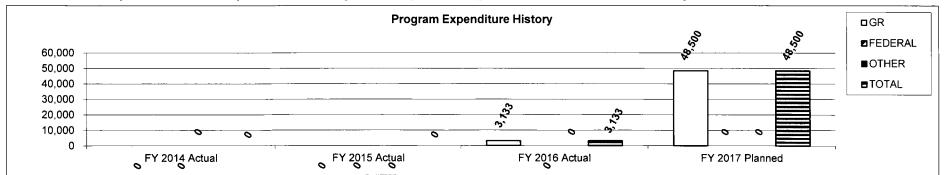
3. Are there federal matching requirements? If yes, please explain.

No

4. Is this a federally mandated program? If yes, please explain.

No

5. Provide actual expenditures for the prior three fiscal years and planned expenditures for the current fiscal year.



6. What are the sources of the "Other" funds?

N/A

	partment: Public Safety	HB Section(s):				
	gram Name: Funding For The Fallen (Supporting Hero's)					
Pro	gram is found in the following core budget(s): Funding For Fallen					
7a.	Provide an effectiveness measure. N/A					
7b.	Provide an efficiency measure. None at this time.					
7c.	Provide the number of clients/individuals served, if applicable. The Fallen Program received had one request for funding during FY 2016. \$3,132.84.	The named Agency was Supporting Hero and the dollar amount requested was				
7d.	Provide a customer satisfaction measure, if available. N/A					

Dudget Unit 012420

epartment of Public Safety Building Street Bui						31342C				
Core - State Serv					HB Section (08.035				
1. CORE FINANC	CIAL SUMMARY	·								
	FY	′ 2018 Budge	t Request			FY 2018 (Governor's I	Recommend	ation	
	GR	Federal	Other	Total I	E	GR	Federal	Other	Total E	Е
PS	0	0	0	0	PS	0	0	0	0	
EE	0	0	0	0	EE	0	0	0	0	
PSD	2,850,000	0	0	2,850,000	PSD	0	0	2,850,000	2,850,000	
TRF	0	0	0	0	TRF	0	0	0	0	
Total	2,850,000	0	0	2,850,000	Total	0	0	2,850,000	2,850,000	
FTE	0.00	0.00	0.00	0.00	FTE	0.00	0.00	0.00	0.00	
Est. Fringe	0	0	0	0	Est. Fringe	0	0	0	0	
Note: Fringes but	•	•	•	- 1		budgeted in Hou			-	
budgeted directly	to MoDOT, Highw	ay Patrol, and	d Conservati	on.	budgeted direc	ctly to MoDOT, H	ighway Patro	ol, and Conse	ervation.	
Other Funds:	State Services to Vic Crime Victims Comp		\$50,000			State Services to Victorime Victims Compe		\$50,000		
2. CORE DESCR	IPTION			<u> </u>						

2. CORE DESCRIPTION

Deportment of Public Cafety

The state's original victim assistance program was established under the auspices of the Department of Public Safety by the General Assembly with the adoption of 595.050, RSMo in 1981. With the passage of 595.100, RSMo (1988), the Services to Victims Fund was established. The Services to Victims Fund consists of money collected pursuant to section 595.045. Upon appropriation, this money shall be used solely for the administration of contracts for services to victims of crime pursuant to sections 595.050, 595.055, and 595.105. Funds are awarded to state and local units of government and private nonprofit agencies to provide direct services to victims of crime. Eligible direct services include, but are not limited to, crisis intervention, emergency shelter and other emergency services, support and advocacy services, courtrelated services, training and technical assistance programs, and others. This funding is highly utilized by domestic violence shelters, rape crisis centers, child abuse treatment facilities, law enforcement and prosecutors to provide high quality services that directly improve the health and well being of victims of crime.

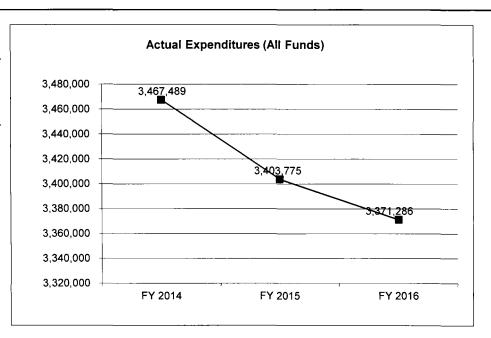
3. PROGRAM LISTING (list programs included in this core funding)

State Services to Victims Fund Grant Program

Department of Public Safety	Budget Unit 81342C
Division - Office of the Director	
Core - State Services to Victims	HB Section <u>08.035</u>

4. FINANCIAL HISTORY

	FY 2014 Actual	FY 2015 Actual	FY 2016 Actual	FY 2017 Current Yr.
Appropriation (All Funds)	4,000,000	4,000,000	3,650,000	3,650,000
Less Reverted (All Funds)	0	0	0	0
Less Restricted (All Funds)	0	0	0	0
Budget Authority (All Funds)	4,000,000	4,000,000	3,650,000	3,650,000
Actual Expenditures (All Funds)	3,467,489	3,403,775	3,371,286	N/A
Unexpended (All Funds)	532,511	596,225	278,714	N/A
Unexpended, by Fund: General Revenue Federal Other	0 0 532,511	0 0 596,225	0 0 278,714	N/A N/A N/A



Reverted includes the statutory three-percent reserve amount (when applicable).

Restricted includes any Governor's Expenditure Restrictions which remained at the end of the fiscal year (when applicable).

NOTES:

CORE RECONCILIATION DETAIL

STATE

STATE SERVICES TO VICTIMS

5. CORE RECONCILIATION DETAIL

			Budget Class	FTE	GR	Federal		Other	Total	Explanation
TAFP AFTER VETOE	S			-						
			PD	0.00	()	0	3,650,000	3,650,000)
			Total	0.00	<u> </u>)	0	3,650,000	3,650,000	- -
DEPARTMENT COR	E ADJI	JSTME	NTS	-						_
Core Reduction	640	8866	PD	0.00	()	0	(799,200)	(799,200)	Decrease in court fees
Core Reallocation	640	8866	PD	0.00)	0	(800)	(800)	Decrease in court fees
NET DE	PARTI	MENT (CHANGES	0.00	(ס	0	(800,000)	(800,000)	
DEPARTMENT COR	E REQ	UEST								
			PD	0.00	İ	כ	0	2,850,000	2,850,000)
			Total	0.00	· · · · · · · · · · · · · · · · · · ·	0	0	2,850,000	2,850,000	-) =
GOVERNOR'S RECO	OMMEI	NDED (CORE							
			PD	0.00		כ	0	2,850,000	2,850,000)
			Total	0.00	_	0	0	2,850,000	2,850,000	

MISSOURI	DEPARTMENT	OF DURI	IC SAFETY
MIGGUERI	DELAVIALEM	OF FUDL	JUSALLI

DECISION ITEM SUMMARY

Budget Unit								
Decision Item	FY 2016	FY 2016	FY 2017	FY 2017	FY 2018	FY 2018	FY 2018	FY 2018
Budget Object Summary	ACTUAL	ACTUAL	BUDGET	BUDGET	DEPT REQ	DEPT REQ	GOV REC	GOV REC
Fund	DOLLAR	FTE	DOLLAR	FTE	DOLLAR	FTE	DOLLAR	FTE
STATE SERVICES TO VICTIMS								
CORE								
PROGRAM-SPECIFIC								
SERVICES TO VICTIMS	3,323,024	0.00	3,600,000	0.00	2,800,000	0.00	2,800,000	0.00
CRIME VICTIMS COMP FUND	48,262	0.00	50,000	0.00	50,000	0.00	50,000	0.00
TOTAL - PD	3,371,286	0.00	3,650,000	0.00	2,850,000	0.00	2,850,000	0.00
TOTAL	3,371,286	0.00	3,650,000	0.00	2,850,000	0.00	2,850,000	0.00
GRAND TOTAL	\$3,371,286	0.00	\$3,650,000	0.00	\$2,850,000	0.00	\$2,850,000	0.00

MISSOURI DEPARTMENT OF PUBLIC SAFETY DECISION ITEM DE											
FY 2016	FY 2016	FY 2017	FY 2017	FY 2018	FY 2018	FY 2018	FY 2018				
ACTUAL	ACTUAL	BUDGET	BUDGET	DEPT REQ	DEPT REQ	GOV REC DOLLAR	GOV REC				
DOLLAR	FTE	DOLLAR	FTE	DOLLAR	FTE		FTE_				
				··· <u>·</u>							
3,371,286	0.00	3,650,000	0.00	2,850,000	0.00	2,850,000	0.00				
3,371,286	0.00	3,650,000	0.00	2,850,000	0.00	2,850,000	0.00				
\$3,371,286	0.00	\$3,650,000	0.00	\$2,850,000	0.00	\$2,850,000	0.00				
\$0	0.00	\$0	0.00	\$0	0.00	\$0	0.00				
\$0	0.00	\$0	0.00	\$0	0.00	\$0	0.00				
\$3,371,286	0.00	\$3,650,000	0.00	\$2,850,000	0.00	\$2,850,000	0.00				
	3,371,286 3,371,286 \$3,371,286 \$0 \$0	FY 2016 ACTUAL DOLLAR 3,371,286 3,371,286 3,371,286 \$0.00 \$3,371,286 0.00 \$0.00 \$0.00	FY 2016 ACTUAL DOLLAR FY 2016 ACTUAL FTE FY 2017 BUDGET DOLLAR 3,371,286 0.00 3,650,000 3,371,286 0.00 3,650,000 \$3,371,286 0.00 \$3,650,000 \$0 0.00 \$3,650,000 \$0 0.00 \$0 \$0 0.00 \$0 \$0 0.00 \$0	FY 2016 FY 2016 FY 2017 FY 2017 ACTUAL ACTUAL BUDGET BUDGET DOLLAR FTE DOLLAR FTE 3,371,286 0.00 3,650,000 0.00 \$3,371,286 0.00 \$3,650,000 0.00 \$3,371,286 0.00 \$3,650,000 0.00 \$0 0.00 \$0 0.00 \$0 0.00 \$0 0.00 \$0 0.00 \$0 0.00	FY 2016 ACTUAL DOLLAR FY 2016 ACTUAL FTE FY 2017 BUDGET DOLLAR FY 2017 BUDGET BUDGET DOLLAR FY 2018 DEPT REQ DOLLAR 3,371,286 0.00 3,650,000 0.00 2,850,000 3,371,286 0.00 3,650,000 0.00 2,850,000 \$3,371,286 0.00 \$3,650,000 0.00 \$2,850,000 \$3,371,286 0.00 \$3,650,000 0.00 \$2,850,000 \$0 0.00 \$0 0.00 \$0 \$0 0.00 \$0 0.00 \$0 \$0 0.00 \$0 0.00 \$0	FY 2016 FY 2016 FY 2017 FY 2017 FY 2018 FY 2018 ACTUAL ACTUAL BUDGET BUDGET DEPT REQ DEPT REQ DOLLAR FTE DOLLAR FTE DOLLAR FTE 3,371,286 0.00 3,650,000 0.00 2,850,000 0.00 \$3,371,286 0.00 \$3,650,000 0.00 \$2,850,000 0.00 \$3,371,286 0.00 \$3,650,000 0.00 \$2,850,000 0.00 \$0 0.00 \$0 0.00 \$0 0.00 \$0 0.00 \$0 0.00 \$0 0.00 \$0 0.00 \$0 0.00 \$0 0.00	FY 2016 FY 2016 FY 2017 FY 2017 FY 2018 FY 2018 <t< td=""></t<>				

Department of Public Safety

State Services to Victim Fund

Program is found in the following core budget(s): State

1. What does this program do?

The SSV Fund provides grant funding to local units of government and not-for-profit agencies that provide direct services to victims of crime in Missouri. Funds may be used to provide crisis intervention, emergency shelter and other emergency services, support and advocacy services, court-related services, training and technical assistance programs, and other programs necessary for providing assistance to crime victims. This funding is highly utilized by domestic violence shelters, rape crisis centers, child abuse treatment facilities, law enforcement and prosecutors to provide high quality services that directly improve the health and well being of victims of

2. What is the authorization for this program, i.e., federal or state statute, etc.? (Include the federal program number, if applicable.)

With the passage of 595.100, RSMo (1988), the Services to Victims Fund was established. The Services to Victims Fund consists of money collected pursuant to section 595.045. Upon appropriation, this money shall be used solely for the administration of contracts for services to victims of crime pursuant to sections 595.050, 595.055, and 595.105.

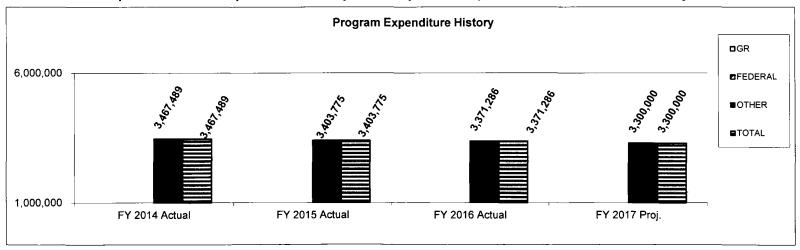
3. Are there federal matching requirements? If yes, please explain.

NO

4. Is this a federally mandated program? If yes, please explain.

NO

5. Provide actual expenditures for the prior three fiscal years and planned expenditures for the current fiscal year.



Department of Public Safety

State Services to Victim Fund

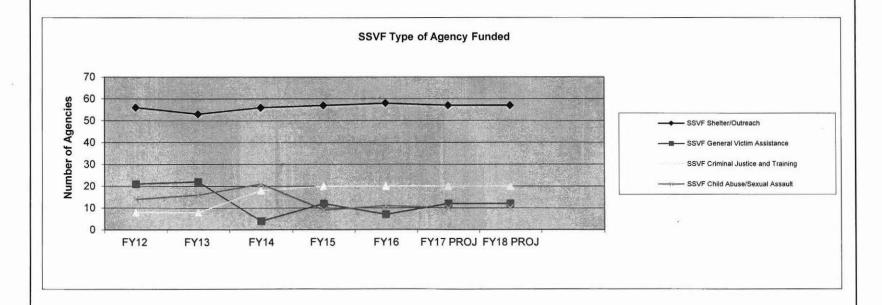
Program is found in the following core budget(s): State

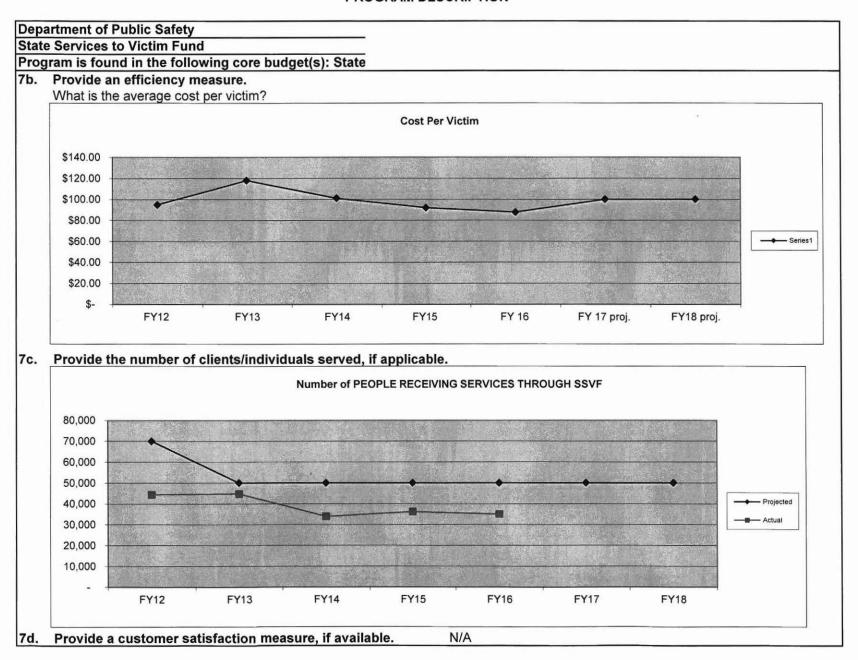
6. What are the sources of the "Other " funds?

Court costs assessed in any court in the state (including juvenile court) for violation of a criminal law of the state including an infraction and violation of a municipal or county ordinance.

7a. Provide an effectiveness measure.

Increase Direct Service Providers





Decimal Unit 040400

Department of Pu					Budget Unit 81343C							
Division - Office of								-				
Core - Victims of	Crime (FED)					HB Section 08	3.040	_				
1. CORE FINANC	IAL SUMMARY											
	F	Y 2018 Budge	et Request			FY 2018 Governor's Recommendation						
_	GR	Federal	Other	Total	E		GR	Federal	Other	Total	Ε	
PS	0	0	0	0		PS	0	0	. 0	0		
EE	0	0	0	0		EE	0	0	0	0		
PSD	0	37,000,000	0	37,000,000	Е	PSD	0	37,000,000	0	37,000,000		
TRF	0	0	0	0		TRF	0	0	0	0		
Total	0	37,000,000	0	37,000,000	E	Total	0	37,000,000	0	37,000,000	- -	
FTE	0.00	0.00	0.00	0.00)	FTE	0.00	0.00	0.00	0.00		
Est. Fringe	0	0	0	0		Est. Fringe	0	0	0	0]	
Note: Fringes bud	geted in House	Bill 5 except fo	r certain frin	ges	1	Note: Fringes b	udgeted in H	ouse Bill 5 exce	pt for certai	n fringes]	
budgeted directly to	o MoDOT, High	way Patrol, and	d Conservati	on.		budgeted directl	y to MoDOT,	Highway Patro	l, and Conse	ervation.	_	
Other Funds:						Other Funds:						
2 CODE DESCRI	DTION								-			

2. CORE DESCRIPTION

Since 1986, the State of Missouri has been receiving funding from the U.S. Department of Justice through the Victims of Crime Act (VOCA) of 1984. These moneys are awarded annually to crime victim service agencies and state and local units of government throughout the state to provide high quality services that are directly related to the emotional healing and recovery of crime victims.

Similar to the State Services to Victims Fund, VOCA is supported through fines and forfeitures collected by the federal courts, not through tax dollars. The VOCA guidelines require that a minimum of 10% of the total funds be distributed for services to each of the following four types of crime victims: domestic violence, sexual assault, child abuse and underserved. Victim assistance programs serving other types of crime victims are also eligible for funding.

The assistance provided through VOCA grants includes but is not limited to the following comprehensive services: 24-hour crisis hotline, individual and group counseling, emergency shelter, crisis intervention, court advocacy, emergency transportation, and more.

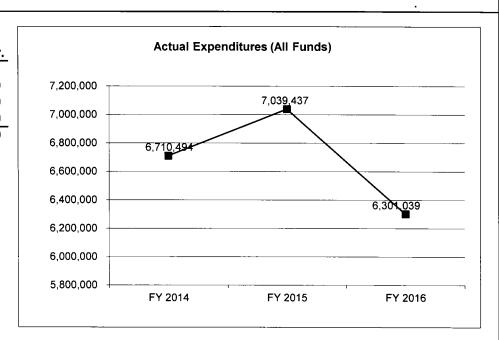
3. PROGRAM LISTING (list programs included in this core funding)

Victim of Crime Act Grant

Department of Public Safety	Budget Unit 81343C
Division - Office of the Director	
Core - Victims of Crime (FED)	HB Section 08.040

4. FINANCIAL HISTORY

	FY 2014 Actual	FY 2015 Actual	FY 2016 Actual	FY 2017 Current Yr.
		-		
Appropriation (All Funds)	7,500,000	9,000,000	37,000,000	37,000,000
Less Reverted (All Funds)	0	0	0	0
Less Restricted (All Funds)	0	0	0	0
Budget Authority (All Funds)	7,500,000	9,000,000	37,000,000	37,000,000
Actual Expenditures (All Funds)	6,710,494	7,039,437	6,301,039	N/A
Unexpended (All Funds)	789,506	1,960,563	30,698,961	N/A
Unexpended, by Fund: General Revenue Federal Other	0 789,506 0	0 1,960,563 0	0 30,698,961 0	N/A N/A N/A



Reverted includes the statutory three-percent reserve amount (when applicable).

Restricted includes any Governor's Expenditure Restrictions which remained at the end of the fiscal year (when applicable).

NOTES:

CORE RECONCILIATION DETAIL

STATE

VICTIM OF CRIME ACT (FED)

5. CORE RECONCILIATION DETAIL

	Budget Class	FTE	GR		Federal	Other		Total	Ex
	————	ГІС	GK		reuerai	Other		IOIAI	
TAFP AFTER VETOES									
	PD	0.00		0	37,000,000		0	37,000,000	_
	Total	0.00		0	37,000,000		0	37,000,000	•
DEPARTMENT CORE REQUEST									
	PD	0.00		0	37,000,000		0	37,000,000	
	Total	0.00		0	37,000,000		0	37,000,000	- =
GOVERNOR'S RECOMMENDED	CORE								
	PD	0.00		0	37,000,000		0	37,000,000	1
	Total	0.00		0	37,000,000		0	37,000,000	- ! -

MISSOURI	DEPARTMENT	OF PUBLIC SAFETY
MIGGOUNI	DEFARIMENT	OF FUBLIC SAFETT

DECISION ITEM SUMMARY

Budget Unit								
Decision Item Budget Object Summary	FY 2016 ACTUAL	FY 2016 ACTUAL	FY 2017 BUDGET	FY 2017 BUDGET	FY 2018 DEPT REQ	FY 2018 DEPT REQ	FY 2018 GOV REC	FY 2018 GOV REC
Fund	DOLLAR	FTE	DOLLAR	FTE	DOLLAR	FTE	DOLLAR	FTE
VICTIM OF CRIME ACT (FED)			_				· · · · · · · · · · · · · · · · · · ·	
CORE								
PROGRAM-SPECIFIC								
DEPT PUBLIC SAFETY	6,301,039	0.00	37,000,000	0.00	37,000,000	0.00	37,000,000	0.00
TOTAL - PD	6,301,039	0.00	37,000,000	0.00	37,000,000	0.00	37,000,000	0.00
TOTAL	6,301,039	0.00	37,000,000	0.00	37,000,000	0.00	37,000,000	0.00
GRAND TOTAL	\$6,301,039	0.00	\$37,000,000	0.00	\$37,000,000	0.00	\$37,000,000	0.00

im_disummary

MISSOURI DEPARTMENT OF PUB	LIC SAFETY						DECISION IT	EM DETAIL	
Budget Unit	FY 2016	FY 2016	FY 2017 BUDGET	FY 2017 BUDGET	FY 2018 DEPT REQ DOLLAR	FY 2018	FY 2018	FY 2018 GOV REC FTE	
Decision Item	ACTUAL	ACTUAL				DEPT REQ	GOV REC DOLLAR		
Budget Object Class	DOLLAR	FTE	DOLLAR	FTE		FTE			
VICTIM OF CRIME ACT (FED)									
CORE									
PROGRAM DISTRIBUTIONS	6,301,039	0.00	37,000,000	0.00	37,000,000	0.00	37,000,000	0.00	
TOTAL - PD	6,301,039	0.00	37,000,000	0.00	37,000,000	0.00	37,000,000	0.00	
GRAND TOTAL	\$6,301,039	0.00	\$37,000,000	0.00	\$37,000,000	0.00	\$37,000,000	0.00	
GENERAL REVENUE	\$0	0.00	\$0	0.00	\$0	0.00	\$0	0.00	
FEDERAL FUNDS	\$6,301,039	0.00	\$37,000,000	0.00	\$37,000,000	0.00	\$37,000,000	0.00	
OTHER FUNDS	\$0	0.00	\$0	0.00	\$0	0.00	\$0	0.00	

D	epa	rtm	ent	of	Pul	blic	Safety	,
---	-----	-----	-----	----	-----	------	--------	---

Victims of Crime Act (Federal)

Program is found in the following core budget(s): Victims of Crime Act (Federal)

1. What does this program do?

Funds are awarded to state and local units of government and private nonprofit agencies to provide direct services to victims of crime. Eligible direct services include, but are not limited to, crisis intervention, emergency shelter and other emergency services, support and advocacy services, court-related services, and others. This grant program requires a 20% local match which may be either hard cash or in-kind. This funding is highly utilized by domestic violence shelters, rape crisis centers, child abuse treatment facilities, law enforcement and prosecutors to provide high quality services that directly improve the health and well being of victims of crime.

2. What is the authorization for this program, i.e., federal or state statute, etc.? (Include the federal program number, if applicable.)

Victims of Crime Act 1984, as amended, 42 U.S.C. 10601 et.seq. CFDA - 16.575

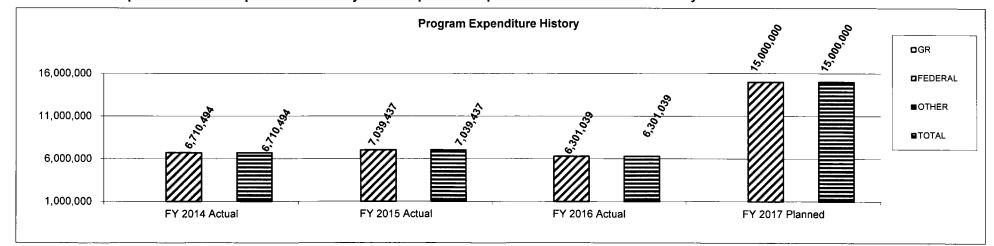
3. Are there federal matching requirements? If yes, please explain.

Yes. Twenty percent (20%) cash or in-kind match is required on the total project cost for each recipient. Administrative funds are exempt from match.

4. Is this a federally mandated program? If yes, please explain.

NO

5. Provide actual expenditures for the prior three fiscal years and planned expenditures for the current fiscal year.



6. What are the sources of the "Other" funds?

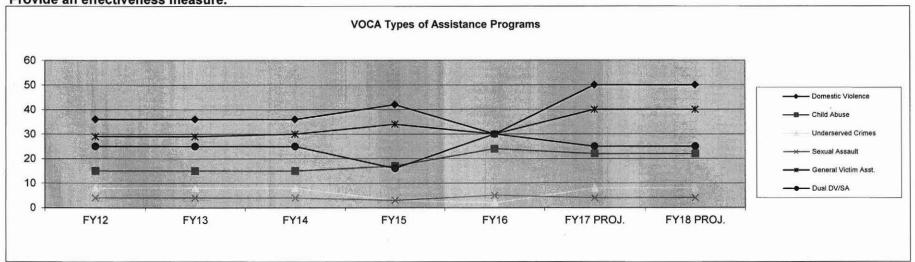
N/A

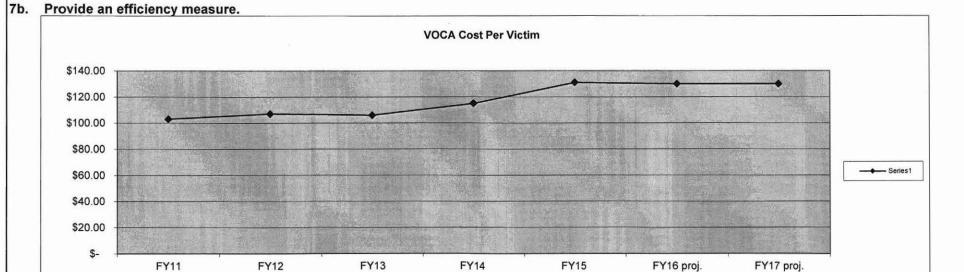
Department of Public Safety

Victims of Crime Act (Federal)

Program is found in the following core budget(s): Victims of Crime Act (Federal)

7a. Provide an effectiveness measure.



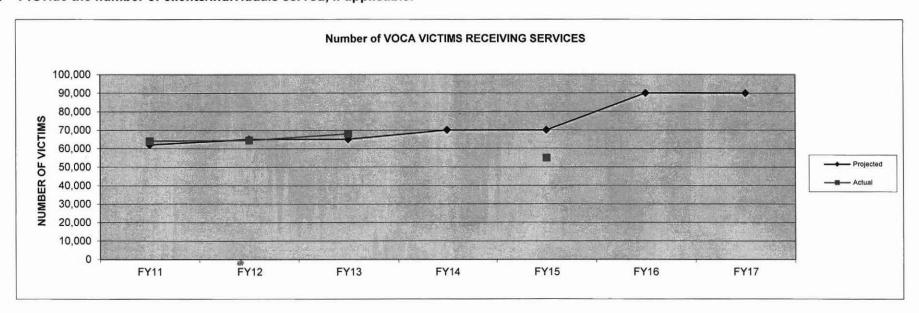


Department of Public Safety

Victims of Crime Act (Federal)

Program is found in the following core budget(s): Victims of Crime Act (Federal)

7c. Provide the number of clients/individuals served, if applicable.



7d. Provide a customer satisfaction measure, if available.

N/A

Department of Pu Division - Office of Core - Violence A	of the Director gainst Women				Budget Unit 8		_			
. CORE FINANC	IAL SUMMARY			.		*** *********************************				
	GR	Y 2018 Budge Federal	t Request Other	Total	E	FY 2018 GR	Governor's R Federal	ecommend: Other	ation Total	E
PS	0	0	0	0	 PS	0	0	0	0	_
E	0	14,962	0	14,962	EE	0	14,962	0	14,962	
PSD	0	2,679,270	0	2,679,270	PSD	0	2,679,270	0	2,679,270	
RF	0	0	0	0	TRF	0	0	0	0	
Total .	0	2,694,232	0	2,694,232	Total =	0	2,694,232	0	2,694,232	- -
FTE	0.00	0.00	0.00	0.00	FTE	0.00	0.00	0.00	0.00	ı
Est. Fringe	0	0	ō	0	Est. Fringe	0	0 T	0	0	1
Note: Fringes bud budgeted directly t	-	•			1	budgeted in Ho ctly to MoDOT, I		•	•	
Other Funds:					Other Funds:					_

2. CORE DESCRIPTION

Since 1995, the state of Missouri has been receiving funding through the S.T.O.P. Violence Against Women Grant Program as authorized by the Omnibus Crime Control and Safe Streets Act of 1968, as amended by Title IV, Section 40121 of the Violent Crime Control and Law Enforcement Act of 1994, Public Law 103-322, reauthorized by the Violence Against Women Act of 2000. Since its inception, Missouri has provided approximately \$13 million in funding to programs throughout the state aimed at addressing violent crimes committed against women.

At least 25% of the total grant funds available must be allocated to both law enforcement and prosecution, 30% to victim services agencies and 5% to court initiatives. In distributing funds, Missouri must give priority to areas of varying geographic size with the greatest showing of need, take into consideration the geographic population of the area to be served, equitably distribute monies geographically including non-urban and rural areas, and ensure that the needs of previously underserved populations are identified and addressed.

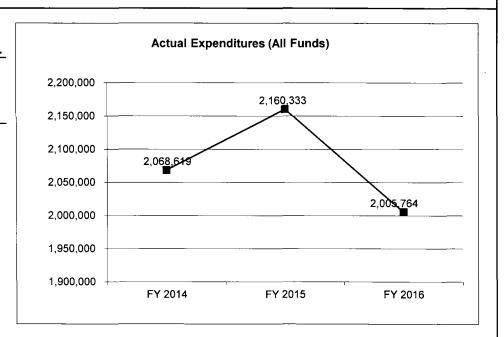
3. PROGRAM LISTING (list programs included in this core funding)

Violence Against Women Act Grant

Department of Public Safety	Budget Unit 81344C
Division - Office of the Director	
Core - Violence Against Women	HB Section <u>08.045</u>

4. FINANCIAL HISTORY

	_	FY 2014 Actual	FY 2015 Actual	FY 2016 Actual	FY 2017 Current Yr.
	Appropriation (All Funds)	2,494,232	2,594,232	2,994,232	2,994,232
	Less Reverted (All Funds)	0	0	0	0
ļ	Less Restricted (All Funds)	0	0	0	0
	Budget Authority (All Funds)	2,494,232	2,594,232	2,994,232	2,994,232
	Actual Expenditures (All Funds)	2,068,619	2,160,333	2,005,764	N/A
	Unexpended (All Funds)	425,613	433,899	988,468	N/A
	Unexpended, by Fund: General Revenue Federal Other	0 425,613 0	0 433,899 0	0 988,468 0	= N/A N/A N/A



Reverted includes the statutory three-percent reserve amount (when applicable).

Restricted includes any Governor's Expenditure Restrictions which remained at the end of the fiscal year (when applicable).

NOTES:

CORE RECONCILIATION DETAIL

STATE	
VIOLENCE AGAINST WOMEN (FED)	

5. CORE RECONCILIATION DETAIL

			Budget Class	FTE	GR		Federal	Other		Total	Explanation
TAFP AFTER VETO	ES										
			EE	0.00		0	9,262		0	9,262	
			PD	0.00		0	2,984,970		0	2,984,970	
			Total	0.00		0	2,994,232		0	2,994,232	-
DEPARTMENT COR	E ADJ	USTME	NTS					_			
Core Reduction	635	2331	PD	0.00		0	(300,000)		0	(300,000)	Adjustment to actual
Core Reallocation	635	2331	EE	0.00		0	5,700		0	5,700	Adjustment to actual
Core Reallocation	635	2331	PD	0.00		0	(5,700)		0	(5,700)	Adjustment to actual
NET DE	PART	JENT C	CHANGES	0.00		0	(300,000)		0	(300,000)	
DEPARTMENT COR	E REQ	UEST									
			EE	0.00		0	14,962		0	14,962	
			PD	0.00		0	2,679,270		0	2,679,270	
			Total	0.00		0	2,694,232		0	2,694,232	- -
GOVERNOR'S REC	CORE	<u> </u>							-		
			EE	0.00		0	14,962		0	14,962	
			PD	0.00		0	2,679,270		0	2,679,270	
			Total	0.00		0	2,694,232		0	2,694,232	-

MISSOLIDI	DEDADTMENT	OF PUBLIC SAFETY
MIGGOURI	DEFARIMENT	OF PUBLIC SAFELL

DECISION ITEM SUMMARY

Budget Unit								
Decision Item	FY 2016	FY 2016	FY 2017	FY 2017	FY 2018	FY 2018	FY 2018	FY 2018
Budget Object Summary	ACTUAL	ACTUAL	BUDGET	BUDGET	DEPT REQ	DEPT REQ	GOV REC	GOV REC
Fund	DOLLAR	FTE	DOLLAR	FTE	DOLLAR	FTE	DOLLAR	FTE
VIOLENCE AGAINST WOMEN (FED)								
CORE								
EXPENSE & EQUIPMENT DEPT PUBLIC SAFETY	13.761	0.00	9,262	0.00	14,962	0.00	14,962	0.00
TOTAL - EE	13,761	0.00	9,262	0.00	14,962	0.00	14,962	0.00
PROGRAM-SPECIFIC	15,701	0.00	3,202	0.00	14,302	0.00	14,302	0.00
DEPT PUBLIC SAFETY	1,992,003	0.00	2,984,970	0.00	2,679,270	0.00	2,679,270	0.00
TOTAL - PD	1,992,003	0.00	2,984,970	0.00	2,679,270	0.00	2,679,270	0.00
TOTAL	2,005,764	0.00	2,994,232	0.00	2,694,232	0.00	2,694,232	0.00
GRAND TOTAL	\$2,005,764	0.00	\$2,994,232	0.00	\$2,694,232	0.00	\$2,694,232	0.00

MISSOURI DEPARTMENT OF PUBLIC SAFETY

Budget Unit	FY 2016	FY 2016	FY 2017	FY 2017	FY 2018	FY 2018	FY 2018	FY 2018
Decision Item	ACTUAL	ACTUAL	BUDGET	BUDGET	DEPT REQ	DEPT REQ	GOV REC	GOV REC
Budget Object Class	DOLLAR	FTE	DOLLAR	FTE	DOLLAR	FTE	DOLLAR	FTE
VIOLENCE AGAINST WOMEN (FED)			· 					
CORE								
TRAVEL, IN-STATE	2,085	0.00	1,561	0.00	2,061	0.00	2,061	0.00
TRAVEL, OUT-OF-STATE	1,609	0.00	171	0.00	1,671	0.00	1,671	0.00
FUEL & UTILITIES	0	0.00	200	0.00	100	0.00	100	0.00
SUPPLIES	533	0.00	3,110	0.00	1,110	0.00	1,110	0.00
PROFESSIONAL DEVELOPMENT	4,725	0.00	600	0.00	4,600	0.00	4,600	0.00
COMMUNICATION SERV & SUPP	765	0.00	500	0.00	500	0.00	500	0.00
PROFESSIONAL SERVICES	1,932	0.00	2,300	0.00	2,300	0.00	2,300	0.00
HOUSEKEEPING & JANITORIAL SERV	0	0.00	30	0.00	30	0.00	30	0.00
M&R SERVICES	149	0.00	250	0.00	250	0.00	250	0.00
MOTORIZED EQUIPMENT	0	0.00	10	0.00	10	0.00	10	0.00
OFFICE EQUIPMENT	15	0.00	150	0.00	150	0.00	150	0.00
OTHER EQUIPMENT	1,948	0.00	150	0.00	1,950	0.00	1,950	0.00
PROPERTY & IMPROVEMENTS	0	0.00	100	0.00	100	0.00	100	0.00
EQUIPMENT RENTALS & LEASES	0	0.00	120	0.00	120	0.00	120	0.00
MISCELLANEOUS EXPENSES	0	0.00	10	0.00	10	0.00	10	0.00
TOTAL - EE	13,761	0.00	9,262	0.00	14,962	0.00	14,962	0.00
PROGRAM DISTRIBUTIONS	1,992,003	0.00	2,984,970	0.00	2,679,270	0.00	2,679,270	0.00
TOTAL - PD	1,992,003	0.00	2,984,970	0.00	2,679,270	0.00	2,679,270	0.00
GRAND TOTAL	\$2,005,764	0.00	\$2,994,232	0.00	\$2,694,232	0.00	\$2,694,232	0.00
GENERAL REVENUE	\$0	0.00	\$0	0.00	\$0	0.00	\$0	0.00
FEDERAL FUNDS	\$2,005,764	0.00	\$2,994,232	0.00	\$2,694,232	0.00	\$2,694,232	0.00
OTHER FUNDS	\$0	0.00	\$0	0.00	\$0	0.00	\$0	0.00

Department of Public Safety

Violence Against Women (Federal)

Program is found in the following core budget(s): Violence Against Women (Federal)

1. What does this program do?

Funds are awarded to units of state and local government and nonprofit, nongovernmental victim services programs for the purpose of developing and strengthening effective law enforcement and prosecution strategies to alleviate violent crimes committed against women, and to develop and strengthen victim services in cases involving violent crime against women. Law enforcement agencies are utilizing these funds to set up special investigative units for domestic violence and sexual assault cases. Prosecutors are hiring special prosecutors and victim advocates thereby improving the successful prosecution of domestic violence and sexual assault cases. Victim services agencies are providing more court advocacy services, assistance with ex-parte and full orders of protection, and basic victim services to women victimized by violent crime.

Each Federal Award must be divided as follows: 25% to Law Enforcement; 25% to Prosecution; 30% to Victim Services; 5% to Courts and the remaining 15% is funded at the discretion of the administering agency.

Omnibus Crime Control and Safe Streets Act of 1968, as amended by Title IV, Section 40121 of the Violent Crime Control and Law Enforcement Act of 1994, Public Law 103-322, reauthorized by the Violence Against Women Act of 2005.

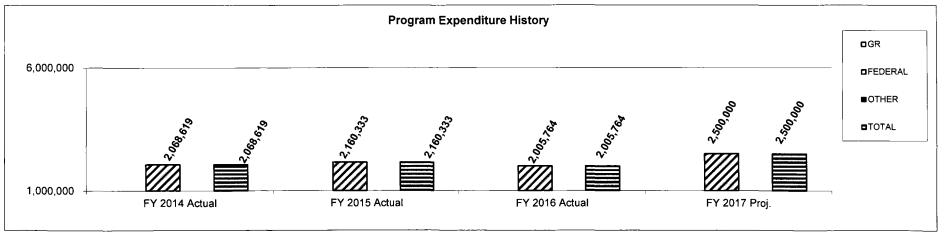
3. Are there federal matching requirements? If yes, please explain.

Yes. A twenty-five percent (25%) cash or in-kind match is required on the total project cost.

4. Is this a federally mandated program? If yes, please explain.

NO

5. Provide actual expenditures for the prior three fiscal years and planned expenditures for the current fiscal year.



Department of Public Safety

Violence Against Women (Federal)

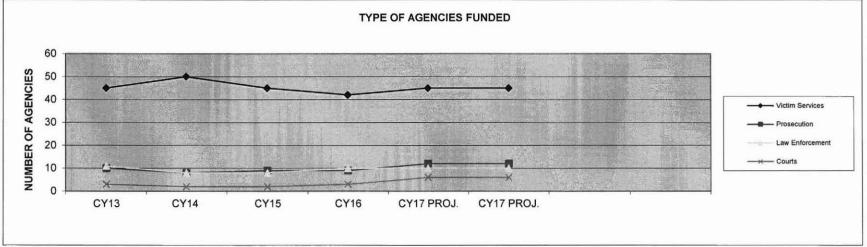
Program is found in the following core budget(s): Violence Against Women (Federal)

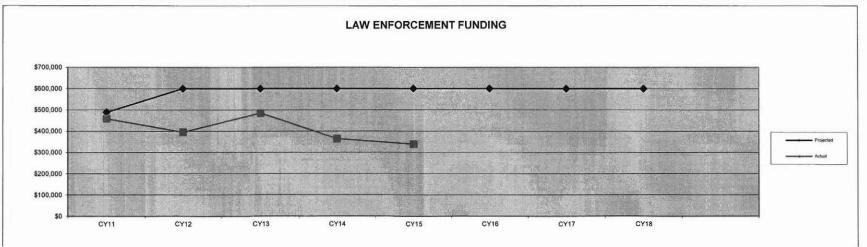
6. What are the sources of the "Other " funds?

None

7a. Provide an effectiveness measure.

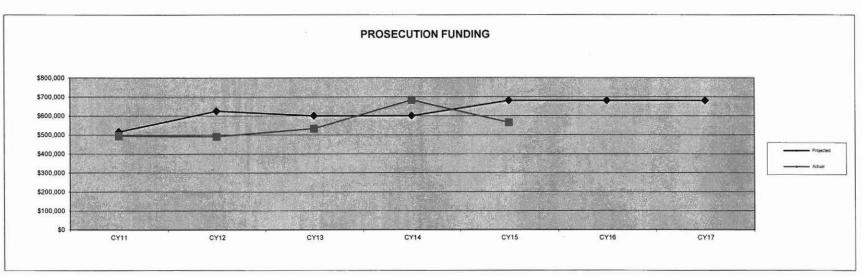
1. Increase Number of Programs Receiving Funds to Provide Services to Women Who Are Victims of Crime.

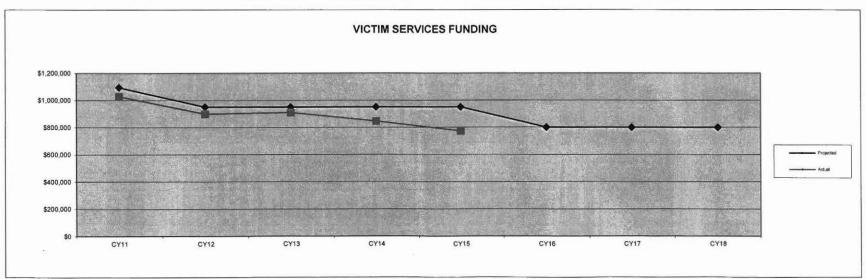




Department of Public Safety

Violence Against Women (Federal)
Program is found in the following core budget(s): Violence Against Women (Federal)

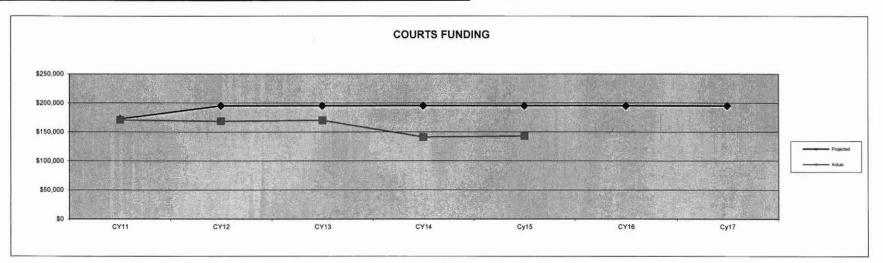




Department of Public Safety

Violence Against Women (Federal)

Program is found in the following core budget(s): Violence Against Women (Federal)



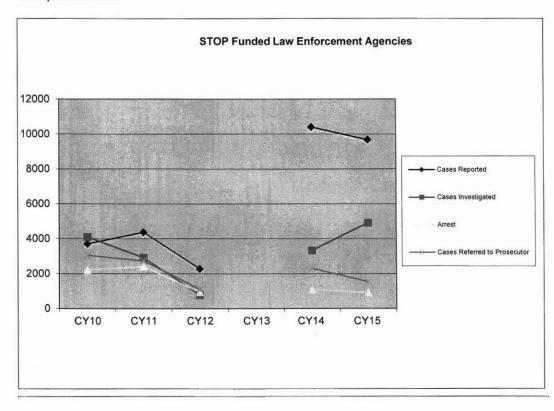
^{**} Funding is based on the Calendar Year.

Department of Public Safety

Violence Against Women (Federal)

Program is found in the following core budget(s): Violence Against Women (Federal)

2. Increase the number of arrests, prosecutions and convictions of crimes against women by providing funding for specialized investigators and prosecutors.

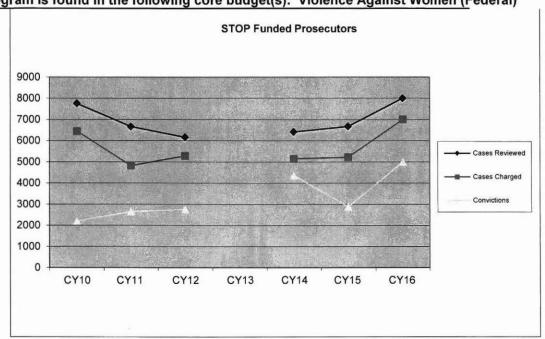


*Prior to 2004, STOP funded Law Enforcement Agencies were required to report on the # of cases rreviewed and charged by their local Prosecutor along with the number of convictions. New Federal reporting requirements which went into effect January 2004 eliminated this reporting requirement; therefore, the # of cases reviewed by STOP Prosecutors is less due to fewer agencies reporting this information. The category "# of cases referred to Prosecutors " and "# arrests of primary aggressor" were new reporting fields included in the new Federal Report which took effect January 1, 2004. The new report has required agencies to track data differently which has resulted in more accurate, but lower reported numbers.

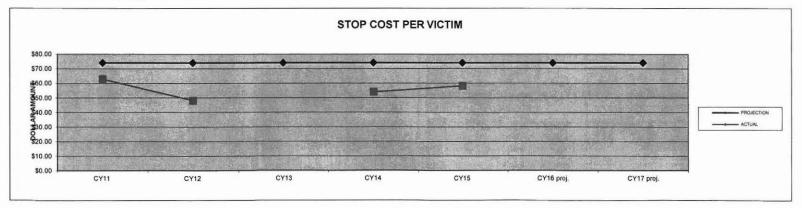
Department of Public Safety

Violence Against Women (Federal)

Program is found in the following core budget(s): Violence Against Women (Federal)



7b. Provide an efficiency measure.

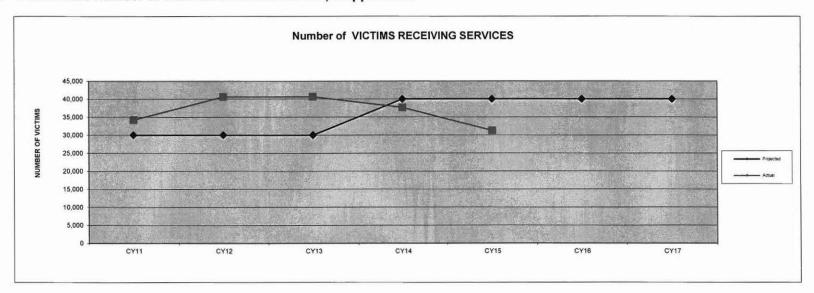


Department of Public Safety

Violence Against Women (Federal)

Program is found in the following core budget(s): Violence Against Women (Federal)

7c. Provide the number of clients/individuals served, if applicable.



7d. Provide a customer satisfaction measure, if available. N/A

Rudget Unit 81352C

ore - Crime Vic	tims Compensat	ion/SAFE				HB Section <u>0</u>	8.050				
I. CORE FINAN	CIAL SUMMARY										
	FY	/ 2018 Budge	et Request				FY 2018	Governor's I	Recommend	lation	
	GR	Federal	Other	Total	E		GR	Federal	Other	Total	Ε
PS	30,600	0	0	30,600		PS	30,600	0	0	30,600	
EE	5,000	0	0	5,000		EE	5,000	0	0	5,000	
PSD	3,017,000	3,900,000	4,837,329	11,754,329		PSD	2,617,000	3,900,000	4,837,329	11,354,329	
TRF	0	0	0	0		TRF	0	0	0	0	
Total	3,052,600	3,900,000	4,837,329	11,789,929	- =	Total _	2,652,600	3,900,000	4,837,329	11,389,929	- =
FTE	1.00	0.00	0.00	1.00	ı	FTE	1.00	0.00	0.00	1.00)
Est. Fringe	18,662	0	0	18,662]	Est. Fringe	18,662	0	0	18,662]
_	dgeted in House E	•		-		Note: Fringes	_		•	•	
budgeted directly	to MoDOT, Highw	vay Patrol, an	d Conservat	ion.	j	budgeted direc	rly to Modol, F	Highway Patro	oi, and Conse	ervation.	J
Other Funds:	Crime Victims C	ompensation	(0681)			Other Funds: C	rime Victims C	ompensation	(0681)		

2. CORE DESCRIPTION

Donartment of Bublic Safety

The Crime Victims Compensation Program provides financial assistance to victims who have suffered physical harm as a result of violent crime. In the case of death, the Program helps the victim's dependents. The Crimes Victims Compensation Program is designed to assist victims of violent crimes through a period of financial hardship as a payor of last resort. If a victim has exhausted other sources of compensation, such as health insurance, and has no other source of reimbursement, the Program can help pay for medical costs, wage loss, psychological counseling, funeral expenses and support for dependent survivors to a maximum limit of \$25,000.

Funding for the program is through court costs assessed in criminal prosecutions. Additional funds are received through a grant from the United States Department of Justice, including Federal Stimulus funds for one year.

Beginning July 1, 2008 for victims of sexual assault or abuse on incidents that occurred in Missouri, appropriate medical providers are required to bill the Sexual Assault Forensic Examination (SAFE) Program within the Department of Public Safety, Crime Victims' Compensation Program for the charges incurred in collecting evidence during the forensic examination. The victim is not to be billed for any sexual assault forensic examination charges. Child Abuse Forensic Examination funding was started in FY 2016.

Department of Public Safety

Budget Unit 81352C

Division - Office of the Director

HB Section 08.050

Core - Crime Victims Compensation/SAFE

3. PROGRAM LISTING (list programs included in this core funding)

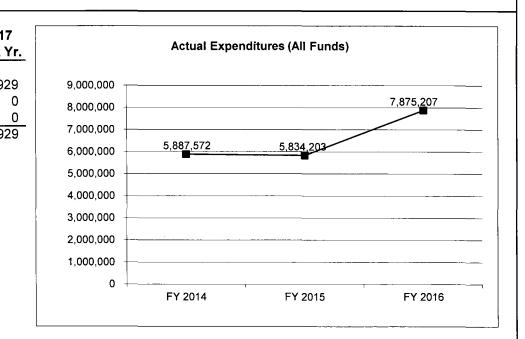
Crime Victims Compensation (CVC)

Sexual Assault Forensic Examinations (SAFE)

Physical Abuse for Children Forensic Exam

4. FINANCIAL HISTORY

	FY 2014 Actual	FY 2015 Actual	FY 2016 Actual	FY 2017 Current Yr.
Appropriation (All Funds)	9,837,329	11,289,329	11,789,329	11,789,929
Less Reverted (All Funds)	(48,000)	(91,560)	(91,560)	0
Less Restricted (All Funds)	O O	O O	O O	0
Budget Authority (All Funds)	9,789,329	11,197,769	11,697,769	11,789,929
Actual Expenditures (All Funds)	5,887,572	5,834,203	7,875,207	N/A
Unexpended (All Funds)	3,901,757	5,363,566	3,822,562	
Unexpended, by Fund:				
General Revenue	149,331	1,799,764	1,502,260	N/A
Federal	1,371,920	687,221	902,038	N/A
Other	2,380,506	2,876,581	1,418,264	N/A



Reverted includes the statutory three-percent reserve amount (when applicable).

Restricted includes any Governor's Expenditure Restrictions which remained at the end of the fiscal year (when applicable).

NOTES:

CORE RECONCILIATION DETAIL

CRIME VICTIMS COMP

5. CORE RECONCILIATION DETAIL

	Budget Class	FTE	GR	Federal	Other	Total	Explanation
TAFP AFTER VETOES							
	PS	1.00	30,600	0	0	30,600	
	EE	0.00	1,422,000	0	0	1,422,000	
	PD	0.00	1,600,000	3,900,000	4,837,329	10,337,329	
	Total	1.00	3,052,600	3,900,000	4,837,329	11,789,929	
DEPARTMENT CORE ADJUSTM	ENTS						
Core Reallocation 332 8974	EE	0.00	(1,417,000)	0	0	(1,417,000)	Adjust to correct BOBC
Core Reallocation 332 8974	PD	0.00	1,417,000	0	0	1,417,000	Adjust to correct BOBC
NET DEPARTMENT	CHANGES	0.00	0	0	0	0	
DEPARTMENT CORE REQUEST							
	PS	1.00	30,600	0	0	30,600	
	EE	0.00	5,000	0	0	5,000	
	PD	0.00	3,017,000	3,900,000	4,837,329	11,754,329	
	Total	1.00	3,052,600	3,900,000	4,837,329	11,789,929	•
GOVERNOR'S ADDITIONAL COI	RE ADJUST	MENTS					
Core Reduction 1786 8974	PD	0.00	(400,000)	0	0	(400,000)	
NET GOVERNOR CI	HANGES	0.00	(400,000)	0	0	(400,000)	
GOVERNOR'S RECOMMENDED	CORE						
	PS	1.00	30,600	0	0	30,600	
	EE	0.00	5,000	0	0	5,000	
	PD	0.00	2,617,000	3,900,000	4,837,329	11,354,329	_
	Total	1.00	2,652,600	3,900,000	4,837,329	11,389,929	_

MISSOURI DEPARTMENT OF PUBLIC SAFETY

DECISION ITEM SUMMARY

Budget Unit			-		_			
Decision Item	FY 2016	FY 2016	FY 2017	FY 2017	FY 2018	FY 2018	FY 2018	FY 2018
Budget Object Summary	ACTUAL	ACTUAL	BUDGET	BUDGET	DEPT REQ	DEPT REQ	GOV REC	GOV REC
Fund	DOLLAR	FTE	DOLLAR	FTE	DOLLAR	FTE	DOLLAR	FTE
CRIME VICTIMS COMP								
CORE								
PERSONAL SERVICES								
GENERAL REVENUE	0	0.00	30,600	1.00	30,600	1.00	30,600	1.00
TOTAL - PS	0	0.00	30,600	1.00	30,600	1.00	30,600	1.00
EXPENSE & EQUIPMENT								
GENERAL REVENUE	636	0.00	1,422,000	0.00	5,000	0.00	5,000	0.00
CRIME VICTIMS COMP FUND	479,589	0.00	0	0.00	0	0.00	0	0.00
TOTAL - EE	480,225	0.00	1,422,000	0.00	5,000	0.00	5,000	0.00
PROGRAM-SPECIFIC								
GENERAL REVENUE	1,457,544	0.00	1,600,000	0.00	3,017,000	0.00	2,617,000	0.00
LABOR & IND REL-CRIME VICT-FED	2,997,962	0.00	3,900,000	0.00	3,900,000	0.00	3,900,000	0.00
CRIME VICTIMS COMP FUND	2,939,476	0.00	4,837,329	0.00	4,837,329	0.00	4,837,329	0.00
TOTAL - PD	7,394,982	0.00	10,337,329	0.00	11,754,329	0.00	11,354,329	0.00
TOTAL	7,875,207	0.00	11,789,929	1.00	11,789,929	1.00	11,389,929	1.00
GRAND TOTAL	\$7,875,207	0.00	\$11,789,929	1.00	\$11,789,929	1.00	\$11,389,929	1.00

im_disummary

MISSOURI DEPARTMENT OF PUBLIC SAFETY **DECISION ITEM DETAIL Budget Unit** FY 2016 FY 2016 FY 2017 FY 2017 FY 2018 FY 2018 FY 2018 FY 2018 **Decision Item ACTUAL ACTUAL BUDGET BUDGET DEPT REQ DEPT REQ GOV REC GOV REC Budget Object Class DOLLAR** FTE **DOLLAR** FTE **DOLLAR** FTE **DOLLAR** FTE **CRIME VICTIMS COMP** CORE PROCESSING TECHNICIAN I 0.00 30,600 1.00 30,600 1.00 30,600 1.00 **TOTAL - PS** 30,600 30,600 0.00 1.00 0 1.00 30,600 1.00 **SUPPLIES** 0 0.00 5,000 0.00 4,000 0.00 4,000 0.00 1,417,000 0.00 PROFESSIONAL SERVICES 23 0.00 0 0.00 0.00 0 OTHER EQUIPMENT 480,202 0.00 0.00 1,000 0.00 1,000 0.00 TOTAL - EE 480,225 0.00 1,422,000 0.00 5,000 0.00 5,000 0.00 PROGRAM DISTRIBUTIONS 7,394,982 0.00 10,337,329 0.00 11,754,329 0.00 11,354,329 0.00 TOTAL - PD 7,394,982 0.00 10,337,329 0.00 11,754,329 0.00 11,354,329 0.00 **GRAND TOTAL** \$7,875,207 0.00 \$11,789,929 1.00 \$11,789,929 1.00 \$11,389,929 1.00 **GENERAL REVENUE** \$1,458,180 0.00 \$3,052,600 1.00 \$3,052,600 1.00 \$2,652,600 1.00 **FEDERAL FUNDS** \$2,997,962 0.00 \$3,900,000 0.00 \$3,900,000 0.00 \$3,900,000 0.00 OTHER FUNDS \$3,419,065 0.00 \$4,837,329 0.00 \$4,837,329 0.00 \$4,837,329 0.00

Department: Public Safety	HB Section(s):
Program Name: Crime Victims' Compensation / Sexual Assault Forensic Exami	
Program is found in the following core budget(s): Crime Victim Administration	

1. What does this program do?

The Crime Victims' Compensation (CVC) Program finacially assists victims of violent crime in paying for reasonable medical expenses, counsleing, funeral, lost wages and loss of support. In the case of death, the Program can help the victims' dependents with loss of support if the victim was gainfully employed at the time of the crime. As a payor of last resort, the Program considers out-of-pocket expenses only after all collateral sources have been exhausted. The maximum benefit of \$25,000 may be awarded on eligible claims.

The Sexual Assault Forensic Examination (SAFE) Program provides payments to cover the cost of gathering evidence during the forensic examination for victims of sexual crimes in Missouri. The medical provider is required to bill the SAFE Program for reasonable charges incurred during the forensic examinations. Only charges for the forensic examination can be billed to the SAFE Program.

2. What is the authorization for this program, i.e., federal or state statute, etc.? (Include the federal program number, if applicable.)

Both Programs are mandated under RSMo 595

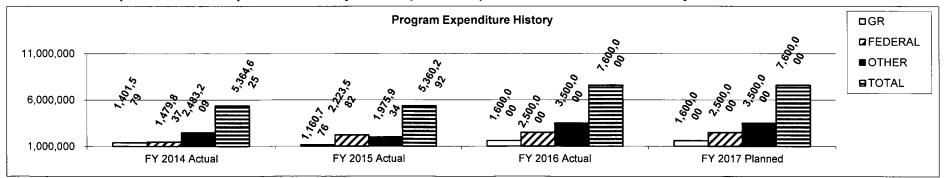
3. Are there federal matching requirements? If yes, please explain.

For the SAFE Program, there is a 50/50 match. Half comes from general revenue and the split comes from the OJP/VOCA Compensation Fund.

4. Is this a federally mandated program? If yes, please explain.

NO

5. Provide actual expenditures for the prior three fiscal years and planned expenditures for the current fiscal year.



6. What are the sources of the "Other " funds?

Crime Victims' Compensation (0681)

Department: Pub			HB Section(s):
		n / Sexual Assault Forensic Exami	
Program is found	in the following core budge	t(s): Crime Victim Administration	
7a Provide an e	ffectiveness measure.		
	ilectivelless illeasure.		
Not Tracked			
/b. Provide an e	ficiency measure.		
	_	1	
	verage number of days to pro	cess a claim for compensation is 81 days. In FY 2015 we	were at 93 as the average number of days to process
a claim.			
7c Provide the	number of clients/individual	s cannod if applicable	
New CVC Claim			
2015 Actual 1		ıı	
2015 Actual 1			
	600 4025		
	650 4050		
d. Provide a cu	stomer satisfaction measur	e, if available.	
Not Treated			
Not Tracked			
		•	

Department of Pu Division - Office o					Budget Unit 81	350C				
Core - National Fo		nent Progran	n (Coverdel	1)	HB Section 08.055					
I. CORE FINANC	IAL SUMMARY									
		2018 Budge	t Request				Governor's R	ecommenda	tion	
-	GR	Federal	Other	Total E		GR	Federal	Other	Total	E
PS 	0	0	0	0	PS	0	0	0	0	
EE	0	0	0	0	EE	0	0	0	0	
PSD	0	100,000	0	100,000	PSD	0	100,000	0	100,000	
TRF	0	0	0	0	TRF	0	00	0	0	
Total :	0	100,000	0	100,000	Total	0	100,000	0	100,000	
FTE	0.00	0.00	0.00	0.00	FTE	0.00	0.00	0.00	0.00	
Est. Fringe	0	0 1	0	0	Est. Fringe	0	0	0	0	
Note: Fringes bud	geted in House Bi	- 1	certain fring	~ 1	Note: Fringes b	udaeted in Hou		• •		
budgeted directly to					budgeted directl	-		•		
Other Funds:					Other Funds:		· · · · · · · · · · · · · · · · · · ·			
Other runus.					Other runus.					
2. CORE DESCRI	PTION									
The Paul Coverdel	l National Forensi	c Sciences In	nprovement /	Act (NFSIA), author	izes funding to improve	the quality, tin	neliness, and	credibility of f	orensic scier	ice ser
for criminal justice	purposes.				•	, -		•		
This grant provides	s training for perso	onnel in crime	labs around	the state of Missou	ri.					
3. PROGRAM LIS	TING (list progra	ams included	in this core	e funding)					-	
National Forensic S	Sciences Improve	ment Progran	n							

Department of Public Safety

Division - Office of the Director

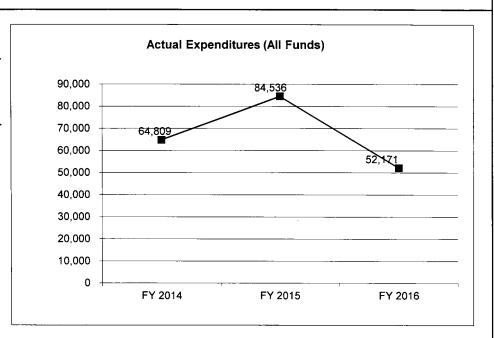
Core - National Forensic Improvement Program (Coverdell)

Budget Unit 81350C

HB Section 08.055

4. FINANCIAL HISTORY

	FY 2014 Actual	FY 2015 Actual	FY 2016 Actual	FY 2017 Current Yr
Appropriation (All Eundo)	225 000	225,000	225,000	175,000
Appropriation (All Funds)	225,000	225,000	225,000	175,000
Less Reverted (All Funds)	0	0	0	0
Less Restricted (All Funds)	0	0	0	0
Budget Authority (All Funds)	225,000	225,000	225,000	175,000
Actual Expenditures (All Funds)	64,809	84,536	52,171	N/A
Unexpended (All Funds)	160,191	140,464	172,829	N/A
Unexpended, by Fund: General Revenue Federal Other	0 0 0	0 0 0	0	N/A N/A N/A



Reverted includes the statutory three-percent reserve amount (when applicable).

Restricted includes any Governor's Expenditure Restrictions which remained at the end of the fiscal year (when applicable).

NOTES:

CORE RECONCILIATION DETAIL

^	-	- 1		•	-	_
•		- 4	•			1
u	ı	•	٦			_

NATL FORENSIC IMPRV PROGRAM

5. CORE RECONCILIATION DETAIL

		Budget Class	FTE	GR	F	ederal	Other	Total	Explanation
TAFP AFTER VETO	DES								
		PD	0.00		0	175,000	0	175,000	0
		Total	0.00		0	175,000	0	175,000	
DEPARTMENT CO	RE ADJUSTM	ENTS							
Core Reduction	201 6043	PD	0.00		0	(75,000)	0	(75,000	Reduction in federal grant
NET D	EPARTMENT	CHANGES	0.00		0	(75,000)	0	(75,000)
DEPARTMENT CO	RE REQUEST								
		PD	0.00		0	100,000	0	100,000	0
		Total	0.00		0	100,000	0	100,00	
GOVERNOR'S RE	COMMENDED	CORE							
		PD	0.00		0	100,000	0	100,000	0
		Total	0.00		0	100,000	0	100,00	<u>0</u>

MICCOLIDI	DEPARTMENT	VE BIIBI IC	, CVEELA
MISSOUKI	DEPARTIMENT	UF FUBLIC	JAFEII

DECISION ITEM SUMMARY

Budget Unit								
Decision Item	FY 2016	FY 2016	FY 2017	FY 2017	FY 2018	FY 2018	FY 2018	FY 2018
Budget Object Summary	ACTUAL	ACTUAL	BUDGET	BUDGET	DEPT REQ	DEPT REQ	GOV REC	GOV REC
Fund	DOLLAR	FTE	DOLLAR	FTE	DOLLAR	FTE	DOLLAR	FTE
NATL FORENSIC IMPRV PROGRAM								
CORE								
PROGRAM-SPECIFIC								
DEPT PUBLIC SAFETY	52,171	0.00	175,000	0.00	100,000	0.00	100,000	0.00
TOTAL - PD	52,171	0.00	175,000	0.00	100,000	0.00	100,000	0.00
TOTAL	52,171	0.00	175,000	0.00	100,000	0.00	100,000	0.00
GRAND TOTAL	\$52,171	0.00	\$175,000	0.00	\$100,000	0.00	\$100,000	0.00

MISSOURI DEPARTMENT OF PUB	LIC SAFETY						ECISION IT	EM DETAIL
Budget Unit	FY 2016	FY 2016	FY 2017	FY 2017	FY 2018	FY 2018	FY 2018	FY 2018
Decision Item	ACTUAL	ACTUAL	BUDGET	BUDGET	DEPT REQ	DEPT REQ	GOV REC	GOV REC
Budget Object Class	DOLLAR	FTE	DOLLAR	FTE	DOLLAR	FTE	DOLLAR	FTE
NATL FORENSIC IMPRV PROGRAM								
CORE								
PROGRAM DISTRIBUTIONS	52,171	0.00	175,000	0.00	100,000	0.00	100,000	0.00
TOTAL - PD	52,171	0.00	175,000	0.00	100,000	0.00	100,000	0.00
GRAND TOTAL	\$52,171	0.00	\$175,000	0.00	\$100,000	0.00	\$100,000	0.00
GENERAL REVENUE	\$0	0.00	\$0	0.00	\$0	0.00	\$0	0.00
FEDERAL FUNDS	\$52,171	0.00	\$175,000	0.00	\$100,000	0.00	\$100,000	0.00
OTHER FUNDS	\$0	0.00	\$0	0.00	\$0	0.00	\$0	0.00

Department of Public Safety	HB Section(s):
Paul Coverdell National Forensic Sciences (PCNFS) Improvement Act Program	
Program is found in the following core budget(s): Paul Coverdell National Forensic Scien	nces (PCNFS) Improvement Act Program

1. What does this program do?

The Paul Coverdell National Forensic Sciences (PCNFS or Coverdell) Improvement Program provides funds to improve the quality and timeliness of forensic science and medical examiner services and/or to eliminate backlogs in the analysis of forensic evidence, including controlled substances, firearms examinations, forensic pathology, latent prints, questioned documents, toxicology, and trace evidence. The funding calculation is based on a base allocation to each state, which is then enhanced by the state's population. The U.S. Department of Justice (DOJ), Ofice of Justice Programs (OJP), National Institute of Justice (NIJ) is the federal awarding agency and Missouri Department of Public Safety (DPS) is the state administering agency for the Coverdell program. Of the eight (8) permissible buget categories, the Missouri Department of Public Safety uses the Coverdell monies to fund Accreditation of Missouri crime laboratories and Education, Training, and Certification of Missouri crime laboratory scientists/analysts.

- 2. What is the authorization for this program, i.e., federal or state statute, etc.? (Include the federal program number, if applicable.)

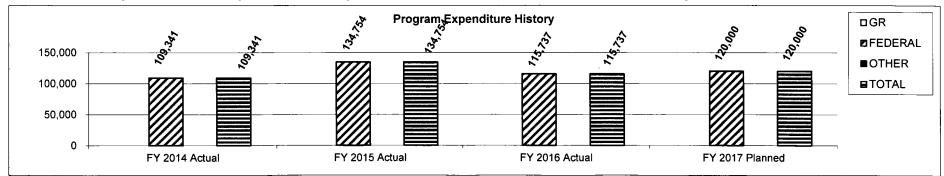
 Title I of the Omnibus Safe Streets and Crime Control Act of 1968, Part BB, codified at 42 U.S.C. 3797j-37970 (the Coverdell law); CFDA # 16.742
- 3. Are there federal matching requirements? If yes, please explain.

No

4. Is this a federally mandated program? If yes, please explain.

No

5. Provide actual expenditures for the prior three fiscal years and planned expenditures for the current fiscal year.



6. What are the sources of the "Other " funds?

N/A

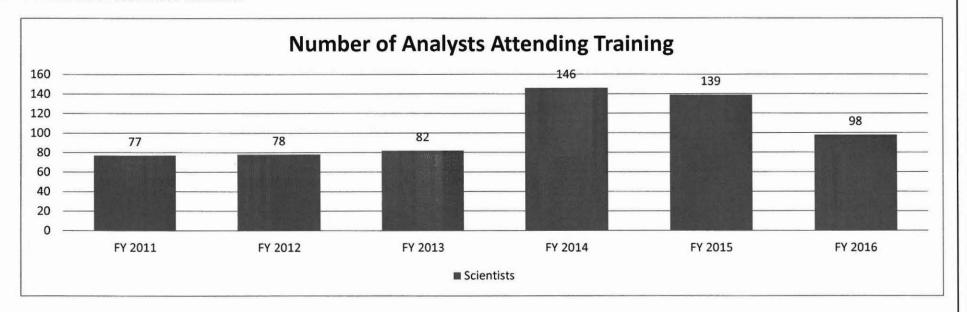
Department of Public S	Safety
------------------------	--------

HB Section(s):

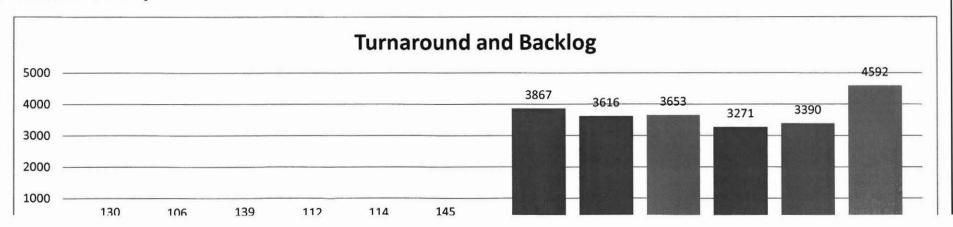
Paul Coverdell National Forensic Sciences (PCNFS) Improvement Act Program

Program is found in the following core budget(s): Paul Coverdell National Forensic Sciences (PCNFS) Improvement Act Program

7a. Provide an effectiveness measure.



7b. Provide an efficiency measure.



Depa	artment of Public Safety	HB Section(s):							
Paul	Coverdell National Forensic Sciences (PCNFS) Improvement Act Program								
Prog	Program is found in the following core budget(s): Paul Coverdell National Forensic Sciences (PCNFS) Improvement Act Program								
	0								
	Average Turnaround Time (Days)	Number of Backlogged Cases							
	■ Oct-13 ■ Jun-14 ■ Oct-14 ■ Jun-15 ■ 0	Oct-15 ■ Jun-16							
7c.	Provide the number of clients/individuals served, if applicable.								
	N/A								
7d.	Provide a customer satisfaction measure, if available.								
	N/A								
	*								

Dudget Unit 912460

						HB Section 08		<u> </u>			
I. CORE FINAN	ICIAL SUMMARY										
	FY 2018 Budget Request				FY 2018 Governor's Recommendation						
	GR	Federal	Other	Total	E		GR	Federal	Other	Total	Ε
PS .	0	0	0	0		PS	0	0	0	0	
EE	0	0	15,201	15,201		EE	0	0	15,201	15,201	
PSD	0	0	384,799	384,799	Ε	PSD	0	0	384,799	384,799	
ΓRF	0	0	0	0		TRF	0	0	0	0	
Γotal	0	0	400,000	400,000	E	Total	0	0	400,000	400,000	• •
TE	0.00	0.00	0.00	0.00)	FTE	0.00	0.00	0.00	0.00	
Est. Fringe	0	0	0	0]	Est. Fringe	0	0	0	0	1
	udgeted in House E					Note: Fringes be	udgeted in Ho	ouse Bill 5 exce	pt for certain	fringes	1
budgeted directly	y to MoDOT, Highw	ay Patrol, and	d Conservatio	n.	_	budgeted directly	y to MoDOT,	Highway Patro	l, and Conser	vation.	l

2. CORE DESCRIPTION

Department of Bublic Cofety

The State Forensic Laboratory Account was created under Section 595.045 to help defray expenses of crime laboratories if they are registered with the DEA or the Missouri Department of Health.

The Department of Public Safety distributes funds through an application process to Crime Laboratories who analyze controlled substances, blood, breath or urine for court proceedings in the State. The funds may be used for equipment, capital improvements and operational expenses. Technical assistance and monitoring is provided by the Department of Public Safety. (Kansas City Police Department, St. Louis County, St. Louis Metropolitan Police Department, St, Charles County, Missouri State Highway Patrol.)

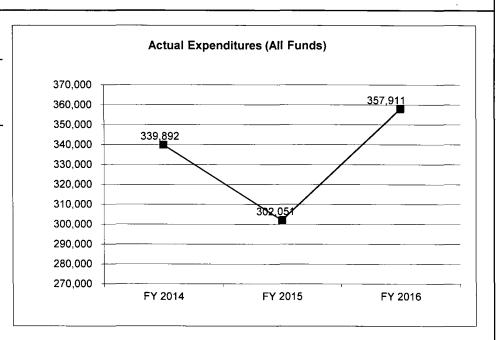
3. PROGRAM LISTING (list programs included in this core funding)

Missouri Crime Lab Upgrade Program

Department of Public Safety	Budget Unit 81346C
Division - Office of the Director	
Core - State Forensic Labs	HB Section 08.060

4. FINANCIAL HISTORY

	FY 2014 Actual	FY 2015 Actual	FY 2016 Actual	FY 2017 Current Yr.
Appropriation (All Funds)	399,200	399,200	399,200	399,200
Less Reverted (All Funds)	0	0	0	0
Less Restricted (All Funds)	0	0	0	0
Budget Authority (All Funds)	399,200	399,200	399,200	399,200
Actual Expenditures (All Funds)	339,892	302,051	357,911	N/A
Unexpended (All Funds)	59,308	97,149	41,289	N/A
Unexpended, by Fund: General Revenue Federal Other	0 0 59,308	0 0 97,149	0 0 41,289	N/A N/A N/A



Reverted includes the statutory three-percent reserve amount (when applicable).

Restricted includes any Governor's Expenditure Restrictions which remained at the end of the fiscal year (when applicable).

NOTES:

CORE RECONCILIATION DETAIL

STATE

STATE FORENSIC LABS

5. CORE RECONCILIATION DETAIL

	Budget Class	FTE	GR	Federal	Other	Total	Explanation
TAFP AFTER VETOES							
	EE	0.00	0	0	15,201	15,201	
	PD	0.00	0	0	383,999	383,999)
	Total	0.00	0	0	399,200	399,200	
DEPARTMENT CORE ADJUSTM	ENTS						
Core Reallocation 202 8770	PD	0.00	0	0	800	800	Adjust to prior level
NET DEPARTMENT	CHANGES	0.00	0	0	800	800)
DEPARTMENT CORE REQUEST							
	EE	0.00	0	0	15,201	15,201	
	PD	0.00	0	0	384,799	384,799)
	Total	0.00	0	0	400,000	400,000)
GOVERNOR'S RECOMMENDED	CORE		··				
	EE	0.00	0	0	15,201	15,201	}
	PD	0.00	0	0	384,799	384,799	9
	Total	0.00	0	0	400,000	400,000	

MISSOURI DEPARTMENT OF PUBLIC SAFETY

DECISION ITEM SUMMARY

Budget Unit								
Decision Item	FY 2016	FY 2016	FY 2017	FY 2017	FY 2018	FY 2018	FY 2018	FY 2018
Budget Object Summary	ACTUAL	ACTUAL	BUDGET	BUDGET	DEPT REQ	DEPT REQ	GOV REC	GOV REC
Fund	DOLLAR	FTE	DOLLAR	FTE	DOLLAR	FTE	DOLLAR	FTE
STATE FORENSIC LABS								
CORE								
EXPENSE & EQUIPMENT								
STATE FORENSIC LABORATORY	0	0.00	15,201	0.00	15,201	0.00	15,201	0.00
TOTAL - EE	0	0.00	15,201	0.00	15,201	0.00	15,201	0.00
PROGRAM-SPECIFIC								
STATE FORENSIC LABORATORY	357,911	0.00	383,999	0.00	384,799	0.00	384,799	0.00
TOTAL - PD	357,911	0.00	383,999	0.00	384,799	0.00	384,799	0.00
TOTAL	357,911	0.00	399,200	0.00	400,000	0.00	400,000	0.00
GRAND TOTAL	\$357,911	0.00	\$399,200	0.00	\$400,000	0.00	\$400,000	0.00

DECISION ITEM DETAIL MISSOURI DEPARTMENT OF PUBLIC SAFETY FY 2016 FY 2016 FY 2017 FY 2017 FY 2018 FY 2018 FY 2018 FY 2018 **Budget Unit** ACTUAL ACTUAL **BUDGET BUDGET DEPT REQ DEPT REQ GOV REC GOV REC Decision Item DOLLAR** FTE DOLLAR FTE **DOLLAR** FTE **DOLLAR** FTE **Budget Object Class** STATE FORENSIC LABS CORE **SUPPLIES** 0 0.00 15,201 0.00 15,201 0.00 15,201 0.00 TOTAL - EE 0 0.00 15,201 0.00 15,201 0.00 15,201 0.00 PROGRAM DISTRIBUTIONS 357,911 0.00 383,999 0.00 384,799 0.00 384,799 0.00 TOTAL - PD 357,911 0.00 383,999 0.00 384,799 0.00 384,799 0.00 **GRAND TOTAL** 0.00 \$357,911 0.00 \$399,200 \$400,000 0.00 \$400,000 0.00

\$0

\$0

\$399,200

0.00

0.00

0.00

\$0

\$0

\$400,000

0.00

0.00

0.00

\$0

\$0

\$400,000

0.00

0.00

0.00

GENERAL REVENUE

FEDERAL FUNDS

OTHER FUNDS

\$0

\$0

\$357,911

0.00

0.00

0.00

Department of Public Safety	HB Section(s):
Missouri Crime Laboratory Upgrade Program	
Program is found in the following core budget(s): Missouri Crime Laboratory Upg	rade Program (MCLUP)

1. What does this program do?

MCLUP utilizes funds from the State Forensic Laboratory Fund. The monies in the Fund are collected pursuant to Section 488.029 RSMo (Chapter 195 offenses) and Section 595.045 RSMo (CVC). The goal of the program is to provide the financial assistance to defray part of the operational costs of the crime laboratories that serve the courts of the state making analysis of a controlled substance of analysis of blood, breath, or urine in relation to a court proceeding. Permissible budget costs of MCLUP include: personnel, training, equipment, supplies, operating expenses, and contractual costs.

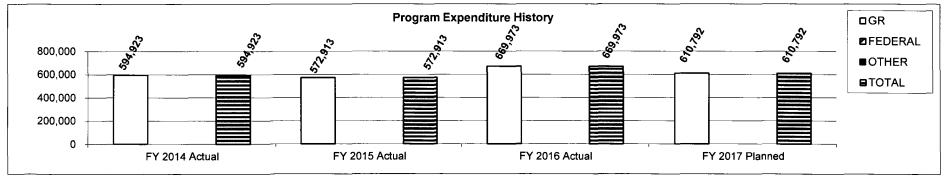
- 2. What is the authorization for this program, i.e., federal or state statute, etc.? (Include the federal program number, if applicable.) Section 488.029 RSMo and Section 595.045 RSMo
- 3. Are there federal matching requirements? If yes, please explain.

No

4. Is this a federally mandated program? If yes, please explain.

No

5. Provide actual expenditures for the prior three fiscal years and planned expenditures for the current fiscal year.



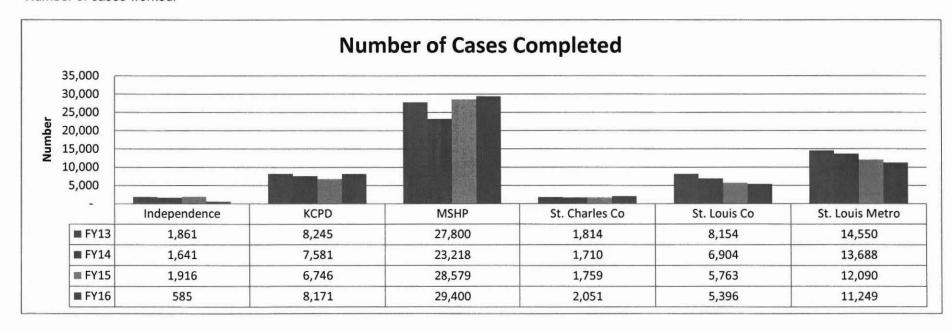
6. What are the sources of the "Other " funds?

N/A

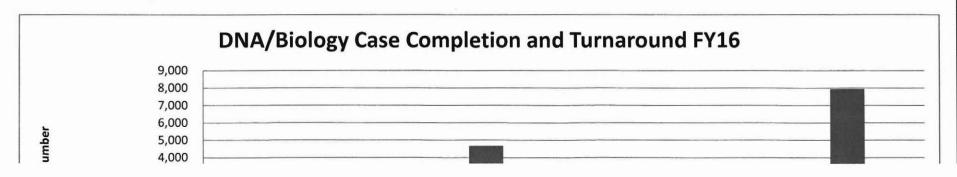
Department of Public Safety	HB Section(s):
Missouri Crime Laboratory Upgrade Program	
Program is found in the following core budget(s): Missouri Crime Labora	tory Upgrade Program (MCLUP)

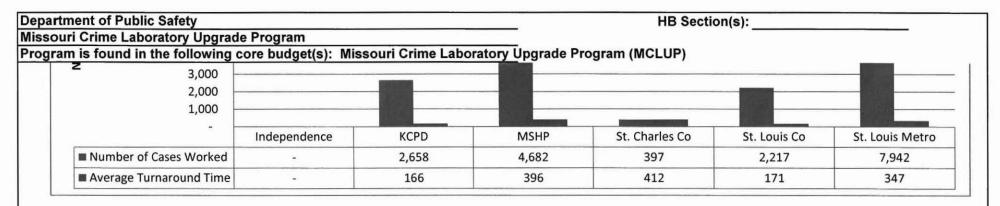
7a. Provide an effectiveness measure.

Number of cases worked.



7b. Provide an efficiency measure.





7c. Provide the number of clients/individuals served, if applicable.

N/A

7d. Provide a customer satisfaction measure, if available.

N/A

Department of Pul					Budget Unit 81	1347C				
Division - Office o										
Core - Residential	Substance Abu	se Treatmen	it (RSAT)		HB Section 08	3.065				
1. CORE FINANCI	AI SIIMMADV							<u> </u>		
1. CORETHANO				· · · · · · · · · · · · · · · · · · ·	.			<u> </u>		
		2018 Budge	•				Governor's R			_
	GR	Federal	Other	Total E		GR	Federal	Other	Total	<u>E</u>
PS	0	0	0	0	PS	0	0	0	0	
EE	0	0	0	0	EE	0	0	0	0	
PSD	0	350,000	0	350,000	PSD	0	350,000	0	350,000	
TRF _	0	0	0	0	TRF	0	0		0	
Total =	0	350,000	0	350,000	Total =	0	350,000	0	350,000	
FTE	0.00	0.00	0.00	0.00	FTE	0.00	0.00	0.00	0.00	
Est. Fringe	0	0	0	0	Est. Fringe	0	0	0	0	
Note: Fringes budg					Note: Fringes b	oudaeted in Hou		- 1		
budgeted directly to		•	_		budgeted direct	-		•	•	
			<u> </u>			<u>*</u>	<u>, , , , , , , , , , , , , , , , , , , </u>	<u>, </u>		l
Other Funds:					Other Funds:					
2. CORE DESCRIP	PTION									
The Residential Substance Abuse Treatment Formula Grant (RSAT) Program assists states and local governments in developing and implementing substance abuse treatment programs in state and local correctional and detention facilities. The RSAT Program also assists states and local governments in creating and maintaining community-based aftercare services for offenders.										
3. PROGRAM LIS	TING (list progr	ams include	d in this core	funding)					<u> </u>	<u></u>
Residential Substar	nce Abuse Treat	ment								

Department of Public Safety

Budget Unit 81347C

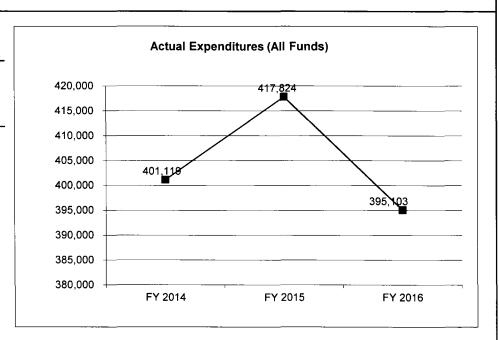
Division - Office of the Director

Core - Residential Substance Abuse Treatment (RSAT)

HB Section 08.065

4. FINANCIAL HISTORY

	FY 2014 Actual	FY 2015 Actual	FY 2016 Actual	FY 2017 Current Yr.
Appropriation (All Funds)	600,000	600,000	600,000	450,000
Less Reverted (All Funds)	Ó	. 0	0	0
Less Restricted (All Funds)	0	0	0	0
Budget Authority (All Funds)	600,000	600,000	600,000	450,000
Actual Expenditures (All Funds)	401,119	417,824	395,103	N/A
Unexpended (All Funds)	198,881	182,176	204,897	_N/A
Unexpended, by Fund: General Revenue Federal Other	0 198,881 0	0 182,176 0	0 204,897 0	N/A N/A N/A



Reverted includes the statutory three-percent reserve amount (when applicable).

Restricted includes any Governor's Expenditure Restrictions which remained at the end of the fiscal year (when applicable).

NOTES:

CORE RECONCILIATION DETAIL

STATE

RESIDENTIAL SUBSTANCE ABUSE

5. CORE RECONCILIATION DETAIL

	Budget Class	FTE	GR	Federal	Other	Total	Explanation
TAFP AFTER VETOES							
	PD	0.00		0450,000	. 0	450,000	<u>)</u>
	Total	0.00		0 450,000	0	450,000) =
DEPARTMENT CORE ADJUSTME	NTS						
Core Reduction 199 3390	PD	0.00		0 (100,000)	0	(100,000) Reduction in federal grant
NET DEPARTMENT	CHANGES	0.00		0 (100,000)	0	(100,000)
DEPARTMENT CORE REQUEST							
	PD	0.00		0 350,000	0	350,000)
	Total	0.00		0 350,000	0	350,000	
GOVERNOR'S RECOMMENDED	CORE						
	PD	0.00		0 350,000	0	350,000	
	Total	0.00	-	0 350,000	0	350,000	

DECISION ITEM SUMMARY

Budget Unit Decision Item Budget Object Summary Fund	FY 2016 ACTUAL DOLLAR	FY 2016 ACTUAL FTE	FY 2017 BUDGET DOLLAR	FY 2017 BUDGET FTE	FY 2018 DEPT REQ DOLLAR	FY 2018 DEPT REQ FTE	FY 2018 GOV REC DOLLAR	FY 2018 GOV REC FTE
RESIDENTIAL SUBSTANCE ABUSE								
CORE PROGRAM-SPECIFIC								
DEPT PUBLIC SAFETY	395,103	0.00	450,000	0.00	350,000	0.00	350,000	0.00
TOTAL - PD	395,103	0.00	450,000	0.00	350,000	0.00	350,000	0.00
TOTAL	395,103	0.00	450,000	0.00	350,000	0.00	350,000	0.00
GRAND TOTAL	\$395,103	0.00	\$450,000	0.00	\$350,000	0.00	\$350,000	0.00

MISSOURI DEPARTMENT OF PUB	LIC SAFETY						DECISION IT	EM DETAIL
Budget Unit	FY 2016	FY 2016	FY 2017	FY 2017	FY 2018	FY 2018	FY 2018	FY 2018
Decision Item	ACTUAL	ACTUAL	BUDGET	BUDGET	DEPT REQ	DEPT REQ	GOV REC	GOV REC
Budget Object Class	DOLLAR	FTE	DOLLAR	FTE	DOLLAR	FTE	DOLLAR	FTE
RESIDENTIAL SUBSTANCE ABUSE								
CORE								
PROGRAM DISTRIBUTIONS	395,103	0.00	450,000	0.00	350,000	0.00	350,000	0.00
TOTAL - PD	395,103	0.00	450,000	0.00	350,000	0.00	350,000	0.00
GRAND TOTAL	\$395,103	0.00	\$450,000	0.00	\$350,000	0.00	\$350,000	0.00
GENERAL REVENUE	\$0	0.00	\$0	0.00	\$0	0.00	\$0	0.00
FEDERAL FUNDS	\$395,103	0.00	\$450,000	0.00	\$350,000	0.00	\$350,000	0.00
OTHER FUNDS	\$0	0.00	\$0	0.00	\$0	0.00	\$0	0.00

Department of Public Safety	HB Section(s):
Residential Substance Abuse Treatment (RSAT) Program	
Program is found in the following core budget(s): Residential Substance Abu	se Treatment (RSAT) Program

1. What does this program do?

The Residential Substance Abuse Treatment (RSAT) Program enhances the capability of states and units of local and tribal government to provide reidential substance abuse treatment for incarcerated inmates; prepares offenders for reintegration into the communicaties from which they came by incorporating reentry planning activities into treatment programs; and assists offenders and their communities through the reentry process through the delivery of community-based treatment and other broad-based aftercare services. RSAT funds may be used to implement three types of programs: residential, jail-based, and aftercare.

The U.S. Department of Justice (DOJ), Office of Justice Programs (OJP), Bureau of Justice Assistance (BJA) is the federal awarding agency. The formula for RSAT awards is based on a 4% base allocation per state, which is then enhanced by the state's share of the prison population.

2. What is the authorization for this program, i.e., federal or state statute, etc.? (Include the federal program number, if applicable.)

Violent Crime Control and Law Enforcement Act of 1994, as amended and reauthorized (Public Law 103-322, 42 U.S.C. 3796ff-1(3); CFDA #16.593

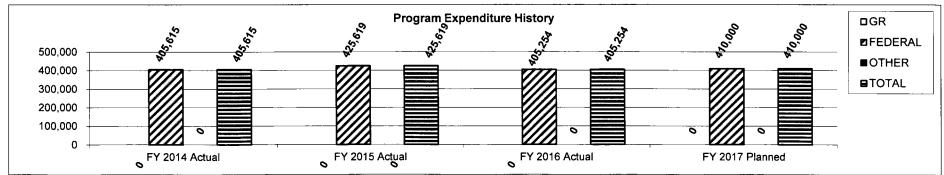
3. Are there federal matching requirements? If yes, please explain.

Yes, there is a 25% local match. Federal funds awarded under this program may not cover more than 75% of the total costs of the project.

4. Is this a federally mandated program? If yes, please explain.

No

5. Provide actual expenditures for the prior three fiscal years and planned expenditures for the current fiscal year.



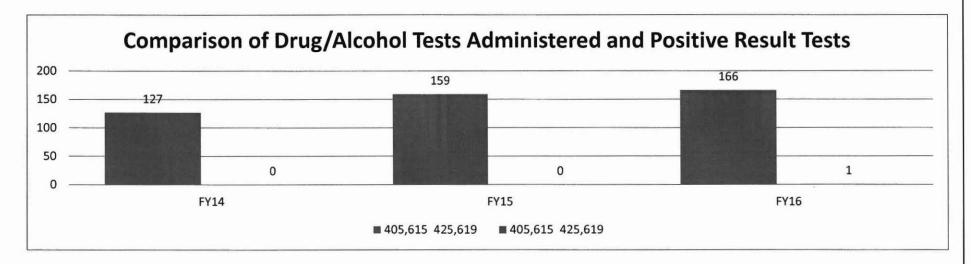
6. What are the sources of the "Other " funds?

N/A

Department of Public Safety	HB Section(s):
Residential Substance Abuse Treatment (RSAT) Program	
Program is found in the following core budget(s): Residential Substance Abuse	Treatment (RSAT) Program

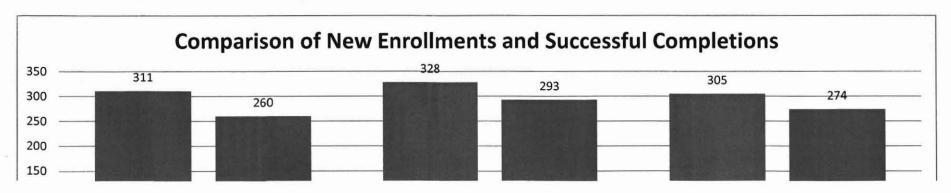
7a. Provide an effectiveness measure.

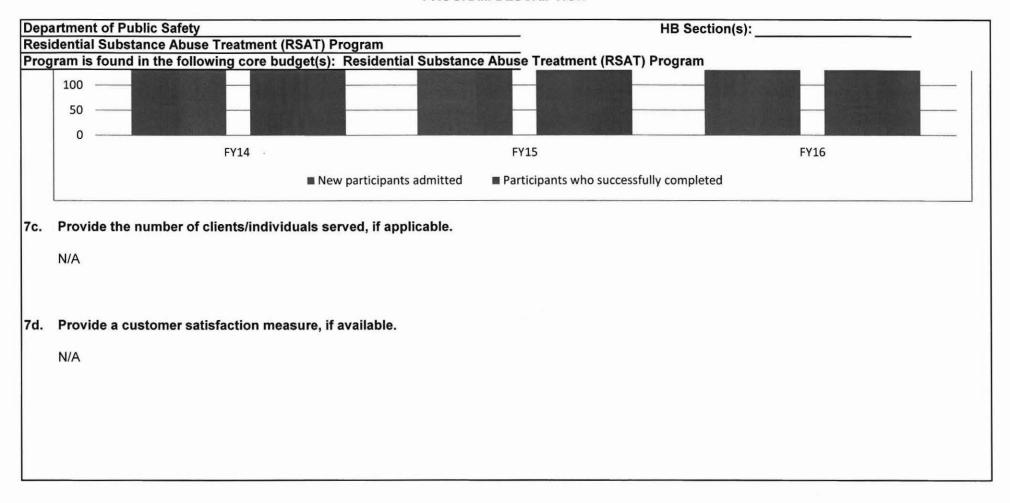
Number of drug/alcohol tests administered vs. number who tested positive for the presence of alcohol or illegal substances



7b. Provide an efficiency measure.

Number of new enrollments vs. successful completions.





Department of Pub	lic Safety					Budget Unit 81	348C				
Division - Office of Core - POST Traini						HB Section 08	.070				
1. CORE FINANCIA	AL SUMMARY										
	FY 2	2018 Budge	et Request				FY 2018 (Governor's I	Recommend	ation	
	GR I	Federal	Other	Total	E		GR	Federal	Other	Total	E
PS	0	0	0	0		PS	0	0	0	0	
EE	0	0	0	0		EE	0	0	0	0	
PSD	0	0	1,250,000	1,250,000	Ε	PSD	0	0	1,250,000	1,250,000	
TRF	0	0	0	0		TRF	0	0	0	0	
Total	0	.0	1,250,000	1,250,000	Ē	Total	0	0	1,250,000	1,250,000	;
FTE	0.00	0.00	0.00	0.00	J	FTE	0.00	0.00	0.00	0.00	
Est. Fringe	0	0	0	0]	Est. Fringe	0	0	0	0	
Note: Fringes budge	eted in House Bill	l 5 except fo	or certain fring	jes]	Note: Fringes be	udgeted in Hou	ise Bill 5 exc	ept for certain	n fringes	l
budgeted directly to	MoDOT, Highway	<u>y Patrol, an</u>	d Conservatio	on.		budgeted directly	y to MoDOT, H	ighway Patro	ol, and Conse	rvation.	l
Other Funds: P	POST Training Fur	nd (0281)				Other Funds: PC	OST Training F	und (0281)			
2 CODE DESCRIP	TION						 ,		· · · · · · · · · · · · · · · ·		

2. CORE DESCRIPTION

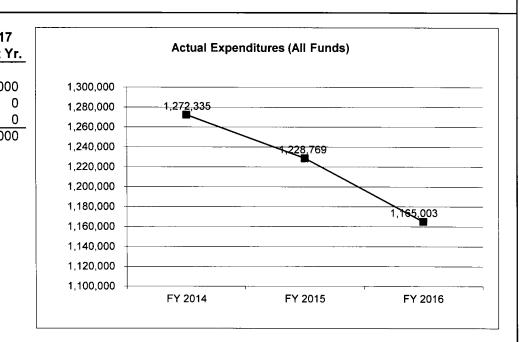
The Peace Officer Standards and Training Fund (POST Fund) disburses funds to law enforcement agencies to pay for the costs of Continuing law Enforcement Education training for law enforcement officers or technical or professional training for non-commissioned personnel employed by a law enforcement agency. To be eligible for this disbursement, courts shall assess a surcharge of \$1 in each criminal case pursuant to section 488.5336, RSMo. Monthly, the county or municipality will forward the collected surcharges to DPS. Distribution of these funds is made annually with agencies contributing less than \$500 receiving \$500, and agencies contributing in excess of \$500 receiving at least 90% of their contribution plus a portion of the difference between the total contribution less the total amount of agencies receiving \$500. The entire formula for funding is located in 11 CSR 75-16.010.

The core request of \$1,250,000 will continue to allow the department to assist law enforcement agencies with their continuing education costs.

3. PROGRAM LISTING (list programs included in this core funding)

4. FINANCIAL HISTORY

	FY 2014 Actual	FY 2015 Actual	FY 2016 Actual	FY 2017 Current Yr.
Appropriation (All Funds)	1,400,000	1,400,000	1,400,000	1,400,000
Less Reverted (All Funds)	1,400,000	1,400,000	1,400,000	1,400,000
Less Restricted (All Funds)	0	0	0	0
Budget Authority (All Funds)	1,400,000	1,400,000	1,400,000	1,400,000
Actual Expenditures (All Funds) Unexpended (All Funds)	1,272,335 127,665	1,228,769 171,231	1,165,003 234,997	N/A N/A
Unexpended, by Fund: General Revenue	0	0	0	∍ N/A
Federal	0	0	0	N/A
Other	127,665	171,231	234,997	N/A



Reverted includes the statutory three-percent reserve amount (when applicable).

Restricted includes any Governor's Expenditure Restrictions which remained at the end of the fiscal year (when applicable).

NOTES:

CORE RECONCILIATION DETAIL

POST TRAINING

5. CORE RECONCILIATION DETAIL

	Budget Class	FTE	GR	Federal	Other	Total	Explanation
TAFP AFTER VETOES	-	-					
	PD	0.00	0	0	1,400,000	1,400,000)
	Total	0.00	0	0	1,400,000	1,400,000	
DEPARTMENT CORE ADJUSTM	ENTS			•			
Core Reduction 106 1645	PD	0.00	0	0	(150,000)	(150,000) Decrease in court fees
NET DEPARTMENT	CHANGES	0.00	0	0	(150,000)	(150,000)
DEPARTMENT CORE REQUEST							
	PD	0.00	0	0	1,250,000	1,250,000	<u>)</u>
	Total	0.00	0	0	1,250,000	1,250,000	
GOVERNOR'S RECOMMENDED	CORE						
	PD	0.00	0	0	1,250,000	1,250,000	0
	Total	0.00	0	0	1,250,000	1,250,000	<u> </u>

MISSOLIRI	DEPARTMENT	OF PUBLIC S	SAFFTY
	DEFAILULE	OI FUBLIC 1	<i>J</i>

DECISION ITEM SUMMARY

Budget Unit								
Decision Item	FY 2016	FY 2016	FY 2017	FY 2017	FY 2018	FY 2018	FY 2018	FY 2018
Budget Object Summary	ACTUAL	ACTUAL	BUDGET	BUDGET	DEPT REQ	DEPT REQ	GOV REC	GOV REC
Fund	DOLLAR	FTE	DOLLAR	FTE	DOLLAR	FTE	DOLLAR	FTE
POST TRAINING							"	
CORE								
PROGRAM-SPECIFIC								
PEACE OFFICER STAN & TRAIN COM	1,165,003	0.00	1,400,000	0.00	1,250,000	0.00	1,250,000	0.00
TOTAL - PD	1,165,003	0.00	1,400,000	0.00	1,250,000	0.00	1,250,000	0.00
TOTAL	1,165,003	0.00	1,400,000	0.00	1,250,000	0.00	1,250,000	0.00
GRAND TOTAL	\$1,165,003	0.00	\$1,400,000	0.00	\$1,250,000	0.00	\$1,250,000	0.00

MISSOURI DEPARTMENT OF PUB	LIC SAFETY						DECISION ITE	EM DETAIL
Budget Unit	FY 2016	FY 2016	FY 2017	FY 2017	FY 2018	FY 2018	FY 2018	FY 2018
Decision Item	ACTUAL	ACTUAL	BUDGET	BUDGET	DEPT REQ	DEPT REQ	GOV REC	GOV REC
Budget Object Class	DOLLAR	FTE	DOLLAR	FTE	DOLLAR	FTE	DOLLAR	FTE
POST TRAINING								
CORE								
PROGRAM DISTRIBUTIONS	1,165,003	0.00	1,400,000	0.00	1,250,000	0.00	1,250,000	0.00
TOTAL - PD	1,165,003	0.00	1,400,000	0.00	1,250,000	0.00	1,250,000	0.00
GRAND TOTAL	\$1,165,003	0.00	\$1,400,000	0.00	\$1,250,000	0.00	\$1,250,000	0.00
GENERAL REVENUE	\$0	0.00	\$0	0.00	\$0	0.00	\$0	0.00
FEDERAL FUNDS	\$0	0.00	\$0	0.00	\$0	0.00	\$0	0.00
OTHER FUNDS	\$1,165,003	0.00	\$1,400,000	0.00	\$1,250,000	0.00	\$1,250,000	0.00

Budget Unit 81370C

. CORE FINANC									<u> </u>	
	FY	2018 Budge	t Request			FY 2018	Governor's R	ecommenda	ition	
	GR	Federal	Other	Total E		GR	Federal	Other	Total	E
PS	0	0	0	0	PS	0	0	0	0	
EE	0	0	0	0	EE	0	0	0	0	
PSD	0	0	0	0	PSD	0	0	0	0	
TRF	0	0	0	0	TRF	225,000	0	0	225,000	
Γotal	0	0	0	0	Total _	225,000	0	0	225,000	l .
FTE	0.00	0.00	0.00	0.00	FTE	0.00	0.00	0.00	0.00	
Est. Fringe	0	0	0	0	Est. Fringe	0	0	0	0	
Note: Fringes bud	lgeted in House Bil	l 5 except fo	r certain fringe	es	Note: Fringes b	oudgeted in Ho	use Bill 5 exce	pt for certain	fringes	l
budaeted directly t	o MoDOT, Highwa	v Patrol, and	d Conservation	n.	budgeted direct	ly to MoDOT, F	Highway Patro	l, and Conser	vation.	1

2. CORE DESCRIPTION

Department of Public Safety

This program guides individuals to appropriate mental health services and offers support instead of sending them directly to the criminal justice system. The 40-hour training covers mental illness, crisis response, active listening, tactical communication/de-escalation and mental health law. CIT officers learn basic assessment skills for handling situations involving individuals in mental crisis and are provided with knowledge of local behavioral health services. CIT serves as both a jail diversion as well as a means to mental health assistance. CIT is most effective when law enforcement, mental health providers, individuals living with mental illness and family and community leaders work together.

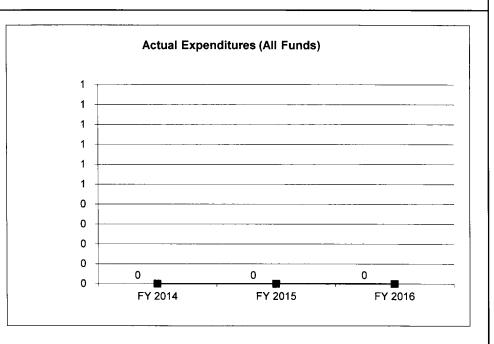
- Improve the outcome of police interactions with people with mental illness by de-escalating crisis situations;
- Decrease the use of force by officers; and
- Increase mental health consumers' access to community treatment options.

3. PROGRAM LISTING (list programs included in this core funding)

Department of Public Safety	Budget Unit 81370C
Division - Office of the Director	
Core - Crisis Intervention Training	HB Section8.09

4. FINANCIAL HISTORY

	FY 2014 Actual	FY 2015 Actual	FY 2016 Actual	FY 2017 Current Yr.
Appropriation (All Funds)	0	0	0	0
Less Reverted (All Funds)	0	0	0	0
Less Restricted (All Funds)	0	0	0	0
Budget Authority (All Funds)	0	0	0	0
Actual Expenditures (All Funds)	0	0	0	0
Unexpended (All Funds)	0	0	0	0
Unexpended, by Fund:				
General Revenue	0	0	0	0
Federal	0	0	0	0
Other	0	0	0	0



Reverted includes the statutory three-percent reserve amount (when applicable).

Restricted includes any Governor's Expenditure Restrictions which remained at the end of the fiscal year (when applicable).

NOTES:

This funding was transferred from the Department of Mental Health.

CORE RECONCILIATION DETAIL

STATE

CRISIS INTERVENTION TRAINING

5. CORE RECONCILIATION DETAIL

		Budget Class	FTE	GR	Federal	Other		Total	1
GOVERNO	R'S ADDITIONAL COR	E ADJUST	MENTS						
Transfer In	1881 3097	PD	0.00	225,000	0		0	225,000	
	NET GOVERNOR CH	ANGES	0.00	225,000	0		0	225,000	
GOVERNO	R'S RECOMMENDED	CORE							
		PD	0.00	225,000	0		0	225,000	_
		Total	0.00	225,000	0		0	225,000	_

MISSOURI	DEPARTMENT	OF PURLIC	SAFFTY
	DEFENDING	OI FUDLIC	JAILII

DECISION ITEM SUMMARY

Budget Unit								
Decision Item	FY 2016	FY 2016	FY 2017	FY 2017	FY 2018	FY 2018	FY 2018	FY 2018
Budget Object Summary	ACTUAL	ACTUAL	BUDGET	BUDGET	DEPT REQ	DEPT REQ	GOV REC	GOV REC
Fund	DOLLAR	FTE	DOLLAR	FTE	DOLLAR	FTE	DOLLAR	FTE
CRISIS INTERVENTION TRAINING							···	···· <u>·</u>
CORE								
PROGRAM-SPECIFIC								
GENERAL REVENUE		0.00		0.00	0	0.00	225,000	0.00
TOTAL - PD	·	0.00		0.00	0	0.00	225,000	0.00
TOTAL		0.00		0.00	0	0.00	225,000	0.00
GRAND TOTAL		\$0 0.00	\$	0.00	\$0	0.00	\$225,000	0.00

MISSOURI DEPARTMENT OF PUB	LIC SAFET	Y					DECISION ITI	EM DETAIL
Budget Unit	FY 2016	FY 2016	FY 2017	FY 2017	FY 2018	FY 2018	FY 2018	FY 2018
Decision Item	ACTUAL	ACTUAL	BUDGET	BUDGET	DEPT REQ	DEPT REQ	GOV REC	GOV REC
Budget Object Class	DOLLAR	FTE	DOLLAR	FTE	DOLLAR	FTE	DOLLAR	FTE
CRISIS INTERVENTION TRAINING								
CORE								
PROGRAM DISTRIBUTIONS	0	0.00	0	0.00	0	0.00	225,000	0.00
TOTAL - PD	0	0.00	0	0.00	0	0.00	225,000	0.00
GRAND TOTAL	\$0	0.00	\$0	0.00	\$0	0.00	\$225,000	0.00
GENERAL REVENUE	\$0	0.00	\$0	0.00	\$0	0.00	\$225,000	0.00
FEDERAL FUNDS	\$0	0.00	\$0	0.00	\$0	0.00	\$0	0.00
OTHER FUNDS	\$0	0.00	\$0	0.00	\$0	0.00	\$0	0.00

Department	Public Safety				Budget Unit 8	1405C			
Division	Capitol Police								
Core -	Capitol Police				HB Section _	8.075			
1. CORE FINA	NCIAL SUMMARY								
	FY	['] 2018 Budge	t Request			FY 2018	Governor's R	ecommenda	ition
	GR	Federal	Other	Tota!		GR	Federal	Other	Total
PS	1,344,398	0	0	1,344,398	PS	1,306,206	0	0	0
EE	87,566	0	0	87,566	EE	84,796	0	0	0
PSD	0	0	0	0	PSD	0	0	0	0
TRF	0	0	0	0	TRF	0	0	0	0
Total	1,431,964	0	0	1,431,964	Total	1,391,002	0	0	0
FTE	32.00	0.00	0.00	32.00	FTE	32.00	0.00	0.00	32.00
Est. Fringe	689,965	0	0	689,965	Est. Fringe	679,538	0	0	679,538
Note: Fringes b	oudgeted in House E	ill 5 except fo	r certain fring	ges	Note: Fringes to	budgeted in Ho	use Bill 5 exce	pt for certain	fringes
budgeted direct	ly to MoDOT, Highw	ay Patrol, and	l Conservation	on.	budgeted direct	tly to MoDOT, I	Highway Patro	l, and Conser	vation.
Other Funds:					Other Funds:				

2. CORE DESCRIPTION

Missouri Revised Statute 8.177 authorizes and mandates the Missouri Capitol Police.

The Missouri Capitol Police Department is responsible for the protection of the Missouri State Capitol, and other state buildings, at all times. The Director of the Department of Public Safety shall appoint a sufficient number of Missouri Capitol Police Officers, so that the Capitol grounds may be patrolled at all times, and that traffic and parking upon the Capitol grounds, and the grounds of other state buildings owned or leased within the capitol city and the county which contains the seat of government, may be controlled. The Capitol Police utilize foot, bicycle, and vehicle patrols, along with an array of technology, to carry out our mission. Capitol Police is a full-service law enforcement agency that provides law enforcement and protective services, including criminal investigations, arrests, an explosives detection K-9 team, an executive protection detail at the Governor's Mansion, and the responsibility for systematically screening visitors entering the capitol. All officers are commissioned and licensed under the Missouri Police Officers Standards and Training program.

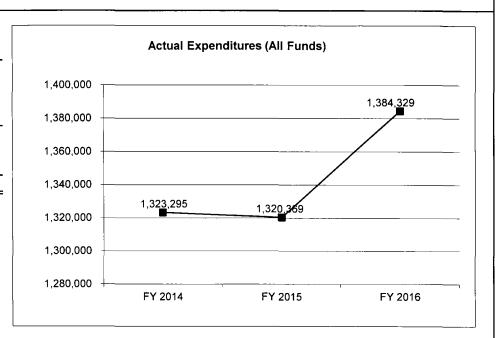
3. PROGRAM LISTING (list programs included in this core funding)

MISSOURI CAPITOL POLICE

Department	Public Safety	Budget Unit 81405C
Division	Capitol Police	
Core -	Capitol Police	HB Section 8.075

4. FINANCIAL HISTORY

	FY 2014	FY 2015	FY 2016	FY 2017
	Actual	Actual	Actual	Current Yr.
Appropriation (All Funds) Less Reverted (All Funds) Less Restricted (All Funds) Budget Authority (All Funds)	1,374,609	1,358,523	1,390,865	1,456,895
	(31,325)	0	(3,676)	(41,730)
	0	0	0	(65,893)
	1,343,284	1,358,523	1,387,189	1,349,272
Actual Expenditures (All Funds) Unexpended (All Funds)	1,323,295	1,320,369 38,154	1,384,329 2,860	0 1,349,272
Unexpended, by Fund: General Revenue Federal Other	19,989 0 0	38,154 0 0	2,860 0 0	0 0 0



Reverted includes the statutory three-percent reserve amount (when applicable).

Restricted includes any Governor's Expenditure Restrictions which remained at the end of the fiscal year (when applicable).

NOTES:

FY2014, MCP received \$29,674 supplemental funds in E&E due to the loss of flex from PS to E&E

FY2015 \$29,778 was reallocated from PS to E&E

FY2016 budget includes \$25,475 one-time cost for a vehicle.

FY2017 budget includes \$28,192 Personal Services, for Officer Salary increases and \$27,701, for New Police Uniforms (both amounts were placed in restricted funds)

CORE RECONCILIATION DETAIL

STATE

CAPITOL POLICE

5. CORE RECONCILIATION DETAIL

		Budget Class	FTE	GR	Federal	Other	Total	Explanation
TAFP AFTER VETOR	≣S							
		PS	32.00	1,344,398	0	0	1,344,398	
		EE	0.00	112,497	0	0	112,497	_
		Total	32.00	1,456,895	0	0	1,456,895	
DEPARTMENT COR	E ADJUSTME							-
Reduce One Time	19 3301	EE	0.00	(24,931)	0	0	(24,931)	One Time E&E for Uniforms
NET DE	PARTMENT (CHANGES	0.00	(24,931)	0	0	(24,931)	
DEPARTMENT COR	E REQUEST							
		PS	32.00	1,344,398	0	0	1,344,398	
		EE	0.00	87,566	0	0	87,566	 -
		Total	32.00	1,431,964	0	0	1,431,964	-
GOVERNOR'S ADD	TIONAL COR	E ADJUST	MENTS					
Reduce One Time	1473 3301	EE	0.00	(2,770)	0	0	(2,770)	
Core Reduction	1895 3300	PS	0.00	(38,192)	0	0	(38,192)	
NET GO	VERNOR CH	ANGES	0.00	(40,962)	0	0	(40,962)	1
GOVERNOR'S REC	OMMENDED	COPE		, , ,			, , ,	
GOVERNOR 3 REC		PS	32.00	1,306,206	0	0	1,306,206	
		EE	0.00	84,796	0	0	84,796	
		Total	32.00	1,391,002	0	0	1,391,002	

MISSOURI	DEPARTMENT	OF PURLIC	SAFETY
	DEFENDING	OI FUDLIO	JAILII

DECISION ITEM SUMMARY

Budget Unit Decision Item Budget Object Summary Fund	FY 2016 ACTUAL DOLLAR	FY 2016 ACTUAL FTE	FY 2017 BUDGET DOLLAR	FY 2017 BUDGET FTE	FY 2018 DEPT REQ DOLLAR	FY 2018 DEPT REQ FTE	FY 2018 GOV REC DOLLAR	FY 2018 GOV REC FTE
CAPITOL POLICE							.	
CORE								
PERSONAL SERVICES GENERAL REVENUE	1,277,366	33.25	1,344,398	32.00	1,344,398	32.00	1,306,206	32.00
TOTAL - PS	1,277,366	33.25	1,344,398	32.00	1,344,398	32.00	1,306,206	32.00
EXPENSE & EQUIPMENT GENERAL REVENUE TOTAL - EE	106,961 106,961	0.00	112,497 112,497	0.00	87,566 87,566	0.00	84,796 84,796	0.00
TOTAL	1,384,327	33.25	1,456,895	32.00	1,431,964	32.00	1,391,002	32.00
GRAND TOTAL	\$1,384,327	33.25	\$1,456,895	32.00	\$1,431,964	32.00	\$1,391,002	32.00

FLEXIBILITY REQUEST FORM

<u> </u>				
BUDGET UNIT NUMBER: 81405C		DEPARTMENT:	Public Safety	
BUDGET UNIT NAME: CAPITOL POLICE	E			
HOUSE BILL SECTION: 8.095		DIVISION:	Capitol Police	
1. Provide the amount by fund of personal	service flexibility and the a	mount by fund of	expense and equipment flexibility you are	
			lexibility is being requested among divisions,	
, , ,		-	rms and explain why the flexibility is needed.	
· · · · · · · · · · · · · · · · · · ·	<u> </u>			
DEPARTMENT REQUES	ST		GOVERNOR'S RECOMMENDATION	
Demand Service CD EV (\$67,320)		Provided that not m	ore than 25% flexibility is allowed between personal service	
Personal Service GR 5% (\$67,220) Expense & Equipment GR 5% (\$4,378)			pment, and not more than 25% flexibility is allowed between	
Expense & Equipment GR 576 (\$4,576)			department, and not more than 10% flexibility is allowed to	
			onal service and expense & equipment between executive	
		•	s provided that the total fte for the state does not increase.	
		brancii department	s provided that the total fle for the state does not increase.	
2. Estimate how much flexibility will be use	ed for the budget year. Ho	w much flexibility	was used in the Prior Year Budget and the Current	
Year Budget? Please specify the amount.	0 .	•	•	
	*			
	CURRENTY		BUDGET REQUEST	
PRIOR YEAR	ESTIMATED AMO		ESTIMATED AMOUNT OF	
ACTUAL AMOUNT OF FLEXIBILITY USED	FLEXIBILITY THAT W	ILL BE 02ED	FLEXIBILITY THAT WILL BE USED	
	{			
None	None		None	
110110	1		, well-	
3. Please explain how flexibility was used in the	prior and/or current years.			
PRIOR YEAR			CURRENT YEAR	
EXPLAIN ACTUAL US	SE		EXPLAIN PLANNED USE	
None		}		
Notice			None	

Budget Unit	FY 2016	FY 2016	FY 2017	FY 2017	FY 2018	FY 2018	FY 2018	FY 2018
Decision Item	ACTUAL	ACTUAL	BUDGET	BUDGET	DEPT REQ	DEPT REQ	GOV REC	GOV REC
Budget Object Class	DOLLAR	FTE	DOLLAR	FTE	DOLLAR	FTE	DOLLAR	FTE
CAPITOL POLICE								
CORE								
OFFICE SUPPORT ASST (CLERICAL)	22,536	1.00	27,979	1.00	27,979	1.00	27,979	1.00
EXECUTIVE I	36,888	1.00	38,733	1.00	38,733	1.00	38,733	1.00
CAPITOL POLICE OFFICER	520,605	15.39	581,005	15.00	581,005	15.00	562,341	15.00
CAPITOL POLICE SERGEANT	216,129	5.13	226,433	5.00	226,433	5.00	218,226	5.00
CAPITOL POLICE LIEUTENANT	92,088	2.00	108,332	2.00	108,332	2.00	105,242	2.00
CAPITOL POLICE CORPORAL	191,532	5.13	206,522	5.00	206,522	5.00	199,440	5.00
CAPITOL POLICE COMMUNS OPER	33,728	1.08	31,613	1.00	31,613	1.00	30,464	1.00
LAW ENFORCEMENT MGR B1	54,468	1.00	57,182	1.00	57,182	1.00	57,182	1.00
STATE DEPARTMENT DIRECTOR	38,048	0.31	0	0.00	0	0.00	0	0.00
DESIGNATED PRINCIPAL ASST DEPT	64,042	1.01	66,599	1.00	66,599	1.00	66,599	1.00
MISCELLANEOUS TECHNICAL	7,302	0.20	0	0.00	0	0.00	0	0.00
TOTAL - PS	1,277,366	33.25	1,344,398	32.00	1,344,398	32.00	1,306,206	32.00
TRAVEL, IN-STATE	1,716	0.00	548	0.00	548	0.00	548	0.00
FUEL & UTILITIES	0	0.00	50	0.00	50	0.00	50	0.00
SUPPLIES	43,680	0.00	95,338	0.00	70,407	0.00	67.637	0.00
PROFESSIONAL DEVELOPMENT	8,711	0.00	218	0.00	218	0.00	218	0.00
COMMUNICATION SERV & SUPP	6,816	0.00	937	0.00	937	0.00	937	0.00
PROFESSIONAL SERVICES	5,150	0.00	10,857	0.00	10,857	0.00	10,857	0.00
HOUSEKEEPING & JANITORIAL SERV	52	0.00	0	0.00	0	0.00	0	0.00
M&R SERVICES	13,476	0.00	3,266	0.00	3,266	0.00	3,266	0.00
MOTORIZED EQUIPMENT	26,271	0.00	100	0.00	100	0.00	100	0.00
OFFICE EQUIPMENT	0	0.00	100	0.00	100	0.00	100	0.00
OTHER EQUIPMENT	596	0.00	632	0.00	632	0.00	632	0.00
EQUIPMENT RENTALS & LEASES	0	0.00	401	0.00	401	0.00	401	0.00
MISCELLANEOUS EXPENSES	493	0.00	50	0.00	50	0.00	50	0.00
TOTAL - EE	106,961	0.00	112,497	0.00	87,566	0.00	84,796	0.00
GRAND TOTAL	\$1,384,327	33.25	\$1,456,895	32.00	\$1,431,964	32.00	\$1,391,002	32.00
GENERAL REVENUE	\$1,384,327	33.25	\$1,456,895	32.00	\$1,431,964	32.00	\$1,391,002	32.00
FEDERAL FUNDS	\$0	0.00	\$0	0.00	\$0	0.00	\$0	0.00
OTHER FUNDS	\$0	0.00	\$0	0.00	\$0	0.00	\$0	0.00

1/27/17 17:23 im_didetail

Page 24 of 130

Department: Public Safety	HB Section(s): 8.075
Program Name: Capitol Police	
Program is found in the following core budget(s): 8.177RSMO	

1. What does this program do?

The Missouri Capitol Police Department is responsible for the protection of the Missouri State Capitol, and other state buildings, at all times. The Director of the Department of Public Safety shall appoint a sufficient number of Missouri Capitol Police Officers, so that the Capitol grounds may be patrolled at all times, and that traffic and parking upon the Capitol grounds, and the grounds of other state buildings owned or leased within the capitol city and the county which contains the seat of government, may be controlled. The Capitol Police utilize foot, bicycle, and vehicle patrols, along with an array of technology, to carry out our mission. Capitol Police is a full-service law enforcement agency that provides law enforcement and protective services, including criminal investigations, arrests, an explosives detection K-9 team, an executive protection detail at the Governor's Mansion and the responsibility for systematically screening visitors entering the capitol. All officers are commissioned and licensed under the Missouri Police Officers Standards and Training program.

2. What is the authorization for this program, i.e., federal or state statute, etc.? (Include the federal program number, if applicable.)

8.177 RSMO

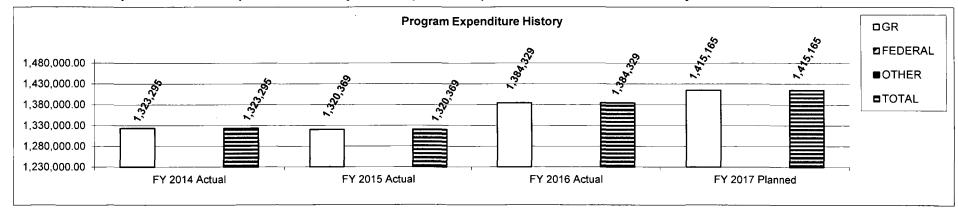
3. Are there federal matching requirements? If yes, please explain.

NO

4. Is this a federally mandated program? If yes, please explain.

NO

5. Provide actual expenditures for the prior three fiscal years and planned expenditures for the current fiscal year.



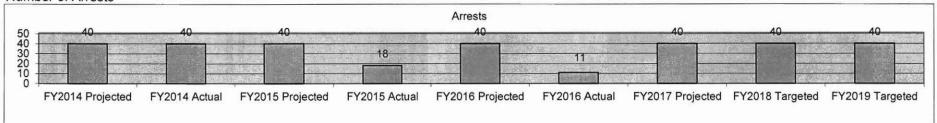
6. What are the sources of the "Other" funds?

NONE

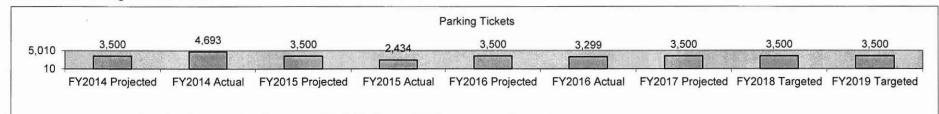
Department: Public Safety
Program Name: Capitol Police
Program is found in the following core budget(s): 8.177RSMO

7a. Provide an effectiveness measure.


Number of Arrests



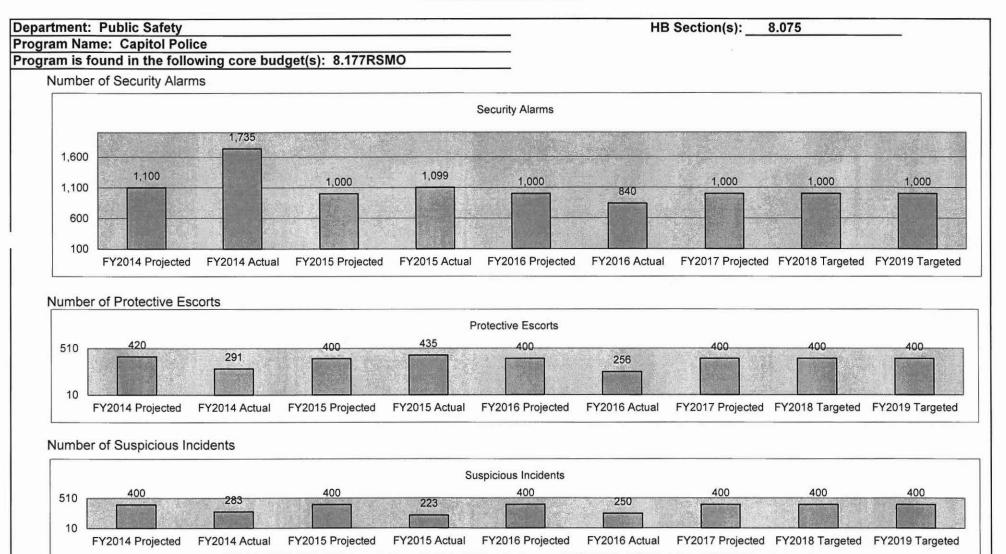
Number Of Parking Tickets Issued



Number of Investigative Reports



PROGRAM DESCRIPTION



PROGRAM DESCRIPTION

	oartment: Public Safety ogram Name: Capitol Police	HB Section(s): 8.075
	ogram is found in the following core budget(s): 8.177RSMO	
7b.	Provide an efficiency measure.	
	Capitol Police has acquired some law enforcement supplies and equipment by u Law Enforcement Support Office (LESO) through the DPS Directors Office. Continue to purchase our gasoline in bulk to save cost. Continue the use of the soft uniform that can be washed instead of dry cleaned. Continue the purchase of used Mo State Highway Patrol vehilces and utilizing Modern Continue the purchase of used Mo State Highway Patrol vehilces and utilizing Modern Continue the purchase of used Mo State Highway Patrol vehilces and utilizing Modern Continue the purchase of used Mo State Highway Patrol vehilces and utilizing Modern Continue the purchase of used Mo State Highway Patrol vehilces and utilizing Modern Continue the purchase of used Mo State Highway Patrol vehilces and utilizing Modern Continue the purchase of used Mo State Highway Patrol vehilces and utilizing Modern Continue the purchase of used Mo State Highway Patrol vehilces and utilizing Modern Continue the purchase of used Mo State Highway Patrol vehilces and utilizing Modern Continue the purchase of used Mo State Highway Patrol vehilces and utilizing Modern Continue the purchase of used Mo State Highway Patrol vehilces and utilizing Modern Continue the purchase of used Mo State Highway Patrol vehilces and utilizing Modern Continue the purchase of used Modern Continue the Used Modern Continue the purchase of used Modern Continue the Used	
7c.	Provide the number of clients/individuals served, if applicable.	
:	220,000 annual visitors to the Capitol Complex - Approximately 18,000 state em	ployees in Cole County
7d.	Provide a customer satisfaction measure, if available.	
	FY2011 Survey Results- 98% Excellent or Good FY2012 Survey Results- 97% Positive Response FY2013 Survey Results- 98% Positive Response FY2014 Survey Results- 94% Positive Response FY2015 Survey Results- 97% Positive Response FY2016 Survey Results-In Progress	

Department	Public Safety					Budget Unit 81	510C			
Division	Missouri State H	ighway Patro	l			_				
Core	Administration	· ·				HB Section 08	3.080			
1. CORE FINAN	CIAL SUMMARY									
	F	Y 2018 Budg	et Request				FY 2018	Governor's	Recommend	ation
	GR	Federal	Other	Total	E		GR	Federal	Other	Total
PS	255,915	0	6,321,725	6,577,640		PS	255,915	0	6,321,725	6,577,640
EE	3,361	11,572	427,391	442,324		EE	3,361	11,572	427,391	442,324
PSD	0	2,586,428	0	2,586,428		PSD	0	2,586,428	0	2,586,428
TRF	0	0	0	0		TRF	0	0	0	0
Total	259,276	2,598,000	6,749,116	9,606,392	- -	Total	259,276	2,598,000	6,749,116	9,606,392
FTE	6.00	0.00	115.00	121.00)	FTE	6.00	0.00	115.00	121.00
Est. Fringe	224,207	0	5,538,463	5,762,670	7	Est. Fringe	224,207	0	5,538,463	5,762,670
	alough a discussion of	Rill 5 avcant f	or certain fring	ges	1	Note: Fringes b	udgeted in Ho	use Bill 5 exc	ept for certair	n fringes

2. CORE DESCRIPTION

This core request is for funding to provide administrative support for the Patrol to perform its mission. The functions that comprise this support include Administrative Staff, Budget and Procurement, Human Resources, Motor Equipment, Professional Standards, Public Information, Research and Development, and Career Recruitment.

3. PROGRAM LISTING (list programs included in this core funding)

The Administration program consists of the following divisions:

Administrative Staff, Budget and Procurement, Human Resources,

Fleet & Facilities, Professional Standards,

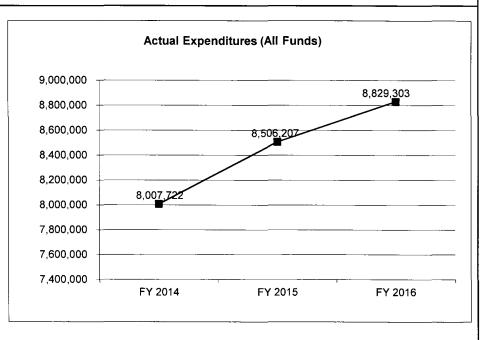
Public Information, Research and Development, and

Career Recruitment.

Department	Public Safety	Budget Unit 81510C	
Division	Missouri State Highway Patrol		
Core	Administration	HB Section <u>08.080</u>	

4. FINANCIAL HISTORY

	FY 2014 Actual	FY 2015 Actual	FY 2016 Actual	FY 2017 Current Yr.
Appropriation (All Funds)	8,991,666	9,248,571	9,285,474	9,567,792
Less Reverted (All Funds)	(189,181)	(193,973)	(194,950)	N/A
Less Restricted (All Funds)	o´	O O	O O	0
Budget Authority (All Funds)	8,802,485	9,054,598	9,090,524	N/A
Actual Expenditures (All Funds)	8,007,722	8,506,207	8,829,303	N/A
Unexpended (All Funds)	794,763	548,391	261,221	N/A
Unexpended, by Fund:				
General Revenue	52,353	4,213	4,067	N/A
Federal	661,516	452,806	195,841	N/A
Other	80,894	91,372	61,313	N/A



Reverted includes the statutory three-percent reserve amount (when applicable).

Restricted includes any Governor's Expenditure Restrictions which remained at the end of the fiscal year (when applicable).

NOTES:

CORE RECONCILIATION DETAIL

STATE	
SHP ADMINISTRATION	

5. CORE RECONCILIATION DETAIL

			Budget Class	FTE	GR	Federal	Other	Total	Explanation
TAFP AFTER VETOR	-s								
.,,			PS	120.00	255,915	48,146	6,234,979	6,539,040	1
			EE	0.00	3,361	11,572	427,391	442,324	
			PD	0.00	0	2,586,428	0	2,586,428	
			Total	120.00	259,276	2,646,146	6,662,370	9,567,792	
DEPARTMENT COR	E ADJ	USTME	NTS						
Core Reallocation	431	8402	PS	(1.00)	0	(48,146)	0	(48,146)	Reallocate FTE to Technical Service
Core Reallocation	500	1130	PS	1.00	0	0	53,081	53,081	Reallocate FTE from Enf (0644)
Core Reallocation	505	1130	PS	1.00	0	0	33,665	33,665	Reallocate FTE from Tch Srv (0644)
NET DE	PARTI	MENT C	CHANGES	1.00	0	(48,146)	86,746	38,600	
DEPARTMENT COR	E REQ	UEST							
			PS	121.00	255,915	0	6,321,725	6,577,640)
			EE	0.00	3,361	11,572	427,391	442,324	
			PD	0.00	0	2,586,428	0	2,586,428	3
			Total	121.00	259,276	2,598,000	6,749,116	9,606,392) =
GOVERNOR'S REC	ОММЕ	NDED (CORE						
			PS	121.00	255,915	0	6,321,725	6,577,640)
			EE	0.00	3,361	11,572	427,391	442,324	ļ
			PD	0.00	0	2,586,428	0	2,586,428	3
			Total	121.00	259,276	2,598,000	6,749,116	9,606,392	<u>!</u>

MISSOLIRI	DEPARTMENT	OF PURLIC	SAFFTY
MIGGOURI	DEFAULUENT	OF FUDLIC	JALLI

DECISION ITEM SUMMARY

Budget Unit								
Decision Item	FY 2016	FY 2016	FY 2017	FY 2017	FY 2018	FY 2018	FY 2018	FY 2018
Budget Object Summary	ACTUAL	ACTUAL	BUDGET	BUDGET	DEPT REQ	DEPT REQ	GOV REC	GOV REC
Fund	DOLLAR	FTE	DOLLAR	FTE	DOLLAR	FTE	DOLLAR	FTE
SHP ADMINISTRATION	···	<u>-</u>			,		· · · · · · · · · · · · · · · · · · ·	
CORE								
PERSONAL SERVICES								
GENERAL REVENUE	240,119	5.00	255,915	6.00	255,915	6.00	255,915	6.00
DEPT PUBLIC SAFETY	24,299	0.84	48,146	1.00	0	0.00	0	0.00
GAMING COMMISSION FUND	32,925	0.96	34,879	1.00	34,879	1.00	34,879	1.00
MISSOURI STATE WATER PATROL	75,588	1.00	98,694	1.00	98,694	1.00	98,694	1.00
STATE HWYS AND TRANS DEPT	5,604,696	114.81	6,058,742	110.00	6,145,488	112.00	6,145,488	112.00
CRIMINAL RECORD SYSTEM	38,928	1.00	42,664	1.00	42,664	1.00	42,664	1.00
TOTAL - PS	6,016,555	123.61	6,539,040	120.00	6,577,640	121.00	6,577,640	121.00
EXPENSE & EQUIPMENT								
GENERAL REVENUE	2,546	0.00	3,361	0.00	3,361	0.00	3,361	0.00
DEPT PUBLIC SAFETY	0	0.00	11,572	0.00	11,572	0.00	11,572	0.00
GAMING COMMISSION FUND	4,643	0.00	4,802	0.00	4,802	0.00	4,802	0.00
STATE HWYS AND TRANS DEPT	380,497	0.00	422,589	0.00	422,589	0.00	422,589	0.00
TOTAL - EE	387,686	0.00	442,324	0.00	442,324	0.00	442,324	0.00
PROGRAM-SPECIFIC								
DEPT PUBLIC SAFETY	2,425,062	0.00	2,586,428	0.00	2,586,428	0.00	2,586,428	0.00
TOTAL - PD	2,425,062	0.00	2,586,428	0.00	2,586,428	0.00	2,586,428	0.00
TOTAL	8,829,303	123.61	9,567,792	120.00	9,606,392	121.00	9,606,392	121.00
GRAND TOTAL	\$8,829,303	123.61	\$9,567,792	120.00	\$9,606,392	121.00	\$9,606,392	121.00

im_disummary

FLEXIBILITY REQUEST FORM

BUDGET UNIT NUMBER:	81510C		DEPARTMENT:	Public Safety			
BUDGET UNIT NAME: HOUSE BILL SECTION:	SHP ADMIN 8.100		DIVISION:	Highway Patrol			
requesting in dollar and per	centage terms and	d explain why the flexibi	lity is needed. If f	expense and equipment flexibility you are lexibility is being requested among divisions, rms and explain why the flexibility is needed.			
DEPA	RTMENT REQUEST			GOVERNOR'S RECOMMENDATION			
	None		and expense & equi divisions within the reallocation of perso	provided that the total fte for the state does not increase.			
2. Estimate how much flexi Year Budget? Please speci	■	for the budget year. Ho	w much flexibility	was used in the Prior Year Budget and the Current			
PRIOR YEAR ACTUAL AMOUNT OF FLEX	KIBILITY USED	CURRENT Y ESTIMATED AMO FLEXIBILITY THAT W	OUNT OF	BUDGET REQUEST ESTIMATED AMOUNT OF FLEXIBILITY THAT WILL BE USED			
None		None		None			
3. Please explain how flexibilit	y was used in the p	rior and/or current years.					
EXF	PRIOR YEAR		CURRENT YEAR EXPLAIN PLANNED USE				
				None			

Budget Unit	FY 2016	FY 2016	FY 2017	FY 2017	FY 2018	FY 2018	FY 2018	FY 2018
Decision Item	ACTUAL	ACTUAL	BUDGET	BUDGET	DEPT REQ	DEPT REQ	GOV REC	GOV REC
Budget Object Class	DOLLAR	FTE	DOLLAR	FTE	DOLLAR	FTE	DOLLAR	FTE
SHP ADMINISTRATION		- 						
CORE								
LEGAL COUNSEL	73,107	0.75	0	0.00	0	0.00	0	0.00
CLERK III	82,128	3.00	84,772	3.00	84,772	3.00	84,772	3.00
CLERK IV	65,607	1.99	66,764	2.00	66,764	2.00	66,764	2.00
CLERK TYPIST I	5,699	0.24	0	0.00	0	0.00	0	0.00
CLERK-TYPIST II	7,870	0.31	0	0.00	0	0.00	0	0.00
CLERK-TYPIST III	76,433	2.74	203,737	6.00	124,473	4.00	124,473	4.00
STAFF ARTIST II	33,744	1.00	34,231	1.00	34,231	1.00	34,231	1.00
STAFF ARTIST III	38,928	1.00	43,595	1.00	43,595	1.00	43,595	1.00
PHOTOGRAPHER	29,004	1.00	33,133	1.00	33,133	1.00	33,133	1.00
PUBLIC INFORMATION SPEC I	15,727	0.51	73,370	1.00	73,370	1.00	73,370	1.00
PUBLIC INFORMATION SPE III	36,888	1.00	43,594	1.00	43,594	1.00	43,594	1.00
DUPLICATING EQUIPMENT OPER III	33,180	1.00	35,580	1.00	35,580	1.00	35,580	1.00
SUPPLY MANAGER II	34,944	1.00	43,925	1.00	43,925	1.00	43,925	1.00
FISCAL & BUDGET ANALYST I	23,071	0.80	0	0.00	0	0.00	0	0.00
FISCAL & BUDGET ANALYST II	62,336	2.08	0	0.00	0	0.00	0	0.00
FISCAL&BUDGETARY ANALYST III	107,519	3.13	229,526	6.00	229,526	6.00	229,526	6.00
PROPERTY INVENTORY CONTROLLER	37,548	1.00	38,780	1.00	38,780	1.00	38,780	1.00
LEASING/CONTRACTS COORDINATOR	0	0.00	35,088	1.00	35,088	1.00	35,088	1.00
BUYER 1	27,076	0.68	0	0.00	0	0.00	0	0.00
BUYER II	54,210	1.32	124,157	3.00	157,822	4.00	157,822	4.00
ACCOUNTANT II	153,334	4.01	186,180	4.00	186,180	4.00	186,180	4.00
ACCOUNTANT III	46,932	1.00	0	0.00	0	0.00	0	0.00
CHIEF ACCOUNTANT	61,240	1.00	53,376	1.00	53,376	1.00	53,376	1.00
PERSONNEL REC CLERK I	10,255	0.34	0	0.00	0	0.00	0	0.00
PERSONNEL REC CLERK II	32,294	1.00	0	0.00	0	0.00	0	0.00
PERSONNEL RECORDS CLERK III	89,840	2.63	137,755	4.00	137,755	4.00	137,755	4.00
PERSONNEL ANALYST I	3,450	0.11	0	0.00	0	0.00	0	0.00
PERSONNEL ANALYST II	109,172	2.89	143,407	3.00	143,407	3.00	143,407	3.00
INSURANCE CLERK	65,256	2.00	69,042	2.00	69,042	2.00	69,042	2.00
BUILDING & GROUNDS MAINT I	23,160	1.00	0	0.00	0	0.00	0	0.00
BUILDING & GROUNDS MAINT II	125,484	5.00	151,849	6.00	151,849	6.00	151,849	6.00
BUILDING & GROUNDS MAINT SUPV	59.808	2.00	59,905	2.00	59,905	2.00	59,905	2.00

1/27/17 17:23 im_didetail

Page 25 of 130

Budget Unit	FY 2016	FY 2016	FY 2017	FY 2017	FY 2018	FY 2018	FY 2018	FY 2018
Decision Item	ACTUAL	ACTUAL	BUDGET	BUDGET	DEPT REQ	DEPT REQ	GOV REC	GOV REC
Budget Object Class	DOLLAR	FTE	DOLLAR	FTE	DOLLAR	FTE	DOLLAR	FTE
SHP ADMINISTRATION					·			
CORE								
RESEARCH ANAL I	35,323	0.90	0	0.00	31,118	1.00	31,118	1.00
RESEARCH ANAL II	52,049	1.10	0	0.00	54,918	1.00	54,918	1.00
ASSISTANT DIRECTOR OF MED	0	0.00	90,661	2.00	90,661	2.00	90,661	2.00
DIRECTOR, MOTOR EQUIPMENT	0	0.00	64,648	1.00	64,648	1.00	64,648	1.00
GARAGE SUPERINTENDENT	45,156	1.00	46,804	1.00	46,804	1.00	46,804	1.00
ASST GARAGE SUPERINTENDENT	80,100	2.00	77,448	2.00	77,448	2.00	77,448	2.00
AUTOMOTIVE TECH SUPERVISOR	75,828	2.00	80,286	2.00	80,286	2.00	80,286	2.00
AUTOMOTIVE TECHNICIAN II	41,726	1.26	143,881	4.00	171,376	5.00	171,376	5.00
AUTOMOTIVE TECHNICIAN III	312,722	8.58	187,408	5.00	187,408	5.00	187,408	5.00
MARINE MECHANIC	75,095	2.00	68,282	2.00	68,282	2.00	68,282	2.00
AUTOMOTIVE SERVICE ASST. II	0	0.00	27,495	1.00	0	0.00	0	0.00
FLEET CONTROL COORDINATOR	37,548	1.00	38,780	1.00	38,780	1.00	38,780	1.00
COLONEL	4,950	0.04	105,226	1.00	105,226	1.00	105,226	1.00
LIEUTENANT COLONEL	4,546	0.04	102,654	1.00	102,654	1.00	102,654	1.00
MAJOR	26,250	0.25	499,833	5.00	499,833	5.00	499,833	5.00
CAPTAIN	120,280	1.29	977,410	10.00	1,075,491	11.00	1,075,491	11.00
LIEUTENANT	838,154	9.83	982,460	12.00	974,460	12.00	974,460	12.00
SERGEANT	1,595,675	21.19	510,413	7.00	493,413	7.00	493,413	7.00
CORPORAL	99,849	1.63	80,915	1.00	60,915	1.00	60,915	1.00
TROOPER 1ST CLASS	4,637	0.08	0	0.00	0	0.00	0	0.00
PROB COMMUNICATIONS OPERATOR	4,502	0.13	0	0.00	0	0.00	0	0.00
DIVISION DIRECTOR	84,874	1.00	0	0.00	0	0.00	0	0.00
DIVISION ASSISTANT DIRECTOR	183,333	3.00	63,082	1.00	63,082	1.00	63,082	1.00
COMPUTER INFO TECHNOLOGIST III	87,333	1.93	54,918	1.00	0	0.00	0	0.00
COMPUTER INFO TECH SPEC I	3,301	0.07	0	0.00	0	0.00	0	0.00
DESIGNATED PRINC ASSISTANT-DIV	99,552	2.00	104,263	2.00	104,263	2.00	104,263	2.00
CLERK	58,854	2.87	0	0.00	0	0.00	0	0.00
MISCELLANEOUS PROFESSIONAL	52,944	1.29	0	0.00	0	0.00	0	0.00
SPECIAL ASST-OFFICE & CLERICAL	314,277	7.00	340,407	7.00	340,407	7.00	340,407	7.00
BLDG/GNDS MAINT I TEMPORARY	52,453	2.60	0	0.00	0	0.00	0	0.00
TOTAL - PS	6,016,555	123.61	6,539,040	120.00	6,577,640	121.00	6,577,640	121.00
	40.55							_

1/27/17 17:23 im_didetail

TRAVEL, IN-STATE

Page 26 of 130

0.00

6,881

6,881

0.00

6,881

0.00

0.00

19,394

MISSOURI DEPARTMENT OF PUBLIC SAFETY

DECISION ITEM DETAIL

Budget Unit	FY 2016	FY 2016	FY 2017	FY 2017	FY 2018	FY 2018	FY 2018	FY 2018
Decision Item	ACTUAL	ACTUAL	BUDGET	BUDGET	DEPT REQ	DEPT REQ	GOV REC	GOV REC
Budget Object Class	DOLLAR	FTE	DOLLAR	FTE	DOLLAR	FTE	DOLLAR	FTE
SHP ADMINISTRATION	•						•	
CORE								
TRAVEL, OUT-OF-STATE	38,549	0.00	7,885	0.00	7,885	0.00	7,885	0.00
SUPPLIES	89,571	0.00	85,981	0.00	85,981	0.00	85,981	0.00
PROFESSIONAL DEVELOPMENT	68,870	0.00	64,863	0.00	64,863	0.00	64,863	0.00
COMMUNICATION SERV & SUPP	4,946	0.00	1,700	0.00	1,700	0.00	1,700	0.00
PROFESSIONAL SERVICES	85,050	0.00	136,491	0.00	136,491	0.00	136,491	0.00
HOUSEKEEPING & JANITORIAL SERV	0	0.00	100	0.00	100	0.00	100	0.00
M&R SERVICES	14,380	0.00	29,579	0.00	29,579	0.00	29,579	0.00
COMPUTER EQUIPMENT	781	0.00	12,637	0.00	12,637	0.00	12,637	0.00
MOTORIZED EQUIPMENT	0	0.00	12,000	0.00	12,000	0.00	12,000	0.00
OFFICE EQUIPMENT	7,061	0.00	15,770	0.00	15,770	0.00	15,770	0.00
OTHER EQUIPMENT	12,430	0.00	52,750	0.00	52,750	0.00	52,750	0.00
PROPERTY & IMPROVEMENTS	0	0.00	2,000	0.00	2,000	0.00	2,000	0.00
BUILDING LEASE PAYMENTS	2,883	0.00	8,000	0.00	8,000	0.00	8,000	0.00
EQUIPMENT RENTALS & LEASES	30,406	0.00	5,087	0.00	5,087	0.00	5,087	0.00
MISCELLANEOUS EXPENSES	13,365	0.00	500	0.00	500	0.00	500	0.00
REBILLABLE EXPENSES	0	0.00	100	0.00	100	0.00	100	0.00
TOTAL - EE	387,686	0.00	442,324	0.00	442,324	0.00	442,324	0.00
PROGRAM DISTRIBUTIONS	2,425,062	0.00	2,584,428	0.00	2,584,428	0.00	2,584,428	0.00
REFUNDS	0	0.00	2,000	0.00	2,000	0.00	2,000	0.00
TOTAL - PD	2,425,062	0.00	2,586,428	0.00	2,586,428	0.00	2,586,428	0.00
GRAND TOTAL	\$8,829,303	123.61	\$9,567,792	120.00	\$9,606,392	121.00	\$9,606,392	121.00
GENERAL REVENUE	\$242,665	5.00	\$259,276	6.00	\$259,276	6.00	\$259,276	6.00
FEDERAL FUNDS	\$2,449,361	0.84	\$2,646,146	1.00	\$2,598,000	0.00	\$2,598,000	0.00
OTHER FUNDS	\$6,137,277	117.77	\$6,662,370	113.00	\$6,749,116	115.00	\$6,749,116	115.00

PROGRAM DESCRIPTION

Department of Public Safety	
Program Name - Highway Patrol Administration	
Program is found in the following core budget(s):	

1. What does this program do?

Administration is made up of the following divisions and tasks:

- 1) Research and Development manages policy updates and revisions, accreditation processes, statewide property control systems, and internal inspection programs.
- 2) Human Resources oversees employment procedures by coordinating all civilian selection processes, all promotional processes, drug testing, respiratory protection, and exposure control plans.
- 3) Professional Standards conducts and reviews approximately 150 internal investigations and acts as a liaison between the department and the Attorney General's office in matters involving internal investigations.
- 4) Public Information and Education issues news releases and news alerts, develops public safety literature, and manages the Patrol's web site.
- 5) The Fleet and Facilities Division is responsible for procurement, assignment, maintenance, repair, and disposal of all 1,400+ Patrol vehicles and 128+ vessels in addition to building and grounds maintenance and housekeeping at the General Headquarter's Waggoner Building along with other facilities in the Jefferson City area.
- 6) The Budget and Procurement Division (BPD) maintains accounting records as required by policies and procedures of the Missouri Office of Administration, Division of Accounting. It maintains the inventory of non-expendable property and performs annual audits of troops and divisions to ensure accountability for property. BPD reviews all invoices and expense accounts that have been approved for payment. It prepares payroll (including overtime), processes payroll changes, and provides salary verifications. BPD formulates the annual budget from requests submitted by General Headquarters staff, troop commanders, and division directors. It also distributes supplies and equipment to components as approved.
- 7) The Career Recruitment Division oversees the uniform member selection process, all recruitment and EEO activities.

2. What is the authorization for this program, i.e., federal or state statute, etc.? (Include the federal program number, if applicable.)

The Activity Reporting System was established to capture demographic information from each vehicle stopped by a member of the Patrol. This data is collected in response to 590.650 RSMo., the Missouri Racial Profile law.

RSMo., Chapter 43 permits the Superintendent of the Missouri State Highway Patrol to employ members and other subordinates subject to available appropriations. Chapter 43, RSMo., requires the Missouri State Highway Patrol (MSHP) to provide law enforcement to the citizens of Missouri including, but not limited to, enforcement of traffic laws, enforcement of commercial motor vehicle laws, performing criminal investigations and providing general assistance to the citizens of Missouri. These tasks and the many other services provided by the Patrol would be impossible without a dependable fleet of vehicles. Chapter 43 also provides a mechanism for sale of retired MSHP vehicles, primarily to other governmental entities.

3. Are there federal matching requirements? If yes, please explain.

No

4. Is this a federally mandated program? If yes, please explain.

No

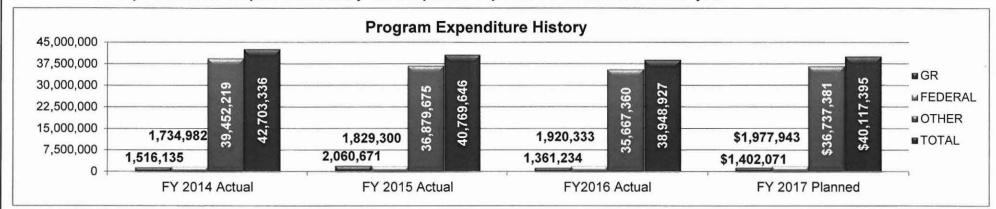
PROGRAM DESCRIPTION

Department of Public Safety

Program Name - Highway Patrol Administration

Program is found in the following core budget(s):

5. Provide actual expenditures for the prior three fiscal years and planned expenditures for the current fiscal year.

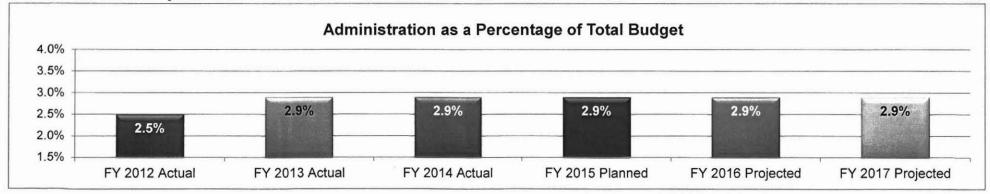


6. What are the sources of the "Other" funds?

Highway (0644), Gaming (0286), Water Patrol (0400), Vehicle/Aircraft Revolving (0695), Criminal Records System (0671), HP Inspection (0297), HP Expense Fund (0793), Federal Drug Forfeiture (0194), and OASDHI (0702)

7a. Provide an effectiveness measure. N/A

7b. Provide an efficiency measure.



- Provide the number of clients/individuals served, if applicable.
 N/A
- 7d. Provide a customer satisfaction measure, if available.

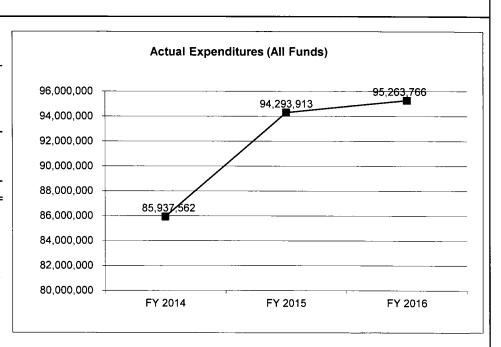
Note: Fringe Note	Dudast Unit 91515C
Total Summary Summar	Budget Unit 81515C
Total E FY 2018 Budget Request Total E FY 2018 Governor's Recommendation GR Federal Other Total E FY 2018 Governor's Recommendation GR Federal Other Total E FY 2018 Governor's Recommendation GR Federal Other Total E FY 2018 Governor's Recommendation GR Federal Other Total FY 2018 GOVERNOR'S Total Federal Other Total FY 2018 GOVERNOR'S Total Total FY 2018 GOVERNOR'S Total Total FY 2018 GOVERNOR'S Total Total Total FY 2018 GOVERNOR'S Total	HR Section 08 085
PS	TIB Section
PS	
PS	Request FY 2018 Governor's Recommendation
EE 1,005,889 158,657 7,216,358 8,380,904 E EE 1,005,889 158,657 7,216,358 8,380,907 PSD 0<	Other Total E GR Federal Other Total E
PSD	4,621,418 101,044,666 E PS 12,597,394 3,825,854 84,621,418 101,044,666 E
TRF	7,216,358 8,380,904 E EE 1,005,889 158,657 7,216,358 8,380,904 E
Total 13,603,283 3,984,511 91,837,776 109,425,570 E Total 13,603,283 3,984,511 91,837,776 109,425,570 FTE 0.00	0 0 PSD 0 0 0
FTE 0.00 0.00 0.00 0.00 FTE 0.00 0	0 0 TRF 0 0 0
Est. Fringe 0 0 0 0 0 0 Note: Fringes budgeted in House Bill 5 except for certain fringes budgeted directly to MoDOT, Highway Patrol, and Conservation. Other Funds: Hwy644, CRS671, Trf758, Gam286, DNA772, HPA674, VRF695,WP400,HPl297 An E is requested on entire PS and EE	1,837,776 109,425,570 E Total 13,603,283 3,984,511 91,837,776 109,425,570 E
Note: Fringes budgeted in House Bill 5 except for certain fringes budgeted directly to MoDOT, Highway Patrol, and Conservation. Other Funds: Hwy644, CRS671, Trf758, Gam286, DNA772, HPA674, VRF695,WP400,HPI297 An E is requested on entire PS and EE	0.00 0.00 FTE 0.00 0.00 0.00 0.00
directly to MoDOT, Highway Patrol, and Conservation. Other Funds: Hwy644, CRS671, Trf758, Gam286, DNA772, HPA674, VRF695,WP400,HPl297 An E is requested on entire PS and EE	
Other Funds: Hwy644, CRS671, Trf758, Gam286, DNA772, HPA674, VRF695,WP400,HPl297 Other Funds: An E is requested on entire PS and EE	certain fringes budgeted Note: Fringes budgeted in House Bill 5 except for certain fringes
An E is requested on entire PS and EE	ion. budgeted directly to MoDOT, Highway Patrol, and Conservation.
	NA772, HPA674, VRF695,WP400,HPI297 Other Funds:
2. CORE DESCRIPTION	
This core request is for funding fringe benefits associated with employing people at the Patrol. These benefits include health and life insurance, retirement an long-term disability, workers compensation, and the Employee Assistance Program.	· · · · · · · · · · · · · · · · · · ·

Fringe Benefits is the only program in this decision item.

Department	Public Safety	Budget Unit	81515C
Division	Missouri State Highway Patrol		
Core	Fringe Benefits	HB Section	08.085

4. FINANCIAL HISTORY

	FY 2014 Actual	FY 2015 Actual	FY 2016 Actual	FY 2017 Current Yr.
Appropriation (All Funds)	95,239,942	104,702,189	105,098,425	109,425,570
Less Reverted (All Funds)	0	(3,320)	0	N/A
Less Restricted (All Funds)	0	0	0	N/A
Budget Authority (All Funds)	95,239,942	104,698,869	105,098,425	N/A
Actual Expenditures (All Funds)	85,937,562	94,293,913	95,263,766	N/A
Unexpended (All Funds)	9,302,380	10,404,956	9,834,659	N/A
Unexpended, by Fund:				
General Revenue	1,441,988	1,675,091	1,411,009	N/A
Federal	1,139,014	1,766,908	2,198,510	N/A
Other	6,721,378	6,962,957	6,225,140	N/A
I				



Reverted includes the statutory three-percent reserve amount (when applicable).

Restricted includes any Governor's Expenditure Restrictions which remained at the end of the fiscal year (when applicable).

NOTES:

CORE RECONCILIATION DETAIL

STATE

FRINGE BENEFITS

5. CORE RECONCILIATION DETAIL

	Budget Class	FTE	GR	Federal	Other	Total	E
		1 I L	<u> </u>	i cuerai	Other		
TAFP AFTER VETOES							
	PS	0.00	12,597,394	3,825,854	84,621,418	101,044,666	
	EE	0.00	1,005,889	158,657	7,216,358	8,380,904	_
	Total	0.00	13,603,283	3,984,511	91,837,776	109,425,570	=
DEPARTMENT CORE REQUEST							
	PS	0.00	12,597,394	3,825,854	84,621,418	101,044,666	
	EE	0.00	1,005,889	158,657	7,216,358	8,380,904	
	Total	0.00	13,603,283	3,984,511	91,837,776	109,425,570	- =
GOVERNOR'S RECOMMENDED	CORE						
	PS	0.00	12,597,394	3,825,854	84,621,418	101,044,666	;
	EE	0.00	1,005,889	158,657	7,216,358	8,380,904	
	Total	0.00	13,603,283	3,984,511	91,837,776	109,425,570	-

MISSOLIRI	DEPARTMENT	OF PURI	IC SAFFTY
MISSOURI	DEFARIMENT	OF FUDL	JU SAFETT

DECISION ITEM SUMMARY

Budget Unit	<u></u>			_					
Decision Item	FY 2016	FY 2016	FY 2017	FY 2017	FY 2018	FY 2018	FY 2018	FY 2018	
Budget Object Summary	ACTUAL	ACTUAL	BUDGET	BUDGET	DEPT REQ	DEPT REQ	GOV REC	GOV REC	
Fund	DOLLAR	FTE	DOLLAR	FTE	DOLLAR	FTE	DOLLAR	FTE	
FRINGE BENEFITS									
CORE									
PERSONAL SERVICES									
GENERAL REVENUE	10,776,034	0.00	12,597,394	0.00	12,597,394	0.00	12,597,394	0.00	
DEPT PUBLIC SAFETY	1,748,064	0.00	3,825,854	0.00	3,825,854	0.00	3,825,854	0.00	
GAMING COMMISSION FUND	153,089	0.00	365,033	0.00	365,033	0.00	365,033	0.00	
HIGHWAY PATROL INSPECTION	51,230	0.00	74,926	0.00	74,926	0.00	74,926	0.00	
MISSOURI STATE WATER PATROL	1,048,773	0.00	1,285,884	0.00	1,285,884	0.00	1,285,884	0.00	
STATE HWYS AND TRANS DEPT	71,756,667	0.00	79,348,212	0.00	79,348,212	0.00	79,348,212	0.00	
CRIMINAL RECORD SYSTEM	2,972,988	0.00	3,344,193	0.00	3,344,193	0.00	3,344,193	0.00	
HIGHWAY PATROL ACADEMY	71,963	0.00	85,131	0.00	85,131	0.00	85,131	0.00	
HP MTR VEHICLE/AIRCRFT/WTRCRFT	0	0.00	4,681	0.00	4,681	0.00	4,681	0.00	
HIGHWAY PATROL TRAFFIC RECORDS	61,755	0.00	58,733	0.00	58,733	0.00	58,733	0.00	
DNA PROFILING ANALYSIS	44,733	0.00	54,625	0.00	54,625	0.00	54,625	0.00	
TOTAL - PS	88,685,296	0.00	101,044,666	0.00	101,044,666	0.00	101,044,666	0.00	
EXPENSE & EQUIPMENT									
GENERAL REVENUE	797,544	0.00	1,005,889	0.00	1,005,889	0.00	1,005,889	0.00	
DEPT PUBLIC SAFETY	29,748	0.00	158,657	0.00	158,657	0.00	158,657	0.00	
GAMING COMMISSION FUND	304,724	0.00	315,909	0.00	315,909	0.00	315,909	0.00	
HIGHWAY PATROL INSPECTION	4,020	0.00	7,594	0.00	7,594	0.00	7,594	0.00	
MISSOURI STATE WATER PATROL	87,327	0.00	105,078	0.00	105,078	0.00	105,078	0.00	
STATE HWYS AND TRANS DEPT	5,191,476	0.00	6,510,716	0.00	6,510,716	0.00	6,510,716	0.00	
CRIMINAL RECORD SYSTEM	152,417	0.00	258,883	0.00	258,883	0.00	258,883	0.00	
HIGHWAY PATROL ACADEMY	5,647	0.00	6,458	0.00	6,458	0.00	6,458	0.00	
HP MTR VEHICLE/AIRCRFT/WTRCRFT	447	0.00	657	0.00	657	0.00	657	0.00	
HIGHWAY PATROL TRAFFIC RECORDS	2,783	0.00	5,017	0.00	5,017	0.00	5,017	0.00	
DNA PROFILING ANALYSIS	2,337	0.00	6,046	0.00	6,046	0.00	6,046	0.00	
TOTAL - EE	6,578,470	0.00	8,380,904	0.00	8,380,904	0.00	8,380,904	0.00	
TOTAL	95,263,766	0.00	109,425,570	0.00	109,425,570	0.00	109,425,570	0.00	
MSHP - Fringe Benefits New Emp - 1812055									
PERSONAL SERVICES									
STATE HWYS AND TRANS DEPT	0	0.00	0	0.00	0	0.00	81,950	0.00	
TOTAL - PS		0.00		0.00		0.00	81,950	0.00	

1/27/17 14:59

im_disummary

DEPARTMENT	AF BUIDL	
		II ~ \ \ \ \ \ \ \ \ \ \ \ \ \ \ \ \ \ \

DECISION ITEM SUMMARY

Budget Unit				 -				ioloit II Elli	
Decision Item	FY 2016		FY 2016	FY 2017	FY 2017	FY 2018	FY 2018	FY 2018	FY 2018
Budget Object Summary	ACTUAL	A	ACTUAL	BUDGET	BUDGET	DEPT REQ	DEPT REQ	GOV REC	GOV REC
Fund	DOLLAR		FTE	DOLLAR	FTE	DOLLAR	FTE	DOLLAR	FTE
FRINGE BENEFITS									
MSHP - Fringe Benefits New Emp - 1812055									
EXPENSE & EQUIPMENT									
GENERAL REVENUE		0	0.00	0	0.00	0	0.00	413,250	0.00
STATE HWYS AND TRANS DEPT		0	0.00	0	0.00	0	0.00	5,364	0.00
TOTAL - EE	_	0 —	0.00	0	0.00	0	0.00	418,614	0.00
TOTAL		0	0.00	0	0.00	0	0.00	500,564	0.00
MSHP-Fringe Benefit Increases - 1812056									
PERSONAL SERVICES									
MISSOURI STATE WATER PATROL		0	0.00	0	0.00	0	0.00	19,790	0.00
STATE HWYS AND TRANS DEPT		0	0.00	0	0.00	0	0.00	1,470,055	0.00
CRIMINAL RECORD SYSTEM		0	0.00	0	0.00	0	0.00	87,158	0.00
HIGHWAY PATROL ACADEMY		0	0.00	0	0.00	0	0.00	2,334	0.00
HIGHWAY PATROL TRAFFIC RECORDS		0	0.00	0	0.00	0	0.00	1,167	0.00
DNA PROFILING ANALYSIS		0	0.00	0	0.00	0	0.00	1,556	0.00
TOTAL - PS		0 _	0.00		0.00	0	0.00	1,582,060	0.00
EXPENSE & EQUIPMENT									
GAMING COMMISSION FUND		0	0.00	0	0.00	0	0.00	21,432	0.00
TOTAL - EE	-	0	0.00	0	0.00	0	0.00	21,432	0.00
TOTAL		0	0.00	0	0.00	0	0.00	1,603,492	0.00
GRAND TOTAL	\$95,263,76	66	0.00	\$109,425,570	0.00	\$109,425,570	0.00	\$111,529,626	0.00

MISSOURI DEPARTMENT OF PUB	LIC SAFETY						ECISION ITE	EM DETAIL
Budget Unit	FY 2016	FY 2016	FY 2017	FY 2017	FY 2018	FY 2018	FY 2018	FY 2018
Decision Item	ACTUAL	ACTUAL	BUDGET	BUDGET	DEPT REQ	DEPT REQ	GOV REC	FY 2018 GOV REC FTE 0.00 0.00 0.00 0.00
Budget Object Class	DOLLAR	FTE	DOLLAR	FTE	DOLLAR	FTE	DOLLAR	FTE
FRINGE BENEFITS								
CORE								
BENEFITS	88,685,296	0.00	101,044,666	0.00	101,044,666	0.00	101,044,666	0.00
TOTAL - PS	88,685,296	0.00	101,044,666	0.00	101,044,666	0.00	101,044,666	0.00
MISCELLANEOUS EXPENSES	6,578,470	0.00	8,380,904	0.00	8,380,904	0.00	8,380,904	0.00
TOTAL - EE	6,578,470	0.00	8,380,904	0.00	8,380,904	0.00	8,380,904	0.00
GRAND TOTAL	\$95,263,766	0.00	\$109,425,570	0.00	\$109,425,570	0.00	\$109,425,570	0.00
GENERAL REVENUE	\$11,573,578	0.00	\$13,603,283	0.00	\$13,603,283	0.00	\$13,603,283	0.00
FEDERAL FUNDS	\$1,777,812	0.00	\$3,984,511	0.00	\$3,984,511	0.00	\$3,984,511	0.00
OTHER FUNDS	\$81,912,376	0.00	\$91,837,776	0.00	\$91,837,776	0.00	\$91,837,776	0.00

				RANK:	24	OF	27				
Department of	Public Safety	<u></u>			Budge	t Unit	81515C				
	Highway Patrol	<u> </u>									
	New Employees		D	l# 1812055	House	Bill	08.085				
1. AMOUNT O	REQUEST										
	FY	2018 Budget	Request				FY 2018	Governor's F	Recommend	ation	
	GR	Federal	Other	Total			GR	Fed	Other	Total	
PS	0	0	0	0	PS		0	0	81,950	81,950	
EE	0	0	0	0	EE		413,250	0	5,364	418,614	
PSD	0	0	0	0	PSD		0	0	0	0	
TRF	0	0	0	0	TRF		0	0	0	0	
Total	0	0	0	0	Total		413,250	0	87,314	500,564	
FTE	0.00	0.00	0.00	0.00	FTE		0.00	0.00	0.00	0.00	
Est. Fringe	0	0	0	0	Est. Fr	ringe	0	0	0	0	
Note: Fringes b	udgeted in House E	Bill 5 except for	certain fringe	es	Note:	Fringes	s budgeted in Ho	ouse Bill 5 exc	cept for certa	in fringes	
budgeted directi	y to MoDOT, Highv	vay Patrol, and	Conservation	7.	budget	ed dire	ectly to MoDOT,	Highway Patr	ol, and Cons	ervation.	
Other Funds:	HWY (0644), CRS	S (0671), GAM	(0286), and V	VP (0400)	Other I	Funds:	HWY (0644), C	CRS (0671), G	6AM (0286), \	WP (0400)	
2. THIS REQUE	ST CAN BE CATE	GORIZED AS									
	New Legislation				New Program			Fı	und Switch		
	Federal Mandate		_		Program Expansion				ost to Contini	ue	
	GR Pick-Up		_		Space Request		_		quipment Re		
	_ _Pay Plan		_		Other:						
	S FUNDING NEED NAL AUTHORIZAT				R ITEMS CHECKE	O IN #2	. INCLUDE TH	E FEDERAL	OR STATE S	STATUTORY	OR
personnel. This i Revenue is for th	ncrease is requested	to more accura decision item r	tely reflect ant	icipated spen	new FTE for FY18, a fu ding. Of the \$4,910,3 376,011 PS and \$28,00	31 tota	I requested (\$4,4	87,475 PS and	\$422,856 EE),	\$404,016 in 0	General

			RANK:_	24	OF	27	_			
Department of Public Safety		<u>-</u>			Budget Unit	81515C				
Missouri State Highway Patrol	- -						_			
Fringe Benefits New Employees			DI# 1812055		House Bill	08.085	_			
4. DESCRIBE THE DETAILED A	SSUMPTIONS	USED TO	DERIVE THE S	PECIFIC F	REQUESTED A	MOUNT. (H	ow did you det	ermine th	at the requeste	d number
of FTE were appropriate? From							-		•	
automation considered? If base										
times and how those amounts v						, , , , , , , , , , , , , , , , , , , ,	,	portio		700 0110
Benefits - BOBC 120		<u>.,,</u>			Benefits - Bo	OBC 740				
Personal Service -	1				Exp and Equ	ipment -	7			
		Approp	Gov Rec					Approp	Gov Rec	
General Revenue	\$1,066,590	4344	\$0		General Rev	enue	\$90,582	4347	\$413,250	
Highway	\$3,033,381	4346	\$81,950		Highway		\$294,124	4349	\$5,364	
Federal	\$25,796	4345	\$0		Federal		\$2,540	4348	\$0	
Crim Rec Systems	\$5,409	8867	\$0		Crim Rec Sy	stems	\$532	8868	\$0	
Water Patrol	\$60,415	8036	\$0		Water Patro		\$5,948	8037	\$0	
Hwy Patrol Academy	\$0	6329	\$0		Hwy Patrol A	Academy	\$0	6330	\$0	
Hwy Patrol Inspection	\$0	8837	\$0		Hwy Patrol I		\$0	8838	\$0	
Traffic	\$0	7284	\$0		Traffic		\$0	7285	\$0	
Veh/Air Rev	\$0	2900	\$0		Veh/Air Rev		\$0	2901	\$0	
DNA Profiling	\$0	7282	\$0		DNA Profilin	g	\$0	7283	\$0	
Gaming	\$295,884	1542	\$0		Gaming		\$29,130	1543	\$0	
Total BOBC 120	\$4,487,475		\$81,950		Total BOBC	740	\$422,856		\$418,614	
					· — •					
	Total BOBC	120	\$4,487,475				Total BOBC 1	120	\$81,950	
	Total BOBC	740	\$422,856				Total BOBC 7	' 40	\$418,614	
	<u> </u>	Total DI	\$4,910,331	Ongoing			[7	otal DI	\$500,564	Ongoing

Department of Public Safety				Budget Unit	81515C			· · · · · · · · · · · · · · · · · · ·	
Missouri State Highway Patrol									
Fringe Benefits New Employees		DI# 1812055		House Bill	08.085				
5. BREAK DOWN THE REQUEST BY BUDG	FT OBJECT C	LASS JOB	CLASS AND	FUND SOUR	RCE IDENTIE	Y ONE-TIME	COSTS		
or Brance of the New York	Dept Req	Dept Req	Dept Req	Dept Req	Dept Req	Dept Req	Dept Req	Dept Req	Dept Req
	GR	GR	FED	FED	OTHER	OTHER	TOTAL	TOTAL	One-Time
Budget Object Class/Job Class	DOLLARS	FTE	DOLLARS	FTE	DOLLARS	FTE	DOLLARS	FTE	DOLLARS
	0	·	0		0		0		
120	0		0		0		0		
Total PS	0	0.0	0	0.0	0	0.0	0	0.0	0
							0		
740	n		0		0		0		
Total EE		-		•					
	•		•		•		J		•
Program Distributions							0		
Total PSD	0	•	0	•	0	•	0		0
Transfers		-							
Total TRF	0		0		0		0		0
Grand Total	- 0	0.0	0	0.0	0 0	0.0	0	0.0	0
	_ _								

RANK: 24 OF 27

Department of	Public Safety			_	Budget Unit	81515C		,		
	Highway Patrol			_						
Fringe Benefit	s New Employees		DI# 1812055	5	House Bill	08.085				
		Gov Rec GR	Gov Rec GR	Gov Rec FED	Gov Rec FED	Gov Rec OTHER	Gov Rec OTHER	Gov Rec TOTAL	Gov Rec TOTAL	Gov Rec One-Time
Budget Object	t Class/Job Class	DOLLARS	FTE_	DOLLARS	FTE	DOLLARS	FTE	DOLLARS	FTE	DOLLARS
120 Total PS		0	0.0	0		81,950 81,950	0.0	0 81,950 81,950	0.0	
TOTALFS		Ū	0.0	J	0.0	01,550	0.0	01,550	0.0	ŭ
740		413,250		0	_	5,364		418,614 418,614		
Total EE		413,250		U		5,364		418,614		0
Program Distrib	outions				_			<u>0</u>		
Total PSD		0		0		0		0		0
Transfers										
Total TRF		0			_	0		0		0
Grand Total		413,250	0.0) 0	0.0	87,314	0.0	500,564	0.0	0
6. PERFORMA	ANCE MEASURES (If new deci	sion item has	an associa	ted core, sep	arately identi	fy projected p	performance	with & witho	out addition	al funding.)
6a.	Provide an effectiveness	measure.				6b.	Provide an	efficiency i	measure.	
	N/A						N/A			
6c.	Provide the number of clients/individuals served, if applicable.				ble.	6d.	 Provide a customer satisfaction measure, if available. 			
	N/A						N/A			
7. STRATEGIE	ES TO ACHIEVE THE PERFOR	MANCE MEAS	SUREMENT	TARGETS:		. =			·-	
N/A										· · · · · · · · · · · · · · · · · · ·

MISSOURI DEPARTMENT OF PUBLIC SAFETY **DECISION ITEM DETAIL Budget Unit** FY 2016 FY 2016 FY 2017 FY 2017 FY 2018 FY 2018 FY 2018 FY 2018 **Decision Item** ACTUAL **ACTUAL BUDGET BUDGET DEPT REQ DEPT REQ GOV REC GOV REC Budget Object Class DOLLAR** FTE **DOLLAR** FTE **DOLLAR** FTE **DOLLAR** FTE FRINGE BENEFITS MSHP - Fringe Benefits New Emp - 1812055 **BENEFITS** 0.00 0.00 0.00 81,950 0.00 TOTAL - PS 0.00 0 0.00 0 0.00 0 81,950 0.00 MISCELLANEOUS EXPENSES 0 0.00 0 0 0.00 0.00 418,614 0.00 0 0.00 0 TOTAL - EE 0 0.00 0.00 418,614 0.00 **GRAND TOTAL** \$0 0.00 \$0 0.00 \$0 0.00 \$500,564 0.00 \$0 **GENERAL REVENUE** \$0 0.00 0.00 \$0 0.00 \$413,250 0.00 \$0 0.00 \$0 0.00 **FEDERAL FUNDS** \$0 0.00 \$0 0.00

\$0

0.00

OTHER FUNDS

\$0

0.00

\$0

0.00

\$87,314

0.00

OF

27

23

RANK:

FTE	Recommendation Other Total 1,582,060 1,582,060 21,432 21,432 0 0
FY 2018 Budget Request FY 2018 Governor's R GR Federal Other Total FY 2018 Governor's R GR Federal Other Total FY 2018 Governor's R GR Federal PSS O O O O O O O O O	Other Total 1,582,060 1,582,060 21,432 21,432
GR Federal Other Total GR Federal Other Total GR Federal	Other Total 1,582,060 1,582,060 21,432 21,432
PS	1,582,060 1,582,060 21,432 21,432
FEE	21,432 21,432
SSD	·
TRF	0 0
Total	
FTE 0.00 0.00 0.00 FTE 0.00 0.00 0.00 Est. Fringe 0 0 0 0 0 0 0 Note: Fringes budgeted in House Bill 5 except for certain fringes budgeted directly to MoDOT, Highway Patrol, and Conservation. Other Funds: HWY(644),WP(400),CRS(671),HPA(674),DNA(772),TRAFF(758),GAM(286) Other Funds: New Legislation New Program Fundamental Mandate GR Pick-Up Program Expansion X Conservation Conservation Space Request Equation FTE 0.00 0.00 Est. Fringe 0 0 0 0 Note: Fringes budgeted in House Bill 5 except for certain fringes budgeted directly to MoDOT, Highway Patrol budgeted directly to MoDOT budgeted directly to	0 0
Est. Fringe 0 0 0 0 0 Note: Fringes budgeted in House Bill 5 except for certain fringes budgeted directly to MoDOT, Highway Patrol, and Conservation. Other Funds: HWY(644),WP(400),CRS(671),HPA(674),DNA(772),TRAFF(758),GAM(286) Other Funds: HWY(644),W	1,603,492 1,603,492
Note: Fringes budgeted in House Bill 5 except for certain fringes budgeted directly to MoDOT, Highway Patrol, and Conservation. Other Funds: HWY(644),WP(400),CRS(671),HPA(674),DNA(772),TRAFF(758),GAM(286) Other Funds: HWY(644),WP(400),CRS(671),HPA(67	0.00 0.00
Note: Fringes budgeted in House Bill 5 except for certain fringes budgeted directly to MoDOT, Highway Patrol, and Conservation. Other Funds: HWY(644),WP(400),CRS(671),HPA(674),DNA(772),TRAFF(758),GAM(286) Other Funds: HWY(644),WP(400),CRS(671),HPA(67	0 0
New Legislation New Program Fu Federal Mandate Program Expansion X Co GR Pick-Up Space Request Eq	,
New Legislation New Program Fu Federal Mandate Program Expansion X Co GR Pick-Up Space Request Eq	PA(674),DNA(772),TRAFF(758),G
Federal Mandate Program Expansion X Co	
GR Pick-Up Space Request Eq	und Switch
	Cost to Continue
	quipment Replacement
Pay Plan Other: Other:	
3. WHY IS THIS FUNDING NEEDED? PROVIDE AN EXPLANATION FOR ITEMS CHECKED IN #2. INCLUDE THE FEDERAL (
CONSTITUTIONAL AUTHORIZATION FOR THIS PROGRAM.	OR STATE STATUTORY
This request is for funding increases in fringe benefits associated with the Patrol's payroll. This increase is requested to more accurately reflect	OR STATE STATUTORY
This request is for funding increases in minge benefits associated with the rations payroli. This increase is requested to more accurately renect	

RANK:	23	OF	27

Department of Public Safety **Budget Unit 81515C** Missouri State Highway Patrol Fringe Benefit Increases DI# 1812056 08.085 House Bill 4. DESCRIBE THE DETAILED ASSUMPTIONS USED TO DERIVE THE SPECIFIC REQUESTED AMOUNT. (How did you determine that the requested number of FTE were appropriate? From what source or standard did you derive the requested levels of funding? Were alternatives such as outsourcing or automation considered? If based on new legislation, does request tie to TAFP fiscal note? If not, explain why. Detail which portions of the request are onetimes and how those amounts were calculated.) Benefits - BOBC 120 Personal Service Gov Rec Fund Approp 0101 Gen Revenue \$0 \$0 4344 \$1,470,055 \$0 0644 4346 Highway Federal \$0 \$0 0152 4345 Water Patrol \$19.790 \$0 0400 8036 \$0 8867 **Crim Rec Systems** \$87,158 0671 **Hwy Patrol Academy** \$2,334 \$0 0674 6329 **Traffic** \$1,167 \$0 0758 7284 Veh/Air Rev \$0 \$0 0695 2900 **DNA Profiling** \$1.556 \$0 0772 7282 Gaming \$0 \$0 0286 3276 \$0 \$0 0297 8837 **HP Inspection** Total BOBC 120 \$1,582,060 \$0 Benefits - BOBC 740 **Expense and Equipment** Gov Rec Fund Approp **General Revenue** 0101 \$0 4347 \$0 \$0 \$0 0644 4349 Highway Federal \$0 \$0 0152 4348 **Water Patol** \$0 \$0 0400 8037 \$0 \$0 0671 **Crim Rec Systems** 8868 **Hwy Patrol Academy** \$0 \$0 0674 6330 Traffic \$0 0758 \$0 7285 Veh/Air Rev \$0 \$0 0695 2901 **DNA Profiling** \$0 \$0 0772 7283 Gaming \$21.432 \$0 0286 3277 \$0 \$0 0297 8838 **HP Inpection Total BOBC 740** \$21,432 \$0 \$1,603,492 \$0 **Total Ongoing**

NEW DECISION ITEM
RANK: _____ OF ______

Department of Public Safety				Budget Unit	81515C			_	
Missouri State Highway Patrol									
Fringe Benefit Increases		DI# 1812056		House Bill	08.085				
5. BREAK DOWN THE REQUEST BY BUDGE	T OBJECT C	I ASS JOB (CLASS AND	FUND SOUR	CE. IDENTIE	Y ONE-TIME	COSTS		
	Dept Req	Dept Req	Dept Req	Dept Req	Dept Req	Dept Req	Dept Req	Dept Req	Dept Req
	GR	GR	FED	FED	OTHER	OTHER	TOTAL	TOTAL	One-Time
Budget Object Class/Job Class	DOLLARS	FTE	DOLLARS	FTE	DOLLARS	FTE	DOLLARS	FTE	DOLLARS
120	0	-	0		0		0		
Total PS	0	0.0	0	0.0	0	0.0	0	0.0	0
740	0		0		0		0		
Total EE	0		0		0		0		0
Program Distributions				_			<u></u>		
Total PSD	0		0		0		0		0
Transfers				_					
Total TRF	0		0		0		0		0
Grand Total	0	0.0	0	0.0	0	0.0	0	0.0	0
	Gov Rec	Gov Rec	Gov Rec	Gov Rec	Gov Rec	Gov Rec	Gov Rec	Gov Rec	Gov Rec
	GR	GR	FED	FED	OTHER	OTHER	TOTAL	TOTAL	One-Time
Budget Object Class/Job Class	DOLLARS	FTE	DOLLARS	FTE	DOLLARS	FTE	DOLLARS	FTE	DOLLARS
120	0		0	1	1,582,060		1,582,060		
Total PS	0	0.0	0	0.0	1,582,060	0.0	1,582,060	0.0	0
740	0				21,432		21,432		
Total EE	0		0	-	21,432		21,432		0
Program Distributions									
Total PSD	0		0	Ī	0		0		0
Transfers				_					
Total TRF	0		0		0		0		0
Grand Total	0	0.0	0	0.0	1,603,492	0.0	1,603,492	0.0	0

RANK: ____23 ___ OF ___27

	nt of Public Safety		Budget Unit	81515C	-
	State Highway Patrol nefit Increases	DI# 1812056	House Bill	08.085	_
6. PERFO	RMANCE MEASURES (If new dec	ision item has an associated cor	e, separately ident	ify projected	performance with & without additional funding.)
6a.	Provide an effectiveness N/A	s measure.		6b.	Provide an efficiency measure. N/A
6c.	Provide the number of c	lients/individuals served, if ap	plicable.	6d.	Provide a customer satisfaction measure, i available.
	N/A				N/A
- OTDAT	EOLEO TO A OLUMBIA THE DEDEC	DMANOE MEAGUEENT TARON			
N/A	EGIES TO ACHIEVE THE PERFO	RMANCE MEASUREMENT TARGE	:15:		

MISSOURI DEPARTMENT OF PUBLIC SAFETY

DECISION ITEM DETAIL

Budget Unit	FY 2016	FY 2016	FY 2017	FY 2017	FY 2018	FY 2018	FY 2018	FY 2018	
Decision Item	ACTUAL	ACTUAL	BUDGET	BUDGET	DEPT REQ	DEPT REQ	GOV REC	GOV REC	
Budget Object Class	DOLLAR	FTE	DOLLAR	FTE	DOLLAR	FTE	DOLLAR	FTE	
FRINGE BENEFITS	<u> </u>	·							
MSHP-Fringe Benefit Increases - 1812056									
BENEFITS	0	0.00	0	0.00	0	0.00	1,582,060	0.00	
TOTAL - PS	0	0.00	0	0.00	0	0.00	1,582,060	0.00	
MISCELLANEOUS EXPENSES	0	0.00	0	0.00	0	0.00	21,432	0.00	
TOTAL - EE	0	0.00	0	0.00	0	0.00	21,432	0.00	
GRAND TOTAL	\$0	0.00	\$0	0.00	\$0	0.00	\$1,603,492	0.00	
GENERAL REVENUE	\$0	0.00	\$0	0.00	\$0	0.00	\$0	0.00	
FEDERAL FUNDS	\$0	0.00	\$0	0.00	\$0	0.00	\$0	0.00	
OTHER FUNDS	\$0	0.00	\$0	0.00	\$0	0.00	\$1,603,492	0.00	

Public Safety					Budget Unit _	81520C				
Missouri State H	ighway Patrol				_					
Enforcement					HB Section _	08.090				
NCIAL SUMMARY										
ī	FY 2018 Budç	jet Request				FY 2018	3 Governor's	Recommen	dation	
GR	Federal	Other	Total	E		GR	Federal	Other	Total	Ε
10,770,042	5,208,117	72,410,925	88,389,084		PS	10,770,042	5,208,117	72,410,925	88,389,084	
2,013,968	4,740,324	15,861,173	22,615,465		EE	2,013,968	4,740,324	15,861,173	22,615,465	
0	1,512,616	3,100	1,515,716		PSD	0	1,512,616	3,100	1,515,716	
0	0	0	0		TRF	0	0	0	0	
12,784,010	11,461,057	88,275,198	112,520,265	- =	Total _	12,784,010	11,461,057	88,275,198	112,520,265	- =
143.00	13.00	1,146.50	1,302.50)	FTE	143.00	13.00	1,146.50	1,302.50	ļ
9,435,634	4,562,831	63,439,211	77,437,676	7	Est. Fringe	9,435,634	4,562,831	63,439,211	77,437,676	1
udgeted in House	Bill 5 except fo	or certain fringe	es budgeted	1	Note: Fringes	budgeted in H	ouse Bill 5 ex	cept for certa	in fringes	1
directly to MoDOT, Highway Patrol, and Conservation.					budgeted direc	tly to MoDOT,	Highway Pat	rol, and Cons	servation.	
	Enforcement NCIAL SUMMARY GR 10,770,042 2,013,968 0 0 12,784,010 143.00 9,435,634 udgeted in House	FY 2018 Budg GR Federal 10,770,042 5,208,117 2,013,968 4,740,324 0 1,512,616 0 0 12,784,010 11,461,057 143.00 13.00 9,435,634 4,562,831 udgeted in House Bill 5 except for	FY 2018 Budget Request GR Federal Other 10,770,042 5,208,117 72,410,925 2,013,968 4,740,324 15,861,173 0 1,512,616 3,100 0 0 0 12,784,010 11,461,057 88,275,198 143.00 13.00 1,146.50 9,435,634 4,562,831 63,439,211 udgeted in House Bill 5 except for certain fringer	Enforcement FY 2018 Budget Request GR Federal Other Total 10,770,042 5,208,117 72,410,925 88,389,084 2,013,968 4,740,324 15,861,173 22,615,465 0 1,512,616 3,100 1,515,716 0 0 0 0 12,784,010 11,461,057 88,275,198 112,520,265 143.00 13.00 1,146.50 1,302.50 9,435,634 4,562,831 63,439,211 77,437,676 udgeted in House Bill 5 except for certain fringes budgeted	FY 2018 Budget Request GR Federal Other Total E 10,770,042 5,208,117 72,410,925 88,389,084 2,013,968 4,740,324 15,861,173 22,615,465 0 1,512,616 3,100 1,515,716 0 0 0 0 12,784,010 11,461,057 88,275,198 112,520,265 143.00 13.00 1,146.50 1,302.50 9,435,634 4,562,831 63,439,211 77,437,676 udgeted in House Bill 5 except for certain fringes budgeted	FY 2018 Budget Request GR Federal Other Total E	FY 2018 Budget Request FY 2018 Budget Request GR Federal Other Total E	FY 2018 Budget Request FY 2018 Governor's GR Federal Other Total E GR Federal Other Total E GR Federal Other Total E Other Total Other Other Total Other Other	FY 2018 Budget Request FY 2018 Governor's Recommeng GR Federal Other Total E Total Total E Total Total E Total Tota	HB Section 08.090

2. CORE DESCRIPTION

This core request is for funding the Patrol's primary mission of enforcing traffic laws, accident investigation, and promoting safety on Missouri's highways. In addition, the Patrol has been charged with increasing law enforcement duties in such areas as commercial vehicle enforcement, criminal investigations, and gaming enforcement.

3. PROGRAM LISTING (list programs included in this core funding)

Enforcement consists of the following:

Aircraft, Commercial Vehicle Enforcement, Drug and Crime Control,

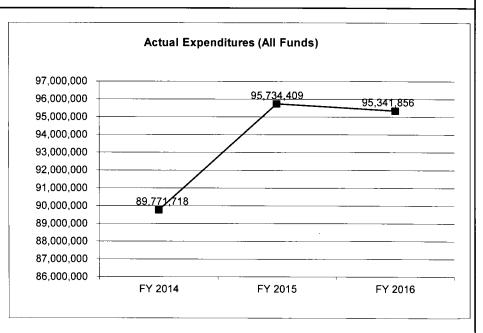
Field Operations Bureau, Gaming, Governor's Security, MIAC,

and Patrol Records

Department	Public Safety	Budget Unit 81520C
Division	Missouri State Highway Patrol	
Core	Enforcement	HB Section 08.090

4. FINANCIAL HISTORY

	FY 2014 Actual	FY 2015 Actual	FY 2016 Actual	FY 2017 Current Yr.
Appropriation (All Funds)	104,237,851	107,402,527	107,066,950	111,200,809
Less Reverted (All Funds)	(2,814,553)	(2,757,060)	(2,708,495)	N/A
Less Restricted (All Funds)	Ó	0	0	N/A
Budget Authority (All Funds)	101,423,298	104,645,467	104,358,455	N/A
Actual Expenditures (All Funds)	89,771,718	95,734,409	95,341,856	N/A
Unexpended (All Funds)	11,651,580	8,911,058	9,016,599	N/A
Unexpended, by Fund: General Revenue Federal Other	657,146 7,310,763 3,683,671	318,574 7,644,806 947,678	303,030 7,920,860 792,709	N/A N/A N/A



Reverted includes the statutory three-percent reserve amount (when applicable).

Restricted includes any Governor's Expenditure Restrictions which remained at the end of the fiscal year (when applicable).

NOTES:

CORE RECONCILIATION DETAIL

STATE

SHP ENFORCEMENT

5. CORE RECONCILIATION DETAIL

			Budget Class	FTE	GR	Federal	Other	Total	Explanation
TAFP AFTER VETO	ES								
			PS	1,289.50	8,966,097	5,319,200	72,494,437	86,779,734	
			EE	0.00	2,036,752	4,740,324	16,128,283	22,905,359	
			PD	0.00	0	1,512,616 1	3,100	1,515,716	•
			Total	1,289.50	11,002,849	11,572,140	88,625,820	111,200,809	<u>.</u>
DEPARTMENT COR	RE ADJ	USTME	NTS						
Transfer In	686	1134	PS	14.00	1,752,801	0	0	1,752,801	Return Gov Sec from Gov budget
Transfer In	686	1139	EE	0.00	68,000	0	0	68,000	Return Gov Sec from Gov budget
Reduce One Time	298	1430	EE	0.00	0	0	(203,334)	(203,334)	Comm Veh Trooper Conver 1812044 (0644)
Reduce One Time	303	1139	EE	0.00	(50,000)	0	0	(50,000)	Helicopter Searchlight 1812047
Reduce One Time	304	1139	EE	0.00	(40,784)	0	0	(40,784)	MSHP Additional Troopers 1812055
Reduce One Time	305	1430	EE	0.00	0	0	(63,776)	(63,776)	MSHP Additional Troopers 1812055 (0644)
Core Reallocation	356	1136	PS	(1.00)	0	0	(30,431)	(30,431)	Reallocate FTE to Veh/Dr Sfty (0644)
Core Reallocation	408	1135	PS	0.00	0	(111,083)	0	(111,083)	Reallocate overtime auth to Crm Lab
Core Reallocation	449	1134	PS	1.00	51,144	0	0	51,144	Reallocate FTE from Tech Service
Core Reallocation	498	1136	PS	(1.00)	0	0	(53,081)	(53,081)	Reallocate FTE to Admin (0644)
NET DE	PART	MENT (CHANGES	13.00	1,781,161	(111,083)	(350,622)	1,319,456	
DEPARTMENT COF	RE REQ	UEST							
			PS	1,302.50	10,770,042	5,208,117	72,410,925	88,389,084	
			EE	0.00	2,013,968	4,740,324	15,861,173	22,615,465	

CORE RECONCILIATION DETAIL

STATE	
SHP ENFORCEMENT	

5. CORE RECONCILIATION DETAIL

	Budget Class	FTE	GR	Federal	Other	Total	E
DEPARTMENT CORE REQUEST							
	PD	0.00	0	1,512,616	3,100	1,515,716	
	Total	1,302.50	12,784,010	11,461,057	88,275,198	112,520,265	
GOVERNOR'S RECOMMENDED	CORE						
	PS	1,302.50	10,770,042	5,208,117	72,410,925	88,389,084	
	EE	0.00	2,013,968	4,740,324	15,861,173	22,615,465	
	PD	0.00	0	1,512,616	3,100	1,515,716	_
	Total	1,302.50	12,784,010	11,461,057	88,275,198	112,520,265	-

MISSOURI	DEPARTMENT	OF PUBLI	IC SAFETY
----------	------------	----------	-----------

DECISION ITEM SUMMARY

Budget Unit			- .			-		
Decision Item	FY 2016	FY 2016	FY 2017	FY 2017	FY 2018	FY 2018	FY 2018	FY 2018
Budget Object Summary	ACTUAL	ACTUAL	BUDGET	BUDGET	DEPT REQ	DEPT REQ	GOV REC	GOV REC
Fund	DOLLAR	FTE	DOLLAR	FTE	DOLLAR	FTE	DOLLAR	FTE
SHP ENFORCEMENT	·							
CORE								
PERSONAL SERVICES								
GENERAL REVENUE	7,946,425	122.38	8,966,097	128.00	10,770,042	143.00	10,770,042	143.00
DEPT PUBLIC SAFETY	1,969,673	38.79	5,319,200	13.00	5,208,117	13.00	5,208,117	13.00
MISSOURI STATE WATER PATROL	37,044	0.75	87,813	1.00	87,813	1.00	87,813	1.00
STATE HWYS AND TRANS DEPT	66,906,519	1,212.60	72,199,449	1,141.50	72,115,937	1,139.50	72,115,937	1,139.50
CRIMINAL RECORD SYSTEM	109,593	2.63	199,128	6.00	199,128	6.00	199,128	6.00
HP MTR VEHICLE/AIRCRFT/WTRCRFT	0	0.00	8,047	0.00	8,047	0.00	8,047	0.00
TOTAL - PS	76,969,254	1,377.15	86,779,734	1,289.50	88,389,084	1,302.50	88,389,084	1,302.50
EXPENSE & EQUIPMENT								
GENERAL REVENUE	879,756	0.00	2,036,752	0.00	2,013,968	0.00	2,013,968	0.00
DEPT PUBLIC SAFETY	1,923,539	0.00	4,340,324	0.00	4,340,324	0.00	4,340,324	0.00
FEDERAL DRUG SEIZURE	295,705	0.00	400,000	0.00	400,000	0.00	400,000	0.00
GAMING COMMISSION FUND	341,189	0.00	357,488	0.00	357,488	0.00	357,488	0.00
STATE HWYS AND TRANS DEPT	14,467,350	0.00	15,230,928	0.00	14,963,818	0.00	14,963,818	0.00
HP MTR VEHICLE/AIRCRFT/WTRCRFT	413,469	0.00	297,625	0.00	297,625	0.00	297,625	0.00
HIGHWAY PATROL TRAFFIC RECORDS	51,503	0.00	242,242	0.00	242,242	0.00	242,242	0.00
TOTAL - EE	18,372,511	0.00	22,905,359	0.00	22,615,465	0.00	22,615,465	0.00
PROGRAM-SPECIFIC								
DEPT PUBLIC SAFETY	0	0.00	1,512,616	0.00	1,512,616	0.00	1,512,616	0.00
STATE HWYS AND TRANS DEPT	91	0.00	100	0.00	100	0.00	100	0.00
HIGHWAY PATROL TRAFFIC RECORDS	0	0.00	3,000	0.00	3,000	0.00	3,000	0.00
TOTAL - PD	91	0.00	1,515,716	0.00	1,515,716	0.00	1,515,716	0.00
TOTAL	95,341,856	1,377.15	111,200,809	1,289.50	112,520,265	1,302.50	112,520,265	1,302.50
Aircraft Maintenance - 1812040								
EXPENSE & EQUIPMENT								
GENERAL REVENUE	0	0.00	0	0.00	126,000	0.00	126,000	0.00
STATE HWYS AND TRANS DEPT	0	0.00	0	0.00	271,000	0.00	271,000	0.00
TOTAL - EE	0	0.00		0.00	397,000	0.00	397,000	0.00
TOTAL	0	0.00	0	0.00	397,000	0.00	397,000	0.00

1/27/17 14:59

im_disummary

MISSOLIDI	DEPARTMENT	OF DURI	IC S	AFFTY
MISSOURI	DEFARINEN	OF FUDI	LIC O	

DECISION ITEM SUMMARY

Budget Unit								
Decision Item	FY 2016	FY 2016	FY 2017	FY 2017	FY 2018	FY 2018	FY 2018	FY 2018
Budget Object Summary	ACTUAL	ACTUAL	BUDGET	BUDGET	DEPT REQ	DEPT REQ	GOV REC	GOV REC
Fund	DOLLAR	FTE	DOLLAR	FTE	DOLLAR	FTE	DOLLAR	FTE
SHP ENFORCEMENT								
Uniform/Vest Allowance Increas - 1812041								
EXPENSE & EQUIPMENT								
GENERAL REVENUE		0.00	0		0		24,800	0.00
GAMING COMMISSION FUND		0.00	0		0		30,600	0.00
STATE HWYS AND TRANS DEPT		0.00	0	0.00	0	0.00	245,800	0.00
TOTAL - EE		0.00	0	0.00	0	0.00	301,200	0.00
TOTAL		0.00	0	0.00	0	0.00	301,200	0.00
Drug and Crime Control - 1812043								
EXPENSE & EQUIPMENT								
GENERAL REVENUE		0.00	0	0.00	0	0.00	1,000,000	0.00
TOTAL - EE		0.00	0	0.00	0	0.00	1,000,000	0.00
TOTAL		0.00	0	0.00	0	0.00	1,000,000	0.00
Patrol Records Division FTE - 1812047								
PERSONAL SERVICES								
STATE HWYS AND TRANS DEPT		0.00	0	0.00	0	0.00	92,973	3.00
TOTAL - PS		0.00	0	0.00	0	0.00	92,973	3.00
EXPENSE & EQUIPMENT								
STATE HWYS AND TRANS DEPT		0.00	0	0.00	0	0.00	22,361	0.00
TOTAL - EE	•	0.00	0	0.00	0	0.00	22,361	0.00
TOTAL		0.00	0	0.00	0	0.00	115,334	3.00
MSHP-Evidence Storage System - 1812048								
EXPENSE & EQUIPMENT								
STATE HWYS AND TRANS DEPT		0.00	0	0.00	0	0.00	45,733	0.00
TOTAL - EE		0.00	0	0.00	0	0.00	45,733	0.00
TOTAL		0.00		0.00	0	0.00	45,733	0.00
TASER Purchase - 1812049								
EXPENSE & EQUIPMENT								
GENERAL REVENUE		0.00	C	0.00	0	0.00	194,400	0.00

1/27/17 14:59

im_disummary

MISSOURI DEPARTMENT OF P	SSOURI DEPARTMENT OF PUBLIC SAFETY							DECISION ITEM SUMMARY		
Budget Unit Decision Item Budget Object Summary Fund	FY 2016 ACTUAL DOLLAR	FY 2016 ACTUAL FTE	FY 2017 BUDGET DOLLAR	FY 2017 BUDGET FTE	FY 2018 DEPT REQ DOLLAR	FY 2018 DEPT REQ FTE	FY 2018 GOV REC DOLLAR	FY 2018 GOV REC FTE		
SHP ENFORCEMENT							<u> </u>			
TASER Purchase - 1812049										
EXPENSE & EQUIPMENT STATE HWYS AND TRANS DEPT	0	0.00	0	0.00	0	0.00	194,400	0.00		
TOTAL - EE	0	0.00	0	0.00	0	0.00	388,800	0.00		
TOTAL	0	0.00	0	0.00	0	0.00	388,800	0.00		
GRAND TOTAL	\$95,341,856	1,377.15	\$111,200,809	1,289.50	\$112,917,265	1,302.50	\$114,768,332	1,305.50		

FLEXIBILITY REQUEST FORM

BUDGET UNIT NUMBER: 81520C		DEPARTMENT:	Public Safety
BUDGET UNIT NAME: SHP ENFORCEM	MENT		
HOUSE BILL SECTION: 8.110		DIVISION:	Highway Patrol
1. Provide the amount by fund of personal s		•	• • • • • • • • • • • • • • • • • • • •
,	•	-	lexibility is being requested among divisions,
provide the amount by fund of flexibility you	ı are requesting in dollar a	nd percentage ter	rms and explain why the flexibility is needed.
DEPARTMENT REQUES	T		GOVERNOR'S RECOMMENDATION
Personal Service GR 10% (Appr 1134 & 4336)		B 11 111 1 111	
Expense & Equipment GR 10% (Appr 1139 & 4337)	I 1		ore than 25% flexibility is allowed between personal service
Personal Service GR 10% (Appr 1135)		and expense & equi	pment, and not more than 25% flexibility is allowed between
Expense & Equipment GR 10% (Appr 1140)		divisions within the	department, and not more than 10% flexibility is allowed to
Personal Service GR 10% (Appr 1136)		reallocation of person	onal service and expense & equipment between executive
Expense & Equipment GR 10% (Appr 1430)			s provided that the total fte for the state does not increase.
		·	
2. Estimate how much flexibility will be use	d for the budget year. How	w much flexibility	was used in the Prior Year Budget and the Current
Year Budget? Please specify the amount.			
	CURRENT Y	FAR	BUDGET REQUEST
PRIOR YEAR	ESTIMATED AMO		ESTIMATED AMOUNT OF
ACTUAL AMOUNT OF FLEXIBILITY USED	FLEXIBILITY THAT W		FLEXIBILITY THAT WILL BE USED
None	None		None
3. Please explain how flexibility was used in the	prior and/or current years.		
PRIOR YEAR			CURRENT YEAR
EXPLAIN ACTUAL US	E		EXPLAIN PLANNED USE
None			None
			NOTIC

Budget Unit	FY 2016	FY 2016	FY 2017	FY 2017	FY 2018	FY 2018	FY 2018	FY 2018
Decision Item	ACTUAL	ACTUAL	BUDGET	BUDGET	DEPT REQ	DEPT REQ	GOV REC	GOV REC
Budget Object Class	DOLLAR	FTE _	DOLLAR	FTE	DOLLAR	FTE	DOLLAR	FTE
SHP ENFORCEMENT								
CORE								
DESIGNATED PRINCIPAL ASST DEPT	83,138	1.00	0	0.00	0	0.00	0	0.00
DESIGNATED PRINCIPAL ASST DIV	10,310	0.13	0	0.00	0	0.00	0	0.00
LEGAL COUNSEL	10,967	0.13	0	0.00	0	0.00	0	0.00
CLERK II	18,704	0.78	0	0.00	0	0.00	0	0.00
CLERK III	0	0.00	27,495	1.00	27,495	1.00	27,495	1.00
CLERK IV	250,828	7.65	243,659	7.00	294,803	8.00	294,803	8.00
ADMIN OFFICE SUPPORT ASSISTANT	324,544	10.00	347,929	10.00	339,882	10.00	339,882	10.00
STENOGRAPHER III	59,808	2.00	158,300	5.00	158,300	5.00	158,300	5.00
CLERK TYPIST I	91,043	3.93	77,321	3.00	77,321	3.00	77,321	3.00
CLERK-TYPIST II	147,806	5.90	219,974	8.00	219,974	8.00	219,974	8.00
CLERK-TYPIST III	932,458	32.42	1,003,698	33.00	973,267	32.00	973,267	32.00
HOUSEKEEPER II	0	0.00	31,967	1.50	31,967	1.50	31,967	1.50
HOUSEKEEPER III	0	0.00	148,102	6.00	148,102	6.00	148,102	6.00
STAFF ARTIST III	3,826	0.10	0	0.00	0	0.00	0	0.00
ASST DIR TRAFFIC DIVISION	0	0.00	62,825	1.00	62,825	1.00	62,825	1.00
TRAFFIC SAFETY ANALYST III	217,831	5.72	195,667	5.00	195,667	5.00	195,667	5.00
PHOTOGRAPHER	1,658	0.06	0	0.00	0	0.00	0	0.00
SUPPLY MANAGER II	504	0.01	0	0.00	0	0.00	0	0.00
FISCAL & BUDGET ANALYST II	346	0.01	0	0.00	0	0.00	0	0.00
FISCAL&BUDGETARY ANALYST III	191	0.01	0	0.00	0	0.00	0	0.00
PROPERTY INVENTORY CONTROLLER	1,173	0.03	0	0.00	0	0.00	0	0.00
BUYER 1	81	0.00	0	0.00	0	0.00	0	0.0
ACCOUNTANT I	30,606	1.00	0	0.00	0	0.00	0	0.00
ACCOUNTANT II	0	0.00	47,803	1.00	47,803	1.00	47,803	1.0
ACCOUNTANT III	1,467	0.03	0	0.00	0	0.00	0	0.0
CHIEF ACCOUNTANT	57	0.00	0	0.00	0	0.00	0	0.0
PERSONNEL REC CLERK II	530	0.02	0	0.00	0	0.00	0	0.0
PERSONNEL ANALYST II	566	0.01	0	0.00	0	0.00	0	0.0
FOOD SERVICE MANAGER	587	0.02	0	0.00	0	0.00	0	0.0
VIDEO PROD. SPECIALIST II	268	0.01	0	0.00	0	0.00	0	0.0
BUILDING & GROUNDS MAINT I	93,364	3.96	54,994	2.00	54,994	2.00	54,994	2.0
BUILDING & GROUNDS MAINT II	392,238	15.49	302,463	11.00	302,463	11.00	302,463	11,0

1/27/17 17:23 im_didetail

Page 31 of 130

Budget Unit	FY 2016	FY 2016	FY 2017	FY 2017	FY 2018	FY 2018	FY 2018	FY 2018
Decision Item	ACTUAL	ACTUAL	BUDGET	BUDGET	DEPT REQ	DEPT REQ	GOV REC	GOV REC
Budget Object Class	DOLLAR	FTE	DOLLAR	FTE	DOLLAR	FTE	DOLLAR	FTE
SHP ENFORCEMENT								
CORE								
BUILDING & GROUNDS MAINT SUPV	166,820	5.61	158,298	5.00	158,298	5.00	158,298	5.00
CRIMINALIST SUPERVISOR	10,899	0.16	0	0.00	0	0.00	0	0.00
CRIMINALIST III	17,928	0.30	0	0.00	0	0.00	0	0.00
CRIMINALIST II	2,150	0.05	0	0.00	0	0.00	0	0.00
CRIMINALIST I	6,388	0.16	0	0.00	0	0.00	0	0.00
INFORMATION ANALYST I	4,925	0.20	0	0.00	0	0.00	0	0.00
INFORMATION ANALYST II	4,023	0.14	222,094	7.00	222,094	7.00	222,094	7.00
INFO ANALYST SUPERVISOR	1,147	0.03	36,667	1.00	36,667	1.00	36,667	1.00
CRIM INTEL ANAL I	171,444	5.44	64,665	2.00	64,665	2.00	64,665	2.00
CRIM INTEL ANAL II	782,462	21.19	801,071	22.00	801,071	22.00	801,071	22.00
GARAGE SUPERINTENDENT	2,925	0.06	0	0.00	0	0.00	0	0.00
ASST GARAGE SUPERINTENDENT	2,649	0.07	0	0.00	0	0.00	0	0.00
AUTOMOTIVE TECH SUPERVISOR	42,452	1.07	40,008	1.00	40,008	1.00	40,008	1.00
AUTOMOTIVE TECHNICIAN II	227	0.01	0	0.00	0	0.00	0	0.00
AUTOMOTIVE TECHNICIAN III	336,805	9.23	329,632	8.00	329,632	8.00	329,632	8.00
MARINE MECHANIC	3,583	0.10	0	0.00	0	0.00	0	0.00
FLEET CONTROL COORDINATOR	217	0.01	0	0.00	0	0.00	0	0.00
AIRCRAFT MAINTENANCE SPEC	49,389	1.03	51,891	1.00	51,891	1.00	51,891	1.00
AIRCRAFT MAINTENANCE SUPERVISR	63,249	1.03	58,892	1.00	58,892	1.00	58,892	1.00
TRAINER/AUDITOR IV	155,294	3.12	0	0.00	0	0.00	0	0.00
TRAINER/AUDITOR III	85,375	1.88	0	0.00	0	0.00	0	0.00
TECHNICIAN I	512	0.02	0	0.00	0	0.00	0	0.00
SCALE MAINTENANCE TECH CHIEF	9,796	0.20	61,042	1.00	61,042	1.00	61,042	1.00
SCALE MAINTENANCE TECH	66,138	1.67	47,930	1.00	47,930	1.00	47,930	1.00
SCALE MAINTENANCE TECH APPRENT	4,278	0.13	0	0.00	0	0.00	0	0.00
ACCOUNT CLERK III	59,875	1.92	73,535	2.00	73,535	2.00	73,535	2.00
QUALITY CONTROL CLERK I	53,507	2.07	25,734	1.00	25,734	1.00	25,734	1.00

1/27/17 17:23

COLONEL

MAJOR

QUALITY CONTROL CLERK II

LIEUTENANT COLONEL

QUALITY CONTROL SUPERVISOR

im_didetail

Page 32 of 130

19.00

0.00

0.00

0.00

0.00

541,755

0

0

0

0

541,755

0

0

0

0

19.00

0.00

0.00

0.00

0.00

541,755

0

0

0

0

19.00

0.00

0.00

0.00

0.00

518,524

117,563

106,132

610,212

7,757

17.31

0.29

0.99

0.97

5.81

Budget Unit	FY 2016	FY 2016	FY 2017	FY 2017	FY 2018	FY 2018	FY 2018	FY 2018
Decision Item	ACTUAL	ACTUAL	BUDGET	BUDGET	DEPT REQ	DEPT REQ	GOV REC	GOV REC
Budget Object Class	DOLLAR	FTE	DOLLAR	FTE	DOLLAR	FTE	DOLLAR	FTE
SHP ENFORCEMENT								
CORE								
CAPTAIN	2,104,462	22.61	1,565,307	16.00	1,660,552	17.00	1,660,552	17.00
LIEUTENANT	4,148,225	48.66	4,127,173	47.00	4,127,173	47.00	4,127,173	47.00
SERGEANT	19,045,205	253.52	18,006,596	242.00	19,475,024	252.00	19,475,024	252.00
CORPORAL	14,025,124	216.93	16,613,187	219.00	16,735,659	221.00	16,735,659	221.00
TROOPER 1ST CLASS	18,371,716	344.18	23,488,309	345.00	23,661,127	348.00	23,661,127	348.00
TROOPER	3,951,543	90.96	2,794,909	56.00	2,794,909	56.00	2,794,909	56.00
PROBATIONARY TROOPER	3,600,722	88.07	2,738,222	61.00	2,738,222	61.00	2,738,222	61.00
TELECOMMUNICATOR	2,102	0.07	0	0.00	0	0.00	0	0.00
SECTION CHIEF	2,474	0.03	0	0.00	0	0.00	0	0.00
PROB COMMUNICATIONS OPERATOR	5,323	0.14	0	0.00	0	0.00	0	0.00
COMMUNICATIONS OPERATOR I	6,544	0.17	0	0.00	0	0.00	0	0.00
PROB COMMUNICATIONS TECHNICIAN	1,593	0.04	0	0.00	0	0.00	0	0.00
COMMUNICATIONS TECHNICIAN I	1,161	0.03	0	0.00	0	0.00	0	0.00
COMMUNICATIONS OPERATOR II	7,000	0.17	0	0.00	0	0.00	0	0.00
COMMUNICATIONS TECHNICIAN II	2,392	0.06	0	0.00	0	0.00	0	0.00
COMMUNICATIONS OPERATOR III	37,289	0.72	0	0.00	0	0.00	0	0.00
ASSISTANT CHIEF OPERATOR	21,227	0.34	0	0.00	0	0.00	0	0.00
ASSISTANT CHIEF TECHNICIAN	692	0.01	0	0.00	0	0.00	0	0.00
CHIEF OPERATOR	11,738	0.17	0	0.00	0	0.00	0	0.00
CHIEF TECHNICIAN	19,871	0.28	0	0.00	0	0.00	0	0.00
DRIVER EXAMINER - CHIEF	385	0.01	0	0.00	0	0.00	0	0.00
DRIVER EXAMINER SPRV	5,662	0.16	0	0.00	0	0.00	0	0.00
DRIVER EXAMINER I	804	0.03	0	0.00	0	0.00	0	0.00
DRIVER EXAMINER II	286	0.01	0	0.00	0	0.00	0	0.00
DRIVER EXAMINER III	934	0.03	0	0.00	0	0.00	0	0.00
CVE INSPECTOR SPRV I	292,140	7.08	0	0.00	0	0.00	0	0.00
CVE SUPERVISOR II	55,389	1.08	120,402	2.00	120,402	2.00	120,402	2.00
CVE INSPECTOR I	302,193	9.71	798,980	17.00	798,980	17.00	798,980	17.00
CVE INSPECTOR II	460,864	12.86	1,446,437	29.00	1,446,437	29.00	1,446,437	29.00
CVE INSPECTOR III	1,063,356	27.82	1,220,866	23.00	1,220,866	23.00	1,220,866	23.00
COMMERCIAL VEHICLE OFFICER II	891,724	21.01	1,433,188	27.00	1,273,945	24.00	1,273,945	24.00
CVO SUPERVISOR I	855,107	18.72	1,085,048	19.00	1,085,048	19.00	1,085,048	19.00

1/27/17 17:23 im_didetail

Page 33 of 130

Budget Unit	FY 2016	FY 2016	FY 2017	FY 2017	FY 2018	FY 2018	FY 2018	FY 2018
Decision Item	ACTUAL	ACTUAL	BUDGET	BUDGET	DEPT REQ	DEPT REQ	GOV REC	GOV REC
Budget Object Class	DOLLAR	FTE	DOLLAR	FTE	DOLLAR	FTE	DOLLAR	FTE
SHP ENFORCEMENT								
CORE								
CVO SUPERVISOR II	337,559	6.98	602,007	10.00	602,007	10.00	602,007	10.00
CHIEF CVO	339,132	6.28	315,716	5.00	315,716	5.00	315,716	5.00
SR. CHIEF CVO	8,192	0.14	67,356	1.00	67,356	1.00	67,356	1.00
HAZARDOUS MATERIALS TRAINING C	0	0.00	63,383	1.00	63,383	1.00	63,383	1.00
CHIEF MOTOR VEHICLE INSP	607	0.01	0	0.00	0	0.00	0	0.00
MVI SUPERVISOR	6,617	0.17	0	0.00	0	0.00	0	0.00
MOTOR VEHICLE INSPECTOR II	91	0.00	0	0.00	0	0.00	0	0.00
MOTOR VEHICLE INSPECTOR III	2,908	0.09	0	0.00	0	0.00	0	0.00
DIVISION ASSISTANT DIRECTOR	197,312	2.89	115,239	2.00	115,239	2.00	115,239	2.00
COMPUTER INFO TECHNOLOGIST II	7	0.00	0	0.00	0	0.00	0	0.00
COMPUTER INFO TECHNOLOGIST III	97,081	2.11	0	0.00	0	0.00	0	0.00
COMPUTER INFO TECH SPEC I	50,040	1.00	0	0.00	0	0.00	0	0.00
COMPUTER INFO TECH SPEC II	666	0.01	0	0.00	0	0.00	0	0.00
DESIGNATED PRINC ASSISTANT-DIV	1,671	0.03	0	0.00	0	0.00	0	0.00
CLERK	39,390	1.48	0	0.00	0	0.00	0	0.00
TYPIST	217,385	10.11	0	0.00	0	0.00	0	0.00
MISCELLANEOUS TECHNICAL	9,530	0.29	0	0.00	0	0.00	0	0.00
MISCELLANEOUS PROFESSIONAL	121,893	3.07	0	0.00	0	0.00	0	0.00
SPECIAL ASST-OFFICE & CLERICAL	41,747	1.01	18,408	1.00	18,408	1.00	18,408	1.00
BLDG/GNDS MAINT I TEMPORARY	62,635	3.11	0	0.00	0	0.00	0	0.00
OTHER	0	0.00	4,723,590	0.00	4,620,554	0.00	4,620,554	0.00
TOTAL - PS	76,969,254	1,377.15	86,779,734	1,289.50	88,389,084	1,302.50	88,389,084	1,302.50
TRAVEL, IN-STATE	386,348	0.00	252,930	0.00	272,430	0.00	272,430	0.00
TRAVEL, OUT-OF-STATE	245,169	0.00	87,700	0.00	133,200	0.00	133,200	0.00
FUEL & UTILITIES	192,943	0.00	62,852	0.00	62,852	0.00	62,852	0.00
SUPPLIES	4,036,206	0.00	4,900,628	0.00	4,884,671	0.00	4,884,671	0.0
PROFESSIONAL DEVELOPMENT	201,914	0.00	700,480	0.00	700,480	0.00	700,480	0.00
COMMUNICATION SERV & SUPP	1,603,319	0.00	2,712,313	0.00	2,714,017	0.00	2,714,017	0.0
PROFESSIONAL SERVICES	1,130,001	0.00	8,230,128	0.00	8,230,128	0.00	8,230,128	0.0
HOUSEKEEPING & JANITORIAL SERV	45,670	0.00	31,436	0.00	31,436	0.00	31,436	0.0
M&R SERVICES	3,114,961	0.00	1,691,058	0.00	1,691,058	0.00	1,691,058	0.00
COMPUTER EQUIPMENT	613,109	0.00	1,111,246	0.00	1,091,207	0.00	1,091,207	0.00

1/27/17 17:23 im_didetail

Page 34 of 130

MISSOURI DEPARTMEN			EV 2046		EV 2047	EV 2040		ECISION ITI	
Budget Unit		Y 2016	FY 2016 ACTUAL	FY 2017 BUDGET	FY 2017 BUDGET	FY 2018 DEPT REQ	FY 2018 DEPT REQ	FY 2018 GOV REC	FY 2018 GOV REC
Decision Item		ACTUAL							
Budget Object Class		OLLAR	FTE	DOLLAR	FTE	DOLLAR	FTE	DOLLAR	FTE
SHP ENFORCEMENT									
CORE									
MOTORIZED EQUIPMENT		123,630	0.00	222,620	0.00	144,536	0.00	144,536	0.00
OFFICE EQUIPMENT		91,030	0.00	145,622	0.00	145,622	0.00	145,622	0.00
OTHER EQUIPMENT		5,272,936	0.00	1,934,968	0.00	1,692,450	0.00	1,692,450	0.00
PROPERTY & IMPROVEMENTS		47,277	0.00	2,185	0.00	2,185	0.00	2,185	0.00
BUILDING LEASE PAYMENTS		786,808	0.00	22,246	0.00	22,246	0.00	22,246	0.00
EQUIPMENT RENTALS & LEASES		84,757	0.00	137,637	0.00	137,637	0.00	137,637	0.00
MISCELLANEOUS EXPENSES		383,662	0.00	650,909	0.00	650,909	0.00	650,909	0.00
REBILLABLE EXPENSES		12,771	0.00	8,401	0.00	8,401	0.00	8,401	0.00
TOTAL - EE		18,372,511	0.00	22,905,359	0.00	22,615,465	0.00	22,615,465	0.00
PROGRAM DISTRIBUTIONS		0	0.00	1,512,616	0.00	1,512,616	0.00	1,512,616	0.00
DEBT SERVICE		0	0.00	100	0.00	100	0.00	100	0.00
REFUNDS		91	0.00	3,000	0.00	3,000	0.00	3,000	0.00
TOTAL - PD		91	0.00	1,515,716	0.00	1,515,716	0.00	1,515,716	0.00
GRAND TOTAL		\$95,341,856	1,377.15	\$111,200,809	1,289.50	\$112,520,265	1,302.50	\$112,520,265	1,302.50
GENERA	AL REVENUE	\$8,826,181	122.38	\$11,002,849	128.00	\$12,784,010	143.00	\$12,784,010	143.00
FEDI	ERAL FUNDS	\$4,188,917	38.79	\$11,572,140	13.00	\$11,461,057	13.00	\$11,461,057	13.00

\$88,625,820

1,148.50

\$88,275,198

1,146.50

\$88,275,198

OTHER FUNDS

\$82,326,758

1,215.98

1,146.50

Department of Public Safety	
Program Name - Highway Patrol Aircraft Division	
Program is found in the following core budget(s):	

1. What does this program do?

The Aircraft Division provides assistance in traffic and criminal law enforcement with the use of aircraft, including detecting traffic law violations, controlling traffic at special events, conducting manhunts and searches for lost or missing persons or for evidence of criminal activities, performing duty at major disasters as an observation platform, and providing rescue assistance. It manages all aspects of Patrol aircraft usage and also provides transportation for Patrol personnel and those of other agencies when necessary and advantageous. The Aircraft Division manages all aspects of Patrol aircraft maintenance to ensure a safe and reliable fleet of aircraft suitable for responses to scheduled and unscheduled events and incidents. The Aircraft Division assists with the selection of qualified pilots and maintaining the training of pilots to be mission capable of the task required of providing cooperative aerial law enforcement support to city, county, state, and federal agencies.

2. What is the authorization for this program, i.e., federal or state statute, etc.? (Include the federal program number, if applicable.)

The Aircraft Division is an enforcement division tasked to assist with the implementation of the requirements of RSMo. 43.025, to enforce the traffic laws and promote highway safety.

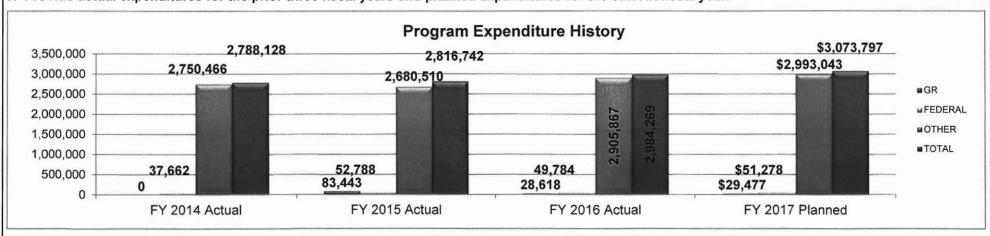
3. Are there federal matching requirements? If yes, please explain.

The Aircraft Division has no federal matching requirements.

4. Is this a federally mandated program? If yes, please explain.

The Aircraft Division is not a federally mandated program.

5. Provide actual expenditures for the prior three fiscal years and planned expenditures for the current fiscal year.



Department of Public Safety

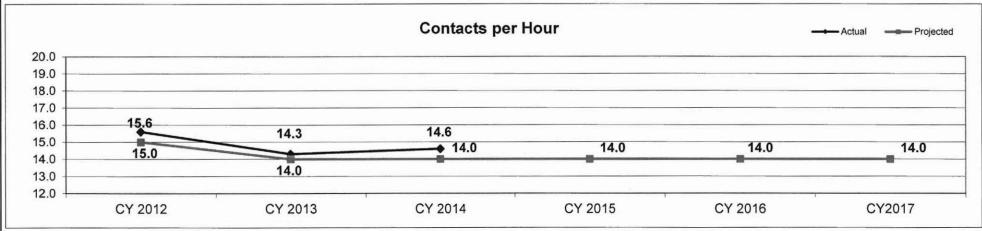
Program Name - Highway Patrol Aircraft Division

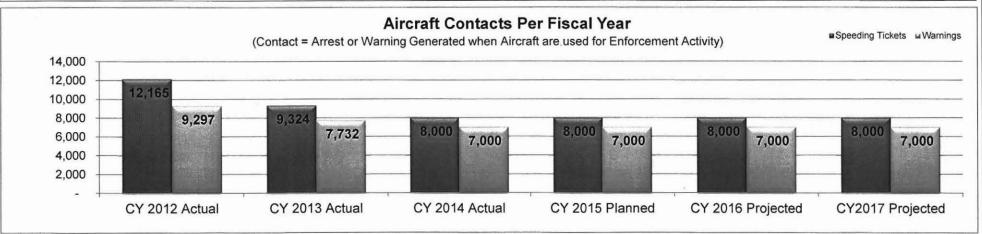
Program is found in the following core budget(s):

6. What are the sources of the "Other" funds?

Vehicle/Aircraft Revolving (0695), Federal Drug Forfeiture (0194), Highway (0644), Retirement (0701), OASDHI (0702), and MCHCP (0765)

7a. Provide an effectiveness measure.



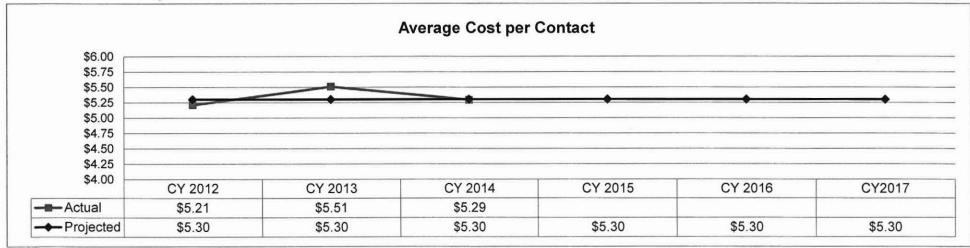


Department of Public Safety

Program Name - Highway Patrol Aircraft Division

Program is found in the following core budget(s):

7b. Provide an efficiency measure.



7c. Provide the number of clients/individuals served, if applicable.

N/A

7d. Provide a customer satisfaction measure, if available.

N/A

Department of Public Safety

Program Name - Highway Patrol Commercial Vehicle Enforcement Division

Program is found in the following core budget(s):

1. What does this program do?

The CVE Division is tasked with enforcing state statutes, Federal Hazardous Materials Regulations, and the Federal Motor Carrier Safety Regulations pertaining to the safe operation of commercial motor vehicles (CMVs). This program ensures the safe operation of CMVs operating in interstate or intrastate commerce in Missouri. This program is accomplished by the use of 23 fixed weigh stations and 24 portable scale trucks and vans. There are 133 Commercial Vehicle Officers/Commercial Vehicle Inspectors and 33 Commercial Vehicle Enforcement Trooper positions assigned to troop and field activities. The CVE Division utilizes 25 troopers that perform commercial vehicle inspections on a part-time basis throughout the state. These officers check commercial vehicles for compliance with size and weight limit regulations, equipment regulations, status of driver qualifications, vehicle registrations, fuel tax credentials, hazardous materials regulations, and operating authority. The CVE Division also participates in the Motor Carrier Safety Assistance Program (MCSAP). This program provides monies to states for the development and implementation of programs to enforce rules and regulations applicable to commercial motor vehicle safety. MCSAP funding has made it possible for the division to purchase equipment to perform safety inspections as well as improve the timely entry of and the quality of data from inspections and accidents uploaded into the Safetynet system required by the MCSAP program.

2. What is the authorization for this program, i.e., federal or state statute, etc.? (Include the federal program number, if applicable.)

Title 23, Code of Federal Regulations, Part 657 mandates enforcement of size and weight regulations. Title 49, CFR, Part 350, describes requirements for states to adopt and enforce federal rules, regulations, standards and orders applicable to commercial vehicle safety.

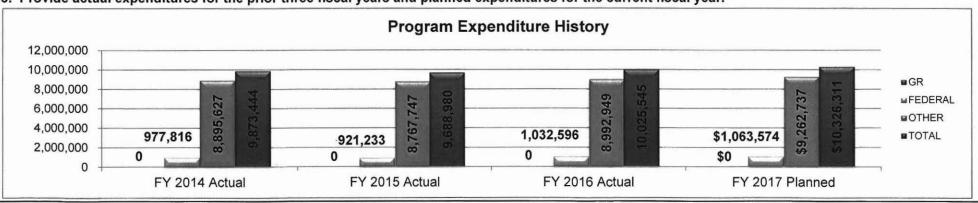
3. Are there federal matching requirements? If yes, please explain.

Yes, 20% soft match. The CVE Division uses commercial vehicle inspections as their match.

4. Is this a federally mandated program? If yes, please explain.

Yes, the amount of Federal Highway Funds Missouri receives is tied directly to the enforcement of the weight regulations and statutes as set by the Federal Government. MCSAP was authorized and mandated by the Surface Transportation Assistance Act of 1982.

5. Provide actual expenditures for the prior three fiscal years and planned expenditures for the current fiscal year.



Department of Public Safety

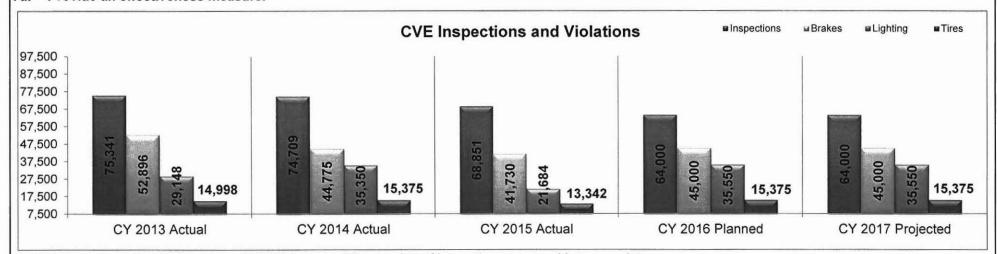
Program Name - Highway Patrol Commercial Vehicle Enforcement Division

Program is found in the following core budget(s):

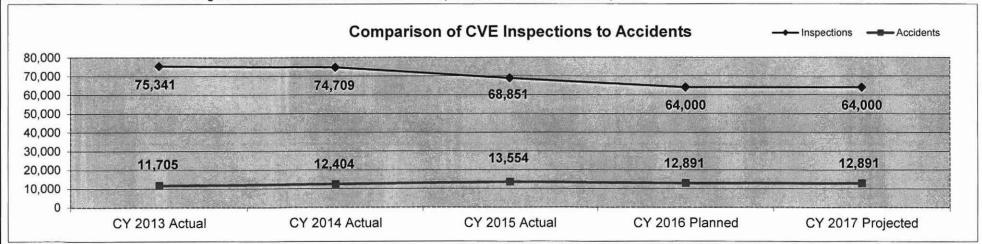
6. What are the sources of the "Other" funds?

Highway (0644) and OASDHI (0772)

7a. Provide an effectiveness measure.



MCSAP-funded overtime which began in 2011 increased the number of inspections we are able to complete.



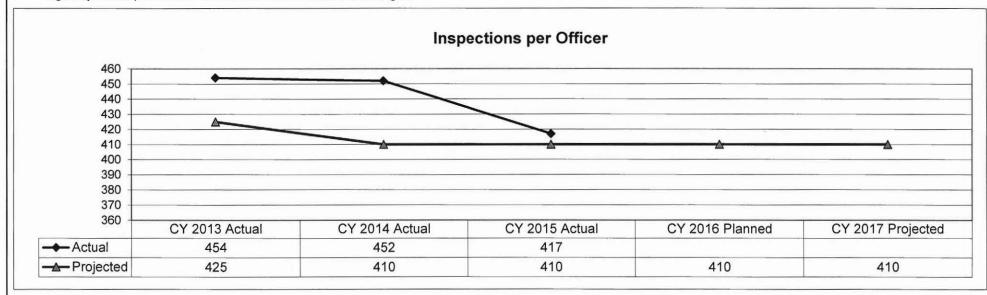
Department of Public Safety

Program Name - Highway Patrol Commercial Vehicle Enforcement Division

Program is found in the following core budget(s):

7b. Provide an efficiency measure.

Conducting safety inspections ensures commercial vehicles are safer when traveling Missouri highways. Detection of overweight vehicles protects Missouri's highways from premature destruction due to excessive weight.



7c. Provide the number of clients/individuals served, if applicable.

N/A

7d. Provide a customer satisfaction measure, if available.

N/A

Department of Public Safety

Program Name - Highway Patrol Division of Drug and Crime Control

Program is found in the following core budget(s):

1. What does this program do?

The Division of Drug and Crime Control initiates and assists other agencies with investigations of any suspected crime or criminal activity within the state of Missouri. Investigations are conducted at the request of the Attorney General, chief of police, prosecuting attorney, sheriff, or the Superintendent of the Missouri State Highway Patrol. The types of investigations conducted by the division include homicides, drug related activity, assaults, sex offenses, explosive devices, missing persons, and identity theft. The Explosives Disposal Unit is equipped to respond statewide to incidents and investigations involving commercial explosive products, improvised explosive devices (bombs), and weapons of mass destruction involving chemical, biological, nuclear or any other explosive threat. The unit also provides training to all law enforcement, fire departments and state agencies on weapons of mass destruction, bomb threat analysis and explosive recognition. The division provides training and educational presentations for law enforcement officers and the public in a variety of areas where it has special expertise and knowledge. These areas range from investigative techniques for officers to protection against copper theft.

2. What is the authorization for this program, i.e., federal or state statute, etc.? (Include the federal program number, if applicable.)

The Division of Drug and Crime Control is mandated by 43.350 RSMo. Its powers and procedures are authorized by 43.380 RSMo.

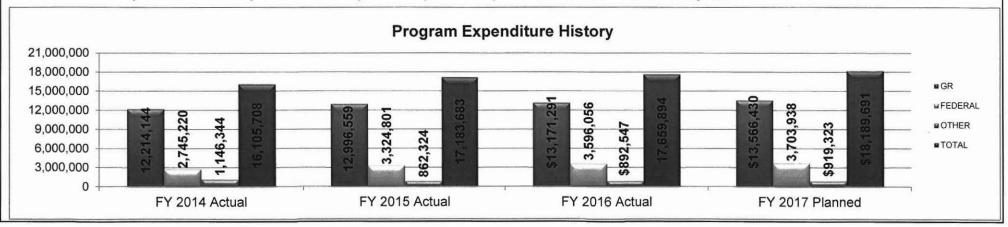
3. Are there federal matching requirements? If yes, please explain.

No

4. Is this a federally mandated program? If yes, please explain.

No

5. Provide actual expenditures for the prior three fiscal years and planned expenditures for the current fiscal year.



Department of Public Safety

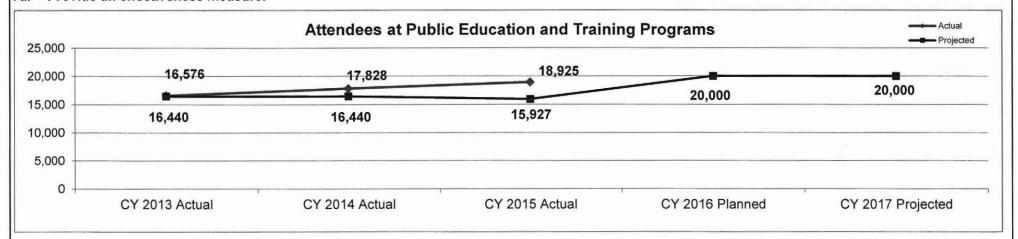
Program Name - Highway Patrol Division of Drug and Crime Control

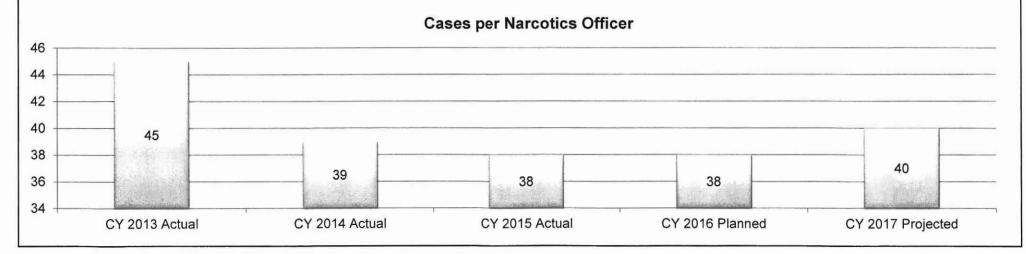
Program is found in the following core budget(s):

6. What are the sources of the "Other" funds?

Fed Stimulus DPS (2284), Fed Stimulus JAG (2285), Highway (0644), and Drug Forfeiture (0194)

7a. Provide an effectiveness measure.



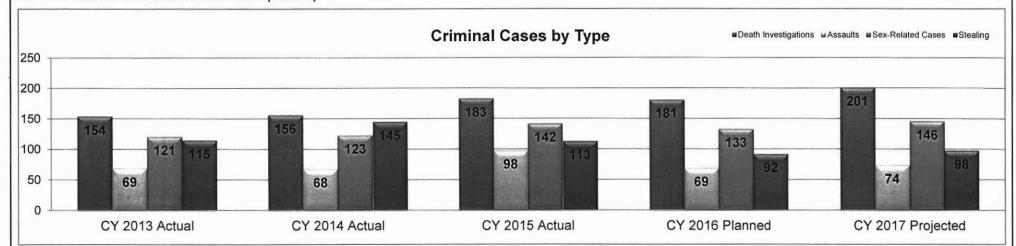


Department of Public Safety

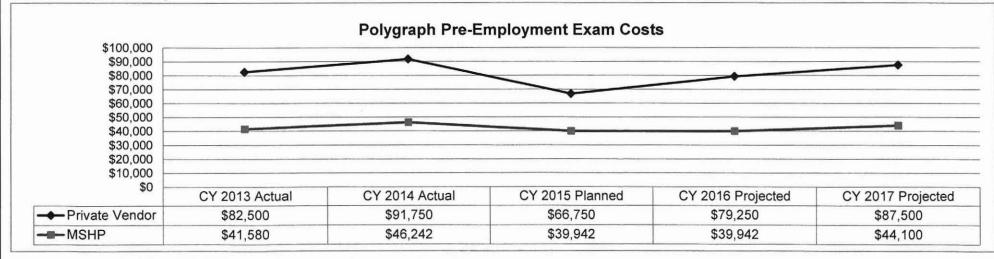
Program Name - Highway Patrol Division of Drug and Crime Control

Program is found in the following core budget(s):

7a. Provide an effectiveness measure (Cont'd).



7b. Provide an efficiency measure.

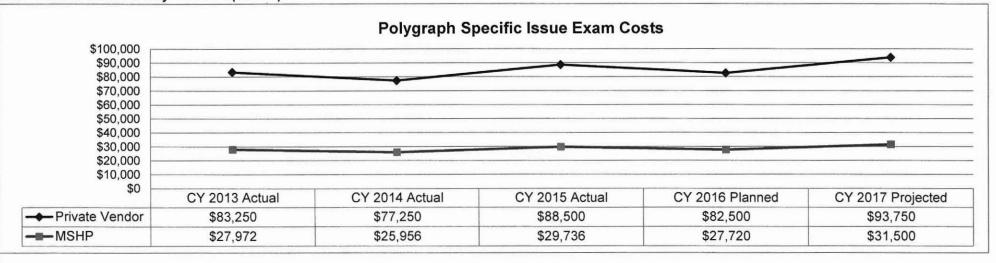


Department of Public Safety

Program Name - Highway Patrol Division of Drug and Crime Control

Program is found in the following core budget(s):

7b. Provide an efficiency measure (Cont'd).



7c. Provide the number of clients/individuals served, if applicable.

The division works with all 615 city police departments, 114 county sheriffs and prosecuting attorneys, federal and state law enforcement agencies located in the state of Missouri, as well as other states and Eastern/Western district United States attorneys.

7d. Provide a customer satisfaction measure, if available.

Based on a 2011 public opinion survey of Missourians, 90.2% of the respondents indicated enforcing criminal laws was the most important duty performed by the Missouri State Highway Patrol. During the same survey, 83.8% of the respondents indicated they were slightly, moderately, or seriously concerned about being victimized by crime in their residence or neighborhoods. Additionally, 81% of the respondents stated that detecting and deterring the flow of illegal drugs was also a major concern.

Department of Public Safety	
Program Name - Highway Patrol Field Operations Bureau	
Program is found in the following core budget(s):	

1. What does this program do?

The Field Operations Bureau (FOB) is responsible for coordinating, planning, and analyzing the traffic and patrol functions of the nine geographic troops. The troops provide the full spectrum of police services throughout the state. In all areas of the state not within municipal boundaries, the Patrol provides the primary enforcement of all traffic and marine enforcement laws, and is responsible for the investigation of traffic accidents on all roads and waterways. Members of the Patrol are routinely called upon to assist municipal police agencies and sheriff's departments all across the state. Additionally, the FOB provides administrative oversight and assistance with emergency/disaster response statewide. The FOB also coordinates the following functions: Aircraft Division, 4 Major Crash Investigation Units, 4 Special Weapons and Tactic Teams, one 13-man Underwater Recovery Team, Selective Traffic Enforcement Programs, Combined Accident Reduction Effort, Driving While Impaired Victim Advocacy, Criminal Interdiction and gubernatorial inauguration details.

The Patrol currently has 11 canine units stationed throughout the state. The canine units serve as a support function for general law enforcement activities. The purpose of the canine units are to assist law enforcement personnel in the detection of controlled substances and related items, locating lost or missing persons, enhancing officer safety, and apprehending criminal suspects.

The Patrol currently has four 20-member Special Weapons and Tactic Teams stationed at Troop A-Lee's Summit, Troop C-St. Louis, Troop D-Springfield, and Troop F-Jefferson City. The teams are trained and equipped to respond to a variety of critical incidents ranging from hostage situations to high-risk warrant service. The teams are regularly requested by sheriff's departments and police agencies, which lack the personnel and resources to maintain their own unit.

The Patrol currently has 16 officers assigned to four Major Crash Investigation Units (MCIU), located strategically throughout the state. The primary mission of the MCIU is to investigate and provide detailed reporting of serious crashes involving multiple fatalities, commercial motor vehicles and crashes resulting in felony criminal charges. The crash teams also assist other law enforcement agencies with serious traffic crash investigations and critical crime scene mapping. The teams utilize Total Station technology, which allows for the accurate and fair depiction of a crash or critical crime scene diagrammed to scale. Each officer is trained in the human, mechanical and environmental factors of traffic crash investigation. They are considered court experts in the field of traffic crash investigation.

The Driving While Impaired Victim Advocacy program provides support, information and resources, primarily to victims of alcohol/drug related traffic crashes. Victims of these crashes have been identified as underserved population. Through the services and referrals provided by this program, victims have a one-stop source for access to direct service providers. The significance of our role in responding to victims cannot be overemphasized. Our officers interact more often with victims than other professionals in the criminal justice system.

The Patrol Dive Team has an authorized strength of 13 divers. The divers are located throughout the state and respond at the direction of the Field Operations Bureau in support of law enforcement activities. The team conducts dive operations to recover drowning or boating crash victims, or to recover criminal evidence felony cases. Dive team members are trained to a minimum, Master Diver certification.

Department of Public Safety

Program Name - Highway Patrol Field Operations Bureau

Program is found in the following core budget(s):

2. What is the authorization for this program, i.e., federal or state statute, etc.? (Include the federal program number, if applicable.)

In 1931, the Missouri State Highway Patrol was created by the enacting of Missouri Revised Statute Chapter 43 by the General Assembly. Section 43.020 allowed for the creation of a force consisting of a superintendent, sergeants, corporals, patrolmen, and radio personnel. Members of the Patrol were vested with law enforcement powers which would supplement and not limit the duties of sheriffs, police officers, other peace officers of this state. The primary purpose of the Highway Patrol is to enforce the traffic laws and promote safety upon the highways. As near as practicable, all personnel of the Patrol are used for carrying out these purposes.

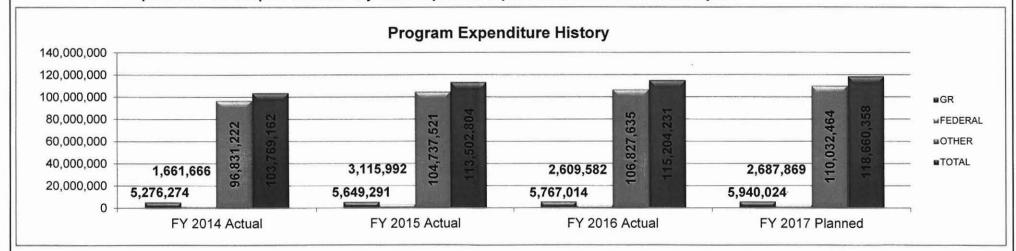
3. Are there federal matching requirements? If yes, please explain.

No

4. Is this a federally mandated program? If yes, please explain.

No

5. Provide actual expenditures for the prior three fiscal years and planned expenditures for the current fiscal year.



6. What are the sources of the "Other " funds?

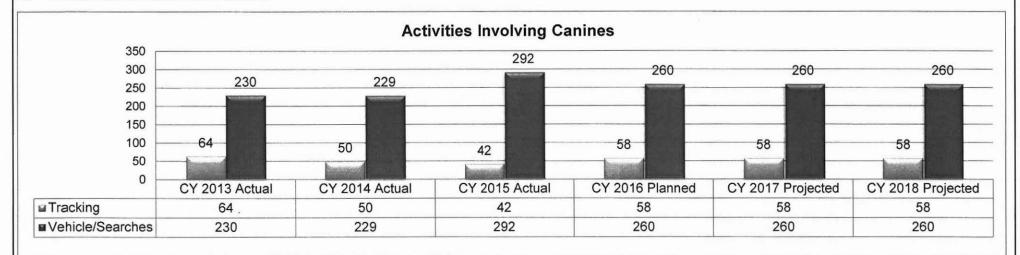
Hwy (0644), WP (0400), Traffic (0758), Gam (0286), HP Insp (0297), Drug Seizure (0194), Retirement (0701), OASDHI (0702), and MCHCP (0765)

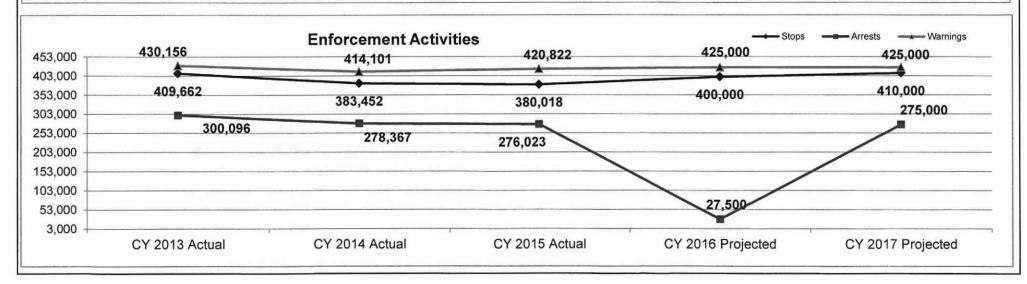
Department of Public Safety

Program Name - Highway Patrol Field Operations Bureau

Program is found in the following core budget(s):

7a. Provide an effectiveness measure.





Department of Public Safety Program Name - Highway Patrol Field Operations Bureau Program is found in the following core budget(s): 7a. Provide an effectiveness measure (Cont'd). **Crashes Investigated** Projected 37000 36000 35000 36000 36000 35000 35000 34000 34000 33000 34000 **32,273** 32000 31000 31,928 30000 30,640 29000 28000 27000 CY 2013 CY 2014 CY 2015 CY 2016 CY 2017 CY 2018 **Dive Team Operations** 55 50 51 45 40 40 40 35 30

CY 2015 Actual

CY 2016 Planned

CY 2017 Projected

CY 2014 Actual

25 20

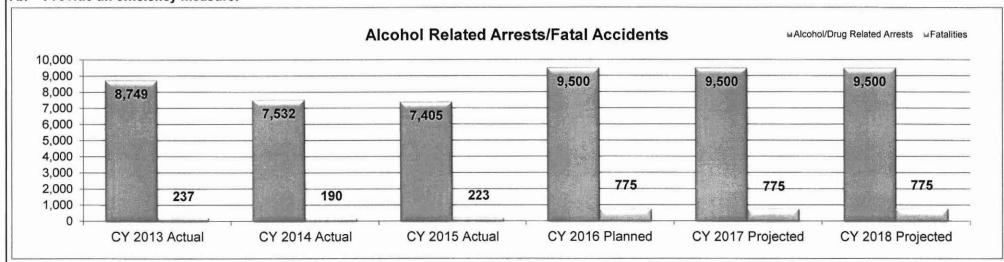
CY 2013 Actual

Department of Public Safety

Program Name - Highway Patrol Field Operations Bureau

Program is found in the following core budget(s):

7b. Provide an efficiency measure.



7c. Provide the number of clients/individuals served, if applicable.

Missouri has over 6 million vehicles registered in the state. It has been estimated that Missouri's more than 4 million licensed drivers travel over 69 billion miles. When those only passing through the state are included, nearly 10 million vehicles travel the roads of Missouri each year. If only two occupants were in each vehicle, the Missouri State Highway Patrol could possibly serve more than 20 million persons each year.

7d. Provide a customer satisfaction measure, if available.

N/A

Department of Public Safety	
Program Name - Highway Patrol Gaming Division	
Program is found in the following core budget(s):	

1. What does this program do?

The Gaming Division regulates the gaming industry by enforcing statutes, regulations, and internal controls. The division provides in-depth background investigations to determine suitability for gaming licenses for charitable gaming and for the casino gaming industry. The division also ensures public safety by providing police services at gaming facilities. Police services include the investigation of patron complaints, enforcement of state laws and regulations, and making arrests. Criminal investigations by the Gaming Division have resulted in arrests for offenses such as identity theft, counterfeiting, fraud, cheating at gambling games, and stealing by both patrons and casino employees.

2. What is the authorization for this program, i.e., federal or state statute, etc.? (Include the federal program number, if applicable.)

Section 313.824 RSMo. directs the Missouri Gaming Commission to provide such staff as necessary to protect the public on any gambling excursion boat. Section 313.004 (9) RSMo. permits the Missouri Gaming Commission to enter into agreements with other agencies to carry out the duties of the Commission.

3. Are there federal matching requirements? If yes, please explain.

No

4. Is this a federally mandated program? If yes, please explain.

No

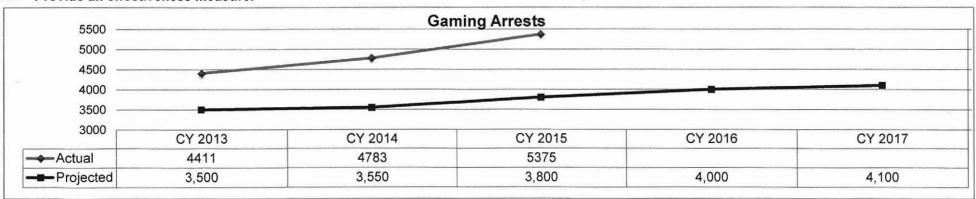
5. Provide actual expenditures for the prior three fiscal years and planned expenditures for the current fiscal year.

See Missouri Gaming Commission Program Description for Gaming Expenditures

6. What are the sources of the "Other" funds?

Gaming (0286), Retirement (0701), OASDHI (0702), and MCHCP (0765)

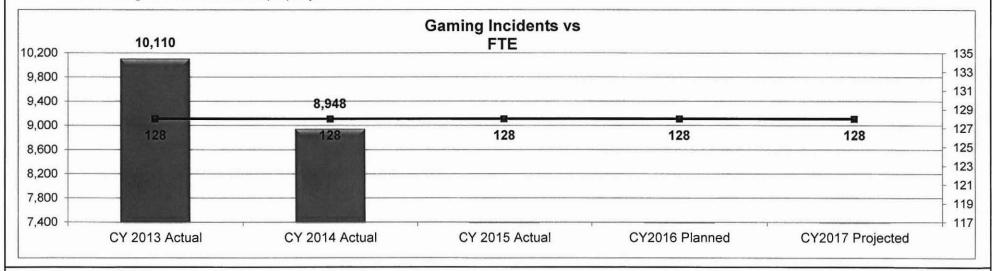
Provide an effectiveness measure.



Department of Public Safety	
Program Name - Highway Patrol Gaming Division	
Program is found in the following core budget(s):	

7b. Provide an efficiency measure.

Required work has been performed utilizing existing employees in an overtime status in lieu of securing additional FTE. The overtime payments are billed back to the casinos where the work is being performed. Isle of Capri - Cape Girardeau opened in October 2012. An additional nine FTE were added to fulfill minimum staffing of the 13th and final property.



7c. Provide the number of clients/individuals served, if applicable.

In addition to the 13 licensed casinos, 21 gaming equipment suppliers, and 245 charitable gaming license holders, there were 21.3 million visitors to Missouri casinos in FY16.

7d. Provide a customer satisfaction measure, if available.

N/A

D	epar	tmen	t of	Public	Safety
---	------	------	------	---------------	--------

Program Name - Highway Patrol Governor's Security Division

Program is found in the following core budget(s):

1. What does this program do?

The Governor's Security Division is responsible for providing transportation, security, and protection for the Governor and the Governor's immediate family. The division coordinates and provides protection for visiting Governors and other dignitaries. The division also provides protection for the Lieutenant Governor, at his or her request, when the Lieutenant Governor is acting as Governor.

2. What is the authorization for this program, i.e., federal or state statute, etc.? (Include the federal program number, if applicable.)

In 1973, Governor Kit Bond issued an order creating the Executive Security Unit which later became the Governor's Security Division. In 2005, Governor Matt Blunt signed the law passed by the 93rd General Assembly, officially creating the Governor's Security Division. Chapter 43 RSMo., directs the Patrol to provide transportation, security and protection for the Governor and immediate family. The statutes authorizing this division are 43.300, 43.310, 43.320, and 43.330.

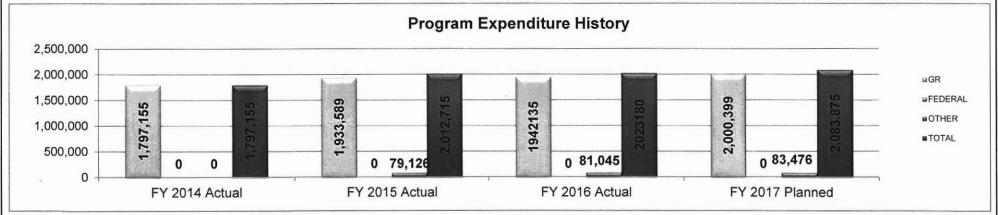
3. Are there federal matching requirements? If yes, please explain.

No

4. Is this a federally mandated program? If yes, please explain.

No

5. Provide actual expenditures for the prior three fiscal years and planned expenditures for the current fiscal year.



6. What are the sources of the "Other" funds?

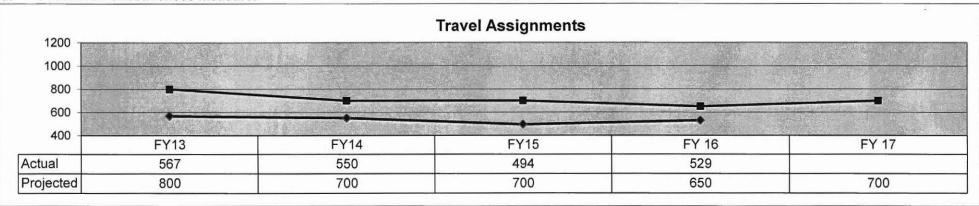
OASDHI (0702)

Department of Public Safety

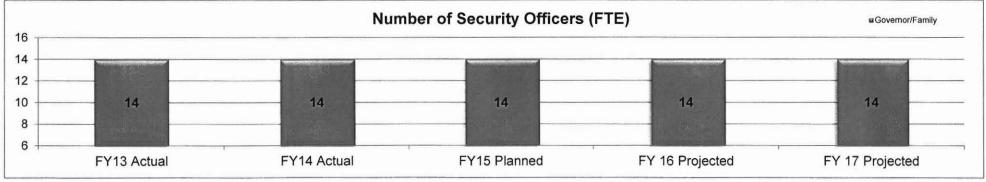
Program Name - Highway Patrol Governor's Security Division

Program is found in the following core budget(s):

7a. Provide an effectiveness measure.



7b. Provide an efficiency measure.



- 7c. Provide the number of clients/individuals served, if applicable.
- 7d. Provide a customer satisfaction measure, if available.

N/A

N/A

Department of Public Safety	
Program Name - Highway Patrol Missouri Information Analysis Center	
Program is found in the following core budget(s):	

1. What does this program do?

The Missouri Information Analysis Center (MIAC) serves as the main hub for the exchange of intelligence information for all investigative and narcotic units within the Patrol's Division of Drug and Crime Control and 9 troop headquarters, as well as city, county, state and federal law enforcement and administrative agencies. The division is the state of Missouri's 24/7 information center, which serves as the designated point of contact for access to information from local, state and federal agencies across the United States, as well as INTERPOL, an international information and investigation network. MIAC also serves as the public's collection point for information/tips/complaints received from citizens of the state in reference to criminal investigations, public health emergencies, homeland security issues, and natural disasters. In addition, the division is also the state of Missouri liaison between state public health agencies, federal disaster recovery entities, state disaster recovery agencies and other administrative agencies within state government.

The division provides the administration, support, and oversight for the Missouri Statewide Police Intelligence Network System (MoSPIN) that provides law enforcement officers the ability to enter and query intelligence information on subjects and events in a shared law enforcement secured database. This database is available to all law enforcement agencies in the state of Missouri, 24 hours a day, 7 days a week, through a secure web-based connection. The division provides the main analytical support to law enforcement on Homeland Security matters as well as other events or criminal activity such as homicides, robberies, burglaries, narcotics trafficking and the numerous reports of theft within the state of Missouri. The division also is in support of the Missouri Department of Corrections and the United States Marshal's Service in assisting with absconder/fugitive apprehension.

The division provides training and educational presentations for law enforcement officers and the public in a variety of areas where it has special expertise and knowledge. These areas range from analytical services provided by the division as well as the functioning of the Missouri Statewide Police Intelligence Network System and the integration of the services provided by other state agencies. This training would also include investigative techniques for officers in the investigation and protection against thefts of major interest to Missourians such as heavy equipment, industrial metal thefts, and agricultural thefts.

2. What is the authorization for this program, i.e., federal or state statute, etc.? (Include the federal program number, if applicable.)

Federal Department of Justice Report, Recommended Fusion Center Standards

3. Are there federal matching requirements? If yes, please explain.

No

4. Is this a federally mandated program? If yes, please explain.

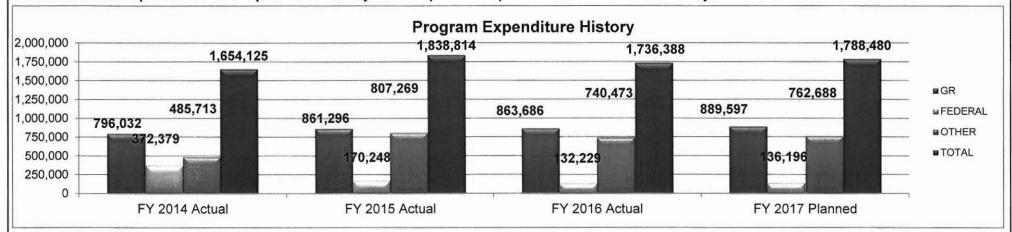
No

Department of Public Safety

Program Name - Highway Patrol Missouri Information Analysis Center

Program is found in the following core budget(s):

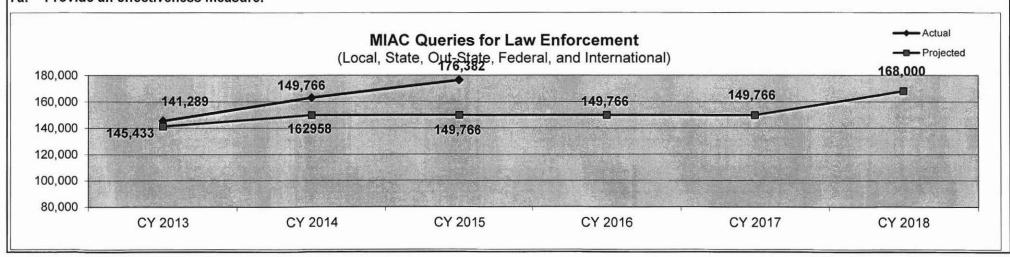
5. Provide actual expenditures for the prior three fiscal years and planned expenditures for the current fiscal year.



6. What are the sources of the "Other" funds?

Highway (0644), Criminal Records System (0671), and OASDHI (0702)

7a. Provide an effectiveness measure.

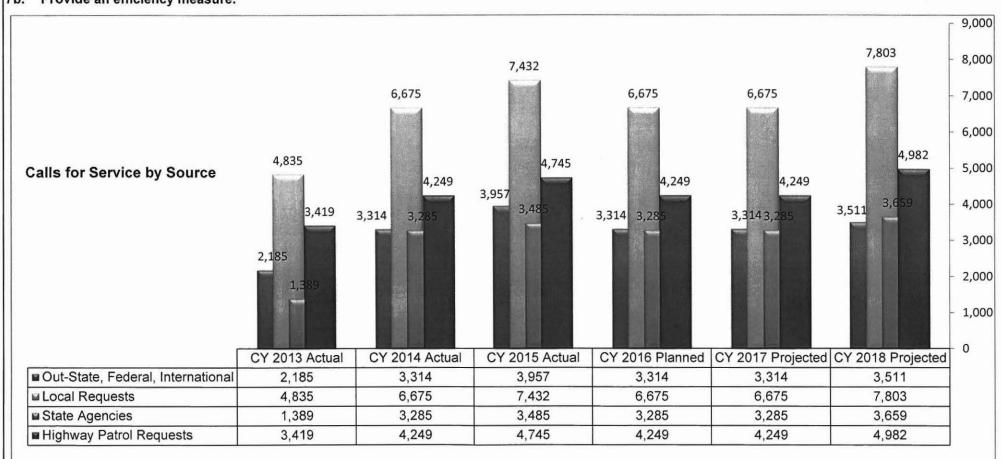


Department of Public Safety

Program Name - Highway Patrol Missouri Information Analysis Center

Program is found in the following core budget(s):

7b. Provide an efficiency measure.



Pro	gram Name - Highway Patrol Missouri Information Analysis Center gram is found in the following core budget(s):
7c.	Provide the number of clients/individuals served, if applicable.
	The division works with all 615 city police departments, 114 county sheriffs and prosecuting attorneys, federal and state law enforcement agencies located in the state of Missouri, as well as other states and Eastern/Western district United States attorneys.
7d.	Provide a customer satisfaction measure, if available.
	N/A

Department of Public Safety	
Program Name - Highway Patrol, Patrol Records Division	
Program is found in the following core budget(s):	

1. What does this program do?

The Patrol Records Division (formerly known as Traffic Division) collects, processes, and disseminates data, statistics, and reports pertaining to Missouri's motor vehicle traffic crash and alcohol and drug-related traffic offense experiences, as well as boating crashes investigated and arrests completed by the Missouri State Highway Patrol. The program is also responsible for providing training to statewide law enforcement, prosecutors, and court personnel on the requirements for reporting information to the Patrol relating to these topics. The program analyzes fatal traffic crashes to provide data to the National Highway Traffic Safety Administration's central computer file and maintains a liaison with Missouri county coroners and medical examiners in gathering information on alcohol/drug involvement in fatal crashes. The program also conducts performance reviews on the Highway Patrol's Uniform Citation Audit System in each of the Patrol's nine troops and assigns unique, sequential numbers to statewide law enforcement agencies for inclusion on Uniform Citations. Aditionally, the Patrol Records Division processes requests for copies of motor vehicle crash and boating accident reports/data and collects and deposits state revenues associated with the dissemination of these documents. Lastly, the Custodian of Records is housed within the Patrol Records Division and is responsible for the dissemination of records outside the agency within the guidelines set forth by the Missouri Sunshine Law. Federal grants that currently help support the Patrol Records Division include the Statewide Traffic Accident Records System (STARS) Information Maintenance Grant, Fatality Analysis Reporting System (FARS) Cooperative Agreement, Motor Carrier Safety Assistance Program (MCSAP) Commercial Vehicle Enforcement Traffic Records Improvement Project, DWI Tracking System (DWITS) Grant, the 405(c) Traffic Record Systems Improvement Grant and the U.S. Coast Guard Grant.

2. What is the authorization for this program, i.e., federal or state statute, etc.? (Include the federal program number, if applicable.)

Section 43.250, RSMo, requires every law enforcement officer who investigates a vehicle crash resulting in an injury to or death of a person or total property damage of five hundred dollars or more to one person to forward a copy of their vehicle accident investigative report to the Missouri State Highway Patrol (Patrol Records Division) within ten days from the date of the crash. Section 302.225, RSMo, requires every court having jurisdiction over offenses committed under sections 302.010 to 302.780, RSMo, or any other state law, county, or municipal ordinance regulating the operation of vehicles on highways to forward a record of any plea or finding of guilty of any person violating the aforementioned laws or ordinances. Section 302.225, RSMo, further requires the Highway Patrol to enter records relating to offenses involving alcohol, controlled substances, or drugs into the Missouri Uniform Law Enforcement System (MULES). Section 577.051, RSMo, requires courts to forward a record of the disposition of a court proceeding involving a violation of section 577.005 to 577.003, RSMo, or county or municipal ordinances involving alcohol or drug-related driving offenses for inclusion into MULES. Section 306.170, RSMo, requires any information compiled or otherwise available to the Missouri State Highway Patrol's Water Patrol Division pursuant to subsection 2 of section 306.140 (watercraft collision, accident, or other casualty to be filed with the Water Patrol Division) shall be transmitted to said official or agency of the United States.

3. Are there federal matching requirements? If yes, please explain.

Yes. The MCSAP Project Grant requires a 20% soft match. The match is currently covered by an established calculated cost for each commercial motor vehicle inspection completed by Highway Patrol enforcement personnel.

4. Is this a federally mandated program? If yes, please explain.

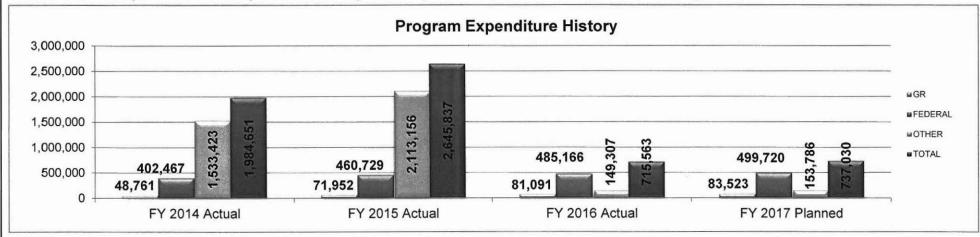
No

Department of Public Safety

Program Name - Highway Patrol, Patrol Records Division

Program is found in the following core budget(s):

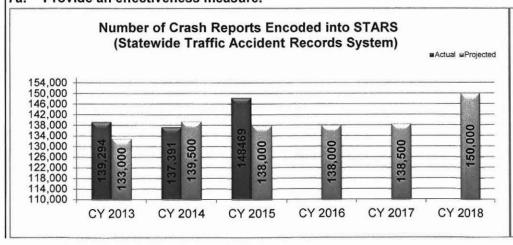
5. Provide actual expenditures for the prior three fiscal years and planned expenditures for the current fiscal year.

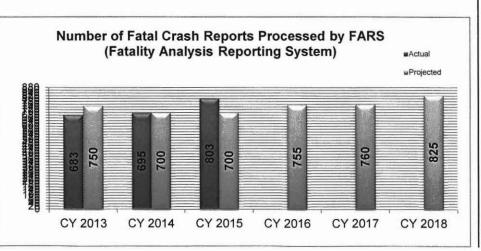


6. What are the sources of the "Other" funds?

Highway (0644), Traffic Records (0758), Criminal Records System (0671), OASDHI (0702), and MCHCP (0765)

7a. Provide an effectiveness measure.





PROGRAM DESCRIPTION

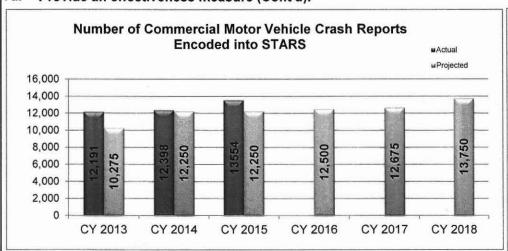
Department of Public Safety

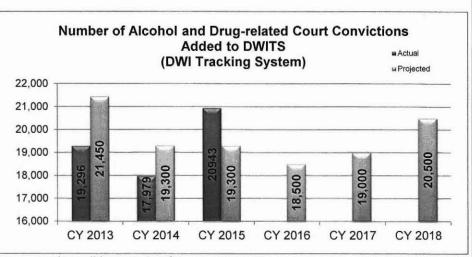
Program Name - Highway Patrol, Patrol Records Division

Program is found in the following core budget(s):

These reports are analyzed to improve road conditions and safety.

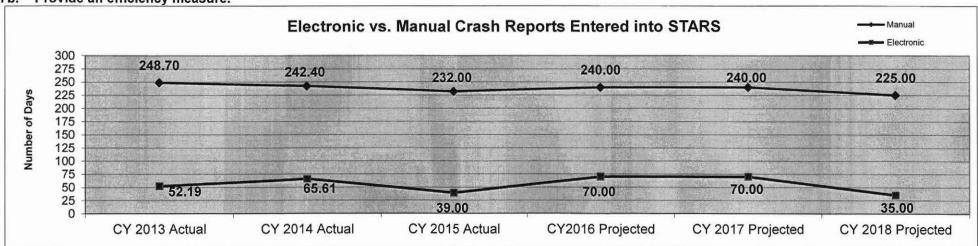
7a. Provide an effectiveness measure (Cont'd).





These reports are analyzed to improve road conditions and safety.

7b. Provide an efficiency measure.



PROGRAM DESCRIPTION

Department of Public Safety	
Program Name - Highway Patrol, Patrol Records Division	
Program is found in the following core budget(s):	
As this chart indicates, electronic submission is more efficient. The Patrol is working toward receiving more electronic submissions from agencies.	

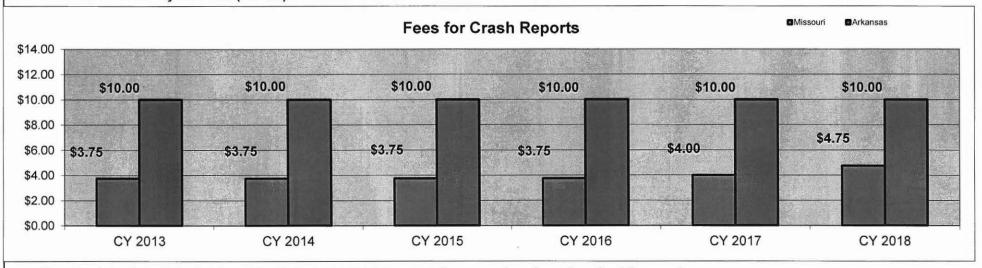
PROGRAM DESCRIPTION

Department of Public Safety

Program Name - Highway Patrol, Patrol Records Division

Program is found in the following core budget(s):

7b. Provide an efficiency measure (Cont'd).



Fees are based on state statute which allows recovery of expenses for research and copying of public records.

7c. Provide the number of clients/individuals served, if applicable.

Clients include, but are not limited to the U.S. Department of Transportation, Missouri law enforcement agencies, attorneys, insurance agencies, legislators, Missouri Department of Transportation, private corporations, citizens involved in motor vehicle crashes, and traffic safety advocates (i.e. MADD, National Safety Council, etc.).

7d. Provide a customer satisfaction measure, if available.

N/A

ublic Safety										
					Budget Unit	81520C				
ouri State High	way Patrol				Budget offic	010200				
		D	I#1812040		HB Section	8.110				
F REQUEST								<u>-</u> .	, 	
	2018 Budget	Request				FY 2018	Governor's	Recommend	lation	
	_	•	Total E							
0	0	0	0		PS	0	0	0	0	
126,000	0	271,000	397,000		EE	126,000	0	271,000	397,000	
. 0	0	. 0	. 0		PSD	0	0	0	. 0	
0	0	0	0		TRF	0	0	0	0	
126,000	0	271,000	397,000		Total	126,000	0	271,000	397,000	
0.00	0.00	0.00	0.00		FTE	0.00	0.00	0.00	0.00	
0	0	0	0		Est. Fringe	0	0	0	0	
ly to MoDOT, Hi	ighway Patrol,	and Conserv	ation.		budgeted dire	ctly to MoDOT	, Highway Pat	rol, and Cons	servation.	
ighway (0644)					Other Funds:	Highway (0644))			
ST CAN BE CA	ATEGORIZED	AS:								
w Legislation			1	lew Prog	ram		F	und Switch		
deral Mandate						_		Cost to Contin	iue	
R Pick-Up		_				_	Ε	quipment Re	placement	
y Plan		_		•		epair and Main			<u> </u>	
osts are required	d to maintain the	THIS PROGE ne Patrol's ai	RAM.							
	FREQUEST FY GR 0 126,000 0 0 126,000 0 0.00 0.00 0.00 0.00 0.00 0.00 0.	FY 2018 Budget GR Federal 0 0 126,000 0 0 0 0 0 126,000 0 126,000 0 0 0 0 126,000 0 0 0 0 udgeted in House Bill 5 excepty to MoDOT, Highway Patrol, ighway (0644) ST CAN BE CATEGORIZED W Legislation deral Mandate Pick-Up Y Plan S FUNDING NEEDED? PRONAL AUTHORIZATION FOR Tests are required to maintain the	FREQUEST FY 2018 Budget Request GR Federal Other 0 0 0 271,000 126,000 0 271,000 0 0 0 0 126,000 0 271,000 0.00 0.00 0.00 0 0 0 0 0.00 0 0 0 0	FY 2018 Budget Request GR	FY 2018 Budget Request GR Federal Other Total E 0 0 0 0 0 397,000 126,000 0 271,000 397,000 0 0 0 0 0 126,000 0 271,000 397,000 126,000 0 271,000 397,000 0.00 0.00 0.00 0 0 0 0 0 0 0 0 0 0	FREQUEST	FREQUEST	FREQUEST	FREQUEST	F FREQUEST FY 2018 Budget Request FY 2018 Budget Request FY 2018 Governor's Recommendation GR Federal Other Total E GR Federal Other Total GR GR Federal Other Total GR GR Federal Other Total GR Federal Other GR Federal Other Total E GR GR Federal Other GR Federal Other GR Federal Other Total E GR Federal Other GR GR Federal Other GR GR Federal Other GR GR GR GR GR GR GR G

Departm	ent - Public Safety			Budget Unit	81520C		_		
Division	- Missouri State High	way Patrol							
DI Name	- Aircraft Maintenanc	e	DI#1812040	HB Section	8.110				
4. DESC	RIBE THE DETAILED	ASSUMPTIONS US	ED TO DERIVE THE SP	ECIFIC REQUESTE	D AMOUNT.	(How did y	ou determine	that the requ	uested
number	of FTE were appropria	ate? From what sou	irce or standard did yo	u derive the reques	sted levels of	funding? V	Vere alternati	ives such as	
outsour	cing or automation co	nsidered? If based	on new legislation, doe	es request tie to TA	FP fiscal not	e? If not, ex	xplain why. [Detail which _I	portions of
the requ	<u>est are one-times and</u>	how those amounts	s were calculated.)						
Single e	ngine aircraft mainten	ance:		Multiengine :	airplane mair	tenance:			
92MP	Cessna 210	\$48,000		King Air C90	2MP	\$37,000)		
81MP	Cessna 182	\$4,000			Total Cost:	\$ 37,000	= (General Re	venue- one t	ime)
94MP	Cessna 182	\$65,000					(0101/1139)		
79 M P	Cessna 182	\$65,000							
	Total Cost:	\$182,000 (Highwa	y Fund - \$182,000 - one	e time)					
		(0644/14	130)						
						One time	Ongoing	Total	1
					Highway	\$196,000	\$75,000	\$271,000	
Helicopt	er Maintenance:				GR	\$51,000	\$75,000	\$126,000	
93MP	Bell 407	\$103,000						\$397,000	
90MP	Bell 206	\$75,000							•
	Total Cost:	\$178,000 (Highwa	ay Fund - \$14,000 one ti	me: \$75,000 - ongo	oing; GR - \$14	,000 - one t	ime; \$75,000	0 - ongoing)	
		(0644/14	130)		(0101/1139)				

NEW DECISION ITEM

RANK: _____10 ____ OF ____27 ____

Department - Public Safety	<u>-</u>	···-	В	udget Unit 2	31520C					
Division - Missouri State Highway Patrol DI Name - Aircraft Maintenance	D	l#1812040	Н	B Section _8	3.110					
5. BREAK DOWN THE REQUEST BY BUD										
Budget Object Class/Job Class	<u>G</u> R	GR	FED	FED	OTHER	OTHER	TOTAL	TOTAL	One-Time	
							0			
							0	0.0		
Total PS	0	0.0	0	0.0	0	0.0	0	0.0	0	
430 - Equipment Repair and Maintenance	126,000				271,000		397,000		247,000	
Total EE	126,000	_	0	_	271,000	_	397,000	,	247,000	
Program Distributions							0			
Total PSD	0	_	0	_	0	_	0		0	
Transfers										
Total TRF	0	_	0	-	0	_	0		0	
Grand Total	126,000	0.0	0	0.0	271,000	0.0	397,000	0.0	247,000	

RANK: 10 OF 27

Department - Public Safety				Budget Unit	81520C					
Division - Missouri State Highway Patrol					2.112					
DI Name - Aircraft Maintenance		DI#1812040		HB Section	8.110					
	Gov Rec	Gov Rec	Gov Rec	Gov Rec	Gov Rec	Gov Rec	Gov Rec	Gov Rec	Gov Rec	
	GR	GR	FED	FED	OTHER	OTHER	TOTAL	TOTAL	One-Time	
Budget Object Class/Job Class	DOLLARS	FTE	DOLLARS	FTE	DOLLARS	FTE	DOLLARS	FTE	DOLLARS	E
							0			
Total DC		0.0		0.0		- 00	0	0.0		
Total PS	0	0.0	0	0.0	0	0.0	0	0.0	0	
							0			
							0			
							0			
430 - Equipment Repair and Maintenance	126,000			_	271,000		397,000			
Total EE	126,000		C)	271,000		397,000		0	
Program Distributions							0			
Total PSD				<u> </u>	0		<u>o</u>		0	
									•	
Transfers				_						
Total TRF	0		C		0		0	·	0	
Grand Total	126,000	0.0		0.0	271,000	0.0	397,000	0.0	0	

RANK: 10 OF 27

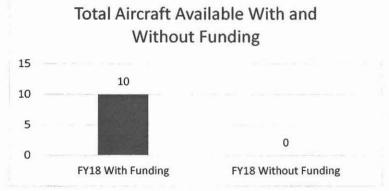
Department - Public Safety Division - Missouri State Highway Patrol DI Name - Aircraft Maintenance DI#1812040 Budget Unit 81520C

HB Section 8.110

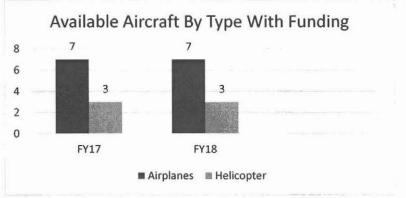
6b.

6. PERFORMANCE MEASURES (If new decision item has an associated core, separately identify projected performance with & without additional





Provide an efficiency measure.



6c. Provide the number of clients/individuals served, if

N/A

6d. Provide a customer satisfaction measure, if

N/A

7. STRATEGIES TO ACHIEVE THE PERFORMANCE MEASUREMENT TARGETS:

The aircraft maintenance will be completed by Patrol aircraft mechanics or coordinated by Patrol aircraft mechanics through an appropriate maintenance facility, as needed. Vendors will be selected in compliance with Missouri state purchasing regulations.

MISSOURI DEPARTMENT OF PUB	LIC SAFET	Y					DECISION ITI	EM DETAIL	
Budget Unit	FY 2016	FY 2016	FY 2017	FY 2017	FY 2018	FY 2018	FY 2018	FY 2018	
Decision Item	ACTUAL	ACTUAL	BUDGET	BUDGET	DEPT REQ	DEPT REQ	GOV REC	GOV REC	
Budget Object Class	DOLLAR	FTE	DOLLAR	FTE	DOLLAR	FTE	DOLLAR	FTE	
SHP ENFORCEMENT					-				
Aircraft Maintenance - 1812040									
M&R SERVICES	0	0.00	0	0.00	397,000	0.00	397,000	0.00	
TOTAL - EE	0	0.00	0	0.00	397,000	0.00	397,000	0.00	
GRAND TOTAL	\$0	0.00	\$0	0.00	\$397,000	0.00	\$397,000	0.00	
GENERAL REVENUE	\$0	0.00	`\$ 0	0.00	\$126,000	0.00	\$126,000	0.00	
FEDERAL FUNDS	\$0	0.00	\$0	0.00	\$0	0.00	\$0	0.00	
OTHER FUNDS	\$0	0.00	\$0	0.00	\$271,000	0.00	\$271.000	0.00	

15

27

RANK:

Department -						Budget Unit	81520C				<u> </u>
	souri State Higl				<u>_</u>						
DI Name - Bal	listic Vest/Unifo	rm Allov	wance Inc	rease D	<u>l# 1812041</u>						
1. AMOUNT C	OF REQUEST										
		FY 201	8 Budget	Request			FY 2018	3 Governor's	Recommend	lation	
	GR		ederal	Other	Total	E	GR	Federal	Other	Total E	<u> </u>
PS		0	0	0	0	PS -	0	0	0	0	
EE		0	0	0	0	EE	24,800	0	276,400	301,200	
PSD		0	0	0	0	PSD	0	0	0	0	
TRF		0	0	0	0	TRF _	0	0	0	0	
Total		0	0	0	0	Total	24,800	0	276,400	301,200	
FTE	0	.00	0.00	0.00	0.00	FTE	0.00	0.00	0.00	0.00	
Est. Fringe		0	0	0	0	Est. Fringe	0	0		0	
Note: Fringes	budgeted in Hou	ise Bill 5	except for	certain fringe	s	Note: Fringes	budgeted in H	House Bill 5 ex	cept for certa	in fringes	
budgeted direc	tly to MoDOT, H	ighway F	Patrol, and	Conservation)	budgeted direc	ctly to MoDOT	, Highway Pa	trol, and Cons	servation.	
Other Funds:	Highway Fund	(0644) G	aming Fund	d (0286)		Other Funds:	Highway Fund	(0644) Gaming	Fund (0286)		
2. THIS REQU	EST CAN BE C	ATEGOR	RIZED AS:								
	New Legislation	on				New Program		F	und Switch		
	Federal Mand	ate				Program Expansion	_		Cost to Contin	ue	
	GR Pick-Up			_		Space Request	_	X	Equipment Re	placement	
	Pay Plan			_		Other:					
3. WHY IS TH	IIS FUNDING NE	EDED?	PROVID	E AN EXPLAI	NATION FO	R ITEMS CHECKED IN #2.	INCLUDE T	HE FEDERAL	OR STATE S	STATUTORY	OR
CONSTITUTIO	ONAL AUTHORI	ZATION	FOR THIS	PROGRAM	•						
Since 2004, ecost of these vexceeds the athe lack of funthe cost of dutnecessary to which in turn r	ach Patrol memb vests has increas llotted \$500, the ds created by inc ty uniforms has s maintain the effic maintains the rich	per and C sed signi officer m creased seen a 61 acy of the tradition	Commercia ficantly over nust pay the uniform co 1% increase the ballistic on and profe	al Vehicle Offi er that time, we see balance with sts. The last se, while the covest program essional appe	cer has bee with the aver th personal to increase (fr costs of foot thereby en earance of o	n allowed \$500 annually, on age cost of vests purchased unds or utilize funds from thom \$600 to \$800) to the unifuear and hats have increase suring maximum officer safeur officers.	a five year ro I now being \$i leir uniform all form allowand ed 55% and 4 ety; and to con	otating cycle, t 813. When th lowance. Using the for member 2% respective ntinue the acq	o replace thei e purchase a ng uniform allo s occurred in ely. Additiona uisition of higl	r ballistic ves mount of the owance funds 2007. Since I ongoing fun n quality unifo	t. The vest magnifies that time ds are orms,

RANK:	15	27	'	<u>.</u>
Department - Public Safety		Budget Unit	81520C	
Division - Missouri State Highway Patrol	-			-
DI Name - Ballistic Vest/Uniform Allowance Increase DI# 181204	Ī			
4. DESCRIBE THE DETAILED ASSUMPTIONS USED TO DERIVE THE	SPECIFIC I	REQUESTED A	MOUNT. (Ho	ow did you determine that the requested number
of FTE were appropriate? From what source or standard did you der				
automation considered? If based on new legislation, does request times and how those amounts were calculated.)	e to TAFF II		iot, explain w	one.
Ballistic Vest Allowance Increase (5 year rotation):	Number	Cost	Total Cost	Fund
Uniformed Members	205	\$300	\$41,000	Highway
Non-uniformed Members	21	\$300	\$4,200	General Revenue
Gaming Division	25	\$300	\$5,000	Gaming
			\$50,200	<u>-</u>
Huifarm Allowance Increase	Number	Cost	Total Cost	<u>Fund</u>
Uniform Allowance Increase: Uniformed Members	1024	<u>Cost</u> \$200	\$204,800	Highway
	1024	\$200 \$200	\$204,800 \$20,600	General Revenue
Non-uniformed Members	128	\$200 \$200	•	Gaming
Gaming Division	120	\$200	\$25,600 \$251,000	= Gaining
	Tota	al Annual Cost	: \$301,200	
Total Annual Cost by Fund: Highway - \$245,800 (0644/1430) General	Revenue (0101/1139) - \$ 2	4,800 Gamii	ng (0286/1647)- \$31,000

RANK	: 15	27	

Department - Public Safety				Budget Unit	81520C				
Division - Missouri State Highway Patrol									
DI Name - Ballistic Vest/Uniform Allowance In	ncrease	DI# 1812041							
E DDEAK DOWN THE DECLICAT BY DUDGE	T OR IECT C	LACC IOD	CLACC AND	FUND COUR	CE IDENTIE	V ONE TIME	COSTS		
5. BREAK DOWN THE REQUEST BY BUDGE	Dept Req	Dept Req	Dept Req	Dept Req	Dept Req	Dept Req	Dept Req	Dept Req	Dept Req
	GR	GR	FED	FED	OTHER	OTHER	TOTAL	TOTAL	One-Time
Budget Object Class/Job Class	DOLLARS	FTE	DOLLARS	FTE	DOLLARS	FTE	DOLLARS	FTE	DOLLARS
								0.0	
							0	0.0	
Total PS	0	0.0	0	0.0	0	0.0	0	0.0	0
							0		
			•				0		
590 - Law Enforcement Equipment			0				0	,	
Total EE	U		U		U		O		0
Program Distributions							0		
Total PSD							<u>0</u>	•	
	J		· ·		J		J		J
Transfers									
Total TRF	0	•			0			,	0
Grand Total	0	0.0	0	0.0	0	0.0	0	0.0	0

			RANK:	15	27					
Department - P	ublic Safety				Budget Unit	81520C				
Division - Miss	ouri State Highway Patrol			•	J		•			
DI Name - Balli	stic Vest/Uniform Allowance	Increase	DI# 1812041	<u>-</u>						
		Gov Rec	Gov Rec	Gov Rec	Gov Rec	Gov Rec	Gov Rec	Gov Rec	Gov Rec	Gov Rec
		GR	GR	FED	FED	OTHER	OTHER	TOTAL	TOTAL	One-Time
Budget Object	Class/Job Class	DOLLARS	FTE	DOLLARS	FTE	<u>D</u> OLLARS	FTE	DOLLARS	FTE	DOLLARS
								0	0.0	
Total PS		0	0.0	0	0.0	0	0.0	0	0.0 0.0	
590 - Law Enfor	cement Equipment	24,800				276,400		301,200		
Total EË		24,800		0		276,400	•	301,200		
Program Distrib	utions							0		
Total PSD		0		0		0	•	<u>0</u>		
Transfers										
Total TRF		0		0		0		0		(
Grand Total		24,800	0.0	0	0.0	276,400	0.0	301,200	0.0	
6. PERFORMA	NCE MEASURES (If new dec	ision item has	an associat	ted core, sepa	arately identi	fy projected	performance	with & witho	out addition	al funding.)
6a.	Provide an effectiveness	measure.				6b.	Provide an	efficiency	measure.	
	NI/A						NI/A			
	N/A						N/A			
6c.	Provide the number of c	lients/individ	uals served	d, if applicat	ole.	6d.	Provide a cavailable.	customer sa	atisfaction	measure, i
	N/A						N/A			
7. STRATEGIE	S TO ACHIEVE THE PERFO	RMANCE MEAS	SUREMENT	TARGETS:						
State purchasir	ng rules and contracts will be u	ised to obtain th	nese items.							

MISSOURI DEPARTMENT OF PUB	LIC SAFET	1	_				DECISION ITE	EM DETAIL
Budget Unit	FY 2016	FY 2016	FY 2017	FY 2017	FY 2018	FY 2018	FY 2018	FY 2018
Decision Item	ACTUAL	ACTUAL	BUDGET	BUDGET	DEPT REQ	DEPT REQ	GOV REC	GOV REC
Budget Object Class	DOLLAR	FTE	DOLLAR	FTE	DOLLAR	FTE	DOLLAR	FTE
SHP ENFORCEMENT								
Uniform/Vest Allowance Increas - 1812041								
OTHER EQUIPMENT	0	0.00	0	0.00	0	0.00	301,200	0.00
TOTAL - EE	0	0.00	0	0.00	0	0.00	301,200	0.00
GRAND TOTAL	\$0	0.00	\$0	0.00	\$0	0.00	\$301,200	0.00
GENERAL REVENUE	\$0	0.00	\$0	0.00	\$0	0.00	\$24,800	0.00
FEDERAL FUNDS	\$0	0.00	\$0	0.00	\$0	0.00	\$0	0.00
OTHER FUNDS	\$0	0.00	\$0	0.00	\$0	0.00	\$276,400	0.00

				RANK: _	6	OF	27				
Department	- Public Safety		<u> </u>			Budget Unit	81520C				
	issouri State Hig	hway Patrol									
	rug and Crime C			DI#1812043		HB Section	08.095				
4 ABSOLINIT	OF REQUEST									 -	
1. AIVIOUNT							F)/ 00//				
		Y 2018 Budget	-	T.4-1 F	_			B Governor's			•
-	GR	Federal	Other	TotalE	=	De	GR 0	Federal	Other	TotalE	,
PS	0	ŭ	0	0		PS FF	_	0	0	0	
EE	1,000,000	0	0	1,000,000		EE	1,000,000	0	0	1,000,000	
PSD	0	0	0	0		PSD	0	0	0	0	
TRF -	0	0	0	0		TRF	0	0	0	0	
Total =	1,000,000	0	0	1,000,000		Total	1,000,000	0	0	1,000,000	
FTE	0.00	0.00	0.00	0.00		FTE	0.00	0.00	0.00	0.00	
Est. Fringe	0	0 1	0	0		Est. Fringe	0 1	0 [0	0	
	s budgeted in Ho	use Bill 5 exce	ot for certain	fringes		Note: Fringes	budgeted in F	House Bill 5 e.	xcept for cert	tain fringes	
budgeted dire	ectly to MoDOT,	Highway Patrol,	and Conser	rvation.		budgeted dire	ctly to MoDOT	Г, Highway Pa	trol, and Cor	servation.	
Other Funds:	:					Other Funds:					
2. THIS REQ	UEST CAN BE	CATEGORIZED	AS:			-				,,,,,,,,,,,,,,,,,,,,,,,,,,,,,,,,,,,,,,,	
	New Legislation			ľ	New Prog	ram		1	Fund Switch		
	Federal Mandate)		F	Program I	Expansion	_		Cost to Conti	nue	
	GR Pick-Up				Space Re	quest			Equipment R	eplacement	
	Pay Plan			X	Other:						
2 MILLY IC T	THE FUNDING A	IEEDED2 DD6	WIDE AN E	VDI ANATION	EOR ITE	MS CHECKED I	N #2 INCLUE	SE THE FEDE	DAL OB CT	ATE STATUT	ODV OD
	IONAL AUTHOR				FORTIE	INIS CHECKED I	N #2. INCLUL	DE THE FEDE	RAL OR ST	AIESIAIUN	JKT UK
	 										
relevant tha These fund jurisdictiona	an officers' use of s will be used, in al, ongoing appro	force and subs part, to fund tra ach will be utiliz	sequent inversining that with the sequent in the se	stigations. Ad ill enhance invertee the inve	ditionally, estigators d local ag	or professionalism sex crimes and l s' abilities in these encies. Further, well as replacing	numan trafficki e areas. With the Division of	ing investigation regard to sex Drug and Cri	ons present on crimes and h	very specific ch numan traffickir	nallenges. ng, a multi-

RANK:	6	OF	27	
			•	

Department - Public Safety

Division - Missouri State Highway Patrol

DI Name - Drug and Crime Control

DI#1812043

Budget Unit 81520C

HB Section 08.095

4. DESCRIBE THE DETAILED ASSUMPTIONS USED TO DERIVE THE SPECIFIC REQUESTED AMOUNT. (How did you determine that the requested number of FTE were appropriate? From what source or standard did you derive the requested levels of funding? Were alternatives such as outsourcing or automation considered? If based on new legislation, does request tie to TAFP fiscal note? If not, explain why. Detail which portions of the request are one-times and how those amounts were calculated.)

This funding will be utilized to address training needs and purchase the equipment mentioned above. The level of funding for each category will vary from year to year, but the requested amount is necessary to maintain each category on an ongoing basis. (0101/1139)

DODGE: ODGEO	1 CLA33, 3	OB CLASS, A	ND FUND 3C			IME COSTS.			
Dept Req	Dept Req	Dept Req	Dept Req	Dept Req	Dept Req	Dept Req	Dept Req	Dept Req	
GR	GR	FED	FED	OTHER	OTHER	TOTAL	TOTAL	One-Time	
DOLLARS	FTE	DOLLARS	FTE	DOLLARS	FTE	DOLLARS	FTE	DOLLARS	Ε
						0			
		. <u></u>				0	0.0		
0	0.0	0	0.0	0	0.0	0	0.0	0	
1.000.000	0					1.000.000			
.,,	_					0			
						0			
1,000,000		0		0		1,000,000		0	
•						0			
0		0		0	•	0		0	
0		0		0	•	0		0	
1,000,000	0.0	0	0.0	0	0.0	1,000,000	0.0	0	
	Dept Req GR DOLLARS 0 1,000,000 1,000,000	Dept Req	Dept Req	Dept Req	Dept Req	Dept Req OTHER OTHER OTHER OTHER OTHER DOLLARS FTE DOLLARS <th< td=""><td> Dept Req</td><td> Dept Req</td><td> Dept Req</td></th<>	Dept Req	Dept Req	Dept Req

RANK: 6 OF 27

Department - Public Safety				Budget Unit	81520C	'				
Division - Missouri State Highway Patrol DI Name - Drug and Crime Control		DI#1812043		HB Section	08.095					
Budget Object Class/Job Class	Gov Rec GR DOLLARS	Gov Rec GR FTE	Gov Rec FED DOLLARS	Gov Rec FED FTE	Gov Rec OTHER DOLLARS	Gov Rec OTHER FTE	Gov Rec TOTAL DOLLARS	Gov Rec TOTAL FTE	Gov Rec One-Time DOLLARS	E
							0	0.0		
Total PS	0	0.0	0	0.0	0	0.0	0	0.0	0	
590 Other Equipment	1,000,000						1,000,000			
Total EE	1,000,000		0	Ī	0		1,000,000		0	
Program Distributions Total PSD	0		0	ī	0		<u>0</u>		0	
Transfers Total TRF			0	,	0		0		0	
Grand Total	1,000,000	0.0	0	0.0	0	0.0	1,000,000	0.0	0	

OF 27

RANK: ____6

ivision - Missouri State Highway Patrol I Name - Drug and Crime Control Di#1812043 HB Section 08.095 PERFORMANCE MEASURES (If new decision item has an associated core, separately identify projected performance with & without additional unding.) 6a. Provide an effectiveness measure. 6b. Provide an efficiency measure. N/A N/A 6c. Provide the number of clients/individuals served, if applicable. N/A N/A N/A	epartme	nt - Public Safety	Budget Unit	81520C
PERFORMANCE MEASURES (If new decision item has an associated core, separately identify projected performance with & without additional inding.) 6a. Provide an effectiveness measure. 6b. Provide an efficiency measure. N/A N/A 6c. Provide the number of clients/individuals served, if applicable. 6d. Provide a customer satisfaction measure, if available.	vision -	Missouri State Highway Patrol		
6a. Provide an effectiveness measure. 6b. Provide an efficiency measure. N/A N/A 6c. Provide the number of clients/individuals served, if applicable. 6d. Provide a customer satisfaction measure, if available.	Name -	Drug and Crime Control DI#1812043	HB Section	08.095
N/A 6c. Provide the number of clients/individuals served, if applicable. 6d. Provide a customer satisfaction measure, if available.		•	iated core, separately id	dentify projected performance with & without additional
6c. Provide the number of clients/individuals served, if 6d. Provide a customer satisfaction measure, if applicable.	6a.	Provide an effectiveness measure.	6b.	Provide an efficiency measure.
applicable. available.		N/A		N/A
N/A	6c.	•	6d.	•
		N/A		N/A
			····	
	State pure	chasing contracts and rules will be used to secure the needed equip	pment and fund multi-jurisc	lictional training.
. STRATEGIES TO ACHIEVE THE PERFORMANCE MEASUREMENT TARGETS: State purchasing contracts and rules will be used to secure the needed equipment and fund multi-jurisdictional training.				

MISSOURI DEPARTMENT OF PUBLIC SAFETY **DECISION ITEM DETAIL Budget Unit** FY 2016 FY 2016 FY 2017 FY 2017 FY 2018 FY 2018 FY 2018 FY 2018 **ACTUAL Decision Item** ACTUAL **BUDGET** BUDGET **DEPT REQ DEPT REQ GOV REC GOV REC** DOLLAR FTE DOLLAR FTE DOLLAR FTE **DOLLAR Budget Object Class** FTE SHP ENFORCEMENT Drug and Crime Control - 1812043 OTHER EQUIPMENT 0.00 0 0.00 0 0 0.00 1,000,000 0.00 TOTAL - EE 0 0.00 0 0.00 0 0.00 1,000,000 0.00 **GRAND TOTAL** \$0 0.00 \$0 0.00 \$0 0.00 \$1,000,000 0.00 **GENERAL REVENUE** \$0 0.00 \$0 0.00 \$0 0.00 \$1,000,000 0.00 **FEDERAL FUNDS** \$0 0.00 \$0 0.00 \$0 0.00 \$0 0.00 OTHER FUNDS \$0 0.00 \$0 0.00 \$0 0.00 \$0 0.00

OF

RANK:

	nt - Public Safety Missouri State Hig	hway Batrol			Budget Unit	81520C	•			
	Patrol Records Di			l#1812047	HB Section	08.095				
AMOU	NT OF REQUEST									
	F`	7 2018 Budget	Request			FY 2018	Governor's	Recommend	dation	
	GR	Federal	Other	Total	=	GR	Federal Property of the Proper	Other	Total	Ε
PS	0	0	0	0	PS	0	0	92,973	92,973	
E	0	0	. 0	0	EE	0	0	22,361	22,361	
PSD	0	0	0	0	PSD	0	0	0	0	
RF	0	0	0	0	TRF	0	0	0	0	
otal	0	0	0		Total	0	0	115,334	115,334	
TE	0.00	0.00	0.00	0.00	FTE	0.00	0.00	3.00	3.00	
st. Fring	e 0	0	0	0	Est. Fringe	0	0	81,454	81,454	
	ges budgeted in Ho	•				s budgeted in F		•	-	
ıdgeted (directly to MoDOT, I	Highway Patrol,	and Conserv	ration.	budgeted dire	ectly to MoDOT	, Highway Pa	trol, and Cons	servation.	
ther Fun	ds:				Other Funds:	Highway (0644))			
. THIS R	QUEST CAN BE	ATEGORIZED	AS:							
	New Legislation				New Program	_		Fund Switch		
				Program Expansion						
				Space Request			Equipment Re	eplacement		
	Pay Plan		_		Other:					

Since 2008, the Patrol Records Division has seen a 165% increase in the number of requests processed for motor vehicle crash report copies. To ensure compliance with the Driver's Privacy Protection Act (DPPA), processing these requests is more time and labor intensive. Additionally, crashes requiring a reconstruction or technical investigation have been changed, resulting in a 207% increase in the number of reconstructions reports and a 197% increase in the photographs received by the division. At present time, the Patrol Accident Records Section is processing March 2016 motor vehicle crash reports (3 month backlog) and the Non-Patrol Accident Records Section is processing December 2016 crash reports (9 month backlog) from local law enforcement agencies. If these two sections were up-to-date, they would be processing July 2016 Patrol crash reports and June/July 2016 local agency crash reports.

RANK:	OF

Department - Public Safety		Budget Unit	81520C	
Division - Missouri State Highway Patrol				
DI Name - Patrol Records Division FTE	DI#1812047	HB Section	08.095	

4. DESCRIBE THE DETAILED ASSUMPTIONS USED TO DERIVE THE SPECIFIC REQUESTED AMOUNT. (How did you determine that the requested number of FTE were appropriate? From what source or standard did you derive the requested levels of funding? Were alternatives such as outsourcing or automation considered? If based on new legislation, does request tie to TAFP fiscal note? If not, explain why. Detail which portions of the request are one-times and how those amounts were calculated.)

A thorough assessment of the workload assigned to and completed by the Patrol and Non-Patrol Crash Records Sections determined three FTE are necessary to ensure effective and efficient service to our customers and the citizens of Missouri.

Three Quality Control Clerk II positions assigned under the Patrol Records Division (PRD) and funded at \$92,973 (Highway Fund-ongoing), plus \$20,421 EE (Highway Fund-one time) to provide for office equipment and related start up expense and \$1,950 (Highway Fund-ongoing) for phone/office related annual expenses. PS Fund 0644/1136 and EE Fund 0644/1430.

	Dept Req	Dept Req	Dept Req	Dept Req	Dept Req	Dept Req	IME COSTS. Dept Req	Dept Req	Dept Req	
	GR	GR	FED	FED	OTHER	OTHER	TOTAL	TOTAL	One-Time	
Budget Object Class/Job Class	DOLLARS	FTE	DOLLARS	FTE	DOLLARS	FTE	DOLLARS	FTE	DOLLARS	E
100- Wages Qual. Control Clk II V00974								0.0		
Total PS	0	0.0	0	0.0	0	0.0	0 0	0.0	0	
580 - Office Equipment 480 - Computer Equipment 340 - Recurring (Phone/Office)										
Total EE	U		0		U		U		0	
Program Distributions Total PSD	0		0		0		<u>0</u>		0	
Transfers Total TRF	0		0		0		0		0	
Grand Total	0	0.0	0	0.0	0	0.0	0	0.0	<u>_</u>	

RANK:	C)F	

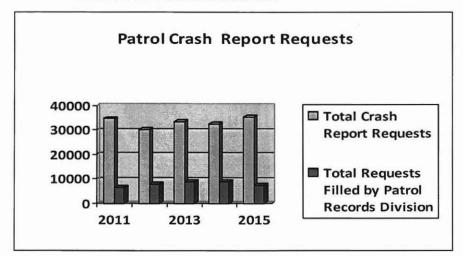
Department - Public Safety				Budget Unit	81520C	• • • •				
Division - Missouri State Highway Patrol DI Name - Patrol Records Division FTE		DI#1812047		HB Section	08.095					
Budget Object Class/Job Class	Gov Rec GR DOLLARS	Gov Rec GR FTE	Gov Rec FED DOLLARS	Gov Rec FED FTE	Gov Rec OTHER DOLLARS	Gov Rec OTHER FTE	Gov Rec TOTAL DOLLARS	Gov Rec TOTAL FTE	Gov Rec One-Time DOLLARS	E
100- Wages Qual. Control Clk II V00974				<u> </u>	92,973	3.0		3.0		
Total PS	0	0.0	0	0.0	92,973	3.0	92,973	3.0	0	
580 - Office Equipment 480 - Computer Equipment 340 - Recurring (Phone/Office)				_	10,823 9,598 1,940		10,823 9,598 1,940		10,823 9,598	
Total EE	0		0		22,361		22,361		20,421	
Program Distributions Total PSD	0		0	-	0		0 0		0	
Transfers Total TRF	0		0	ī	0		0		0	
Grand Total		0.0		0.0	115,334	3.0	115,334	3.0	20,421	

RANK:	OF
IVAINI.	OI .

Department - Public Safety		Budget Unit	81520C
Division - Missouri State Highway Patrol			,
DI Name - Patrol Records Division FTE	DI#1812047	HB Section	08.095

6. PERFORMANCE MEASURES (If new decision item has an associated core, separately identify projected performance with & without additional funding.)

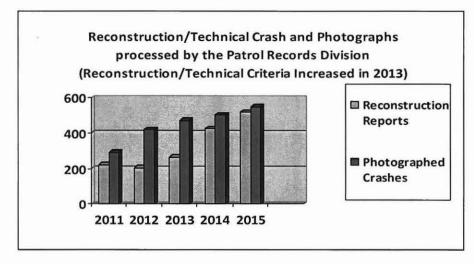
6a. Provide an effectiveness measure.



 Provide the number of clients/individuals served, if applicable.

N/A

6b. Provide an efficiency measure.



6d. Provide a customer satisfaction measure, if available.

N/A

7. STRATEGIES TO ACHIEVE THE PERFORMANCE MEASUREMENT TARGETS:

On July 15, 2014, the Patrol implemented new record dissemination procedures in order to achieve compliance with the federal Driver's Privacy Protection Act (DPPA). The impact of the DPPA has been significant and will continue to grow. The addition of three full-time employee positions to the division's current workforce allocation to assist with this endeavor will aid in working to reduce backlogs and reduce the time needed to process requests.

MISSOURI DEPARTMENT OF PUBLIC SAFETY

DECISION ITEM DETAIL

Budget Unit	FY 2016	FY 2016	FY 2017	FY 2017	FY 2018	FY 2018	FY 2018	FY 2018
Decision Item	ACTUAL	ACTUAL	BUDGET	BUDGET	DEPT REQ	DEPT REQ	GOV REC	GOV REC
Budget Object Class	DOLLAR	FTE	DOLLAR	FTE	DOLLAR	FTE	DOLLAR	FTE
SHP ENFORCEMENT							*	
Patrol Records Division FTE - 1812047								
QUALITY CONTROL CLERK II	(0.00	0	0.00	0	0.00	92,973	3.00
TOTAL - PS	(0.00	0	0.00	0	0.00	92,973	3.00
COMMUNICATION SERV & SUPP	(0.00	0	0.00	0	0.00	1,940	0.00
COMPUTER EQUIPMENT	(0.00	0	0.00	0	0.00	9,598	0.00
OFFICE EQUIPMENT	(0.00	0	0.00	0	0.00	10,823	0.00
TOTAL - EE	C	0.00	0	0.00	0	0.00	22,361	0.00
GRAND TOTAL	\$0	0.00	\$0	0.00	\$0	0.00	\$115,334	3.00
GENERAL REVENUE	\$(0.00	\$0	0.00	\$0	0.00	\$0	0.00
FEDERAL FUNDS	\$0	0.00	\$0	0.00	\$0	0.00	\$0	0.00
OTHER FUNDS	\$0	0.00	\$0	0.00	\$0	0.00	\$115,334	3.00

					RANK:	14	OF	27				
Departmer	nt - Public Safet	/		<u></u>	<u></u>		Budget Unit	81520C				<u> </u>
	Missouri State H		Patrol				J					
	Troop E Eviden			m D	l#1812048		HB Section	08.095				
1. AMOUN	NT OF REQUEST	-										
		FY 2018	Budget I	Request				FY 2018	B Governor's	Recommend	lation	
	GR	Fed	_	Other	Total	Ε		GR	Federal	Other	Total	Ε
PS		0	0	0	0		PS	0	0	0	0	-
EE		0	0	0	0		EE	0	0	45,733	45,733	
PSD		0	0	0	0		PSD	0	0	0	0	
TRF		0	0	0	0		TRF	0	0	0	0	
Total		0	0	0	0		Total	0	0	45,733	45,733	- =
FTE	0.	00	0.00	0.00	0.00		FTE	0.00	0.00	0.00	0.00)
Est. Fringe	e	0	0	0	0		Est. Fringe	0	0	0		Л
	ges budgeted in I	House Bill	5 excep	t for certain fi	ringes			s budgeted in H	House Bill 5 e	cept for certa	ain fringes	7
budgeted c	directly to MoDOT	, Highwa	y Patrol,	and Conserv	ation.		budgeted dire	ectly to MoDOT	^r , Highway Pa	trol, and Cons	servation.	
Other Fund	ds: Highway (064	4)					Other Funds:					
2. THIS RE	QUEST CAN BE	CATEG	ORIZED	AS:								
	_ New Legislation	n		_		New Prog	ıram	_		Fund Switch		
	Federal Manda	te		_		_	Expansion	_		Cost to Contin	iue	
	_GR Pick-Up			_	<u></u>	Space Re	•	_	l	Equipment Re	placement	
-	_ Pay Plan			_	X	Other:	New equipme	ent purchase				_
	THIS FUNDING					N FOR ITE	MS CHECKED I	N #2. INCLUE	E THE FEDE	RAL OR STA	TE STATU	ITORY OR
will allow for	nt evidence stora or more efficient ng as much or m	use of the	current	available floo	r space. Tl	nese propo	osed units are mo	ovable and, wh	en closed, tak	e up less spa	ice than sta	nce storage units andard shelves

RANK:	14	Ol	=	27

Department - Public Safety		Budget Unit 81520C	
Division - Missouri State Highway Patrol			
DI Name - Troop E Evidence Storage System	DI#1812048	HB Section <u>08.095</u>	

4. DESCRIBE THE DETAILED ASSUMPTIONS USED TO DERIVE THE SPECIFIC REQUESTED AMOUNT. (How did you determine that the requested number of FTE were appropriate? From what source or standard did you derive the requested levels of funding? Were alternatives such as outsourcing or automation considered? If based on new legislation, does request tie to TAFP fiscal note? If not, explain why. Detail which portions of the request are one-times and how those amounts were calculated.)

The requested funding level is based on a bid proposal from Bradford Systems, which includes diagrams. drawings, material, labor and costs. Fund 0644/1430.

5. BREAK DOWN THE REQUEST BY B	<u>UDGET OBJEC</u>					ITIFY ONE-T	<u>'IME COSTS.</u>			
	Dept Req	Dept Req	Dept Req	Dept Req	Dept Req	Dept Req	Dept Req	Dept Req	Dept Req	
	GR	GR	FED	FED	OTHER	OTHER	TOTAL	TOTAL	One-Time	
Budget Object Class/Job Class	DOLLARS	FTE	DOLLARS	FTE	DOLLARS	FTE	DOLLARS	FTE	DOLLARS	E
							0			
							0	0.0		
Total PS	0	0.0	0	0.0	0	0.0	0	0.0	0	
							0			
							0			
							0			
Total EE	0		0		0		0		0	
Program Distributions							0			
Total PSD	0		0		0		0		0	
	•		-				_		•	
Transfers										
Total TRF			0		0		0		0	
Grand Total	0	0.0	0	0.0	0	0.0	0	0.0	0	

RANK: 14 OF 27

Department - Public Safety				Budget Unit	81520C					
Division - Missouri State Highway Patro DI Name - Troop E Evidence Storage Sys		DI#1812048		HB Section	08.095					
Budget Object Class/Job Class	Gov Rec GR DOLLARS	Gov Rec GR FTE	Gov Rec FED DOLLARS	Gov Rec FED FTE	Gov Rec OTHER DOLLARS	Gov Rec OTHER FTE	Gov Rec TOTAL DOLLARS	Gov Rec TOTAL FTE	Gov Rec One-Time DOLLARS	E
-							0	0.0		
Total PS	0	0.0	0	0.0	0	0.0		0.0	0	
							0			
590 - Other spec. use equip. over \$1,000					45,733		45,733		45,733	
Total EE	0	-	0	-	45,733		45,733	-	45,733	
Program Distributions Total PSD		-	0	,	0		<u>0</u>	-	0	
Transfers Total TRF		-	0	,	0		0	-	0	
Grand Total	0	0.0	C	0.0	45,733	0.0	45,733	0.0	45,733	

	RANK: _	14	OF	27
	ent - Public Safety		Budget Unit	81520C
	- Missouri State Highway Patrol		UP Coation	00.005
DI Name	- Troop E Evidence Storage System DI#1812048		HB Section	08.095
6. PERF	ORMANCE MEASURES (If new decision item has an assoc	ciated core,	separately id	entify projected performance with & without additional
6a.	Provide an effectiveness measure.		6b.	Provide an efficiency measure.
	N/A			N/A
6c.	Provide the number of clients/individuals served, if applicable.		6d.	Provide a customer satisfaction measure, if available.
	N/A			N/A
7. STRA	TEGIES TO ACHIEVE THE PERFORMANCE MEASUREMEN	NT TARGET	S:	
	rchasing rules and contracts will be used to obtain these item			

MISSOURI DEPARTMENT OF PUB	SOURI DEPARTMENT OF PUBLIC SAFETY DECISION ITEM							
Budget Unit	FY 2016	FY 2016	FY 2017	FY 2017	FY 2018	FY 2018	FY 2018	FY 2018
Decision Item	ACTUAL	ACTUAL	BUDGET	BUDGET	DEPT REQ	DEPT REQ	GOV REC	GOV REC
Budget Object Class	DOLLAR	FTE	DOLLAR	FTE	DOLLAR	FTE	DOLLAR	FTE
SHP ENFORCEMENT								
MSHP-Evidence Storage System - 1812048								
OTHER EQUIPMENT	0	0.00	0	0.00	0	0.00	45,733	0.00
TOTAL - EE	0	0.00	0	0.00	0	0.00	45,733	0.00
GRAND TOTAL	\$0	0.00	\$0	0.00	\$0	0.00	\$45,733	0.00
GENERAL REVENUE	\$0	0.00	\$0	0.00	\$0	0.00	\$0	0.00
FEDERAL FUNDS	\$0	0.00	\$0	0.00	\$0	0.00	\$0	0.00
OTHER FUNDS	\$0	0.00	\$0	0.00	\$0	0.00	\$45,733	0.00

					RANK:	16	OF	27			
Department - Pu	blic Safety			_ .			Budget Unit	81520C			
Division - Misso	uri State Hi	ghway Pa	atrol			_					
Ol Name - TASE	R Purchase			D	l#1812049	•	HB Section	08.095			
. AMOUNT OF	REQUEST										
FY 2018 Budget Request								FY 2018	3 Governor's	Recommend	lation
	GR		- ederal	Other	Total	E		GR	Federal	Other	Total E
PS T		0	0	0	0	•	PS	0	0	0	0
E		0	0	0	0		EE	194,400	0	194,400	388,800
PSD		0	0	0	0		PSD	0	0	0	0
rrf		0	0	0	0	_	TRF	0	0	0	0_
Total :		0	0	0	0	- -	Total	194,400	0	194,400	388,800
TE		0.00	0.00	0.00	0.00		FTE	0.00	0.00	0.00	0.00
Est. Fringe		0	0		0	1	Est. Fringe	0	0	0	0
Vote: Fringes bu	dgeted in Ho	ouse Bill 5	except for	certain fringe	s budgeted	1		s budgeted in F	House Bill 5 ex	cept for certa	nin fringes
directly to MoDO	T, Highway F	Patrol, and	d Conservat	ion.	-		budgeted dire	ectly to MoDOT	, Highway Pat	rol, and Cons	servation.
Other Funds:						-	Other Funds:	: Highway (644)			
. THIS REQUES	ST CAN BE	CATEGO	RIZED AS:								
	New Legisla	tion				New Progr	am		F	und Switch	
	Federal Mar			_		Program E		_		Cost to Contin	ue
	GR Pick-Up			_		Space Red	quest	-	E	quipment Re	placement
	Pay Plan			_	Х	Other:		_			
					18						
B. WHY IS THIS CONSTITUTION					IATION FO	R ITEMS C	HECKED IN #2.	INCLUDE THE	FEDERAL C	R STATE ST	ATUTORY OR
				_							
							Patrol 900 TASEF				
							and motorcycle as				
utilizes trie latesi	. Smart vvea	pon techn	lology and is	s under warra	inty, lour at	ity cartinge	es (per year), two	patteries, on-si	te spares, noi	ster and train	ing cartriages.

NEW DECISION ITEM
RANK: ____16 ___ OF ___27

			Budget Unit	81520C		
	DI#1812049	İ	HB Section	08.095		
e or standard	l did you deriv	e the requeste	d levels of t	funding? Were alternativ	es such as c	outsourcing or
Quantity 900	Annual Cost \$432	Total Cost \$388,800				
				Fund Breakdown:		
				Highway	\$194,400	(0644/1430)
				General Revenue	\$194,400	(0101/1139)
	e or standard egislation, doo ted.) Quantity	NS USED TO DERIVE THE See or standard did you derive gislation, does request tie ted.) Quantity Annual Cost	DI#1812049 NS USED TO DERIVE THE SPECIFIC REQUEST OF STANDARD HER PROPERTY OF THE SPECIFIC REQUEST OF STANDARD HER PROPERTY OF THE SPECIFIC REQUEST OF STANDARD HER PROPERTY OF THE SPECIFIC REQUEST OF STANDARD HER PROPERTY OF THE SPECIFIC REQUEST OF STANDARD HER PROPERTY OF THE SPECIFIC REQUEST OF STANDARD HER PROPERTY	DI#1812049 HB Section NS USED TO DERIVE THE SPECIFIC REQUESTED AM see or standard did you derive the requested levels of the egislation, does request tie to TAFP fiscal note? If noted.) Quantity Annual Cost Total Cost	NS USED TO DERIVE THE SPECIFIC REQUESTED AMOUNT. (How did you detector standard did you derive the requested levels of funding? Were alternative egislation, does request tie to TAFP fiscal note? If not, explain why. Detail what ted.) Quantity Annual Cost Total Cost 900 \$432 \$388,800 Fund Breakdown: Highway	DI#1812049 HB Section 08.095 NS USED TO DERIVE THE SPECIFIC REQUESTED AMOUNT. (How did you determine that see or standard did you derive the requested levels of funding? Were alternatives such as degislation, does request tie to TAFP fiscal note? If not, explain why. Detail which portions ted.) Quantity Annual Cost Total Cost 900 \$432 \$388,800 Fund Breakdown: Highway \$194,400

RANK:	16	OF_	27

Department - Public Safety Division - Missouri State Highway Patrol				Budget Unit					
DI Name - TASER Purchase		DI#1812049		HB Section	08.095				
F DDEAN DOWN THE DECLICAT BY BUILD	SET OR IEST SI	ACC IOD C	LACC AND E	IND COURCE	IDENTIFY	ONE TIME O	OCTO		
5. BREAK DOWN THE REQUEST BY BUDG					-			Don't Don	D = 1 D =
	Dept Req GR	Dept Req GR	Dept Req FED	Dept Req FED	Dept Req OTHER	Dept Req OTHER	Dept Req TOTAL	Dept Req TOTAL	Dept Req
Budget Object Class/Job Class	DOLLARS	FTE	DOLLARS	FTE	DOLLARS	FTE	DOLLARS	FTE	One-Time DOLLARS
Dadget Object Glacorood Glaco	DOLL/IIIO		DOLLANO		DOLLANO		0	0.0	
							Ō	0.0	
Total PS	0	0.0	0	0.0	0	0.0	0	0.0	C
							0		
							0		
Total EE			0				0		
TOTAL EC	U		U		U		U		,
Program Distributions							0		
Total PSD	0		0						C
Transfers									
Total TRF	0		0		0		0		C
Grand Total	- 0	0.0	0	0.0	0	0.0	0	0.0	0

RANK: ____16 ___ OF ___27


			Budget Unit	81520C				<u></u>
	DI#1812049		HB Section	08.095				
Gov Rec GR	Gov Rec GR	Gov Rec FED	Gov Rec FED	Gov Rec OTHER	Gov Rec OTHER	Gov Rec TOTAL	Gov Rec TOTAL	Gov Rec One-Time DOLLARS
DOLLARS	- I I I I I I	DOLLARO	116	DOLLARO		DOLLARS 0		DOLLARS
						Ō		
0	0.0	0	0.0	0	0.0	0	0.0	(
						0		
						0		
194 400				194.400		388 800		
194,400	•	0		194,400		388,800		
						0		
0	·	0	•	0		0		
	_							
0		0		0		0		
194,400	0.0		0.0	194,400	0.0	388,800	0.0	
	Gov Rec GR DOLLARS 0 194,400 194,400	GR GR DOLLARS FTE 0 0.0 194,400 194,400 0	Gov Rec Gov Rec FED DOLLARS FTE DOLLARS 0	DI#1812049	Gov Rec GR GR GR FED DOLLARS FTE DOLLARS Gov Rec DOLLARS FTE DOLLARS FTE DOLLARS Gov Rec Dollars Gov Rec D	DI#1812049	DI#1812049	Barrian

RANK: 16

OF 27

Department - Public Safety		Budget Unit	81520C	
Division - Missouri State Highway Patrol	-	a i fee sancari i e e e e e e e e e e e e e e e e e e		
DI Name - TASER Purchase	DI#1812049	HB Section	08.095	

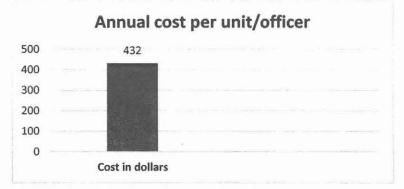
6a. Provide an effectiveness measure.



6c. Provide the number of clients/individuals served, if applicable.

NA

6b. Provide an efficiency measure.



6d. Provide a customer

NA

7. STRATEGIES TO ACHIEVE THE PERFORMANCE MEASUREMENT TARGETS:

State purchasing contracts and rules will be used to obtain the best prices for these items.

MISSOURI DEPARTMENT OF PUB	LIC SAFETY						DECISION ITE	EM DETAIL
Budget Unit	FY 2016	FY 2016	FY 2017	FY 2017	FY 2018	FY 2018	FY 2018	FY 2018
Decision Item	ACTUAL	ACTUAL	BUDGET	BUDGET	DEPT REQ	DEPT REQ	GOV REC	GOV REC
Budget Object Class	DOLLAR	FTE	DOLLAR	FTE	DOLLAR	FTE	DOLLAR	FTE
SHP ENFORCEMENT								
TASER Purchase - 1812049								
OTHER EQUIPMENT	0	0.00	0	0.00	0	0.00	388,800	0.00
TOTAL - EE	0	0.00	0	0.00	0	0.00	388,800	0.00
GRAND TOTAL	\$0	0.00	\$0	0.00	\$0	0.00	\$388,800	0.00
GENERAL REVENUE	\$0	0.00	\$0	0.00	\$0	0.00	\$194,400	0.00
FEDERAL FUNDS	\$0	0.00	\$0	0.00	\$0	0.00	\$0	0.00
OTHER FUNDS	\$0	0.00	\$0	0.00	\$0	0.00	\$194,400	0.00

Department	Public Safety	<u> </u>				Budget Unit _	82005C				
Division	Missouri State H	ighway Patro	l			_	_				
Core	Water Patrol					HB Section _	08.095				
1. CORE FINAN	CIAL SUMMARY										
	F	Y 2018 Budg	et Request				FY 2018	Governor's	Recommend	ation	
	GR	Federal	Other	Total	E		GR	Federal	Other	Total	١
PS	3,601,600	284,336	1,655,052	5,540,988		PS	3,601,600	284,336	1,655,052	5,540,988	
EÉ	387,251	2,242,489	840,000	3,469,740		EE	387,251	2,242,489	840,000	3,469,740	
PSD	0	0	0	0		PSD	0	0	0	0	
TRF	0	0	0	0		TRF	0	0	0	0	
Total	3,988,851	2,526,825	2,495,052	9,010,728	- =	Total _	3,988,851	2,526,825	2,495,052	9,010,728	=
FTE	56.57	4.00	23.43	84.00)	FTE	56.57	4.00	23.43	84.00)
Est. Fringe	3,155,362	249,107	1,449,991	4,854,460]	Est. Fringe	3,155,362	249,107	1,449,991	4,854,460]
Note: Fringes bu	idgeted in House L	Bill 5 except fo	or certain frinç	ges		Note: Fringes	-		•	-	1
budgeted directly	to MoDOT, Highv	vay Patrol, an	d Conservati	on.	_	budgeted direc	tly to MoDOT, I	Highway Patro	ol, and Conse	rvation.	╛
Other Funds:	WP funds (0400), Forf funds	(0194)		-	Other Funds: V	VP funds (0400), Forf funds	(0194)		

2. CORE DESCRIPTION

This core request is for the funding of the Patrol's mission to protect and serve the public on all Missouri waterways through law enforcement and education so the citizens and visitors can safely use and enjoy the waters of the state.

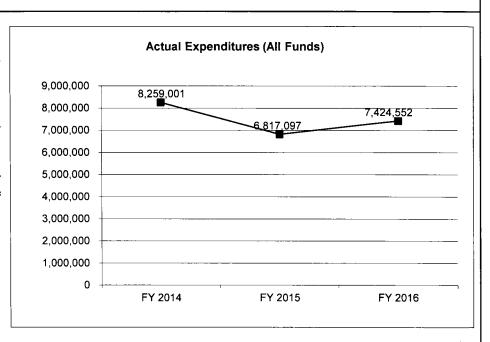
3. PROGRAM LISTING (list programs included in this core funding)

Water Patrol is the only program in this decision item.

Department	Public Safety	Budget Unit	82005C
Division	Missouri State Highway Patrol		
Core	Water Patrol	HB Section	08.095
-			

4. FINANCIAL HISTORY

	FY 2014 Actual	FY 2015 Actual	FY 2016 Actual	FY 2017 Current Yr.
Appropriation (All Funds)	9,103,751	8,457,228	8,766,418	9,011,729
Less Reverted (All Funds)	(121,284)	(108,140)	(115,435)	N/A
Less Restricted (All Funds)	` ´ o´	o´	o o	N/A
Budget Authority (All Funds)	8,982,467	8,349,088	8,650,983	N/A
Actual Expenditures (All Funds)	8,259,001	6,817,097	7,424,552	N/A
Unexpended (All Funds)	723,466	1,531,991	1,226,431	N/A
Unexpended, by Fund: General Revenue Federal Other	46,256 210,916 466,294	252,246 82,095 1,197,650	65,938 522,959 637,534	N/A N/A N/A



Reverted includes the statutory three-percent reserve amount (when applicable).

Restricted includes any Governor's Expenditure Restrictions which remained at the end of the fiscal year (when applicable).

NOTES:

CORE RECONCILIATION DETAIL

STATE	
STATE WATER PATROL	

5. CORE RECONCILIATION DETAIL

	Budget Class	FTE	GR	Federal	Other	Total	Explanation
TAFP AFTER VETOES							
	PS	84.00	3,601,600	284,336	1,655,052	5,540,988	3
	EE	0.00	387,251	2,243,490	840,000	3,470,741	
	Total	84.00	3,988,851	2,527,826	2,495,052	9,011,729	-) -
DEPARTMENT CORE ADJUSTN	IENTS						-
Transfer Out 765 5674	EE.	0.00	0	(1,001)	0	(1,001)	Transfer leasing money to OA
NET DEPARTMENT	CHANGES	0.00	0	(1,001)	0	(1,001)	
DEPARTMENT CORE REQUEST	Г						
	PS	84.00	3,601,600	284,336	1,655,052	5,540,988	3
	EE	0.00	387,251	2,242,489	840,000	3,469,740)
	Total	84.00	3,988,851	2,526,825	2,495,052	9,010,728	- } =
GOVERNOR'S RECOMMENDED	CORE						
	PS	84.00	3,601,600	284,336	1,655,052	5,540,988	3
	EE	0.00	387,251	2,242,489	840,000	3,469,740)
	Total	84.00	3,988,851	2,526,825	2,495,052	9,010,728	- B

DECISION ITEM SUMMARY

Budget Unit								
Decision Item	FY 2016	FY 2016	FY 2017	FY 2017	FY 2018	FY 2018	FY 2018	FY 2018
Budget Object Summary	ACTUAL	ACTUAL	BUDGET	BUDGET	DEPT REQ	DEPT REQ	GOV REC	GOV REC
Fund	DOLLAR	FTE	DOLLAR	FTE	DOLLAR	FTE	DOLLAR	FTE
STATE WATER PATROL		· -		•				
CORE								
PERSONAL SERVICES								
GENERAL REVENUE	3,312,180	55.98	3,601,600	56.57	3,601,600	56.57	3,601,600	56.57
DEPT PUBLIC SAFETY	214,294	4.13	284,336	4.00	284,336	4.00	284,336	4.00
MISSOURI STATE WATER PATROL	1,384,796	21.01	1,655,052	23.43	1,655,052	23.43	1,655,052	23.43
TOTAL - PS	4,911,270	81.12	5,540,988	84.00	5,540,988	84.00	5,540,988	84.00
EXPENSE & EQUIPMENT								
GENERAL REVENUE	354,262	0.00	387,251	0.00	387,251	0.00	387,251	0.00
DEPT PUBLIC SAFETY	1,784,998	0.00	2,226,991	0.00	2,225,990	0.00	2,225,990	0.00
FEDERAL DRUG SEIZURE	0	0.00	16,499	0.00	16,499	0.00	16,499	0.00
MISSOURI STATE WATER PATROL	374,022	0.00	840,000	0.00	840,000	0.00	840,000	0.00
TOTAL - EE	2,513,282	0.00	3,470,741	0.00	3,469,740	0.00	3,469,740	0.00
TOTAL	7,424,552	81.12	9,011,729	84.00	9,010,728	84.00	9,010,728	84.00
GRAND TOTAL	\$7,424,552	81.12	\$9,011,729	84.00	\$9,010,728	84.00	\$9,010,728	84.00

im_disummary

FLEXIBILITY REQUEST FORM

BUDGET UNIT NUMBER: 82005C		DEPARTMENT:	Public Safety								
BUDGET UNIT NAME: STATE WATER F	PATROL										
HOUSE BILL SECTION: 08.115		DIVISION:	Highway Patrol								
1. Provide the amount by fund of personal s											
requesting in dollar and percentage terms and explain why the flexibility is needed. If flexibility is being requested among divisions, provide the amount by fund of flexibility you are requesting in dollar and percentage terms and explain why the flexibility is needed.											
DEPARTMENT REQUES	T		GOVERNOR'S RECOMMENDATION								
Personal Service GR 10% (Appr 1171) Expense & Equipment GR 10% (Appr 1175)		Provided that not more than 25% flexibility is allowed between personal service and expense & equipment, and not more than 25% flexibility is allowed between divisions within the department, and not more than 10% flexibility is allowed to reallocation of personal service and expense & equipment between executive branch departments provided that the total fte for the state does not increase.									
2. Estimate how much flexibility will be used for the budget year. How much flexibility was used in the Prior Year Budget and the Current											
Year Budget? Please specify the amount.		-	· ·								
	CURRENT Y	EAR	BUDGET REQUEST								
PRIOR YEAR	ESTIMATED AMO		ESTIMATED AMOUNT OF								
ACTUAL AMOUNT OF FLEXIBILITY USED	FLEXIBILITY THAT W	ILL BE USED	FLEXIBILITY THAT WILL BE USED								
None	None		None								
3. Please explain how flexibility was used in the	prior and/or current years.										
PRIOR YEAR			CURRENT YEAR								
EXPLAIN ACTUAL US	E		EXPLAIN PLANNED USE								
None		None									

Budget Unit	FY 2016	FY 2016	FY 2017	FY 2017	FY 2018	FY 2018	FY 2018	FY 2018
Decision Item	ACTUAL	ACTUAL	BUDGET	BUDGET	DEPT REQ	DEPT REQ	GOV REC	GOV REC
Budget Object Class	DOLLAR	FTE	DOLLAR	FTE	DOLLAR	FTE	DOLLAR	FTE
STATE WATER PATROL								.
CORE								
CLERK IV	4,916	0.17	0	0.00	0	0.00	0	0.00
ADMIN OFFICE SUPPORT ASSISTANT	32,052	1.00	51,897	1.00	51,897	1.00	51,897	1.00
CLERK-TYPIST III	27,948	1.00	48,144	1.00	48,144	1.00	48,144	1.00
CRIM INTEL ANAL I	23,556	0.75	0	0.00	0	0.00	0	0.00
MAJOR	0	0.00	100,221	1.00	100,221	1.00	100,221	1.00
CAPTAIN	182,360	1.96	0	0.00	0	0.00	0	0.00
LIEUTENANT	0	0.00	178,952	2.00	178,952	2.00	178,952	2.00
SERGEANT	876,028	11.79	823,091	10.00	823,091	10.00	823,091	10.00
CORPORAL	1,473,200	22.02	1,014,192	14.43	1,014,192	14.43	1,014,192	14.43
TROOPER 1ST CLASS	2,068,832	36.54	3,314,956	54.57	3,324,491	54.57	3,324,491	54.57
TROOPER	168,483	3.85	6,671	0.00	0	0.00	0	0.00
PROBATIONARY TROOPER	23,121	0.56	1,285	0.00	0	0.00	0	0.00
COMMUNICATIONS OPERATOR III	0	0.00	1,579	0.00	0	0.00	0	0.00
CLERK	26,926	1.34	0	0.00	0	0.00	0	0.00
MISCELLANEOUS PROFESSIONAL	3,848	0.14	0	0.00	0	0.00	0	0.00
TOTAL - PS	4,911,270	81.12	5,540,988	84.00	5,540,988	84.00	5,540,988	84.00
TRAVEL, IN-STATE	15,430	0.00	15,376	0.00	15,376	0.00	15,376	0.00
TRAVEL, OUT-OF-STATE	27,702	0.00	8,500	0.00	8,500	0.00	8,500	0.00
FUEL & UTILITIES	3,964	0.00	24,101	0.00	24,101	0.00	24,101	0.00
SUPPLIES	769,499	0.00	1,047,555	0.00	1,047,555	0.00	1,047,555	0.00
PROFESSIONAL DEVELOPMENT	10,133	0.00	32,027	0.00	32,027	0.00	32,027	0.00
COMMUNICATION SERV & SUPP	114,368	0.00	107,346	0.00	107,346	0.00	107,346	0.00
PROFESSIONAL SERVICES	44,649	0.00	77,200	0.00	77,200	0.00	77,200	0.00
HOUSEKEEPING & JANITORIAL SERV	214	0.00	7,001	0.00	7,001	0.00	7,001	0.00
M&R SERVICES	159,607	0.00	206,061	0.00	206,061	0.00	206,061	0.00
COMPUTER EQUIPMENT	69,813	0.00	0	0.00	0	0.00	0	0.00
MOTORIZED EQUIPMENT	868,686	0.00	1,298,570	0.00	1,298,570	0.00	1,298,570	0.00
OFFICE EQUIPMENT	10,712	0.00	13,139	0.00	13,139	0.00	13,139	0.00
OTHER EQUIPMENT	336,940	0.00	382,063	0.00	382,063	0.00	382,063	0.00
PROPERTY & IMPROVEMENTS	0	0.00	3,500	0.00	3,500	0.00	3,500	0.00
BUILDING LEASE PAYMENTS	78,330	0.00	243,259	0.00	242,258	0.00	242,258	0.00
EQUIPMENT RENTALS & LEASES	0	0.00	2,248	0.00	2,248	0.00	2,248	0.00

1/27/17 17:23 im_didetail

Page 42 of 130

MISSOURI DEPARTMENT OF PUR	BLIC SAFETY						DECISION ITI	EM DETAIL
Budget Unit	FY 2016	FY 2016	FY 2017	FY 2017 BUDGET	FY 2018 DEPT REQ DOLLAR	FY 2018	FY 2018 GOV REC DOLLAR	FY 2018 GOV REC FTE
Decision Item	ACTUAL	ACTUAL	BUDGET			DEPT REQ FTE		
Budget Object Class	DOLLAR	FTE	DOLLAR	FTE				
STATE WATER PATROL		-						
CORE								
MISCELLANEOUS EXPENSES	3,235	0.00	2,795	0.00	2,795	0.00	2,795	0.00
TOTAL - EE	2,513,282	0.00	3,470,741	0.00	3,469,740	0.00	3,469,740	0.00
GRAND TOTAL	\$7,424,552	81.12	\$9,011,729	84.00	\$9,010,728	84.00	\$9,010,728	84.00
GENERAL REVENUE	\$3,666,442	55.98	\$3,988,851	56.57	\$3,988,851	56.57	\$3,988,851	56.57
FEDERAL FUNDS	\$1,999,292	4.13	\$2,527,826	4.00	\$2,526,825	4.00	\$2,526,825	4.00
OTHER FUNDS	\$1,758,818	21.01	\$2,495,052	23.43	\$2,495,052	23.43	\$2,495,052	23.43

Department of Public Safety	 	-	
Program Name - Highway Patrol Water Patrol Division			
Program is found in the following core budget(s):	 _		

1. What does this program do?

Boating is a popular activity across the state, and officers patrol approximately 273,000 acres of major lakes and the Missouri and Mississippi rivers with an aggregate shoreline in excess of 8,000 miles. This vast amount of water does not include the lesser tributaries of the Missouri and Mississippi rivers including, but not limited to, the Osage, Meramec, Gasconade, Grand, Current and other rivers within the state. Officers respond to thousands of calls for service, both directed and self-initiated, each year.

The laws contained in Chapter 306 RSMo. were established to regulate the registration, titling, and equipment requirements on watercraft, as well as their operation. Traffic enforcement on our waterways is very similar to traffic enforcement on our highways. Moving violations such as operating a boat while intoxicated, reckless operation, and speed limits are strictly enforced.

The Patrol also investigates boating accidents and reports watercraft accident information to the United States Coast Guard. Officers are responsible for the recovery of watercraft accident and drowning victims. The Patrol has the equipment to perform this service on a statewide basis. Officers are highly trained in body-recovery techniques. Disposal of evidence (guns, vehicles, etc.) in our waterways is a common occurrence. Officers investigate all types of criminal activity including homicide, burglary, stealing, and other similar crimes. Officers are specifically trained in proper procedures that maintain evidence validity and the ability to provide appropriate court testimony in criminal cases. Incidents of family violence and abuse are investigated as well as all violations involving illegal use of drugs and alcohol within our jurisdiction, including drug production and trafficking. Officers also participate in drug and crime task forces throughout the state. The Patrol also promotes crime prevention through various initiatives. A theft-prevention program has been developed in conjunction with local agencies in an effort to curb the growing problem of watercraft and marine equipment theft.

The need for a professional dive team capable of providing a wide array of services such as body recovery and criminal evidence recovery had long been recognized by the Patrol and the Missouri legislature. The Dive Team has been in existence since 1979. The team consists of 13 members, each of whom has attained a minimum of master diver status and is specifically trained in the proper procedures that maintain evidence validity, chain of custody and the ability to provide appropriate court testimony in criminal cases. Over the years, the Dive Team has made hundreds of recoveries and other specialized dives for public benefit. Dive missions have included water main repair in flooded cities, repairs of leaking levees, body recoveries, murder weapon recoveries and many others. While there is a minimal cost to providing this service to the state, the resulting costs of discontinuing the program would increase our costs of operation, due to less efficient and effective means of locating and recovering drowning victims and other items. Additionally, evidence that is essential for criminal prosecution may never be located without the technology the Dive Team employs.

2. What is the authorization for this program, i.e., federal or state statute, etc.? (Include the federal program number, if applicable.)

The Water Patrol Division is mandated by Chapter 306 RSMo.

Department of Public Safety

Program Name - Highway Patrol Water Patrol Division

Program is found in the following core budget(s):

3. Are there federal matching requirements? If yes, please explain.

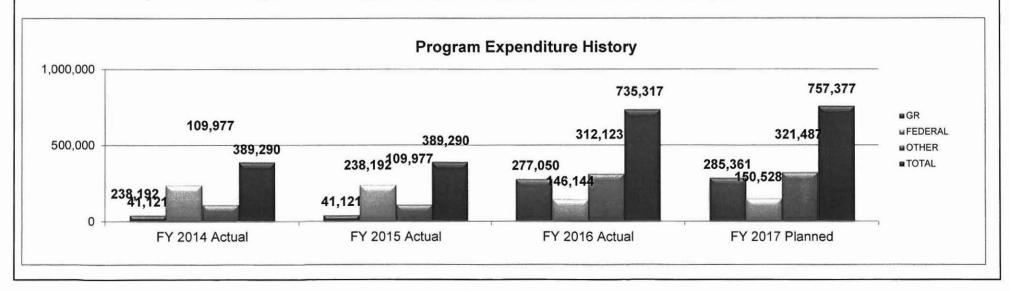
Yes, the Water Patrol Division's federal funding is determined as follows:

Each of the 50 states and other municipalities receive funds to assist in boating safety. This funding comes from what is known as the Sport Fish Restoration and Boating Trust fund. The total number of dollars that are made available to the states is approximately \$124 to \$130 million. In the current federal fiscal year, \$124 million was made available to the states. The individual state allocations are determined as follows:

- 1) One-third shall be allocated equally each fiscal year among eligible states.
- 2) One-third shall be allocated among eligible states in the same ratio as the number of vessels in that state compares to the number of vessels in all eligible states.
- 3) One-third shall be allocated in the same ratio as the amount expended by the state (e.g., General Revenue funds) for recreational boating safety as compared to the total amount expended by all eligible states for recreational boating safety.
- 4. Is this a federally mandated program? If yes, please explain.

No

5. Provide actual expenditures for the prior three fiscal years and planned expenditures for the current fiscal year.



Department of Public Safety

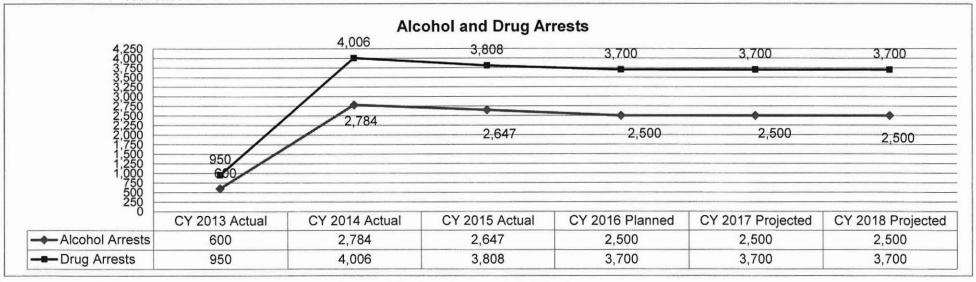
Program Name - Highway Patrol Water Patrol Division

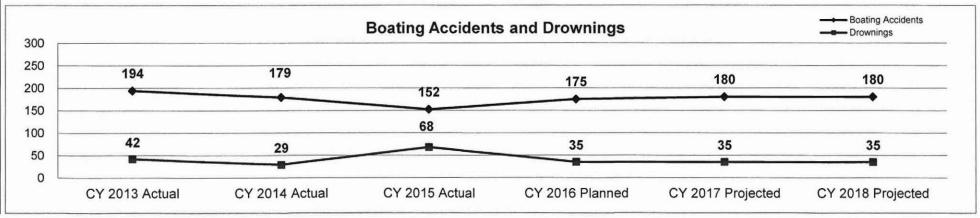
Program is found in the following core budget(s):

6. What are the sources of the "Other" funds?

Water Patrol (0400), Highway (0644), Retirement (0701), OASDHI (0702), and MCHCP (0765)

7a. Provide an effectiveness measure.



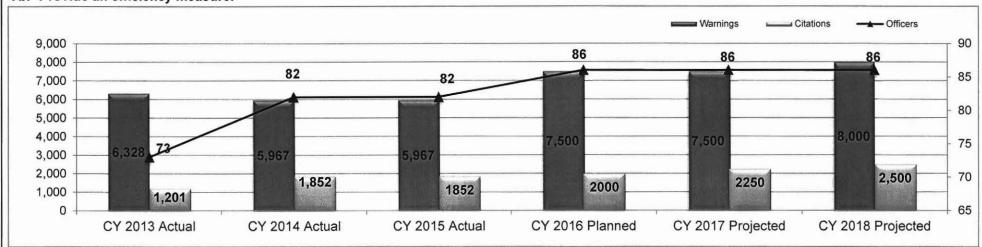


Department of Public Safety

Program Name - Highway Patrol Water Patrol Division

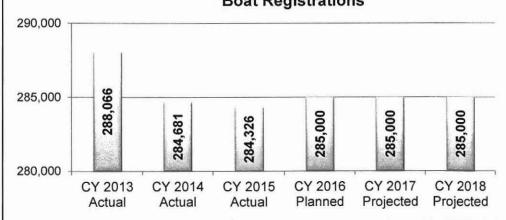
Program is found in the following core budget(s):

7b. Provide an efficiency measure.



7c. Provide the number of clients/individuals served, if applicable.

Boat Registrations



7d. Provide a customer satisfaction measure, if available.

N/A

The Missouri Tourism Commission reports that Missouri waterways are visited by more than seven million individuals annually.

Department	Public Safety	-	<u> </u>			Budget Unit	81525C					
Division	Missouri State H	ighway Patro	1									
Core	Gasoline Purcha	se				HB Section	08.100					
1. CORE FINA	NCIAL SUMMARY											
	FY	2018 Budg	et Request				FY 2018 Governor's Recommendation					
	GR	Federal	Other	Total	E		GR	Federal	Other	Total	Ε	
PS	0	0	0	0		PS	0	0	0	0		
EE	472,112	0	5,612,630	6,084,742		EE	428,639	0	5,612,630	6,041,269		
PSD	0	0	0	0		PSD	0	0	0	0		
TRF	0	0	0	0		TRF	0	0	0	0		
Total	472,112	0	5,612,630	6,084,742	=	Total	428,639	0	5,612,630	6,041,269	- =	
FTE	0.00	0.00	0.00	0.00)	FTE	0.00	0.00	0.00	0.00	Į	
Est. Fringe	0	0	0	0	٦	Est. Fringe	0	0	0	0	1	
Note: Fringes b	oudgeted in House E	3ill 5 except f	or certain frin	ges]	Note: Fringes b	udgeted in Hoเ	ıse Bill 5 exc	ept for certair	n fringes	1	
budgeted direct	ly to MoDOT, Highw	ay Patrol, ar	nd Conservati	on.		budgeted directl	<u>y to MoDOT, H</u>	lighway Patro	ol, and Conse	ervation.	J	
Other Funds:	Hwy (0644), Gar	ning (0286)				Other Funds: Hv	wy (0644), Gan	ning (0286)				
2. CORE DESC	RIPTION											

This core request is for funding the gasoline necessary for the Patrol to enforce traffic laws and to promote safety on the highways.

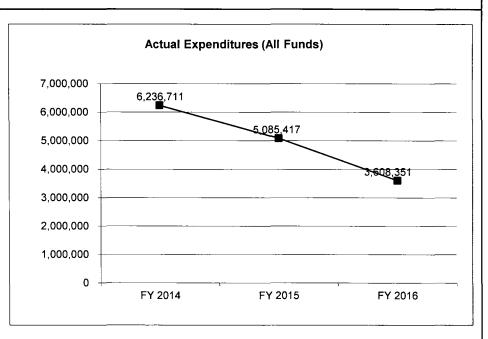
3. PROGRAM LISTING (list programs included in this core funding)

Gasoline purchase is the only program in this decision item.

Division Missouri State Highway Patrol	
Missouri Ciale Fighway Fallor	
Core Gasoline Purchase HB Section 08.100	

4. FINANCIAL HISTORY

	FY 2014 Actual	FY 2015 Actual	FY 2016 Actual	FY 2017 Current Yr.
Appropriation (All Funds)	7,537,612	7,537,612	7,537,612	6,084,742
1 ,			•	0,004,742 N/A
Less Reverted (All Funds)	(202,867)	(226,128)	(212,672)	
Less Restricted (All Funds)	0	0	0	N/A
Budget Authority (All Funds)	7,334,745	7,311,484	7,324,940	N/A
Actual Expenditures (All Funds)	6,236,711	5,085,417	3,608,351	N/A
Unexpended (All Funds)	1,098,034	2,226,067	3,716,589	N/A
Unexpended, by Fund:				
General Revenue	0	2,938	122,695	N/A
Federal	0	. 0	Ó	N/A
Other	1,098,034	2,223,129	3,593,894	N/A



Reverted includes the statutory three-percent reserve amount (when applicable).

Restricted includes any Governor's Expenditure Restrictions which remained at the end of the fiscal year (when applicable).

NOTES:

CORE RECONCILIATION DETAIL

STATE

GASOLINE PURCHASE

5. CORE RECONCILIATION DETAIL

		Budget Class	FTE	GR	Federal	Other	Total	Explanation
TAFP AFTER VETOR	≣S				<u></u>		-	
		EE	0.00	472,112	0	5,612,630	6,084,742	
		Total	0.00	472,112	0	5,612,630	6,084,742	
DEPARTMENT COR	E REQUEST							
		EE	0.00	472,112	0	5,612,630	6,084,742	
		Total	0.00	472,112	0	5,612,630	6,084,742	- ! !
GOVERNOR'S ADDI	TIONAL COR	E ADJUST	MENTS					
Core Reduction	1588 2335	EE	0.00	(43,473)	0	0	(43,473)	FY 18 core reduction
NET GO	VERNOR CH	ANGES	0.00	(43,473)	0	0	(43,473)	
GOVERNOR'S REC	OMMENDED	CORE						
		EE	0.00	428,639	0	5,612,630	6,041,269	<u>)</u>
		Total	0.00	428,639	0	5,612,630	6,041,269	

MISSOURI	DEPARTMENT	OF PURI	IC SAFFTY

DECISION ITEM SUMMARY

Budget Unit								
Decision Item	FY 2016	FY 2016	FY 2017	FY 2017	FY 2018	FY 2018	FY 2018	FY 2018
Budget Object Summary	ACTUAL	ACTUAL	BUDGET	BUDGET	DEPT REQ	DEPT REQ	GOV REC	GOV REC
Fund	DOLLAR	FTE	DOLLAR	FTE	DOLLAR	FTE	DOLLAR	FTE
GASOLINE PURCHASE								
CORE								
EXPENSE & EQUIPMENT								
GENERAL REVENUE	325,852	0.00	472,112	0.00	472,112	0.00	428,639	0.00
GAMING COMMISSION FUND	324,374	0.00	775,366	0.00	775,366	0.00	775,366	0.00
STATE HWYS AND TRANS DEPT	2,958,125	0.00	4,837,264	0.00	4,837,264	0.00	4,837,264	0.00
TOTAL - EE	3,608,351	0.00	6,084,742	0.00	6,084,742	0.00	6,041,269	0.00
TOTAL	3,608,351	0.00	6,084,742	0.00	6,084,742	0.00	6,041,269	0.00
GRAND TOTAL	\$3,608,351	0.00	\$6,084,742	0.00	\$6,084,742	0.00	\$6,041,269	0.00

MISSOURI DEPARTMEN	NT OF PUBI	<u> LIC SAFETY</u>						DECISION ITE	EM DETAIL
Budget Unit		FY 2016	FY 2016	FY 2017	FY 2017	FY 2018	FY 2018	FY 2018	FY 2018
Decision Item		ACTUAL	ACTUAL	BUDGET	BUDGET	DEPT REQ	DEPT REQ	GOV REC	GOV REC
Budget Object Class		DOLLAR	FTE	DOLLAR	FTE	DOLLAR	FTE	DOLLAR	FTE
GASOLINE PURCHASE			<u> </u>						
CORE									
SUPPLIES		3,608,351	0.00	6,084,742	0.00	6,084,742	0.00	6,041,269	0.00
TOTAL - EE	_	3,608,351	0.00	6,084,742	0.00	6,084,742	0.00	6,041,269	0.00
GRAND TOTAL		\$3,608,351	0.00	\$6,084,742	0.00	\$6,084,742	0.00	\$6,041,269	0.00
GENER	RAL REVENUE	\$325,852	0.00	\$472,112	0.00	\$472,112	0.00	\$428,639	0.00
FEI	DERAL FUNDS	\$0	0.00	\$0	0.00	\$0	0.00	\$0	0.00
	OTHER FUNDS	\$3,282,499	0.00	\$5,612,630	0.00	\$5.612.630	0.00	\$5,612,630	0.00

Department	Public Safety	-			_	Budget Unit	81530C				
Division	Missouri State H	ighway Patro	ol								
Core	Vehicle Replace	ment	•			HB Section	08.105				
1. CORE FINA	NCIAL SUMMARY										
	FY	/ 2018 Budg	et Request				FY 2018 G	overnor's	Recommend	lation	
	GR	Federal	Other	Total	E		GR	Federal	Other	Total	E
PS	0	0	0	0		PS	0	0	0	0	
EE	125,950	0	14,585,597	14,711,547		EE	0	0	14,585,597	14,585,597	
PSD	0	0	0	0		PSD	0	0	0	0	
TRF	0	0	0	0		TRF	0	0	0	0	
Total	125,950	0	14,585,597	14,711,547	- =	Total	0	0	14,585,597	14,585,597	- =
FTE	0.00	0.00	0.00	0.00)	FTE	0.00	0.00	0.00	0.00)
Est. Fringe	0	0	0	0	1	Est. Fringe	0	0	0	0	7
Note: Fringes b	oudgeted in House E	Bill 5 except t	for certain frin	ges	1	Note: Fringes b	udgeted in Hou	se Bill 5 exc	cept for certai	n fringes	1
budgeted direct	ly to MoDOT, Highw	vay Patrol, ai	nd Conservat	ion.	_	budgeted directl	y to MoDOT, Hi	ghway Pati	ol, and Conse	ervation.	_
Other Funds:	Hwy (0644), Veh	/Air (0695),	Gam (0286)			Other Funds: Hv	wy (0644), Veh/	Air (0695),	Gam (0286)		
2. CORE DESC	RIPTION										

2. CORE DESCRIPTION

This core request is for funding the necessary, systematic replacement of vehicles. By maintaining a fleet of vehicles that are safe and efficient to operate, the Patrol is able to enforce traffic and criminal laws and to promote safety.

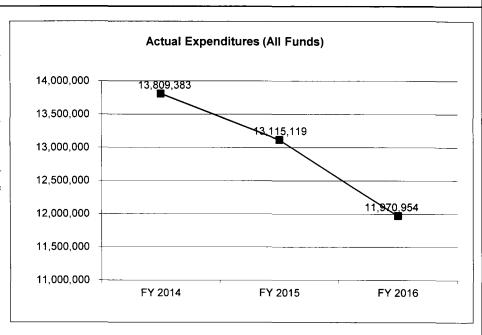
3. PROGRAM LISTING (list programs included in this core funding)

Vehicle Replacement is the only program in this decision item.

Division Misso	uri State Highway Patrol		
Core Vehicl	e Replacement	HB Section	08.105

4. FINANCIAL HISTORY

	FY 2014 Actual	FY 2015 Actual	FY 2016 Actual	FY 2017 Current Yr.
Appropriation (All Funds)	14,205,704	13,680,704	13,080,704	14,711,547
Less Reverted (All Funds)	0	(161,017)	(161,017)	N/A
Less Restricted (All Funds)	0) o	0	N/A
Budget Authority (All Funds)	14,205,704	13,519,687	12,919,687	N/A
Actual Expenditures (All Funds)	13,809,383	13,115,119	11,970,954	N/A
Unexpended (All Funds)	396,321	404,568	948,733	N/A
Unexpended, by Fund: General Revenue Federal Other	0 108,049 288,272	0 0 404,568	0 0 948,733	N/A N/A N/A



Reverted includes the statutory three-percent reserve amount (when applicable). Restricted includes any Governor's Expenditure Restrictions which remained at the end of the fiscal year (when applicable).

NOTES:

CORE RECONCILIATION DETAIL

STATE

VEHICLE REPLACEMENT

5. CORE RECONCILIATION DETAIL

		Budget Class	FTE	GR	Federal		Other	Total	1
TAFP AFTER VETO	ES								
		ĒĒ	0.00	125,950	0)	14,585,597	14,711,547	,
		Total	0.00	125,950	0)	14,585,597	14,711,547	-
DEPARTMENT COR	RE REQUEST								
		EE	0.00	125,950	C)	14,585,597	14,711,547	,
		Total	0.00	125,950	0)	14,585,597	14,711,547	- -
GOVERNOR'S ADD	ITIONAL COR	E ADJUST	MENTS						
Reduce One Time	1474 2336	EE	0.00	(125,950)	C)	0	(125,950))
NET GO	OVERNOR CH	ANGES	0.00	(125,950)	0)	0	(125,950))
GOVERNOR'S REC	OMMENDED (CORE							
		EE	0.00	0)	14,585,597	14,585,597	,
		Total	0.00	0	0)	14,585,597	14,585,597	

MISSOURI DEPARTMENT OF PUBLIC SA	MISSOUR!	DEPARTMENT	OF PURI	IC SAFETY
----------------------------------	----------	------------	---------	-----------

DECISION ITEM SUMMARY

Budget Unit					<u> </u>			
Decision Item	FY 2016	FY 2016	FY 2017	FY 2017	FY 2018	FY 2018	FY 2018	FY 2018
Budget Object Summary	ACTUAL	ACTUAL	BUDGET	BUDGET	DEPT REQ	DEPT REQ	GOV REC	GOV REC
Fund	DOLLAR	FTE	DOLLAR	FTE	DOLLAR	FTE	DOLLAR	FTÉ
VEHICLE REPLACEMENT								
CORE								
EXPENSE & EQUIPMENT								
GENERAL REVENUE	0	0.00	125,950	0.00	125,950	0.00	0	0.00
GAMING COMMISSION FUND	0	0.00	549,074	0.00	549,074	0.00	549,074	0.00
STATE HWYS AND TRANS DEPT	4,425,657	0.00	6,323,075	0.00	6,323,075	0.00	6,323,075	0.00
HP MTR VEHICLE/AIRCRFT/WTRCRFT	7,545,297	0.00	7,713,448	0.00	7,713,448	0.00	7,713,448	0.00
TOTAL - EE	11,970,954	0.00	14,711,547	0.00	14,711,547	0.00	14,585,597	0.00
TOTAL	11,970,954	0.00	14,711,547	0.00	14,711,547	0.00	14,585,597	0.00
MSHP - Scale Maintenance Truck - 1812045	,							
EXPENSE & EQUIPMENT								
STATE HWYS AND TRANS DEPT	0	0.00	0	0.00	0	0.00	250,000	0.00
TOTAL - EE	0	0.00	0	0.00	0	0.00	250,000	0.00
TOTAL	0	0.00	0	0.00	0	0.00	250,000	0.00
GRAND TOTAL	\$11,970,954	0.00	\$14,711,547	0.00	\$14,711,547	0.00	\$14,835,597	0.00

im_disummary

MISSOURI DEPARTMENT OF PUB	LIC SAFETY		_				ECISION ITE	EM DETAIL	
Budget Unit	FY 2016	FY 2016	FY 2017	FY 2017	FY 2018	FY 2018	FY 2018	FY 2018	
Decision Item	ACTUAL	ACTUAL	BUDGET	BUDGET	DEPT REQ	DEPT REQ	GOV REC	GOV REC	
Budget Object Class	DOLLAR	FTE	DOLLAR	FTE	DOLLAR	FTE	DOLLAR	FTE	
VEHICLE REPLACEMENT		-							
CORE									
M&R SERVICES	0	0.00	18,243	0.00	18,243	0.00	18,243	0.00	
MOTORIZED EQUIPMENT	11,970,954	0.00	14,693,304	0.00	14,693,304	0.00	14,567,354	0.00	
TOTAL - EE	11,970,954	0.00	14,711,547	0.00	14,711,547	0.00	14,585,597	0.00	
GRAND TOTAL	\$11,970,954	0.00	\$14,711,547	0.00	\$14,711,547	0.00	\$14,585,597	0.00	
GENERAL REVENUE	\$0	0.00	\$125,950	0.00	\$125,950	0.00	\$0	0.00	
FEDERAL FUNDS	\$0	0.00	\$0	0.00	\$0	0.00	\$0	0.00	

\$14,585,597

0.00

\$14,585,597

0.00

\$14,585,597

0.00

OTHER FUNDS

\$11,970,954

0.00

				RANK:	21	OF	27				
Department -	- Public Safety					Budget Unit	81530C				
	ssouri State Hig	hway Patrol				9					
	ale Maintenanc)I#1812045		HB Section	08.095				
1. AMOUNT	OF REQUEST		_								
	F	′ 2018 Budget	Request		-		FY 2018	B Governor's	Recommend	dation	
	GR	Federal	Other	Total	E		GR	Federal	Other	Total E	
PS -	0	0	0	0		PS	0	0	0	0	
EE	0	0	250,000	250,000		EE	0	0	250,000	250,000	
PSD	0	0	0	0		PSD	0	0	0	0	
TRF	0	0	0	0		TRF	0	0	0	0	
Total _	0	0	250,000	250,000		Total	0	0	250,000	250,000	
FTE	0.00	0.00	0.00	0.00		FTE	0.00	0.00	0.00	0.00	
Est. Fringe		0	0	0		Est. Fringe	0	0	0	0	
	s budgeted in Ho						s budgeted in F		•		
budgeted dire	ectly to MoDOT, I	lighway Patrol <u>,</u>	and Conserv	ration.		budgeted dire	ectly to MoDOT	⁻ , Highway Pa	trol, and Con	servation.	
Other Funds:	Highway (0644)					Other Funds:					
2. THIS REQ	UEST CAN BE C	ATEGORIZED	AS:						<u> </u>		
	New Legislation				New Prog	ram		F	-und Switch		
	ederal Mandate		_			Expansion	-	(Cost to Contir	nue	
	GR Pick-Up		_		Space Re		-		Equipment Re		
	Pay Plan [']		_		Other:		-				
3. WHY IS T	HIS FUNDING N	EEDED? PRO	VIDE AN EX	PLANATION	FOR ITE	MS CHECKED I	N #2. INCLUE	E THE FEDE	RAL OR STA	ATE STATUTO	RY OR
CONSTITUTI	IONAL AUTHOR	IZATION FOR	THIS PROGI	RAM.							
The Patrol ha	is a 2000 Kenwo	th T800 beavy	-duty truck w	ith over 200	000 miles	This truck is ea	nuinned with a	specialty cran	e for lifting be	any test weigh	te used in
	and calibration o										
mileage.	and danstation o	r tradit dodico.	111000 000101		u u	tiono nixou ontoo t	ougout ano	otato. Tino tr	ack fields to	be replaced du	c to age and

RANK:	21	OF	27
			

Department - Public Safety		Budget Unit	t 81530C	
Division - Missouri State Highway Patrol			.	
DI Name - Scale Maintenance Truck	DI#1812045	HB Section	08.095	

4. DESCRIBE THE DETAILED ASSUMPTIONS USED TO DERIVE THE SPECIFIC REQUESTED AMOUNT. (How did you determine that the requested number of FTE were appropriate? From what source or standard did you derive the requested levels of funding? Were alternatives such as outsourcing or automation considered? If based on new legislation, does request tie to TAFP fiscal note? If not, explain why. Detail which portions of the request are one-times and how those amounts were calculated.)

A heavy-duty conventional cab truck equipped with a specialty dry freight body and crane, designed to transport test weights, is estimated to cost \$250,000. Fund 0644/4370.

5. BREAK DOWN THE REQUEST BY										
	Dept Req	Dept Req	Dept Req	Dept Req	Dept Req	Dept Req	Dept Req	Dept Req	Dept Req	
	GR	GR	FED	FED	OTHER	OTHER	TOTAL	TOTAL	One-Time	
Budget Object Class/Job Class	DOLLARS	FTE	DOLLARS	FTE	DOLLARS	FTE	DOLLARS	FTE	DOLLARS	Ε
		·					0			
							0	0.0		
Total PS	0	0.0	0	0.0	0	0.0	0	0.0	0	
							0			
							0			
560 - Motorized Equipment					250,000		250,000		250,000	
Total EE	0		0		250,000		250,000		250,000	
D District Co							0			
Program Distributions							0			
Total PSD	U		0		0		0		U	
Transfers										
Total TRF							0		0	
	•		•		•		J		J	
Grand Total	0	0.0	0	0.0	250,000	0.0	250,000	0.0	250,000	

RANK: 21 OF 27

Department - Public Safety				Budget Unit	81530C			·• —		
Division - Missouri State Highway Patrol DI Name - Scale Maintenance Truck		DI#1812045		HB Section	08.095					
Budget Object Class/Job Class	Gov Rec GR DOLLARS	Gov Rec GR FTE	Gov Rec FED DOLLARS	Gov Rec FED FTE	Gov Rec OTHER DOLLARS	Gov Rec OTHER FTE	Gov Rec TOTAL DOLLARS	Gov Rec TOTAL FTE	Gov Rec One-Time DOLLARS	 E
				-			0			
Total PS	0	0.0	0	0.0	0	0.0	0	0.0		
							0			
560 - Motorized Equipment Total EE	0		0	,	250,000 250,000		250,000 250,000		250,000 250,000	
Program Distributions Total PSD	0			,			<u>0</u>		0	-
Transfers Total TRF	0		0	5	0		0		0	_
Grand Total		0.0		0.0	250,000	0.0	250,000	0.0	250,000	

RANK: 21 OF 27

	ent - Public Safety	Budget Unit	81530C			
	Missouri State Highway Patrol - Scale Maintenance Truck DI#1812045	HB Section	08.095			
PERFO	DRMANCE MEASURES (If new decision item has an associa	ated core, separately id	dentify projected performance with & without additional			
6a.	Provide an effectiveness measure.	6b.	Provide an efficiency measure.			
	N/A		N/A			
6c.	Provide the number of clients/individuals served, if applicable.	6d.	Provide a customer satisfaction measure, if available.			
	N/A		N/A			
	EGIES TO ACHIEVE THE PERFORMANCE MEASUREMENT	T TADGETS:				

MISSOURI DEPARTMENT OF PUBLIC SAFETY DECISION ITE									
Budget Unit	FY 2016 ACTUAL DOLLAR	FY 2016 ACTUAL FTE	FY 2017 BUDGET DOLLAR	FY 2017 BUDGET FTE	FY 2018 DEPT REQ DOLLAR	FY 2018 DEPT REQ FTE	FY 2018 GOV REC DOLLAR	FY 2018 GOV REC FTE	
Decision Item									
Budget Object Class									
VEHICLE REPLACEMENT									
MSHP - Scale Maintenance Truck - 1812045									
MOTORIZED EQUIPMENT	O	0.00	0	0.00	0	0.00	250,000	0.00	
TOTAL - EE	0	0.00	0	0.00	0	0.00	250,000	0.00	
GRAND TOTAL	\$0	0.00	\$0	0.00	\$0	0.00	\$250,000	0.00	
GENERAL REVENUE	\$0	0.00	\$0	0.00	\$0	0.00	\$0	0.00	
FEDERAL FUNDS	\$0	0.00	\$0	0.00	\$0	0.00	\$0	0.00	
OTHER FUNDS	\$0	0.00	\$0	0.00	\$0	0.00	\$250,000	0.00	

CORE DECISION ITEM

Department	Public Safety					Budget Unit	81535C				
Division	Missouri State H	ighway Patro	l								
Core	Crime Labs					HB Section _	08.110				
1. CORE FINA	NCIAL SUMMARY			<u>.</u> .							
	F	/ 2018 Budg	et Request				FY 2018 Governor's Recommendation				
	GR	Federal	Other	Total	E		GR	Federal	Other	Total	Ε
PS	2,607,171	231,228	4,134,321	6,972,720		PS	2,607,171	231,228	4,134,321	6,972,720	
EE	961,293	900,000	2,717,762	4,579,055		EE	661,293	900,000	2,717,762	4,279,055	
PSD	100	0	0	100		PSD	100	0	0	100	
TRF	0	0	0	0		TRF	0	0	0	0	
Total	3,568,564	1,131,228	6,852,083	11,551,875	- =	Total	3,268,564	1,131,228	6,852,083	11,251,875	_
FTE	45.00	2.00	69.00	116.00)	FTE	45.00	2.00	69.00	116.00)
Est. Fringe	2,284,143	202,579	3,622,079	6,108,800	7	Est. Fringe	2,284,143	202,579	3,622,079	6,108,800	٦
_	oudgeted in House E ly to MoDOT, Highv	•		-		Note: Fringes to budgeted direct	-		•	•	
	ly to MoDOT, Highw Hwy (0644), CR:	vay Patrol, an	d Conservati	ion.	<u></u>		tly to MoDOT, H	lighway Patro	ol, and Conse	ervation.	

This core request is for funding for the Patrol's criminal laboratories. These labs process evidence to assist law enforcement in the apprehension and conviction of criminal offenders, involving cases submitted by a variety of governmental agencies. Services provided include chemical analysis (drug identification), DNA analysis, trace evidence comparisons (latent fingerprints), firearm identification, document examination, and shoeprint comparison.

3. PROGRAM LISTING (list programs included in this core funding)

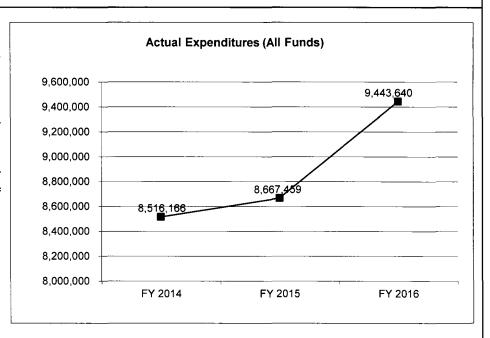
Crime Lab is the only program in this decision item.

CORE DECISION ITEM

L	ublic Safety	Budget Unit	81535C
Division M	lissouri State Highway Patrol		
Core C	Prime Labs	HB Section	08.110

4. FINANCIAL HISTORY

	FY 2014 Actual	FY 2015 Actual	FY 2016 Actual	FY 2017 Current Yr.
Appropriation (All Funds)	10,256,869	11,238,882	11,306,249	11,440,792
Less Reverted (All Funds)	(217,275)	(218,345)	(218,043)	N/A
Less Restricted (All Funds)) o	O O	o o	N/A
Budget Authority (All Funds)	10,039,594	11,020,537	11,088,206	N/A
Actual Expenditures (All Funds)	8,516,166	8,667,459	9,443,640	N/A
Unexpended (All Funds)	1,523,428	2,353,078	1,644,566	N/A
Unexpended, by Fund: General Revenue Federal Other	97,623 290,946 1,134,859	1,003,951 522,291 826,836	255,330 700,598 688,638	N/A N/A N/A



Reverted includes the statutory three-percent reserve amount (when applicable).

Restricted includes any Governor's Expenditure Restrictions which remained at the end of the fiscal year (when applicable).

NOTES:

CORE RECONCILIATION DETAIL

STATE

CRIME LABS

5. CORE RECONCILIATION DETAIL

		Budget Class	FTE	GR	Federal	Other	Total	Explanation
TAFP AFTER VETOE	S							
,,,		PS	116.00	2,607,171	120,145	4,134,321	6,861,637	
		EE	0.00	961,293	900,000	2,717,762	4,579,055	
		PD	0.00	100	0	0	100	
		Total	116.00	3,568,564	1,020,145	6,852,083	11,440,792	<u>.</u>
DEPARTMENT CORE	E ADJUSTME	NTS						
Core Reallocation	405 9478	PS	0.00	0	111,083	0	111,083	Reallocate overtime auth from Enf
NET DEF	PARTMENT (CHANGES	0.00	0	111,083	0	111,083	
DEPARTMENT CORE	REQUEST							
		PS	116.00	2,607,171	231,228	4,134,321	6,972,720	
		EE	0.00	961,293	900,000	2,717,762	4,579,055	
		PD	0.00	100	0	0	100	-
		Total	116.00	3,568,564	1,131,228	6,852,083	11,551,875	-
GOVERNOR'S ADDIT	TIONAL COR	E ADJUST	MENTS					
Core Reduction	1790 4343	EE	0.00	(300,000)	0	0	(300,000)	FY 18 core reduction
NET GO	VERNOR CH	ANGES	0.00	(300,000)	0	0	(300,000)	
GOVERNOR'S RECO	MMENDED	CORE						
		PS	116.00	2,607,171	231,228	4,134,321	6,972,720	
		EE	0.00	661,293	900,000	2,717,762	4,279,055	
		PD	0.00	100	0	0	100	
		Total	116.00	3,268,564	1,131,228	6,852,083	11,251,875	

DECISION ITEM SUMMARY

Budget Unit								
Decision Item	FY 2016	FY 2016	FY 2017	FY 2017	FY 2018	FY 2018	FY 2018	FY 2018
Budget Object Summary	ACTUAL	ACTUAL	BUDGET	BUDGET	DEPT REQ	DEPT REQ	GOV REC	GOV REC
Fund	DOLLAR	FTE	DOLLAR	FTE	DOLLAR	FTE	DOLLAR	FTE
CRIME LABS								
CORE								
PERSONAL SERVICES								
GENERAL REVENUE	2,224,040	41.46	2,607,171	45.00	2,607,171	45.00	2,607,171	45.00
DEPT PUBLIC SAFETY	117,038	2.39	120,145	2.00	231,228	2.00	231,228	2.00
STATE HWYS AND TRANS DEPT	3,563,675	67.93	3,878,874	63.00	3,878,874	63.00	3,878,874	63.00
CRIMINAL RECORD SYSTEM	147,420	2.84	190,797	4.00	190,797	4.00	190,797	4.00
DNA PROFILING ANALYSIS	62,748	2.00	64,650	2.00	64,650	2.00	64,650	2.00
TOTAL - PS	6,114,921	116.62	6,861,637	116.00	6,972,720	116.00	6,972,720	116.00
EXPENSE & EQUIPMENT								
GENERAL REVENUE	961,391	0.00	961,293	0.00	961,293	0.00	661,293	0.00
DEPT PUBLIC SAFETY	200,153	0.00	900,000	0.00	900,000	0.00	900,000	0.00
STATE FORENSIC LABORATORY	312,061	0.00	327,633	0.00	327,633	0.00	327,633	0.00
STATE HWYS AND TRANS DEPT	867,282	0.00	909,249	0.00	909,249	0.00	909,249	0.00
CRIMINAL RECORD SYSTEM	2,575	0.00	2,575	0.00	2,575	0.00	2,575	0.00
DNA PROFILING ANALYSIS	985,257	0.00	1,478,305	0.00	1,478,305	0.00	1,478,305	0.00
TOTAL - EE	3,328,719	0.00	4,579,055	0.00	4,579,055	0.00	4,279,055	0.00
PROGRAM-SPECIFIC								
GENERAL REVENUE	0	0.00	100	0.00	100	0.00	100	0.00
TOTAL - PD	0	0.00	100	0.00	100	0.00	100	0.00
TOTAL	9,443,640	116.62	11,440,792	116.00	11,551,875	116.00	11,251,875	116.00
Crime Labs - Hwy Fund Alignmnt - 1812050								
EXPENSE & EQUIPMENT								
STATE HWYS AND TRANS DEPT	0	0.00	0	0.00	0	0.00	300,000	0.00
TOTAL - EE	0	0.00	0	0.00	0	0.00	300,000	0.00
TOTAL	0	0.00	0	0.00	0	0.00	300,000	0.00
Crime Lab Backlog - 1812052								
PERSONAL SERVICES								
GENERAL REVENUE	0	0.00	0	0.00	0	0.00	475.000	0.00
TOTAL - PS		0.00		0.00	0	0.00	475,000	0.00
10 1/1E - 1 0	ŭ	3.50	ŭ	3.00	Ü	3.00	÷7.5,500	3.00

1/27/17 14:59

im_disummary

MISSOURI	DEPARTMENT	OF PUBLIC	SAFETY

DECISION ITEM SUMMARY

Budget Unit				-			-	
Decision Item Budget Object Summary	FY 2016 ACTUAL	FY 2016 ACTUAL	FY 2017 BUDGET	FY 2017 BUDGET	FY 2018 DEPT REQ	FY 2018 DEPT REQ	FY 2018 GOV REC	FY 2018 GOV REC
Fund	DOLLAR	FTE	DOLLAR	FTE	DOLLAR	FTE	DOLLAR	FTE
CRIME LABS								
Crime Lab Backlog - 1812052								
EXPENSE & EQUIPMENT GENERAL REVENUE		0 0.00	0	0.00	0	0.00	111,750	0.00
TOTAL - EE		0.00	0	0.00	0	0.00	111,750	0.00
TOTAL	-	0.00	0	0.00	0	0.00	586,750	0.00
GRAND TOTAL	\$9,443,64	40 116.62	\$11,440,792	116.00	\$11,551,875	116.00	\$12,138,625	116.00

FLEXIBILITY REQUEST FORM

BUDGET UNIT NUMBER: 81535C		DEPARTMENT:	Public Safety					
BUDGET UNIT NAME: CRIME L	ABS							
HOUSE BILL SECTION: 08.130	., 150	DIVISION:	Highway Patrol					
1. Provide the amount by fund of per	rsonal service flexibility and the	amount by fund of	expense and equipment flexibility you are					
		=	exibility is being requested among divisions,					
provide the amount by fund of flexibi	ility you are requesting in dollar a	and percentage ter	ms and explain why the flexibility is needed.					
DEPARTMENT F	REQUEST	GOVERNOR'S RECOMMENDATION						
		Provided that not more than 25% flexibility is allowed between personal service						
Personal Service GR 10% (Appr 4342)		and expense & equipment, and not more than 25% flexibility is allowed between						
Expense & Equipment GR 10% (4343)		1 ' '	•					
Personal Service Hwy 10% (Appr 5296) Expense & Equipment Hwy 10% (Appr 5297	7)		department, and not more than 10% flexibility is allowed to					
Personal Service DNA 10% (Appr 7280)	()	I '	onal service and expense & equipment between executive					
Expense & Equipment DNA 10% (Appr 728)	1)	branch departments provided that the total fte for the state does not increase.						
		w much flexibility	was used in the Prior Year Budget and the Current					
Year Budget? Please specify the am			The document of the four Budget and all ourself					
Tour Daugett Fredeo openly the unit		<u></u>						
	CURRENT Y		BUDGET REQUEST					
PRIOR YEAR	ESTIMATED AMO		ESTIMATED AMOUNT OF					
ACTUAL AMOUNT OF FLEXIBILITY U	SED FLEXIBILITY THAT W	VILL BE USED	FLEXIBILITY THAT WILL BE USED					
None	None		None					
None	None		None					
3. Please explain how flexibility was use	ed in the prior and/or current years.							
PRIOR Y	/EAD		CURRENT YEAR					
EXPLAIN ACT			EXPLAIN PLANNED USE					
EXPLAIN ACT	UAL USL		EXPLAIN FLANNED USE					
None			Nama					
			None					

Budget Unit	FY 2016	FY 2016	FY 2017	FY 2017	FY 2018	FY 2018	FY 2018	FY 2018
Decision Item	ACTUAL	ACTUAL	BUDGET	BUDGET	DEPT REQ	DEPT REQ	GOV REC	GOV REC
Budget Object Class	DOLLAR	FTE	DOLLAR	FTE	DOLLAR	FTE	DOLLAR	FTE
CRIME LABS								
CORE								
FISCAL&BUDGETARY ANALYST III	35,568	1.00	38,778	1.00	38,778	1.00	38,778	1.00
EXECUTIVE I	0	0.00	68,838	1.00	0	0.00	0	0.00
CRIMINALIST SUPERVISOR	1,482,995	21.62	1,246,767	18.00	1,246,767	18.00	1,246,767	18.00
CRIMINALIST III	2,769,711	48.53	3,403,309	53.00	3,403,309	53.00	3,403,309	53.00
CRIMINALIST II	578,642	12.15	531,770	9.00	531,770	9.00	531,770	9.00
CRIMINALIST !	421,505	10.36	582,102	12.00	582,102	12.00	582,102	12.00
CRIME LAB QUALITY ASSUR COORD	0	0.00	72,404	1.00	72,404	1.00	72,404	1.00
LABORATORY EVIDENCE TECH I	103,581	3.87	30,648	1.00	30,648	1.00	30,648	1.00
LABORATORY EVIDENCE TECH II	277,332	9.18	468,555	14.00	468,555	14.00	468,555	14.00
ASST DIR - CRIME LABORATORY	0	0.00	0	0.00	68,838	1.00	68,838	1.00
TECHNICIAN I	31,054	1.07	32,290	1.00	32,290	1.00	32,290	1.00
TECHNICIAN III	34,613	1.02	115,903	3.00	115,903	3.00	115,903	3.00
PROGRAM MANAGER	60,120	1.00	0	0.00	0	0.00	0	0.00
DIVISION DIRECTOR	91,296	1.00	95,633	1.00	95,633	1.00	95,633	1.00
DIVISION ASSISTANT DIRECTOR	20,253	0.24	0	0.00	0	0.00	0	0.00
CLERK	19,279	0.96	0	0.00	0	0.00	0	0.00
MISCELLANEOUS TECHNICAL	70,953	2.56	0	0.00	0	0.00	0	0.00
MISCELLANEOUS PROFESSIONAL	18,784	0.33	87,616	0.00	87,616	0.00	87,616	0.00
SPECIAL ASST-OFFICE & CLERICAL	84,533	1.00	87,024	1.00	87,024	1.00	87,024	1.00
BLDG/GNDS MAINT I TEMPORARY	14,702	0.73	0	0.00	0	0.00	0	0.00
OTHER	0	0.00	0	0.00	111,083	0.00	111,083	0.00
TOTAL - PS	6,114,921	116.62	6,861,637	116.00	6,972,720	116.00	6,972,720	116.00
TRAVEL, IN-STATE	18,106	0.00	3,712	0.00	3,712	0.00	3,712	0.00
TRAVEL, OUT-OF-STATE	69,128	0.00	1,033	0.00	1,033	0.00	1,033	0.00
FUEL & UTILITIES	0	0.00	140	0.00	140	0.00	140	0.00
SUPPLIES	1,322,600	0.00	2,328,674	0.00	2,328,674	0.00	2,028,674	0.00
PROFESSIONAL DEVELOPMENT	121,617	0.00	31,680	0.00	31,680	0.00	31,680	0.00
COMMUNICATION SERV & SUPP	14,134	0.00	8,018	0.00	8,018	0.00	8,018	0.00
PROFESSIONAL SERVICES	50,808	0.00	73,029	0.00	73,029	0.00	73,029	0.00
HOUSEKEEPING & JANITORIAL SERV	400	0.00	75	0.00	75	0.00	75	0.00
M&R SERVICES	701,942	0.00	150,331	0.00	150,331	0.00	150,331	0.00
COMPUTER EQUIPMENT	224,026	0.00	91,449	0.00	91,449	0.00	91,449	0.0

1/27/17 17:23 im_didetail

Page 47 of 130

MISSOURI DEPARTMENT	OF PUBLIC SAFET	Υ			_	Ī	DECISION I	TEM DETAIL
Budget Unit	FY 2016	FY 2016	FY 2017	FY 2017	FY 2018	FY 2018	FY 2018	FY 2018
Decision Item	ACTUAL	ACTUAL	BUDGET	BUDGET	DEPT REQ	DEPT REQ	GOV REC	GOV REC

Budget Unit Decision Item	FY 2016 ACTUAL	FY 2016 ACTUAL	FY 2017 BUDGET	FY 2017 BUDGET	FY 2018 DEPT REQ	FY 2018 DEPT REQ	FY 2018 GOV REC	FY 2018 GOV REC
Budget Object Class	DOLLAR	FTE	DOLLAR	FTE	DOLLAR	FTE	DOLLAR	FTE
CRIME LABS				_				
CORE								
MOTORIZED EQUIPMENT	21,572	0.00	20,898	0.00	20,898	0.00	20,898	0.00
OFFICE EQUIPMENT	88,840	0.00	10,672	0.00	10,672	0.00	10,672	0.00
OTHER EQUIPMENT	643,103	0.00	1,848,753	0.00	1,848,753	0.00	1,848,753	0.00
PROPERTY & IMPROVEMENTS	46,645	0.00	75	0.00	75	0.00	75	0.00
BUILDING LEASE PAYMENTS	0	0.00	125	0.00	125	0.00	125	0.00
EQUIPMENT RENTALS & LEASES	5,362	0.00	4,991	0.00	4,991	0.00	4,991	0.00
MISCELLANEOUS EXPENSES	436	0.00	4,050	0.00	4,050	0.00	4,050	0.00
REBILLABLE EXPENSES	0	0.00	1,350	0.00	1,350	0.00	1,350	0.00
TOTAL - EE	3,328,719	0.00	4,579,055	0.00	4,579,055	0.00	4,279,055	0.00
DEBT SERVICE	0	0.00	100	0.00	100	0.00	100	0.00
TOTAL - PD	0	0.00	100	0.00	100	0.00	100	0.00
GRAND TOTAL	\$9,443,640	116.62	\$11,440,792	116.00	\$11,551,875	116.00	\$11,251,875	116.00
GENERAL REVENUE	\$3,185,431	41.46	\$3,568,564	45.00	\$3,568,564	45.00	\$3,268,564	45.00
FEDERAL FUNDS	\$317,191	2.39	\$1,020,145	2.00	\$1,131,228	2.00	\$1,131,228	2.00
OTHER FUNDS	\$5,941,018	72.77	\$6,852,083	69.00	\$6,852,083	69.00	\$6,852,083	69.00

Department of Public Safety	_	
Program Name - Highway Patrol Crime Laboratory Division	_	
Program is found in the following core budget(s):		

1. What does this program do?

The Crime Laboratory Division provides forensic science support to the Missouri State Highway Patrol as well as to other law enforcement agencies throughout the state of Missouri by analyzing evidence recovered through criminal investigations. The division is also responsible for the Convicted Offender DNA Profiling program in Missouri. The division is internationally accredited by the American Society of Crime Laboratory Directors / Laboratory Accreditation Board (ASCLD/LAB) consisting of a full-service General Headquarters (GHQ) laboratory in Jefferson City, a full-service crime laboratory in Springfield, and six limited-service crime labs located in Macon, Park Hills, Carthage, Cape Girardeau, Willow Springs, and St. Joseph.

In the past several years, the Patrol laboratory has experienced substantial growth, beginning with the merger of the former SEMO Regional Crime Lab in Cape Girardeau and the MSSU Regional Crime Lab in Joplin into the state system. In addition, we expanded our services by opening a second full-service laboratory in Springfield in December 2008. Through a cooperative effort of local, state, and federal entities, a 30,000 square foot, full-service crime lab was opened in Springfield that provides a statewide benefit by relieving pressure on the General Headquarters lab in Jefferson City. The ultimate goal of this project is to increase our overall system capacity to perform casework and provide the law enforcement agencies we serve statewide with a reasonable turnaround time for all cases submitted to the lab. Additionally, the state appropriated funding to relocate the Joplin lab to a new facility in Carthage. This new facility was opened in September 2010, increasing the capacity of the lab system in both drug analysis and latent print examinations.

The General Headquarters lab provides services in the forensic disciplines of DNA, toxicology, latent fingerprints, firearms/tool marks, trace evidence, and drug chemistry. The Headquarters' lab is also responsible for the management of the Offender DNA Profiling program in Missouri and serves as the state CODIS Administrator. In 2012, the CODIS section analyzed 19,329 offender DNA samples and produced a total of 888 "hits" between crime scene samples and offender samples in the database. The Springfield Crime Lab also provides full-service in all six forensic disciplines. The Cape Girardeau lab offers forensic services in DNA toxicology, latent fingerprints, firearms and drug chemistry. The Carthage lab offers forensic services in drug chemistry and latent fingerprints. The Macon, St. Joseph, Park Hills, and Willow Springs labs provide services in the drug chemistry discipline. The strategic locations of these labs provide local law enforcement agencies easy access to the crime lab system. Any evidentiary items submitted to one lab can be transparently moved to other facilities in the system for appropriate analysis. The evidence can then be moved back to the local lab for pick up by the submitting agencies, thus relieving those agencies of long drives to central labs.

More than 80% of the 25,477 cases received by the division in 2014 were from outside agencies. The Crime Lab Division received evidence from over 500 law enforcement agencies last year; therefore, providing services to virtually every citizen in the state. Forensic examination of evidence is essential for the successful investigation and prosecution of criminal cases. Patrol criminalists also present expert testimony related to their examinations in court proceedings and provide training to law enforcement investigators on the capabilities of the forensic laboratory, as well as the proper collection and preservation of evidence.

Department of Public Safety

Program Name - Highway Patrol Crime Laboratory Division

Program is found in the following core budget(s):

2. What is the authorization for this program, i.e., federal or state statute, etc.? (Include the federal program number, if applicable.)

The Crime Laboratory Division provides support to the Patrol in fulfilling its responsibilities outlined in RSMo., Chapter 43.025 and 43.380. In addition, RSMo., Chapter 650.050-650.100 establishes a felon and sexual offender DNA Profiling program within the Highway Patrol. The Crime Laboratory is designated the state repository for the DNA samples and the corresponding CODIS database.

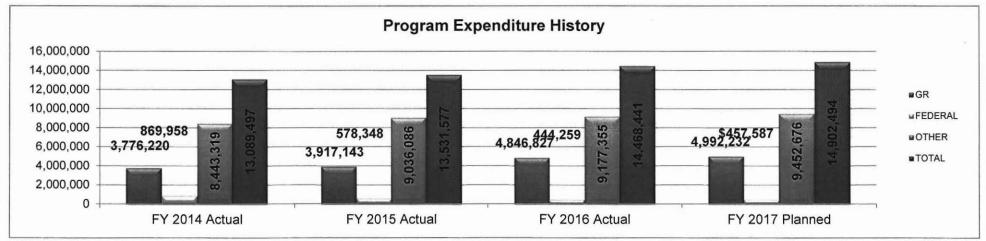
3. Are there federal matching requirements? If yes, please explain.

No

4. Is this a federally mandated program? If yes, please explain.

No

5. Provide actual expenditures for the prior three fiscal years and planned expenditures for the current fiscal year.



6. What are the sources of the "Other" funds?

Highway (0644), Criminal Records System (0671), State Forensic Laboratory (0591), DNA Profiling (0772), Retirement (0701), and OASDHI (0702)

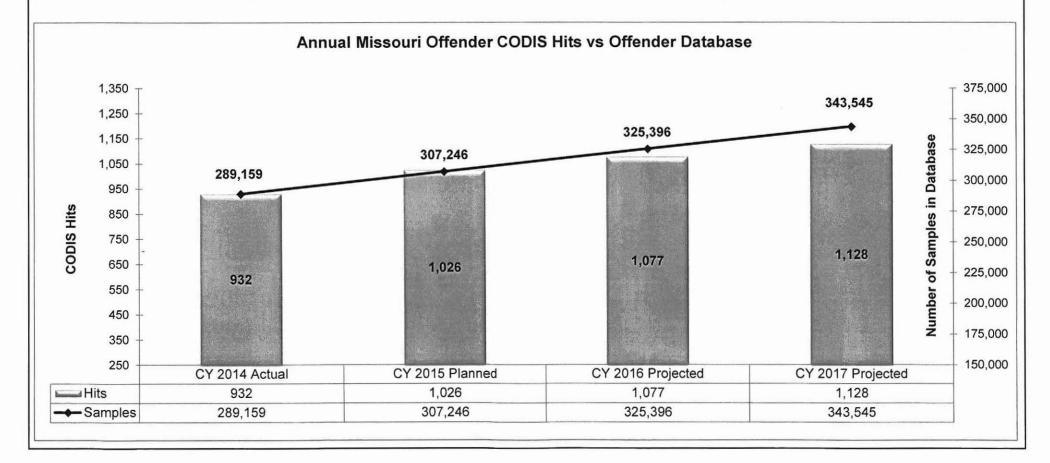
Department of Public Safety

Program Name - Highway Patrol Crime Laboratory Division

Program is found in the following core budget(s):

7a. Provide an effectiveness measure.

Effectiveness can best be described as correctly analyzing evidence and successfully presenting testimony in a court of law, with the ultimate outcome being the incarceration of the guilty and exoneration of the innocent. The demand for forensic science services is reflected by the continued high caseload at the Patrol Crime Laboratory. Examinations of evidence from clandestine methamphetamine labs, homicides, and sexual assaults have become more complex. For example, case samples which several years ago would not yield useable amounts of DNA, such as single hairs and cellular debris swabbed from clothing, can now be tested due to increased sensitivity using more effective instrumentation and methods. Such advances have made the Crime Laboratory even more critical for the successful investigation of crimes and prosecution of criminals.

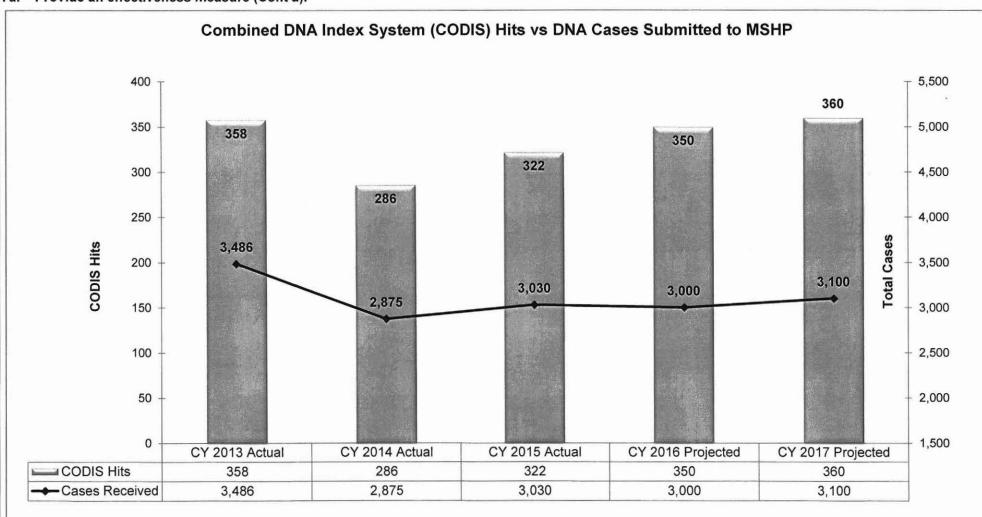


Department of Public Safety

Program Name - Highway Patrol Crime Laboratory Division

Program is found in the following core budget(s):

7a. Provide an effectiveness measure (Cont'd).

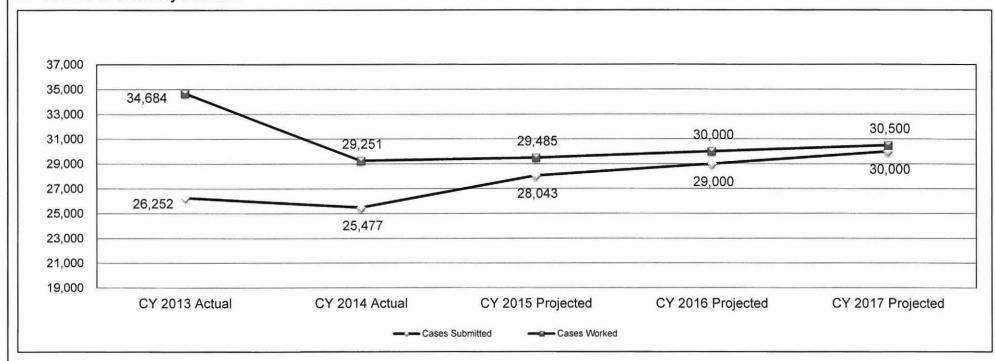


Department of Public Safety

Program Name - Highway Patrol Crime Laboratory Division

Program is found in the following core budget(s):

7b. Provide an efficiency measure.



7c. Provide the number of clients/individuals served, if applicable.

The Missouri State Highway Patrol Crime Laboratory provides forensic science support to any law enforcement agency in the state of Missouri. In 2014 the lab received evidence from more than 25,400 criminal cases and more than 500 law enforcement agencies, including other crime laboratories such as St. Louis City, St. Louis County, Independence and Kansas City. In addition, MSHP lab staff honored hundreds of subpoenas in Missouri's federal, state, and municipal courts. Due to the statewide nature of the agencies served, the number of individuals served is literally every resident in the state of Missouri.

7d. Provide a customer satisfaction measure, if available.

Prosecuting Attorneys are routinely contacted to evaluate testimony of Patrol criminalists in court. These evaluations are overwhelmingly positive. The Missouri State Highway Patrol public opinion surveys consistently rank the Patrol Crime Laboratory as a high priority among the citizens of Missouri.

6 OF

27

RANK:

JIVISION - WIISSC	ublic Safety ouri State High	wav Patrol			Budget Unit ₋	81535C				
I Name - High			D	I#1812050	HB Section	08.115				
. AMOUNT OF	REQUEST		·							
	FY	2018 Budget	Request			FY 2018	3 Governor's	Recommend	dation	
	GR	Federal	Other	Total E		GR	Federal	Other	Total E	=
rs	0	0	0	0	PS	0	0	0	0	
E	0	0	300,000	300,000	EE	0	0	300,000	300,000	
PSD	0	0	0	0	PSD	0	0	0	0	
rf	0	0	0	0	TRF	0	0	0	0	
Total	0	0	300,000	300,000	Total	0	0	300,000	300,000	
TE	0.00	0.00	0.00	0.00	FTE	0.00	0.00	0.00	0.00	
st. Fringe	0	0	0	0	Est. Fringe	0	0	0	0	
Vote: Fringes bi	udgeted in Hou	se Bill 5 excep	t for certain f	ringes	Note: Fringes	budgeted in F	House Bill 5 e.	xcept for certa	ain fringes	
oudgeted directly	y to MoDOT, Hi	ighway Patrol,	and Conserv	ration.	budgeted direc	ctly to MoDOT	, Highway Pa	itrol, and Con-	servation.	
Other Funds: Hig	ghway (0644)				Other Funds:	Highway (0644)			
. THIS REQUE	ST CAN BE CA	ATEGORIZED	AS:							
Nev	w Legislation			Ne	ew Program	_	X	Fund Switch		
Fed	leral Mandate		_	Pr	ogram Expansion	_	•	Cost to Contir	nue	
GR	Pick-Up		_	SI	pace Request	_		Equipment Re	eplacement	
Pay	/ Plan		_	O	ther:					

RANK:	6	OF	27
		_	

Department - Public Safety		Budget Unit 81535C
Division - Missouri State Highway Patrol		
DI Name - Highway Fund Alignment	DI#1812050	HB Section 08.115

4. DESCRIBE THE DETAILED ASSUMPTIONS USED TO DERIVE THE SPECIFIC REQUESTED AMOUNT. (How did you determine that the requested number of FTE were appropriate? From what source or standard did you derive the requested levels of funding? Were alternatives such as outsourcing or automation considered? If based on new legislation, does request tie to TAFP fiscal note? If not, explain why. Detail which portions of the request are one-times and how those amounts were calculated.)

The requested level of funding is a portion of the ongoing appropriation in the Patrol's core budget. (0644/5297)

	Dept Req	Dept Req	Dept Req	Dept Req	Dept Req	Dept Req	Dept Req	Dept Req	Dept Req	
	GR	GR	FED	FED	OTHER	OTHER	TOTAL	TOTAL	One-Time	
Budget Object Class/Job Class	DOLLARS	FTE	DOLLARS	FTE	DOLLARS	FTE	DOLLARS	FTE	DOLLARS	E
							0			
							0	0.0		
Total PS	0	0.0	0	0.0	0	0.0	0	0.0	0	
							0			
							0			
190 - Supplies					300,000		300,000			
Total EE			0		300,000		300,000		0	
Program Distributions							0			
Total PSD			0		0		0		0	
Transfers										
Total TRF					0		0		<u>_</u>	
- 	•		•		•		J		ŭ	
Grand Total	0	0.0	0	0.0	300,000	0.0	300,000	0.0	0	

NEW DECISION ITEM
RANK: ____6 OF ___27

Department - Public Safety				Budget Unit	81535C		-11-			
Division - Missouri State Highway Patrol DI Name - Highway Fund Alignment		DI#1812050		HB Section	08.115					
Budget Object Class/Job Class	Gov Rec GR DOLLARS	Gov Rec GR FTE	Gov Rec FED DOLLARS	Gov Rec FED FTE	Gov Rec OTHER DOLLARS	Gov Rec OTHER FTE	Gov Rec TOTAL DOLLARS	Gov Rec TOTAL FTE	Gov Rec One-Time DOLLARS	E
							0	0.0		
Total PS	0	0.0	0	0.0	0	0.0	0	0.0		
190 - Supplies Total EE	0		0	-	300,000 300,000		300,000 300,000		0	
Program Distributions Total PSD	0		0	-	0		0		0	
Transfers Total TRF	0	-	0	-	0		0		0	
Grand Total		0.0	0	0.0	300,000	0.0	300,000	0.0	0	

	RANK: _	6	_ OF	27	-
Departme	ent - Public Safety		Budget Unit	81535C	
	- Missouri State Highway Patrol		_		•
DI Name	- Highway Fund Alignment DI#1812050		HB Section	08.115	-
6. PERFO	DRMANCE MEASURES (If new decision item has an assoc	ciated core	e, separately id	entify projec	ted performance with & without additional
6a.	Provide an effectiveness measure.		6b.	Provide an	efficiency measure.
	N/A			N/A	
6c.	Provide the number of clients/individuals served, if applicable.		6d.	Provide a co available.	ustomer satisfaction measure, if
	N/A			N/A	
7. STRA	TEGIES TO ACHIEVE THE PERFORMANCE MEASUREME	NT TARGE	TS:		
N/A					
L					

MISSOURI DEPARTMENT OF PUB	LIC SAFET	(DECISION ITE	M DETAIL
Budget Unit Decision Item Budget Object Class	FY 2016 ACTUAL DOLLAR	FY 2016 ACTUAL FTE	FY 2017 BUDGET DOLLAR	FY 2017 BUDGET FTE	FY 2018 DEPT REQ DOLLAR	FY 2018 DEPT REQ FTE	FY 2018 GOV REC DOLLAR	FY 2018 GOV REC FTE
CRIME LABS							3022 (
Crime Labs - Hwy Fund Alignmnt - 1812050								
SUPPLIES	0	0.00	0	0.00	0	0.00	300,000	0.00
TOTAL - EE	0	0.00	0	0.00	0	0.00	300,000	0.00
GRAND TOTAL	\$0	0.00	\$0	0.00	\$0	0.00	\$300,000	0.00
GENERAL REVENUE	\$0	0.00	\$0	0.00	\$0	0.00	\$0	0.00
FEDERAL FUNDS	\$0	0.00	\$0	0.00	\$0	0.00	\$0	0.00
OTHER FUNDS	\$0	0.00	\$0	0.00	\$0	0.00	\$300,000	0.00

OF

27

RANK:

	nt - Public Safety		<u> </u>		Budget Unit	81535C			
	Missouri State Highv Crime Lab Backlog	vay Patrol _)I#1 <u>812052</u>	HB Section	08.115			
. AMOU	NT OF REQUEST	_							
	FY 2	018 Budget	Request			FY 2018	8 Governor's	Recommend	dation
	GR	Federal	Other	Total	E	GR	Federal	Other	Total
PS	475,000	0	0	475,000	PS	475,000	0	0	475,000
EE	111,750	0	0	111,750	EE	111,750	0	0	111,750
PSD	0	0	0	0	PSD	0	0	0	0
TRF	0	0	0	0	TRF	0	0	0	0
Γotal	586,750	0	0	586,750	Total	586,750	0	0	586,750
TE	0.00	0.00	0.00	0.00	FTE	0.00	0.00	0.00	0.00
Est. Fring		0	0	410,733	Est. Fringe	410,733	0	0	410,733
	ges budgeted in House	•		_	Note: Fringes	-		•	•
udgeted o	directly to MoDOT, Hig	hway Patrol,	and Conserv	ration.	budgeted direc	ctly to MoDOT	Г, Highway Pat	rol, and Con-	servation.
Other Fund	ds:				Other Funds:				
2. THIS RE	EQUEST CAN BE CA	FEGORIZED	AS:						
	New Legislation				New Program		F	und Switch	
	Federal Mandate		_		Program Expansion	-		Cost to Contir	nue
	GR Pick-Up		_		Space Request	•	E	quipment Re	eplacement
	Pay Plan		_	X	Other:	•			

The Missouri State Highway Patrol Crime Laboratory serves over 500 agencies statewide and received 28,034 cases in 2015, a 10% increase over the previous year. The Crime Laboratory Division has experienced chronic case backlog problems and lengthy case turnaround times for many years. The primary cause of this backlog is inadequate staffing levels of trained Criminalists, due to turnover. This backlog, turnover, and Criminalist salaries are inter-related. Low salaries contribute to turnover, which leads to backlogs. Recent salary studies of crime laboratory salaries throughout the Midwest consistently show Patrol salaries to be among the lowest of all laboratories. This results in problems hiring qualified personnel and retaining them once trained. In the Crime Lab setting, efficiency equals output. To help improve and ensure continued efficiency in the Patrol's various crime labs, we propose adding the classification of Criminalist IV.

RANK:	6	OF	27
-			

Department - Public Safety		Budget Unit 81535C	
Division - Missouri State Highway Patrol			
DI Name - Crime Lab Backlog	DI#1812052	HB Section08.115	

4. DESCRIBE THE DETAILED ASSUMPTIONS USED TO DERIVE THE SPECIFIC REQUESTED AMOUNT. (How did you determine that the requested number of FTE were appropriate? From what source or standard did you derive the requested levels of funding? Were alternatives such as outsourcing or automation considered? If based on new legislation, does request tie to TAFP fiscal note? If not, explain why. Detail which portions of the request are one-times and how those amounts were calculated.)

There are currently 29 Criminalist III's who would be eligible for advancement to Criminalist IV. The cost of implementing this proposal would be \$214,368 for these 29 FTE. Due to salary compression, salaries of positions above Criminalist IV (Criminalist Supervisor, Lab Manager and above) will need adjustment as well, with amounts to be determined by the Human Resources Division. This proposal will leave sufficient remaining funds for future promotions to Criminalist IV, as well as for paid overtime projects. With the retention of these skilled employees, overall efficiency will increase, thereby necessitating the purchase of additional equipment to ensure maximum productivity, leading to a reduced backlog. (Salary 0101/4342; EE 0101/4343)

5. BREAK DOWN THE REQUEST BY B	REAK DOWN THE REQUEST BY BUDGET OBJECT CLASS, JOB CLASS, AND FUND SOURCE. IDENTIFY ONE-TIME COSTS.									
	Dept Req	Dept Req	Dept Req	Dept Req	Dept Req	Dept Req	Dept Req	Dept Req	Dept Req	
	GR	GR	FED	FED	OTHER	OTHER	TOTAL	TOTAL	One-Time	
Budget Object Class/Job Class	DOLLARS	FTE	DOLLARS	FTE	DOLLARS	FTE	DOLLARS	FTE	DOLLARS	Ε
100 - Wages V99999/Other	475,000				-		475,000			
							0	0.0		
Total PS	475,000	0.0	0	0.0	0	0.0	475,000	0.0	0	
590 - Other equipment	111,750						111,750			
Total EE	111,750		0		0		111,750		0	
Program Distributions							0			
Total PSD	0		0		0		0		0	
Transfers										
Total TRF	0		0		0		0		0	
Grand Total	586,750	0.0	0	0.0	0	0.0	586,750	0.0	0	
									-	

RANK: 6 OF 27

Department - Public Safety				Budget Unit	81535C					
Division - Missouri State Highway Patrol			•							
DI Name - Crime Lab Backlog		DI#1812052	•	HB Section	08.115					
	Gov Rec	Gov Rec	Gov Rec	Gov Rec	Gov Rec	Gov Rec	Gov Rec	Gov Rec	Gov Rec	
	GR	GR	FED	FED	OTHER	OTHER	TOTAL	TOTAL	One-Time	
Budget Object Class/Job Class	DOLLARS	FTE	DOLLARS	FTE	DOLLARS	FTE	DOLLARS	FTE	DOLLARS	Ε
100 - Wages V99999/Other	475,000						475,000			
							0	0.0		
Total PS	475,000	0.0	0	0.0	0	0.0	475,000	0.0	0	
590 - Other equipment	111,750						111,750			
Total EE	111,750		0	7	0		111,750		0	
Program Distributions	W. 2021			_			0			
Total PSD	0		0	1	0		0		0	
Transfers										
Total TRF	0	•	0	5	0		0		0	
Grand Total	586,750	0.0	0	0.0	0	0.0	586,750	0.0	0	
							-			

RANK: ____6 OF ___27

with & without additional
ıre.
tion measure, if
_

MISSOURI DEPARTMENT OF PUB	LIC SAFETY	•					DECISION IT	EM DETAIL
Budget Unit	FY 2016	FY 2016	FY 2017	FY 2017	FY 2018	FY 2018	FY 2018	FY 2018
Decision Item	ACTUAL	ACTUAL	BUDGET	BUDGET	DEPT REQ	DEPT REQ	GOV REC	GOV REC
Budget Object Class	DOLLAR	F <u>T</u> E	DOLLAR	FTE	DOLLAR	FTE	DOLLAR	FTE
CRIME LABS								
Crime Lab Backlog - 1812052								
OTHER	0	0.00	0	0.00	0	0.00	475,000	0.00
TOTAL - PS	0	0.00	0	0.00	0	0.00	475,000	0.00
OTHER EQUIPMENT	0	0.00	0	0.00	0	0.00	111,750	0.00
TOTAL - EE	0	0.00	0	0.00	0	0.00	111,750	0.00
GRAND TOTAL	\$0	0.00	\$0	0.00	\$0	0.00	\$586,750	0.00
GENERAL REVENUE	\$0	0.00	\$0	0.00	\$0	0.00	\$586,750	0.00
FEDERAL FUNDS	\$0	0.00	\$0	0.00	\$0	0.00	\$0	0.00
OTHER FUNDS	\$0	0.00	\$0	0.00	\$0	0.00	\$0	0.00

CORE DECISION ITEM

Decidence Library

045400

Department	Public Safety					Budget Unit	81540C				
Division	Missouri State H	ighway Patro	l								
Core	Academy					HB Section	08.115				
1. CORE FINA	NCIAL SUMMARY										_
	FY	['] 2018 Budg	et Request				FY 2018	Governor's	Recommend	ation	
	GR	Federal	Other	Total	E		GR	Federal	Other	Total	
PS	81,386	0	1,621,921	1,703,307		PS	81,386	0	1,621,921	1,703,307	_
EE	0	59,655	724,733	784,388		EE	0	59,655	724,733	784,388	
PSD	0	0	10,000	10,000		PSD	0	0	10,000	10,000	
TRF	0	0	0	0		TRF	0	0	0	0	
Total	81,386	59,655	2,356,654	2,497,695	=	Total	81,386	59,655	2,356,654	2,497,695	=
FTE	1.00	0.00	34.00	35.00)	FTE	1.00	0.00	34.00	35.00)
Est. Fringe	71,302	0	1,420,965	1,492,267]	Est. Fringe	71,302	0	1,420,965	1,492,267	٦
Note: Fringes I	budgeted in House E	Bill 5 except f	or certain frin	ges		Note: Fringes b	udgeted in Hou	use Bill 5 exc	ept for certair	fringes	٦
budgeted direct	tly to MoDOT, Highw	∕ay Patrol, ar	nd Conservati	on.	_	budgeted directl	y to MoDOT, F	lighway Patro	ol, and Conse	ervation.	╝
Other Funds:	Hwy (0644), Gan	n (0286) and	HPA (0674)			Other Funds: Hv	wy (0644), Gar	n (0286) and	HPA (0674)		
2. CORE DESC	RIPTION										

This core request is for funding for the Patrol's training academy. Training is provided at four levels: basic (officers are taught modern police methods, skills, and procedures to meet the statutory requirements for certification), specialized (officers become experts in areas such as firearms, radar, blood alcohol testing, etc), inservice/proficiency (officers are kept current in areas of criminal justice responsibilities and duties), and administrative (first-line supervisors, police chiefs, sheriffs, etc. are able to develop better supervision and management skills).

3. PROGRAM LISTING (list programs included in this core funding)

Academy is the only program in this decision item.

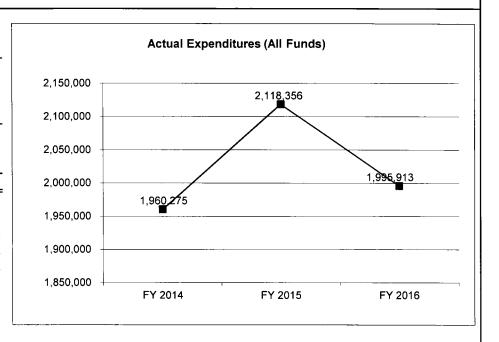
Dulette Oefet

CORE DECISION ITEM

Department	Public Safety	Budget Unit	81540C
Division	Missouri State Highway Patrol		
Core	Academy	HB Section	08.115
	······································		

4. FINANCIAL HISTORY

	FY 2014 Actual	FY 2015 Actual	FY 2016 Actual	FY 2017 Current Yr.
Appropriation (All Funds)	2,388,015	2,439,166	2,454,168	2,497,695
Less Reverted (All Funds)	(47,055)	(50,935)	(51,370)	N/A
Less Restricted (All Funds)) o	0) O	N/A
Budget Authority (All Funds)	2,340,960	2,388,231	2,402,798	N/A
Actual Expenditures (All Funds)	1,960,275	2,118,356	1,995,913	N/A
Unexpended (All Funds)	380,685	269,875	406,885	N/A
·				
Unexpended, by Fund:				
General Revenue	9,741	2,749	2,814	N/A
Federal	27,346	31,933	24,978	N/A
Other	343,598	235,193	379,093	N/A



Reverted includes the statutory three-percent reserve amount (when applicable).

Restricted includes any Governor's Expenditure Restrictions which remained at the end of the fiscal year (when applicable).

NOTES:

CORE RECONCILIATION DETAIL

STATE

SHP ACADEMY

5. CORE RECONCILIATION DETAIL

	Budget						
	Class	FTË	GR	Federal	Other	Total	Ε
TAFP AFTER VETOES							
	PS	35.00	81,386	0	1,621,921	1,703,307	
	EE	0.00	0	59,655	724,733	784,388	
	PD	0.00	0	0	10,000	10,000	ı
	Total	35.00	81,386	59,655	2,356,654	2,497,695	-
DEPARTMENT CORE REQUEST							_
	PS	35.00	81,386	0	1,621,921	1,703,307	•
	EE	0.00	0	59,655	724,733	784,388	;
	PD	0.00	0	0	10,000	10,000	<u> </u>
	Total	35.00	81,386	59,655	2,356,654	2,497,695	-
GOVERNOR'S RECOMMENDED	CORE						
	PS	35.00	81,386	0	1,621,921	1,703,307	•
	EE	0.00	0	59,655	724,733	784,388	;
	PD	0.00	0	0	10,000	10,000	<u>)</u>
	Total	35.00	81,386	59,655	2,356,654	2,497,695	<u> </u>

MISSOURI DEPARTMENT OF PUBLIC SAFETY

DECISION ITEM SUMMARY

Budget Unit								*
Decision Item	FY 2016	FY 2016	FY 2017	FY 2017	FY 2018	FY 2018	FY 2018	FY 2018
Budget Object Summary	ACTUAL	ACTUAL	BUDGET	BUDGET	DEPT REQ	DEPT REQ	GOV REC	GOV REC
Fund	DOLLAR	FTE	DOLLAR	FTE	DOLLAR	FTE	DOLLAR	FTE
SHP ACADEMY								
CORE								
PERSONAL SERVICES								
GENERAL REVENUE	74,582	0.88	81,386	1.00	81,386	1.00	81,386	1.00
GAMING COMMISSION FUND	165,166	5.79	174,718	6.00	174,718	6.00	174,718	6.00
STATE HWYS AND TRANS DEPT	1,261,896	26.39	1,344,722	25.00	1,344,722	25.00	1,344,722	25.00
HIGHWAY PATROL ACADEMY	88,971	3.89	102,481	3.00	102,481	3.00	102,481	3.00
TOTAL - PS	1,590,615	36.95	1,703,307	35.00	1,703,307	35.00	1,703,307	35.00
EXPENSE & EQUIPMENT								
DEPT PUBLIC SAFETY	34,677	0.00	59,655	0.00	59,655	0.00	59,655	0.00
GAMING COMMISSION FUND	63,444	0.00	79,440	0.00	79,440	0.00	79,440	0.00
STATE HWYS AND TRANS DEPT	66,342	0.00	73,576	0.00	73,576	0.00	73,576	0.00
HIGHWAY PATROL ACADEMY	230,916	0.00	571,717	0.00	571,717	0.00	571,717	0.00
TOTAL - EE	395,379	0.00	784,388	0.00	784,388	0.00	784,388	0.00
PROGRAM-SPECIFIC								
HIGHWAY PATROL ACADEMY	9,919	0.00	10,000	0.00	10,000	0.00	10,000	0.00
TOTAL - PD	9,919	0.00	10,000	0.00	10,000	0.00	10,000	0.00
TOTAL	1,995,913	36.95	2,497,695	35.00	2,497,695	35.00	2,497,695	35.00
GRAND TOTAL	\$1,995,913	36.95	\$2,497,695	35.00	\$2,497,695	35.00	\$2,497,695	35.00

FLEXIBILITY REQUEST FORM

BUDGET UNIT NUMBER: 81540C	Į.	DEPARTMENT:	Public Safety				
BUDGET UNIT NAME: SHP ACADEMY							
HOUSE BILL SECTION: 08.135		DIVISION:	Highway Patrol				
provide the amount by fund of flexibility you	d explain why the flexibili are requesting in dollar a	ity is needed. If 1	flexibility is being requested among divisions, rms and explain why the flexibility is needed.				
DEPARTMENT REQUEST			GOVERNOR'S RECOMMENDATION				
None		Provided that not more than 25% flexibility is allowed between personal service and expense & equipment, and not more than 25% flexibility is allowed between divisions within the department, and not more than 10% flexibility is allowed to reallocation of personal service and expense & equipment between executive branch departments provided that the total fte for the state does not increase.					
2. Estimate how much flexibility will be used Year Budget? Please specify the amount.	for the budget year. How	v much flexibility	was used in the Prior Year Budget and the Current				
	CURRENT YI	EAR	BUDGET REQUEST				
PRIOR YEAR	ESTIMATED AMO		ESTIMATED AMOUNT OF				
ACTUAL AMOUNT OF FLEXIBILITY USED	FLEXIBILITY THAT W	ILL BE USED	FLEXIBILITY THAT WILL BE USED				
None	None		None				
3. Please explain how flexibility was used in the p	orior and/or current years.						
		·					
PRIOR YEAR EXPLAIN ACTUAL USE	<u></u>		CURRENT YEAR EXPLAIN PLANNED USE				
None			None				

Budget Unit	FY 2016	FY 2016	FY 2017	FY 2017	FY 2018	FY 2018	FY 2018	FY 2018
Decision Item	ACTUAL	ACTUAL	BUDGET	BUDGET	DEPT REQ	DEPT REQ	GOV REC	GOV REC
Budget Object Class	DOLLAR	FTE	DOLLAR	FTE	DOLLAR	FTE	DOLLAR	FTE
SHP ACADEMY								
CORE								
CLERK-TYPIST III	58,812	2.00	53,207	2.00	53,207	2.00	53,207	2.00
FISCAL&BUDGETARY ANALYST III	33,180	1.00	40,171	1.00	40,171	1.00	40,171	1.00
COOKI	16,134	0.72	0	0.00	0	0.00	0	0.00
COOK II	30,005	1.30	0	0.00	0	0.00	0	0.00
COOK III	50,436	2.00	114,335	4.00	114,335	4.00	114,335	4.00
COOK SUPERVISOR	59,009	2.00	74,804	2.00	74,804	2.00	74,804	2.00
FOOD SERVICE MANAGER	31,512	1.00	43,022	1.00	43,022	1.00	43,022	1.00
FOOD SERVICE HELPER I	28,352	1.35	0	0.00	0	0.00	0	0.00
FOOD SERVICE HELPER II	55,012	2.52	101,481	4.00	101,481	4.00	101,481	4.00
VIDEO PROD. SPECIALIST II	76,977	2.00	85,469	2.00	85,469	2.00	85,469	2.00
POST PROGRAM COORDINATOR	31,492	0.92	39,477	1.00	39,477	1.00	39,477	1.00
BUILDING & GROUNDS MAINT I	37,037	1.57	0	0.00	0	0.00	0	0.00
BUILDING & GROUNDS MAINT II	58,904	2.29	107,976	4.00	107,976	4.00	107,976	4.00
BUILDING & GROUNDS MAINT SUPV	32,472	1.00	31,946	1.00	31,946	1.00	31,946	1.00
CAPTAIN	77,600	0.83	98,694	1.00	98,694	1.00	98,694	1.00
LIEUTENANT	152,715	1.80	169,199	2.00	169,199	2.00	169,199	2.00
SERGEANT	537,613	7.29	618,447	8.00	620,161	8.00	620,161	8.00
CORPORAL	59,074	1.04	71,640	1.00	71,640	1.00	71,640	1.00
TROOPER 1ST CLASS	55,576	1.00	1,714	0.00	0	0.00	0	0.00
COMPUTER INFO TECH SPEC II	14,686	0.25	0	0.00	0	0.00	0	0.00
CLERK	325	0.02	0	0.00	0	0.00	0	0.00
SPECIAL ASST-OFFICE & CLERICAL	67,572	1.75	51,725	1.00	51,725	1.00	51,725	1.00
BLDG/GNDS MAINT I TEMPORARY	26,120	1.30	0	0.00	0	0.00	0	0.00
TOTAL - PS	1,590,615	36.95	1,703,307	35.00	1,703,307	35.00	1,703,307	35.00
TRAVEL, IN-STATE	5,042	0.00	2,891	0.00	2,891	0.00	2,891	0.00
TRAVEL, OUT-OF-STATE	15,300	0.00	4,336	0.00	4,336	0.00	4,336	0.00
FUEL & UTILITIES	. 0	0.00	43,250	0.00	43,250	0.00	43,250	0.00
SUPPLIES	290,107	0.00	515,506	0.00	515,506	0.00	515,506	0.00
PROFESSIONAL DEVELOPMENT	9,689	0.00	21,809	0.00	21,809	0.00	21,809	0.00
COMMUNICATION SERV & SUPP	2,807	0.00	6,975	0.00	6,975	0.00	6,975	0.00
PROFESSIONAL SERVICES	12,476	0.00	85,719	0.00	85,719	0.00	85,719	0.00

1/27/17 17:23 im_didetail

HOUSEKEEPING & JANITORIAL SERV

Page 51 of 130

0.00

4,867

4,867

0.00

4,867

0.00

0.00

6,845

MISSOURI DEPARTMENT OF PUBLIC SAFETY **DECISION ITEM DETAIL Budget Unit** FY 2016 FY 2016 FY 2017 FY 2017 FY 2018 FY 2018 FY 2018 FY 2018 **Decision Item ACTUAL ACTUAL BUDGET BUDGET DEPT REQ DEPT REQ GOV REC GOV REC Budget Object Class DOLLAR** FTE **DOLLAR** FTE **DOLLAR** FTE **DOLLAR** FTE SHP ACADEMY CORE M&R SERVICES 3,711 0.00 8.642 0.00 8.642 0.00 8.642 0.00 COMPUTER EQUIPMENT 0 0.00 12,988 0.00 12,988 0.00 12,988 0.00 2,245 0.00 8,066 0.00 8,066 0.00 8,066 0.00 OFFICE EQUIPMENT 45,645 0.00 29,715 0.00 29,715 0.00 29,715 0.00 OTHER EQUIPMENT 550 0.00 550 0.00 550 0.00 PROPERTY & IMPROVEMENTS 0 0.00 500 0.00 4,450 0.00 4,450 0.00 4,450 0.00 **BUILDING LEASE PAYMENTS** 14,147 0.00 14,147 0.00 **EQUIPMENT RENTALS & LEASES** 888 0.00 14,147 0.00 124 0.00 17,677 0.00 17,677 0.00 17,677 0.00 MISCELLANEOUS EXPENSES REBILLABLE EXPENSES 0 0.00 2,800 0.00 2,800 0.00 2,800 0.00 **TOTAL - EE** 395.379 784,388 0.00 784.388 0.00 784,388 0.00 0.00 REFUNDS 9,919 0.00 10,000 0.00 10,000 0.00 10,000 0.00 **TOTAL - PD** 9.919 10,000 0.00 10,000 0.00 10.000 0.00 0.00 **GRAND TOTAL** \$1,995,913 36.95 \$2,497,695 35.00 \$2,497,695 35.00 \$2,497,695 35.00 **GENERAL REVENUE** \$74,582 0.88 \$81,386 1.00 \$81,386 1.00 \$81,386 1.00 **FEDERAL FUNDS** \$34,677 \$59,655 0.00 \$59,655 0.00 \$59,655 0.00 0.00

\$2,356,654

34.00

\$2,356,654

34.00

\$2,356,654

\$1,886,654

36.07

OTHER FUNDS

34.00

Department of Public Safety	
Program Name - Highway Patrol Training Division	
Program is found in the following core budget(s):	

1. What does this program do?

The Training Academy's primary function is to provide a structured, para-military training environment that will challenge the recruit physically, mentally, and academically. Following a rigorous selection process, recruits attend 25 weeks of intense training. Additionally, the Academy provides centralized training programs by preparing, conducting, and coordinating continuing education, management training rule, and recertification courses in decentralized locations throughout the state. The Academy coordinates instructor selection, training, evaluation, and certification in accordance with the Department of Public Safety, Peace Officer Standards and Training (POST) regulations. The Academy is an approved peace officer training center under Chapter 590, RSMo. As such, it provides career enhancement courses to Patrol employees and any peace officer upon proper application and payment of appropriate fees. The Academy serves over 200 law enforcement agencies throughout Missouri and the United States. The Academy receives no General Revenue funding. All monies received from outside agencies attending classes at the Academy are deposited in a Highway Patrol Academy (HPA) revolving fund which accounts for approximately 75% of the Academy's expense and equipment budget.

2. What is the authorization for this program, i.e., federal or state statute, etc.? (Include the federal program number, if applicable.)

Chapter 43.020, RSMo. requires Highway Patrol personnel to have all powers necessary to fully and effectively carry out the purposes of Chapter 43. This includes the basic training and continuing education requirements necessary to maintain peace officer certification per Chapter 590, RSMo. Sections 590.145 and 33.080 RSMo are sources of authority for the existence and use of HPA funds.

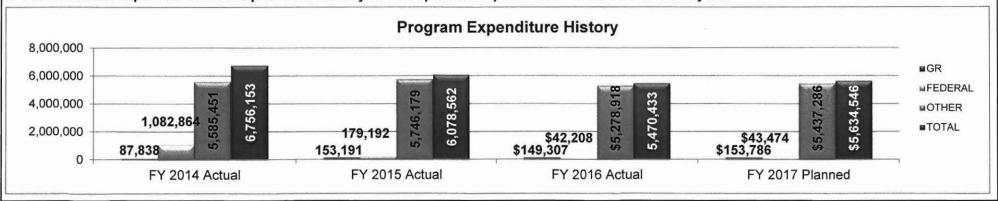
3. Are there federal matching requirements? If yes, please explain.

No

4. Is this a federally mandated program? If yes, please explain.

No

5. Provide actual expenditures for the prior three fiscal years and planned expenditures for the current fiscal year.



Department of Public Safety

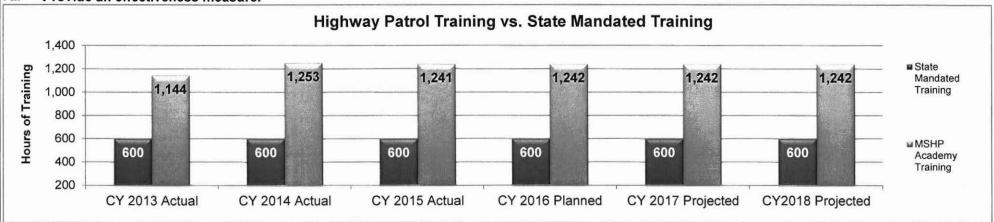
Program Name - Highway Patrol Training Division

Program is found in the following core budget(s):

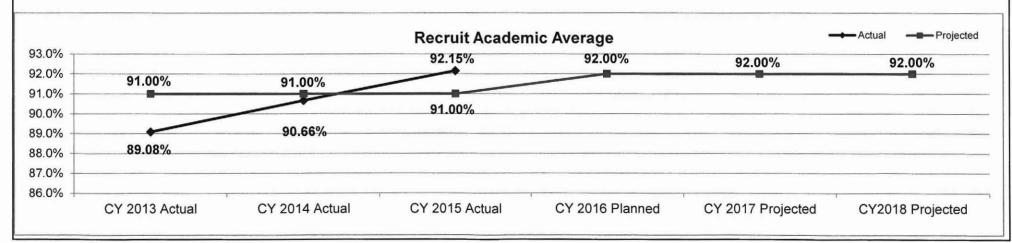
6. What are the sources of the "Other" funds?

Hwy (0644), Gaming (0286), Drug Seizure (0194), WP (0400), CRS (0671), HPA (0674) Retirement (0701), OASDHI (0702), and MCHCP (0765)

7a. Provide an effectiveness measure.



A Class A Highway Patrol license requires a minimum of 1,000 hours of training which we still exceed by over 100 hours. Due to time constraints implemented in 2013, some hours in non-essential courses were adjusted.

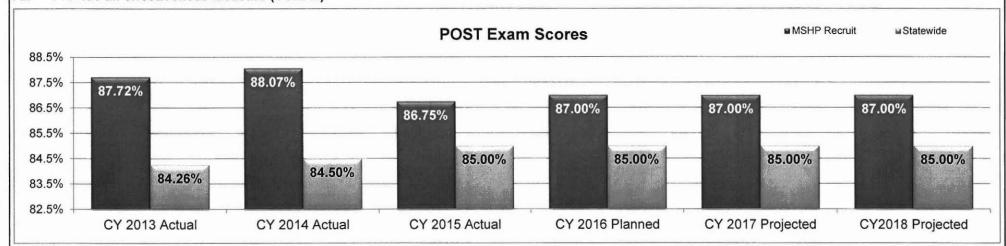


Department of Public Safety

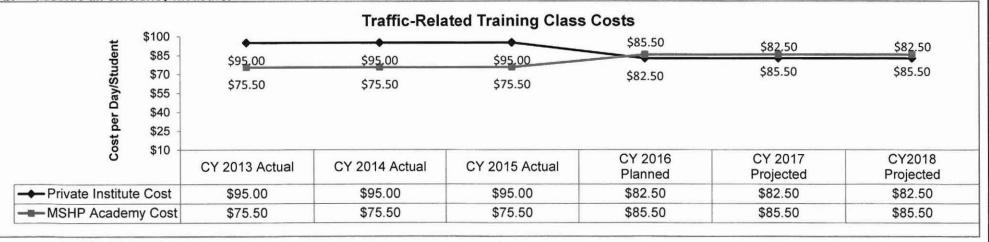
Program Name - Highway Patrol Training Division

Program is found in the following core budget(s):

7a. Provide an effectiveness measure (Cont'd.)



7b. Provide an efficiency measure.



Cost comparison is based on MSHP's Advanced Crash Investigation vs IPTM's Crash Investigation Two Course. Meals and lodging are included in the cost for the Academy, when applicable. The private institute does not include these costs.

Department of Public Safety	
Program Name - Highway Patrol Training Division	
Program is found in the following core budget(s):	

7c. Provide the number of clients/individuals served, if applicable.

Mandatory Classes Offered at Academy

Number of Troopers Attending Mandatory Courses	CY 2013	CY 2014	CY 2015
(Includes Continuing Education, Recertification, and/or Management Training)	1,238	1,263	1,275
Number of Patrol Mandatory Courses			
(Includes Continuing Education, Recertification, and/or Management Training)	47	48	47
Number of Schools/Training/Meetings Provided (Includes Outside Agencies)	<u> </u>		
	226	274	279

7d. Provide a customer satisfaction measure, if available.

Students attending Academy courses are asked to complete a course critique at the conclusion of the training program. Student evaluations of Academy training programs, instructors, and facilities are consistently in the "excellent" range. Adjustments are made as needed, dependent upon feedback received from course critiques. Historically, approximately 95% of the students complete the evaluation forms.

CORE DECISION ITEM

Department	Public Safety					Budget Unit	81545C				
Division	Missouri State Hi	ighway Patro	bl								
Core	Vehicle and Drive	er Safety	•			HB Section	08.120				
1. CORE FINA	NCIAL SUMMARY										
	FY	′ 2018 Budg	et Request				FY 2018 (Governor's	Recommend	lation	
	GR	Federal	Other	Total	E		GR	Federal	Other	Total	1
PS	0	0	11,241,603	11,241,603		PS	0	0	11,241,603	11,241,603	
EE	0	350,000	1,381,407	1,731,407		EE	0	350,000	1,381,407	1,731,407	
PSD	0	0	100	100		PSD	0	0	100	100	
TRF	0	0	0	0		TRF	0	0	0	0	
Total	0	350,000	12,623,110	12,973,110	- -	Total	0	350,000	12,623,110	12,973,110	_
FTE	0.00	0.00	300.00	300.00)	FTE	0.00	0.00	300.00	300.00)
Est. Fringe	0 1	Ō	9,848,768	9,848,768	1	Est. Fringe	0	0	9,848,768	9,848,768	٦
Note: Fringes b	oudgeted in House E	Bill 5 except f	or certain frin	ges	1	Note: Fringes bu	udgeted in Hou	ise Bill 5 ex	cept for certai	in fringes	1
budgeted direct	udgeted directly to MoDOT, Highway Patrol, and Conservation.					budgeted directly	y to MoDOT, H	ighway Pati	ol, and Conse	ervation	
Other Funds:	Hwy (0644), HP	Inspection (0	0297)			Other Funds: Hv	wy (0644), HP I	nspection (0297)		

2. CORE DESCRIPTION

This core request is for funding to provide testing of driver's license applicants, and to ensure that the mechanics inspecting licensed motor vehicles for safety defects are competent and are performing inspections in accordance with state statutes and Patrol rules.

3. PROGRAM LISTING (list programs included in this core funding)

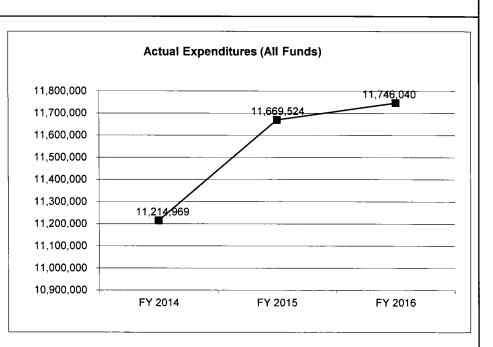
The Vehicle and Driver Safety program consists of the following divisions: Driver's Examination and Motor Vehicle Inspection

CORE DECISION ITEM

Department	Public Safety	Budget Unit 81545C
Division	Missouri State Highway Patrol	
Core	Vehicle and Driver Safety	HB Section 08.120
		· · · · · · · · · · · · · · · · · · ·

4. FINANCIAL HISTORY

	FY 2014 Actual	FY 2015 Actual	FY 2016 Actual	FY 2017 Current Yr.
Appropriation (All Funds)	12,463,357	12,683,756	12,725,029	12,943,679
Less Reverted (All Funds)	(348,832)	(355,427)	(356,644)	N/A
Less Restricted (All Funds)	0	O O	0	N/A
Budget Authority (All Funds)	12,114,525	12,328,329	12,368,385	N/A
 Actual Expenditures (All Funds)	11,214,969	11,669,524	11,746,040	N/A
Unexpended (All Funds)	899,556	658,805	622,345	N/A
Unexpended, by Fund: General Revenue Federal Other	0 340,439 559,117	0 160,386 498,419	0 350,000 272,345	N/A N/A N/A



Reverted includes the statutory three-percent reserve amount (when applicable).
Restricted includes any Governor's Expenditure Restrictions which remained at the end of the fiscal year (when applicable).

NOTES:

CORE RECONCILIATION DETAIL

STATE

SHP VEHICLE AND DRIVER SAFETY

5. CORE RECONCILIATION DETAIL

			Budget Class	FTE	GR	Federal	Other	Total	Explanation
TAFP AFTER VETO	ES							,	
			PS	299.00	(0	11,211,172	11,211,172	
			EE	0.00	(350,000	1,382,407	1,732,407	•
			PD	0.00	(0	100	100	<u></u>
			Total	299.00	(350,000	12,593,679	12,943,679	- -
DEPARTMENT COR	E ADJI	USTME	NTS						_
Transfer Out	758	1154	EE	0.00	(0	(1,000)	(1,000)	Transfer leasing money to OA (0644)
Core Reallocation	358	1150	PS	1.00	(0	30,431	30,431	Reallocate FTE from Enf (0644)
NET DE	PARTI	MENT C	HANGES	1.00	(0	29,431	29,431	
DEPARTMENT COR	E REQ	UEST							
			PS	300.00	(0	11,241,603	11,241,603	3
			EE	0.00	(350,000	1,381,407	1,731,407	•
			PD	0.00	(0	100	100)
			Total	300.00		350,000	12,623,110	12,973,110) =
GOVERNOR'S RECOMMENDED CO			CORE						
			PS	300.00	(0	11,241,603	11,241,603	3
			EE	0.00	(350,000	1,381,407	1,731,407	,
			PD	0.00	(0	100	100	<u>)</u>
			Total	300.00	(350,000	12,623,110	12,973,110	<u>) </u>

MISSOURI DEPARTMENT OF PUBLIC SAFETY

DECISION ITEM SUMMARY

Budget Unit								
Decision Item	FY 2016	FY 2016	FY 2017	FY 2017	FY 2018	FY 2018	FY 2018	FY 2018
Budget Object Summary	ACTUAL	ACTUAL	BUDGET	BUDGET	DEPT REQ	DEPT REQ	GOV REC	GOV REC
Fund	DOLLAR	FTE	DOLLAR	FTE	DOLLAR	FTE	DOLLAR _	FTE
SHP VEHICLE AND DRIVER SAFETY								
CORE								
PERSONAL SERVICES								
HIGHWAY PATROL INSPECTION	69,176	2.06	128,775	0.00	128,775	0.00	128,775	0.00
STATE HWYS AND TRANS DEPT	10,350,555	311.74	11,082,397	299.00	11,112,828	300.00	11,112,828	300.00
TOTAL - PS	10,419,731	313.80	11,211,172	299.00	11,241,603	300.00	11,241,603	300.00
EXPENSE & EQUIPMENT								
DEPT PUBLIC SAFETY	0	0.00	350,000	0.00	350,000	0.00	350,000	0.00
HIGHWAY PATROL INSPECTION	344,698	0.00	360,632	0.00	360,632	0.00	360,632	0.00
STATE HWYS AND TRANS DEPT	981,611	0.00	1,021,775	0.00	1,020,775	0.00	1,020,775	0.00
TOTAL - EE	1,326,309	0.00	1,732,407	0.00	1,731,407	0.00	1,731,407	0.00
PROGRAM-SPECIFIC								
STATE HWYS AND TRANS DEPT	0	0.00	100	0.00	100	0.00	100	0.00
TOTAL - PD	0	0.00	100	0.00	100	0.00	100	0.00
TOTAL	11,746,040	313.80	12,943,679	299.00	12,973,110	300.00	12,973,110	300.00
GRAND TOTAL	\$11,746,040	313.80	\$12,943,679	299.00	\$12,973,110	300.00	\$12,973,110	300.00

FLEXIBILITY REQUEST FORM

BUDGET UNIT NUMBER: 815	545C	DEPARTMENT:	Public Safety			
	H & DRIVER SAFETY					
HOUSE BILL SECTION: 08.	140	DIVISION:	Highway Patrol			
1. Provide the amount by fund o	of personal service flexibility and the a	mount by fund of	expense and equipment flexibility you are			
requesting in dollar and percent	age terms and explain why the flexibil	lity is needed. If fl	exibility is being requested among divisions,			
provide the amount by fund of fl	exibility you are requesting in dollar a	and percentage ter	ms and explain why the flexibility is needed.			
DEPARTMI	ENT REQUEST		GOVERNOR'S RECOMMENDATION			
Personal Service Hwy 10% (Appr 1150 Expense & Equipment Hwy 10% (Appr	r 1154)	Provided that not more than 25% flexibility is allowed between personal service and expense & equipment, and not more than 25% flexibility is allowed between divisions within the department, and not more than 10% flexibility is allowed to reallocation of personal service and expense & equipment between executive branch departments provided that the total fte for the state does not increase.				
2. Estimate how much flexibility	will be used for the budget year. Ho	w much flexibility	was used in the Prior Year Budget and the Current			
Year Budget? Please specify the	e amount.					
	CURRENT Y		BUDGET REQUEST			
PRIOR YEAR ACTUAL AMOUNT OF FLEXIBILI	ESTIMATED AMO ITY USED FLEXIBILITY THAT W		ESTIMATED AMOUNT OF FLEXIBILITY THAT WILL BE USED			
ACTUAL AIWOUNT OF FLEXIBILI	FLEXIBILITY THAT W	ILL BE USED	FLEXIBILITY THAT WILL BE USED			
None	None		None			
3. Please explain how flexibility was	s used in the prior and/or current years.					
		T				
PRI	OR YEAR		CURRENT YEAR			
EXPLAIN	ACTUAL USE		EXPLAIN PLANNED USE			
No	ne		None			

Budget Unit	FY 2016	FY 2016	FY 2017	FY 2017	FY 2018	FY 2018	FY 2018	FY 2018
Decision Item	ACTUAL	ACTUAL	BUDGET	BUDGET	DEPT REQ	DEPT REQ	GOV REC	GOV REC
Budget Object Class	DOLLAR	FTE	DOLLAR	FTE	DOLLAR	FTE	DOLLAR	FTE
SHP VEHICLE AND DRIVER SAFETY								
CORE								
CLERK IV	67,716	2.00	63,607	2.00	63,607	2.00	63,607	2.00
CLERK TYPIST I	26,223	1.13	24,725	1.00	0	0.00	0	0.00
CLERK-TYPIST II	3,006	0.12	0	0.00	0	0.00	0	0.00
CLERK-TYPIST III	71,574	2.37	84,836	3.00	84,836	3.00	84,836	3.00
FISCAL & BUDGET ANALYST I	3,533	0.13	0	0.00	24,725	1.00	24,725	1.00
FISCAL & BUDGET ANALYST II	16,778	0.58	0	0.00	0	0.00	0	0.00
FISCAL&BUDGETARY ANALYST III	1,249	0.04	0	0.00	0	0.00	0	0.00
LEASING/CONTRACTS COORDINATOR	37,548	1.00	0	0.00	0	0.00	0	0.00
INFORMATION ANALYST II	0	0.00	33,890	1.00	0	0.00	0	0.00
MVI ANALYST	68,712	2.00	35,088	1.00	68,978	2.00	68,978	2.00
DRIVER EXAMINER CLERK III	61,381	2.00	113,373	4.00	113,373	4.00	113,373	4.00
CAPTAIN	186,240	2.00	197,286	2.00	197,286	2.00	197,286	2.00
CORPORAL	323	0.00	0	0.00	0	0.00	0	0.00
DRIVER EXAMINER - CHIEF	403,542	10.06	456,378	10.00	456,378	10.00	456,378	10.00
DRIVER EXAMINER SPRV	1,781,373	48.44	1,936,777	47.00	1,936,777	47.00	1,936,777	47.00
CDL EXAMINATION AUDITOR	199,948	5.50	247,248	6.00	247,248	6.00	247,248	6.00
ASST DIRECTOR OF DRIVER EXAM	0	0.00	62,746	1.00	62,746	1.00	62,746	1.00
DRIVER EXAMINER I	660,341	23.04	616,801	20.00	616,801	20.00	616,801	20.00
DRIVER EXAMINER II	1,272,893	42.23	1,091,970	33.00	1,091,970	33.00	1,091,970	33.00
DRIVER EXAMINER III	2,260,192	70.83	3,087,799	88.00	3,087,799	88.00	3,087,799	88.00
CDL EXAMINER	579,086	16.95	647,996	17.00	647,996	17.00	647,996	17.00
CHIEF MOTOR VEHICLE INSP	211,363	5.34	228,189	5.00	228,189	5.00	228,189	5.00
MVI SUPERVISOR	614,555	16.37	700,537	17.00	700,537	17.00	700,537	17.00
MOTOR VEHICLE INSPECTOR I	114,118	4.00	123,952	4.00	123,952	4.00	123,952	4.00
MOTOR VEHICLE INSPECTOR II	144,247	4.75	198,540	6.00	198,540	6.00	198,540	6.00
MOTOR VEHICLE INSPECTOR III	1,050,395	32.42	1,016,191	29.00	1,046,622	30.00	1,046,622	30.00
SR CHIEF MOTOR VEHICLE INSPEC	43,488	1.00	51,722	1.00	51,722	1.00	51,722	1.00
ASST DIR - MOTOR VEH DIV	0	0.00	62,746	1.00	62,746	1.00	62,746	1.00
DIVISION ASSISTANT DIRECTOR	104,095	1.82	0	0.00	0	0.00	0	0.00
CLERK	250,362	12.40	0	0.00	0	0.00	0	0.00
MISCELLANEOUS TECHNICAL	28,096	0.86	0	0.00	0	0.00	0	0.00
MISCELLANEOUS PROFESSIONAL	35,403	0.64	0	0.00	0	0.00	0	0.00

Page 53 of 130

Budget Unit	FY 2016	FY 2016	FY 2017	FY 2017	FY 2018	FY 2018	FY 2018	FY 2018	
Decision Item	ACTUAL	ACTUAL	BUDGET	BUDGET	DEPT REQ	DEPT REQ	GOV REC	GOV REC	
Budget Object Class	DOLLAR	FTE	DOLLAR	FTE	DOLLAR	FTE	DOLLAR	FTE	
SHP VEHICLE AND DRIVER SAFETY			<u> </u>						
CORE									
EXAMINATION MONITOR	121,951	3.78	0	0.00	0	0.00	0	0.00	
OTHER	0	0.00	128,775	0.00	128,775	0.00	128,775	0.00	
TOTAL - PS	10,419,731	313.80	11,211,172	299.00	11,241,603	300.00	11,241,603	300.00	
TRAVEL, IN-STATE	136,539	0.00	156,216	0.00	156,216	0.00	156,216	0.00	
TRAVEL, OUT-OF-STATE	1,531	0.00	0	0.00	0	0.00	0	0.00	
SUPPLIES	361,383	0.00	457,103	0.00	457,103	0.00	457,103	0.00	
PROFESSIONAL DEVELOPMENT	584	0.00	1,045	0.00	1,045	0.00	1,045	0.00	
COMMUNICATION SERV & SUPP	42,135	0.00	56,273	0.00	56,273	0.00	56,273	0.00	
PROFESSIONAL SERVICES	369,323	0.00	250,156	0.00	250,156	0.00	250,156	0.00	
HOUSEKEEPING & JANITORIAL SERV	19,621	0.00	68,790	0.00	68,790	0.00	68,790	0.00	
M&R SERVICES	165,514	0.00	194,309	0.00	194,309	0.00	194,309	0.00	
COMPUTER EQUIPMENT	34,117	0.00	434,670	0.00	434,670	0.00	434,670	0.00	
MOTORIZED EQUIPMENT	104,937	0.00	16,040	0.00	16,040	0.00	16,040	0.00	
OFFICE EQUIPMENT	11,015	0.00	6,600	0.00	6,600	0.00	6,600	0.00	
OTHER EQUIPMENT	42,226	0.00	11,198	0.00	11,198	0.00	11,198	0.00	
PROPERTY & IMPROVEMENTS	10,101	0.00	16,000	0.00	16,000	0.00	16,000	0.00	
BUILDING LEASE PAYMENTS	8,600	0.00	45,225	0.00	44,225	0.00	44,225	0.00	
EQUIPMENT RENTALS & LEASES	4,317	0.00	9,184	0.00	9,184	0.00	9,184	0.00	
MISCELLANEOUS EXPENSES	14,366	0.00	8,998	0.00	8,998	0.00	8,998	0.00	
REBILLABLE EXPENSES	0	0.00	600	0.00	600	0.00	600	0.00	
TOTAL - EE	1,326,309	0.00	1,732,407	0.00	1,731,407	0.00	1,731,407	0.00	
DEBT SERVICE	0	0.00	100	0.00	100	0.00	100	0.00	
TOTAL - PD	0	0.00	100	0.00	100	0.00	100	0.00	
GRAND TOTAL	\$11,746,040	313.80	\$12,943,679	299.00	\$12,973,110	300.00	\$12,973,110	300.00	
GENERAL REVENUE	\$0	0.00	\$0	0.00	\$0	0.00	\$0	0.00	
FEDERAL FUNDS	\$0	0.00	\$350,000	0.00	\$350,000	0.00	\$350,000	0.00	
_									

OTHER FUNDS

\$11,746,040

313.80

300.00

\$12,593,679

299.00

\$12,623,110

300.00

\$12,623,110

Department	of	Public	Safety	,
------------	----	---------------	--------	---

Program Name - Highway Patrol Driver Examination Division

Program is found in the following core budget(s):

1. What does this program do?

The Driver Examination Division develops the standards, policies, and procedures of the driver examination program including developing and updating the tests, administering a uniform program of testing for all classes of driver licenses, conducting basic driver examination schools (at least annually for new examiners and biannually for all other personnel), and acting as liaison between the driver examination offices and others on driver license matters. It also assists in establishing Commercial Driver's License (CDL) third party tester audit procedures and procures equipment, supplies, and office space necessary for administering driver examinations.

Driver examiners screen applicants for proper identification prior to testing, as well as administer written, vision, highway sign recognition, and driver skills tests to operators of motor vehicles which include motorcycles, school buses, and large commercial vehicles. In addition, examiners conduct annual audits of all third party CDL testers who are certified by the Department of Revenue to administer CDL skills tests.

2. What is the authorization for this program, i.e., federal or state statute, etc.? (Include the federal program number, if applicable.)

Section 302.020, RSMo., makes it unlawful for any person except those exempted by 302.080 to operate any vehicle, motorcycle, or motortricycle upon any highway of this State unless he/she has a valid license. Section 302.173, RSMo., delegates authority to the Patrol to conduct driver's examinations for obtaining a driver's license.

Section 302.720, RSMo., Item 1, states, in part, except when operating under an instruction permit as described in this section, no person may drive a commercial motor vehicle unless the person has been issued a commercial drivers license with applicable endorsements valid for the type of vehicle being operated as specified in sections.

Section 302.700 to 302.780, RSMo., Item 2 states, in part, no person may be issued a commercial drivers license until he or she has passed written and driving tests for the operation of a commercial motor vehicle which complies with the minimum federal standards established by the secretary and has satisfied all other requirements of the Commercial Motor Vehicle Safety Act of 1986 (Title XII of Pub. Law 99-570), as well as any other requirements imposed by state law.

Section 302.720, RSMo., delegates authority to the Patrol to conduct commercial driver examinations for obtaining a commercial driver license.

Section 302.721, RSMo., Item 2, states, in part, any rule promulgated by the director of revenue and the superintendent of the highway patrol regarding compliance requirements for third-party commercial driver license examination programs shall require the superintendent to reexamine a minimum of ten percent of those drivers who have passed the CDL skills examination administered by a certified third-party commercial driver license examination program in the state of Missouri.

Section 302.272, RSMo., makes it unlawful for any person to operate any school bus owned by or under contract with a public school or the State Board of Education unless such driver has qualified for a school bus endorsement. Item 1 states the examination for a school bus endorsement shall include a written examination and a drivers test in the type of vehicle to be operated. For purposes of this section classes of school buses shall comply with the Commercial Motor Vehicle Safety Act of 1986 (Title XII of Pub. Law 99-570).

Department of Public Safety

Program Name - Highway Patrol Driver Examination Division

Program is found in the following core budget(s):

3. Are there federal matching requirements? If yes, please explain.

No

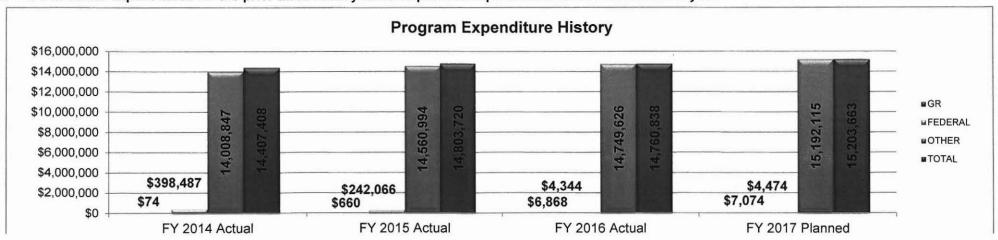
4. Is this a federally mandated program? If yes, please explain.

Yes. The Federal Motor Carrier Safety Regulations, Chapter 383.23, General Rule. (1) Effective April 1, 1992 no person shall operate a commercial motor vehicle unless such person has taken and passed written and driving tests which meets the Federal standards for the commercial motor vehicle that person operates or expects to operate. (2) No person shall operate a commercial motor vehicle unless such person possesses a (CDL) which meets the standards issued by his/her State or jurisdiction of domicile.

383.110 General requirement. All drivers of commercial motor vehicles shall have knowledge and skills necessary to operate a commercial motor vehicle safely. There are three types of general skills that will be tested: pre-trip inspection, basic vehicle control, and on-road driving. You must take these tests in the type of vehicle for which you wish to be licensed.

383.75 Third party testing (a) Third party tests. A state may authorize a person (including another State, an employer, a private driver training facility or other private institution, or a department, agency or instrumentality of a local government) to administer the skills test if the following conditions are met: (1) The tests given by the third party are the same as those which would otherwise be given by the State; and (2) The third party as an agreement with the State containing at a minimum, provision that: (i) Allow the Federal Motor Carrier Safety Administration (FMCSA), or its representative, and the State to conduct random examinations, inspections and audits without prior notice; (ii) Require the State to conduct on-site inspections at lease once every two years; (iii) Require that all third party examiners meet the same qualification and training standards as State examiners, to the extent necessary to conduct skills tests in compliance with the State.

5. Provide actual expenditures for the prior three fiscal years and planned expenditures for the current fiscal year.



Department of Public Safety


Program Name - Highway Patrol Driver Examination Division

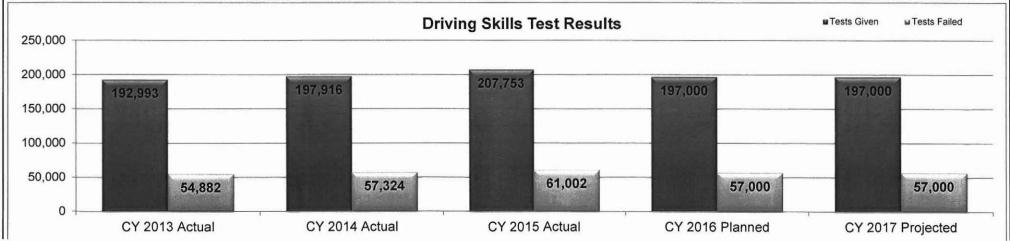
Program is found in the following core budget(s):

6. What are the sources of the "Other" funds?

Highway (0644), Retirement (0701), OASDHI (0702), and MCHCP (0765)

7a. Provide an effectiveness measure.





Department of Public Safety Program Name - Highway Patrol Driver Examination Division Program is found in the following core budget(s): Provide an efficiency measure. 7b. Yearly Skills Tests Per Examiner Yearly Skills Tests per Examiner Projected Skills Tests 950 925 923 900 899 875 890 877 875 874 875 875 850 CY 2015 Actual CY 2016 Planned CY 2017 Projected CY 2013 Actual CY 2014 Actual Provide the number of clients/individuals served, if applicable. 7c. 700,000 604,585 580,388 575,307 575,307 552,526 600,000 500,000 400,000 300,000 207,753 205,906 192,993 205,906 197,523 200,000 100,000 0 CY 2014 Actual CY 2015 Actual CY 2016 Planned CY 2013 Actual CY 2017 Projected Written Tests Given 552,526 580,388 604,585 575,307 575,307 192,993 205,906 205,906 Skills Tests Given 197,523 207,753 Provide a customer satisfaction measure, if available. 7d. N/A

Department of Public Safety Program Name - Highway Patrol Motor Vehicle Inspection Division					
Program Name - Highway Patrol Motor Vehicle Inspection Division					
Program is found in the following core budget(s):					

1. What does this program do?

The Motor Vehicle Inspection Division is responsible for the overall administration of the statutorily mandated safety inspection program which includes developing standards, policies and procedures for motor vehicle inspection. This includes maintaining inspection manuals, investigating applications for licensing of inspector/mechanics and stations, and conducting administrative investigations of consumer complaints. The division also administers the statutorily mandated school bus inspection program which includes the physical safety inspection by division personnel of all schools buses used to transport students to and from school and the training of inspector/mechanics and school bus drivers. The division administers the VIN/Salvage title examination program and window tint examinations, and drafts and reviews all administrative rules related to the Motor Vehicle Safety Inspection Program. In cooperation with the Department of Revenue, the division processes all branded title transactions, which includes stolen vehicle records and statutory compliance. In conjunction with the Department of Natural Resources, the division administers the federally mandated Gateway Vehicle Inspection Program for emissions testing in the non-attainment area of the state. This includes investigating applications for licensing stations and conducting administrative investigations of consumer complaints. Through the collection of statutory fees for safety inspection stickers and inspection station permits, the Motor Vehicle Inspection Division deposits funds in the Highway Fund and the Highway Patrol Inspection Fund. Combined deposits to these funds exceed the annual amount appropriated for the administration of the program. As the funds deposited in the Highway Patrol Inspection Fund are not appropriated, any excess funds are transferred to the State Road Fund at the end of each biennial period.

2. What is the authorization for this program, i.e., federal or state statute, etc.? (Include the federal program number, if applicable.)

Sections 307.350 to 307.390, RSMo., 2000, as amended. Sections 643.300 to 643.337 RSMo.

3. Are there federal matching requirements? If yes, please explain.

No

4. Is this a federally mandated program? If yes, please explain.

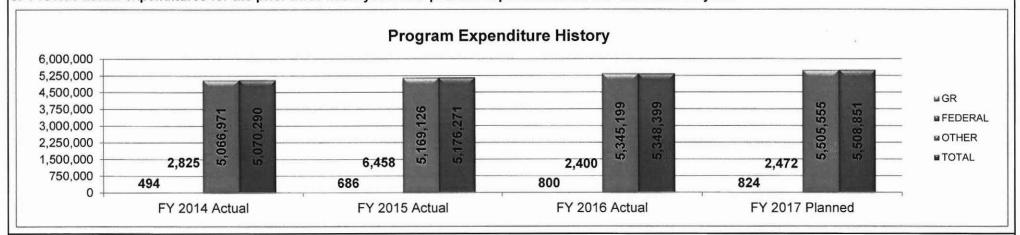
The Motor Vehicle Safety Inspection Program is not federally mandated; however, the Gateway Vehicle Program is mandated by the National Ambient Air Quality Standards promulgated by the United States Environmental Protection Agency under the federal Clean Air Act, 42 USC.7401, as amended.

Department of Public Safety

Program Name - Highway Patrol Motor Vehicle Inspection Division

Program is found in the following core budget(s):

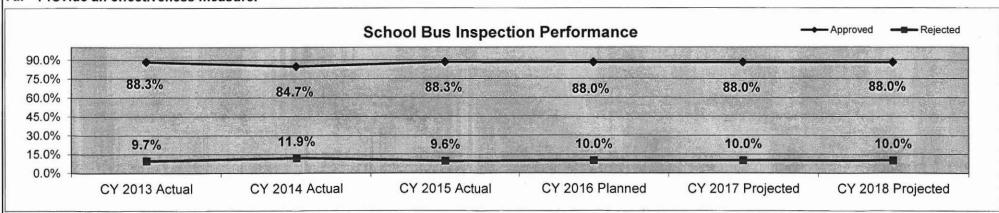
5. Provide actual expenditures for the prior three fiscal years and planned expenditures for the current fiscal year.



6. What are the sources of the "Other" funds?

Highway (0644), Highway Patrol Inspection (0297), and OASDHI (0702)

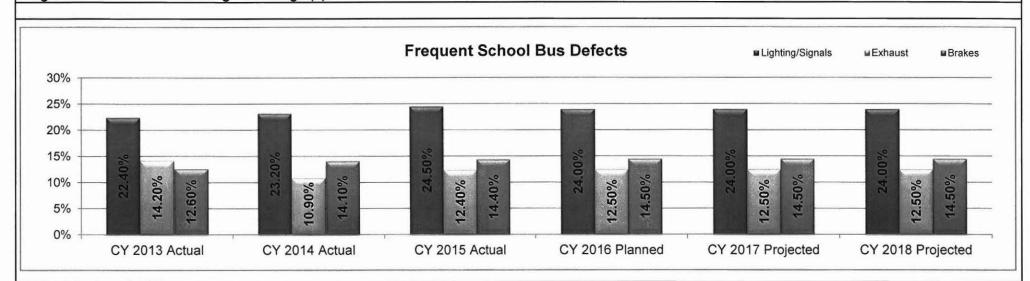
7a. Provide an effectiveness measure.



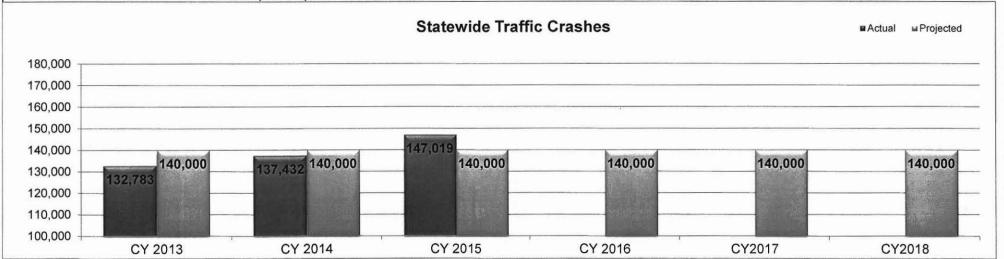
Department of Public Safety

Program Name - Highway Patrol Motor Vehicle Inspection Division

Program is found in the following core budget(s):



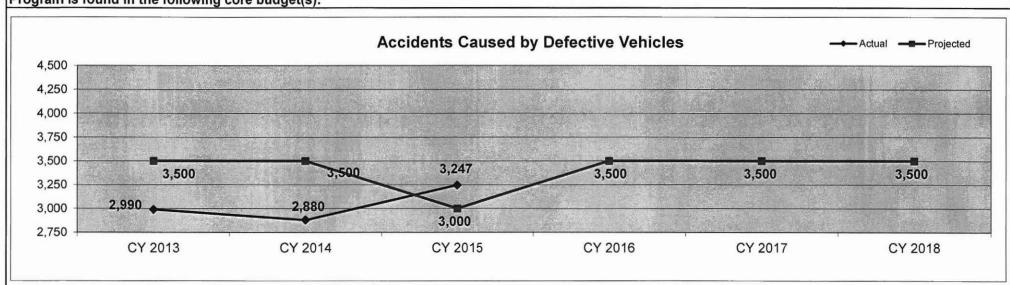




Department of Public Safety

Program Name - Highway Patrol Motor Vehicle Inspection Division

Program is found in the following core budget(s):

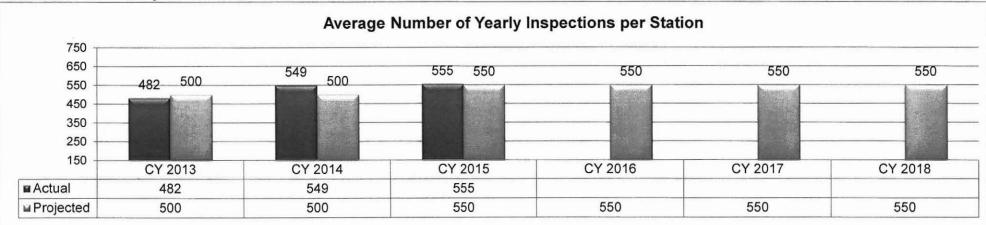


Department of Public Safety

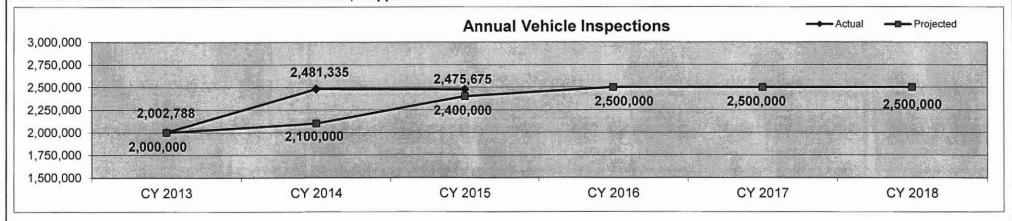
Program Name - Highway Patrol Motor Vehicle Inspection Division

Program is found in the following core budget(s):

7b. Provide an efficiency measure.



7c. Provide the number of clients/individuals served, if applicable.



7d. Provide a customer satisfaction measure, if available.

N/A

CORE DECISION ITEM

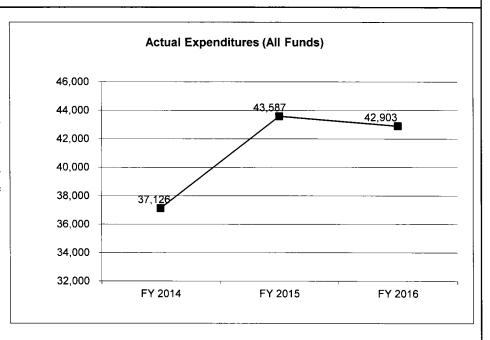
				·		ECISION ITEM					
Department	Public Safety		- <u></u>			Budget Unit	81550C				
Division	Missouri State Hi	ghway Patrol				_					
Core	Refund Unused S	tickers				HB Section	08.125				
1. CORE FINAN	NCIAL SUMMARY								_		
	FY	2018 Budge	t Request				FY 2018	Governor's R	ecommenda	tion	
	GR	Federal	Other	Total	<u>E</u>		GR	Federal	Other	Total	E
PS	0	0	0	0		PS	0	0	0	0	_
EE	0	0	0	0		EE	0	0	0	0	
PSD	0	0	100,000	100,000	E	PSD	0	0	100,000	100,000	Ε
TRF	0	0	0	0	_	TRF	0	0	0	0	
Total	0	0	100,000	100,000	E	Total ===	0	0	100,000	100,000	E
FTE	0.00	0.00	0.00	0.00		FTE	0.00	0.00	0.00	0.00	
Est. Fringe	0	0	0	0]	Est. Fringe	0 1	0	0	0]
Note: Fringes b	udgeted in House B	ill 5 except fo	r certain fringe	es		Note: Fringes be	udgeted in Hou	use Bill 5 exce	pt for certain	fringes	1
budgeted directl	ly to MoDOT, Highw	ay Patrol, and	l Conservation	n.		budgeted directly	y to MoDOT, H	lighway Patroi	, and Conser	vation.	
Other Funds:	Hwy (0644)					Other Funds:					
2. CORE DESC	RIPTION										
This core reques	st is for funding refu	nds for unuse	d stickers tha	t are return	ed to th	e Patrol when an inspe	ction station di	scontinues op	eration.		
3. PROGRAM I	LISTING (list progr	ams include	d in this core	funding)			_				
N/A											

CORE DECISION ITEM

Division Missouri State Highway Patrol	Budget Unit 81550C	Budget Unit	Public Safety	Department
Comp. Defined University Officers 00 405			Missouri State Highway Patrol	Division
Core Refund Unused Stickers HB Section08.125	HB Section08.125	HB Section	Refund Unused Stickers	Core

4. FINANCIAL HISTORY

	FY 2014 Actual	FY 2015 Actual	FY 2016 Actual	FY 2017 Current Yr.
Appropriation (All Funds)	100,000	100,000	100,000	100,000
Less Reverted (All Funds)	0	0	0	N/A
Less Restricted (All Funds)	0	0	0	N/A
Budget Authority (All Funds)	100,000	100,000	100,000	N/A
Actual Expenditures (All Funds)	37,126	43,587	42,903	N/A
Unexpended (All Funds)	62,874	56,413	57,097	N/A
Unexpended, by Fund: General Revenue Federal Other	0 0 62,874	0 0 56,413	0 0 57,097	N/A N/A N/A



Reverted includes the statutory three-percent reserve amount (when applicable).

Restricted includes any Governor's Expenditure Restrictions which remained at the end of the fiscal year (when applicable).

NOTES:

CORE RECONCILIATION DETAIL

ΓΛ	

REFUND UNUSED STICKERS

5. CORE RECONCILIATION DETAIL

	Budget Class	FTE	GR	Fed	eral	Other	Total	ı
TAFP AFTER VETOES		-	·	_				
	PD	0.00)	0	100,000	100,000)
	Total	0.00)	0	100,000	100,000	_) =
DEPARTMENT CORE REQUEST		· · · · · · · · · · · · · · · · · · ·				.		_
	PD	0.00		כ	0	100,000	100,000)
	Total	0.00)	0	100,000	100,000	-) =
GOVERNOR'S RECOMMENDED	CORE							
	PD	0.00		0	0	100,000	100,000)
	Total	0.00		0	0	100,000	100,000	<u></u>

PUBLIC SAFETY					DEC	ISION ITEM	SUMMAR'
FY 2016 ACTUAL DOLLAR	FY 2016 ACTUAL FTE	FY 2017 BUDGET DOLLAR	FY 2017 BUDGET FTE	FY 2018 DEPT REQ DOLLAR	FY 2018 DEPT REQ FTE	FY 2018 GOV REC DOLLAR	FY 2018 GOV REC FTE
42,903	0.00	100,000	0.00	100,000	0.00	100,000	0.00
42,903	0.00	100,000	0.00	100,000	0.00	100,000	0.00
42,903	0.00	100,000	0.00	100,000	0.00	100,000	0.00
	FY 2016 ACTUAL DOLLAR 42,903 42,903	FY 2016 FY 2016 ACTUAL ACTUAL DOLLAR FTE 42,903 0.00 42,903 0.00	FY 2016 FY 2016 FY 2017 ACTUAL ACTUAL BUDGET DOLLAR FTE DOLLAR 42,903 0.00 100,000 42,903 0.00 100,000	FY 2016 FY 2016 FY 2017 FY 2017 ACTUAL ACTUAL BUDGET BUDGET DOLLAR FTE DOLLAR FTE 42,903 0.00 100,000 0.00 42,903 0.00 100,000 0.00	FY 2016 FY 2016 FY 2017 FY 2017 FY 2018 ACTUAL ACTUAL BUDGET BUDGET DEPT REQ DOLLAR FTE DOLLAR FTE DOLLAR 42,903 0.00 100,000 0.00 100,000 42,903 0.00 100,000 0.00 100,000	FY 2016 FY 2016 FY 2017 FY 2017 FY 2018 FY 2018 ACTUAL DOLLAR ACTUAL BUDGET DOLLAR BUDGET DOLLAR DEPT REQ DEPT REQ DOLLAR DEPT REQ DOLLAR FTE 42,903 0.00 100,000 0.00 100,000 0.00 42,903 0.00 100,000 0.00 100,000 0.00	FY 2016 ACTUAL DOLLAR FY 2017 BUDGET DOLLAR FY 2017 BUDGET DOLLAR FY 2018 BUDGET DOLLAR FY 2018 DEPT REQ DOLLAR FY 2018 GOV REC DOLLAR 42,903 42,903 0.00 0.00 100,000 100,000 0.00 0.00 100,000 100,000 0.00 0.00 100,000 0.00 100,000 0.00 100,000 0.00 100,000 0.00 100,000 0.00 100,000 0.00 100,000 0.00 100,000 0.00 100,000 100,000 0.00 100,000 100,000 0.00 100,000

\$100,000

0.00

\$100,000

0.00

\$100,000

0.00

0.00

\$42,903

GRAND TOTAL

MISSOURI DEPARTMENT OF PUB	LIC SAFETY	•					DECISION ITI	E M DETAIL
Budget Unit	FY 2016	FY 2016	FY 2017	FY 2017	FY 2018	FY 2018	FY 2018	FY 2018
Decision Item	ACTUAL	ACTUAL	BUDGET	BUDGET	DEPT REQ	DEPT REQ	GOV REC	GOV REC
Budget Object Class	DOLLAR	FTE	DOLLAR	FTE	DOLLAR	FTE	DOLLAR	FTE
REFUND UNUSED STICKERS								
CORE								
REFUNDS	42,903	0.00	100,000	0.00	100,000	0.00	100,000	0.00
TOTAL - PD	42,903	0.00	100,000	0.00	100,000	0.00	100,000	0.00
GRAND TOTAL	\$42,903	0.00	\$100,000	0.00	\$100,000	0.00	\$100,000	0.00
GENERAL REVENUE	\$0	0.00	\$0	0.00	\$0	0.00	\$0	0.00
FEDERAL FUNDS	\$0	0.00	\$0	0.00	\$0	0.00	\$0	0.00
OTHER FUNDS	\$42,903	0.00	\$100,000	0.00	\$100,000	0.00	\$100,000	0.00

CORE DECISION ITEM

Department	Public Safety					Budget Unit	81555C				
Division	Missouri State H	ighway Patro	ol								
Core	Technical Servic	e				HB Section	08.130				
1. CORE FINAN	CIAL SUMMARY										
	FY	Y 2018 Budg	et Request				FY 2018	Governor's	Recommend	lation	
	GR	Federal	Other	Total	E		GR	Federal	Other	Total	Ε
P\$	553,115	473,954	18,097,869	19,124,938		P\$	349,470	473,954	18,097,869	18,921,293	
EE	54,524	4,307,948	22,477,631	26,840,103		EE	54,524	4,307,948	22,477,631	26,840,103	
PSD	0	687,337	1,000	688,337		PSD	0	687,337	1,000	688,337	
TRF	0	0	0	0		TRF	0	0	0	0	
Total	607,639	5,469,239	40,576,500	46,653,378	- =	Total	403,994	5,469,239	40,576,500	46,449,733	-
FTE	9.00	8.00	352.00	369.00		FTE	6.00	8.00	352.00	366.00	
Est. Fringe	484,584	415,231	15,855,543	16,755,358	1	Est. Fringe	306,171	415,231	15,855,543	16,576,945	1
Note: Fringes bu	dgeted in House E	Bill 5 except t	or certain frin	ges	1	Note: Fringes bu	idgeted in Ho	use Bill 5 exc	cept for certai	n fringes	1
budgeted directly	to MoDOT, Highw	vay Patrol, ai	nd Conservati	ion.		budgeted directly	to MoDOT, F	lighway Patr	ol, and Conse	ervation.	1
Other Funds:	Hwy (644), CRS (6	671), CJR (84	2), Trf (758), G	am (286)		Other Funds: Hw	y (644), CRS (6	571), CJR (84	2), Trf (758), G	am (286)	

2. CORE DESCRIPTION

This core request is for funding to provide effective and timely communications for the Patrol, as well as to maintain a comprehensive data system. The Information and Communications Technology Division operates a statewide voice communications network, manages various internal telecommunications and voice systems, installs and maintains mobile communications equipment, and is responsible for the operation of the communication consoles and telephone switchboards at each of the nine troop headquarters. It also develops and operates data systems in four major areas (criminal justice, traffic records, administrative records, and computer support), and operates the Missouri Uniform Law Enforcement System (MULES) network, which provides criminal justice data services to regional law enforcement agencies across the state and is linked to the National Crime Information Center (NCIC) operated by the FBI. The Criminal Justice Information Services Division is charged with being the state repository for criminal records.

3. PROGRAM LISTING (list programs included in this core funding)

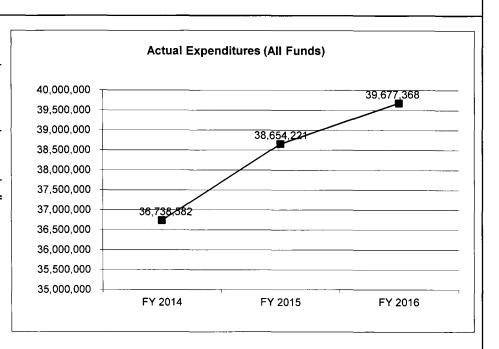
The Technical Service program is made up of the following divisions:
Information and Communications Technology Division, and Criminal Justice Information Services

CORE DECISION ITEM

Department	Public Safety	Budget Unit	81555C
Division	Missouri State Highway Patrol		
Core	Technical Service	HB Section	08.130
			.

4. FINANCIAL HISTORY

	FY 2014 Actual	FY 2015 Actual	FY 2016 Actual	FY 2017 Current Yr.
Appropriation (All Funds)	43,217,381	46,956,666	46,780,256	48,493,686
Less Reverted (All Funds) Less Restricted (All Funds)	(686,525) 0	(851,194) 0	(844,103) 0	N/A N/A
Budget Authority (All Funds)	42,530,856	46,105,472	45,936,153	N/A
Actual Expenditures (All Funds)	36,738,582	38,654,221	39,677,368	N/A
Unexpended (All Funds)	5,792,274	7,451,251	6,258,785	N/A
Unexpended, by Fund:				
General Revenue Federal	115,968	6,871	55,225	N/A N/A
Other	1,203,115 4,473,191	3,419,976 4,024,404	1,538,178 4,665,382	N/A



Reverted includes the statutory three-percent reserve amount (when applicable).

Restricted includes any Governor's Expenditure Restrictions which remained at the end of the fiscal year (when applicable).

NOTES:

CORE RECONCILIATION DETAIL

STATE

SHP TECHNICAL SERVICE

5. CORE RECONCILIATION DETAIL

			Budget Class	FTE	GR	Federal	Other	Total	Explanation
TAFP AFTER VETO	ES			,				••••	•
			PS	370.00	604,259	425,808	18,131,534	19,161,601	
			EE	0.00	170,292	4,307,948	24,165,508	28,643,748	
			PD	0.00	0	687,337	1,000	688,337	_
			Total	370.00	774,551	5,421,093	42,298,042	48,493,686	•
DEPARTMENT COF	RE ADJU	STME	NTS						
Reduce One Time	306 2	2283	EE	0.00	(115,768)	0	0	(115,768)	MSHP Additional Troopers 1812055
Reduce One Time	307 2	2285	EE	0.00	0	0	(153,558)	(153,558)	MSHP Additional Troopers 1812055 (0644)
Reduce One Time	310 2	2285	EE	0.00	0	0	(889,194)	(889,194)	Security Camera Upgrade 1812048 (0644)
Reduce One Time	311 2	2285	EE	0.00	0	0	(645,125)	(645,125)	FY13 Patrol Car Mounting 1812051 (0644)
Core Reallocation	445 (0629	PS	1.00	0	48,146	0	48,146	Reallocate FTE from Administration
Core Reallocation	448 (0628	PS	(1.00)	(51,144)	0	0	(51,144)	Reallocate FTE to Enforcement
Core Reallocation	720	0630	PS	(1.00)	0	0	(33,665)	(33,665)	Reallocate FTE to Admin (0644)
NET DE	PARTMI	ENT C	HANGES	(1.00)	(166,912)	48,146	(1,721,542)	(1,840,308)	
DEPARTMENT COF	RE REQU	JEST							
			PS	369.00	553,115	473,954	18,097,869	19,124,938	
			EE	0.00	54,524	4,307,948	22,477,631	26,840,103	
			PD	0.00	0	687,337	1,000	688,337	· -
			Total	369.00	607,639	5,469,239	40,576,500	46,653,378	

CORE RECONCILIATION DETAIL

STATE

SHP TECHNICAL SERVICE

5. CORE RECONCILIATION DETAIL

			Budget						
			Class	FTE	GR	Federal	Other	Total	Explanation
GOVERNO	DR'S ADDI	TIONAL COR	E ADJUST	MENTS					
Core Redu	ıction	1791 0628	PS	(3.00)	(203,645)	0	0	(203,645)	FY 18 core reduction
	NET GO	VERNOR CH	ANGES	(3.00)	(203,645)	0	0	(203,645)	
GOVERNO	OR'S RECO	MMENDED (CORE						
			PS	366.00	349,470	473,954	18,097,869	18,921,293	
			EE	0.00	54,524	4,307,948	22,477,631	26,840,103	
			PD	0.00	0	687,337	1,000	688,337	
			Total	366.00	403,994	5,469,239	40,576,500	46,449,733	- - -

MICCOLIDI	DEPARTMENT	OF DURING	CAFETY
MISSUUKI	DEPARTMENT	UE EUDI IG	SAFFII

DECISION ITEM SUMMARY

Budget Unit								
Decision Item	FY 2016	FY 2016	FY 2017	FY 2017	FY 2018	FY 2018	FY 2018	FY 2018
Budget Object Summary	ACTUAL DOLLAR	ACTUAL FTE	BUDGET DOLLAR	BUDGET	DEPT REQ DOLLAR	DEPT REQ	GOV REC DOLLAR	GOV REC
Fund				FTE		FTE		
SHP TECHNICAL SERVICE								<u></u>
CORE								
PERSONAL SERVICES								
GENERAL REVENUE	523,928	9.79	604,259	10.00	553,115	9.00	349,470	6.00
DEPT PUBLIC SAFETY	219,101	4.03	425,808	7.00	473,954	8.00	473,954	8.00
GAMING COMMISSION FUND	14,969	0.65	21,543	0.00	21,543	0.00	21,543	0.00
STATE HWYS AND TRANS DEPT	12,874,789	250.44	14,351,336	250.50	14,317,671	249.50	14,317,671	249.50
CRIMINAL RECORD SYSTEM	3,680,943	94.49	3,679,539	101.00	3,679,539	101.00	3,679,539	101.00
HIGHWAY PATROL TRAFFIC RECORDS	74,028	1.50	79,116	1.50	79,116	1.50	79,116	1.50
TOTAL - PS	17,387,758	360.90	19,161,601	370.00	19,124,938	369.00	18,921,293	366.00
EXPENSE & EQUIPMENT								
GENERAL REVENUE	32,708	0.00	170,292	0.00	54,524	0.00	54,524	0.00
DEPT PUBLIC SAFETY	3,316,432	0.00	4,307,948	0.00	4,307,948	0.00	4,307,948	0.00
STATE HWYS AND TRANS DEPT	12,431,343	0.00	14,797,215	0.00	13,109,338	0.00	13,109,338	0.00
CRIMINAL RECORD SYSTEM	4,136,539	0.00	6,550,243	0.00	6,550,243	0.00	6,550,243	0.00
CRIM JUSTICE NETWORK/TECH REVO	1,979,090	0.00	2,818,050	0.00	2,818,050	0.00	2,818,050	0.00
TOTAL - EE	21,896,112	0.00	28,643,748	0.00	26,840,103	0.00	26,840,103	0.00
PROGRAM-SPECIFIC								
DEPT PUBLIC SAFETY	393,473	0.00	687,337	0.00	687,337	0.00	687,337	0.00
CRIMINAL RECORD SYSTEM	25	0.00	0	0.00	0	0.00	0	0.00
CRIM JUSTICE NETWORK/TECH REVO	0	0.00	1,000	0.00	1,000	0.00	1,000	0.00
TOTAL - PD	393,498	0.00	688,337	0.00	688,337	0.00	688,337	0.00
TOTAL	39,677,368	360.90	48,493,686	370.00	46,653,378	369.00	46,449,733	366.00
Federal Overtime Change - 0000016								
PERSONAL SERVICES								
CRIMINAL RECORD SYSTEM	0	0.00	0	0.00	6,277	0.00	0	0.00
TOTAL - PS		0.00	0	0.00	6,277	0.00	0	0.00
TOTAL		0.00		0.00				

im_disummary

DECISION ITEM SUMMARY

Budget Unit	<u> </u>		<u>-</u>					
Decision Item	FY 2016	FY 2016	FY 2017	FY 2017	FY 2018	FY 2018	FY 2018	FY 2018
Budget Object Summary	ACTUAL	ACTUAL	BUDGET	BUDGET	DEPT REQ	DEPT REQ	GOV REC	GOV REC
Fund	DOLLAR	FTE	DOLLAR	FTE	DOLLAR	FTE	DOLLAR	FTE
SHP TECHNICAL SERVICE			· —					
Mobile ID Units - 1812042								
EXPENSE & EQUIPMENT								
STATE HWYS AND TRANS DEPT		0.00	0	0.00	0	0.00	117,800	0.00
TOTAL - EE		0.00	0	0.00	0	0.00	117,800	0.00
TOTAL		0.00	0	0.00	0	0.00	117,800	0.00
SHPTech Infrastructure Upgrade - 1812046								
EXPENSE & EQUIPMENT STATE HWYS AND TRANS DEPT		0 0.00	0	0.00	0	0.00	450,000	0.00
TOTAL - EE		0.00	0		0	0.00	450,000	0.00
TOTAL		0.00	0	0.00	0	0.00	450,000	0.00
Tech Serv - Hwy Fund Alignment - 1812051								
PERSONAL SERVICES								
STATE HWYS AND TRANS DEPT		0.00	0	0.00	0	0.00	203,645	3.00
TOTAL - PS		0.00	0	0.00	0	0.00	203,645	3.00
TOTAL	· · ·	0.00	0	0.00	0	0.00	203,645	3.00
GRAND TOTAL	\$39,677,36	8 360.90	\$48,493,686	370.00	\$46,659,655	369.00	\$47,221,178	369.00

im_disummary

FLEXIBILITY REQUEST FORM

DUDGET HAUT AUMBED	0.15550		DEDARTMENT.	Dublic Cofets					
BUDGET UNIT NUMBER:	81555C		DEPARTMENT:	Public Safety					
BUDGET UNIT NAME:	SHP TECHNICAL	SERVICES							
HOUSE BILL SECTION:	08.150		DIVISION:	Highway Patrol					
-	•	_	•	expense and equipment flexibility you are					
	•	•	=	lexibility is being requested among divisions,					
provide the amount by fund	of flexibility you	are requesting in dollar a	ind percentage ter	rms and explain why the flexibility is needed.					
DEPAR	RTMENT REQUES	T	GOVERNOR'S RECOMMENDATION						
			Provided that not m	ore than 25% flexibility is allowed between personal service					
Personal Service GR 10% (Appr (,			pment, and not more than 25% flexibility is allowed between					
Expense & Equipment GR 10% (A	Appr 2283)		divisions within the department, and not more than 10% flexibility is allowed to						
1				·					
1		ľ	•	onal service and expense & equipment between executive					
			branch departments	s provided that the total fte for the state does not increase.					
2. Estimate how much flexil	bility will be used	d for the budget year. Ho	w much flexibility	was used in the Prior Year Budget and the Current					
Year Budget? Please specif	•		-	·					
		OUR DENT W	TAB.	DUDOET DEGUEOT					
PRIOR YEAR		CURRENT Y ESTIMATED AMO		BUDGET REQUEST ESTIMATED AMOUNT OF					
ACTUAL AMOUNT OF FLEX	IBII ITV LISED	FLEXIBILITY THAT W		FLEXIBILITY THAT WILL BE USED					
ACTUAL AMOUNT OF TEEX	IDIEIT I GOLD	TECNISIENT MAI W	TILL DE GOLD	TELABLETT THAT WILE BE COLD					
None		None		None					
	46.								
3. Please explain how flexibility	y was used in the	prior and/or current years.							
	· · · · · · · · · · · · · · · · · · ·								
	PRIOR YEAR			CURRENT YEAR					
EXP	LAIN ACTUAL US	<u> </u>		EXPLAIN PLANNED USE					
	None		ĺ						
	INUITE			None					

Budget Unit	FY 2016	FY 2016	FY 2017	FY 2017	FY 2018	FY 2018	FY 2018	FY 2018
Decision Item	ACTUAL	ACTUAL	BUDGET	BUDGET	DEPT REQ	DEPT REQ	GOV REC	GOV REC
Budget Object Class	DOLLAR	FTE	DOLLAR	FTE	DOLLAR	FTE	DOLLAR	FTE
SHP TECHNICAL SERVICE								
CORE								
REVENUE PROCESSING TECH II	615	0.02	0	0.00	0	0.00	0	0.00
CLERK IV	36,888	1.00	62,510	2.00	28,845	1.00	28,845	1.00
CLERK-TYPIST III	51,769	1.83	50,499	2.00	50,499	2.00	50,499	2.00
FISCAL & BUDGET ANALYST II	48,454	1.53	30,885	1.00	30,885	1.00	30,885	1.00
FISCAL&BUDGETARY ANALYST III	14,968	0.41	30,913	1.00	30,913	1.00	30,913	1.00
BUYER II	41,172	1.00	0	0.00	0	0.00	0	0.00
FORMS ANALYST II	0	0.00	72,982	2.00	72,982	2.00	72,982	2.00
POST PROGRAM COORDINATOR	2,863	0.08	0	0.00	0	0.00	0	0.00
FINGERPRINT TECH SUPERVISOR	0	0.00	77,778	2.00	77,778	2.00	77,778	2.00
FINGERPRINT TECHNICIAN II	0	0.00	88,701	3.00	88,701	3.00	88,701	3.00
INFORMATION ANALYST I	24,311	0.97	0	0.00	0	0.00	0	0.00
INFORMATION ANALYST II	58,524	2.00	0	0.00	0	0.00	0	0.00
AUTOMOTIVE TECHNICIAN III	1,432	0.04	0	0.00	0	0.00	0	0.00
TRAINER/AUDITOR IV	82,137	1.63	116,223	3.00	161,006	3.00	161,006	3.00
TRAINER/AUDITOR III	484,048	11.21	625,908	16.00	663,085	16.00	663,085	16.00
TRAINER/AUDITOR (13,576	0.38	0	0.00	0	0.00	0	0.00
TRAINER/AUDITOR II	172,305	4.46	76,876	2.00	76,876	2.00	76,876	2.00
TECHNICIAN I	215,465	7.24	312,778	11.00	312,778	11.00	312,778	11.00
TECHNICIAN II	316,879	10.13	426,533	15.00	426,533	15.00	426,533	15.00
TECHNICIAN III	793,595	23.39	483,405	17.00	483,405	17.00	483,405	17.00
SPECIALIST I	23,238	0.75	102,491	3.00	135,117	3.00	135,117	3.00
SPECIALIST II	231,243	6.25	133,451	4.00	133,451	4.00	133,451	4.00
PROGRAM SUPERVISOR	242,264	5.71	233,334	6.00	233,334	6.00	233,334	6.00
PROGRAM MANAGER	242,099	4.03	257,288	5.00	257,288	5.00	257,288	5.00
INFORMATION SECURITY OFFICER	34,244	0.54	64,559	1.00	0	0.00	0	0.00
ACCOUNT CLERK I	0	0.00	24,372	1.00	24,372	1.00	24,372	1.00
ACCOUNT CLERK II	22,160	0.89	0	0.00	0	0.00	0	0.00
ACCOUNT CLERK III	23,492	0.79	25,248	1.00	25,248	1.00	25,248	1.00
PROGRAMMER/ANALYST MGR	188,028	3.00	176,389	3.00	176,389	3.00	176,389	3.00
TECHNICAL SUPPORT MANAGER	228,188	3.53	258,236	4.00	258,236	4.00	258,236	4.00
ASSISTANT DIRECTOR OF ICTD	73,237	1.00	63,082	1.00	63,082	1.00	63,082	1.00
CAPTAIN	98,567	1.06	197,388	2.00	197,388	2.00	197,388	2.00

Page 56 of 130

Budget Unit	FY 2016	FY 2016	FY 2017	FY 2017	FY 2018	FY 2018	FY 2018	FY 2018
Decision Item	ACTUAL DOLLAR	ACTUAL FTE	BUDGET DOLLAR	BUDGET	DEPT REQ DOLLAR	DEPT REQ	GOV REC	GOV REC FTE
Budget Object Class				FTE		FTE	DOLLAR	
SHP TECHNICAL SERVICE		-					· · · · · · · · · · · · · · · · · · ·	
CORE								
LIEUTENANT	88,788	1.04	175,626	2.00	175,626	2.00	87,813	1.00
SERGEANT	5,896	0.08	0	0.00	0	0.00	0	0.00
CORPORAL	71,918	1.02	0	0.00	0	0.00	0	0.00
TROOPER 1ST CLASS	3,502	0.07	0	0.00	0	0.00	0	0.00
TROOPER	738	0.02	0	0.00	0	0.00	0	0.00
TELECOMMUNICATOR	194,634	5.98	311,120	8.00	311,120	8.00	311,120	8.00
DIRECTOR OF RADIO	0	0.00	89,148	1.00	89,148	1.00	89,148	1.00
SECTION CHIEF	321,867	4.03	249,565	3.00	249,565	3.00	249,565	3.00
PROB COMMUNICATIONS OPERATOR	668,494	18.14	661,004	16.00	661,004	16.00	661,004	16.00
COMMUNICATIONS OPERATOR I	527,376	13.29	905,080	19.00	905,080	19.00	905,080	19.00
PROB COMMUNICATIONS TECHNICIAN	83,214	2.26	268,507	7.00	268,507	7.00	268,507	7.00
COMMUNICATIONS TECHNICIAN I	185,899	4.69	56,379	1.00	56,379	1.00	56,379	1.00
COMMUNICATIONS OPERATOR II	540,107	12.75	3,507,164	62.00	3,505,414	62.00	3,454,270	61.00
COMMUNICATIONS TECHNICIAN II	189,916	4.58	166,076	3.00	164,828	3.00	164,828	3.00
COMMUNICATIONS OPERATOR III	3,545,846	68.76	1,284,496	19.00	1,284,496	19.00	1,284,496	19.00
COMMUNICATIONS TECHNICIAN III	13,788	0.30	177,210	3.00	177,210	3.00	177,210	3.00
ASSISTANT CHIEF OPERATOR	1,353,992	22.00	1,521,032	22.00	1,521,032	22.00	1,521,032	22.00
ASSISTANT CHIEF TECHNICIAN	65,622	1.30	132,155	2.00	132,155	2.00	132,155	2.00
CHIEF OPERATOR	787,983	11.20	808,860	11.00	808,860	11.00	808,860	11.00
CHIEF TECHNICIAN	1,103,781	15.65	716,021	10.00	716,021	10.00	716,021	10.00
DIVISION ASSISTANT DIRECTOR	126,220	1.64	63,082	1.00	128,157	2.00	128,157	2.00
COMPUTER INFO TECH TRAINEE	25,540	0.84	0	0.00	0	0.00	0	0.00
COMPUTER INFO TECHNOLOGIST I	113,724	3.18	171,257	4.00	171,257	4.00	171,257	4.00
COMPUTER INFO TECHNOLOGIST II	119,857	2.95	265,486	6.00	255,650	6.00	255,650	6.00
COMPUTER INFO TECHNOLOGIST III	882,209	19.06	1,220,095	22.00	1,196,844	22.00	1,196,844	22.00
COMPUTER INFO TECH SPEC I	594,629	11.83	556,395	10.00	545,177	10.00	480,489	9.00
COMPUTER INFO TECH SPEC II	1,424,227	24.55	1,479,452	24.00	1,408,655	24.00	1,408,655	24.00
COMPUTER INFO TECH SPV I	52,669	1.02	176,159	3.00	176,159	3.00	176,159	3.00
COMPUTER INFO TECH SPV II	115,346	1.86	62,257	1.00	62,257	1.00	62,257	1.00
DESIGNATED PRINC ASSISTANT-DIV	76,014	1.00	73,576	1.00	73,576	1.00	73,576	1.00
CLERK	114,752	5.69	0	0.00	0	0.00	0	0.00
MISCELLANEOUS TECHNICAL	39,694	0.70	0	0.00	0	0.00	0	0.00

Page 57 of 130

Budget Unit	FY 2016	FY 2016	FY 2017	FY 2017 BUDGET	FY 2018 DEPT REQ DOLLAR	FY 2018	FY 2018	FY 2018 GOV REC FTE
Decision Item	ACTUAL DOLLAR	ACTUAL FTE	BUDGET DOLLAR			DEPT REQ	GOV REC	
Budget Object Class				FTE		FTE	DOLLAR	
SHP TECHNICAL SERVICE								
CORE								
MISCELLANEOUS PROFESSIONAL	142,715	3.55	0	0.00	0	0.00	0	0.00
SPECIAL ASST-OFFICE & CLERICAL	41,040	1.00	51,027	1.00	51,027	1.00	51,027	1.00
OTHER	0	0.00	21,543	0.00	21,543	0.00	21,543	0.00
TOTAL - PS	17,387,758	360.90	19,161,601	370.00	19,124,938	369.00	18,921,293	366.00
TRAVEL, IN-STATE	120,153	0.00	16,059	0.00	16,059	0.00	16,059	0.00
TRAVEL, OUT-OF-STATE	30,855	0.00	6,268	0.00	6,268	0.00	6,268	0.00
FUEL & UTILITIES	23,477	0.00	14,361	0.00	14,361	0.00	14,361	0.00
SUPPLIES	745,018	0.00	589,179	0.00	589,179	0.00	589,179	0.00
PROFESSIONAL DEVELOPMENT	143,000	0.00	10,711	0.00	10,711	0.00	10,711	0.00
COMMUNICATION SERV & SUPP	4,053,848	0.00	4,400,144	0.00	4,400,144	0.00	4,400,144	0.00
PROFESSIONAL SERVICES	3,668,705	0.00	9,751,151	0.00	9,751,151	0.00	9,751,151	0.00
HOUSEKEEPING & JANITORIAL SERV	7,652	0.00	20,750	0.00	20,750	0.00	20,750	0.00
M&R SERVICES	5,463,884	0.00	2,698,654	0.00	2,698,654	0.00	2,698,654	0.00
COMPUTER EQUIPMENT	6,037,176	0.00	8,087,553	0.00	7,146,185	0.00	7,146,185	0.00
MOTORIZED EQUIPMENT	0	0.00	1,000	0.00	1,000	0.00	1,000	0.00
OFFICE EQUIPMENT	63,695	0.00	34,053	0.00	34,053	0.00	34,053	0.00
OTHER EQUIPMENT	1,528,956	0.00	2,555,993	0.00	1,693,716	0.00	1,693,716	0.00
PROPERTY & IMPROVEMENTS	3,192	0.00	45,502	0.00	45,502	0.00	45,502	0.00
BUILDING LEASE PAYMENTS	0	0.00	2,051	0.00	2,051	0.00	2,051	0.00
EQUIPMENT RENTALS & LEASES	112	0.00	375,950	0.00	375,950	0.00	375,950	0.00
MISCELLANEOUS EXPENSES	6,389	0.00	31,969	0.00	31,969	0.00	31,969	0.00
REBILLABLE EXPENSES	0	0.00	2,400	0.00	2,400	0.00	2,400	0.00
TOTAL - EE	21,896,112	0.00	28,643,748	0.00	26,840,103	0.00	26,840,103	0.00
PROGRAM DISTRIBUTIONS	393,473	0.00	687,337	0.00	687,337	0.00	687,337	0.00
REFUNDS	25	0.00	1,000	0.00	1,000	0.00	1,000	0.00
TOTAL - PD	393,498	0.00	688,337	0.00	688,337	0.00	688,337	0.00
GRAND TOTAL	\$39,677,368	360.90	\$48,493,686	370.00	\$46,653,378	369.00	\$46,449,733	366.00
GENERAL REVENUE	\$556,636	9.79	\$774,551	10.00	\$607,639	9.00	\$403,994	6.00
FEDERAL FUNDS	\$3,929,006	4.03	\$5,421,093	7.00	\$5,469,239	8.00	\$5,469,239	8.00
OTHER FUNDS	\$35,191,726	347.08	\$42,298,042	353.00	\$40,576,500	352.00	\$40,576,500	352.00

Page 58 of 130

Department of Public Safety

Program Name - Highway Patrol Information & Communications Technology Division

Program is found in the following core budget(s):

1. What does this program do?

It is the mission of the Information and Communications Technology Division (ICTD) to provide the most effective technology to support the Patrol's data and communication needs. ICTD will supply complete, reliable, and accurate data and communication services in the areas of application development, radio and data equipment installation and support, network availability and capacity, computer and radio hardware and support, data storage and backup, training and operational assistance, and Help Desk related support.

The ICTD supplies, installs, maintains, configures, programs, and enhances all computer, radio, printing, and telephony equipment to the 2,466 current employees of the Missouri State Highway Patrol (MSHP). It also provides the mandated connectivity, security, compliance, and reliability of these devices to an enterprise network, along with the storage and management of the data produced by Patrol employees in the course of their duties. Training is provided for the state mandated Basic Communications Training for communications personnel. In-house applications are created to meet the very specific needs of the organization for which the value calculation for FY14 was in excess of \$150K.

Maintaining the Patrol's communication and information infrastructure consists of procurement, installation, and repair of the sophisticated electronic law enforcement equipment including mobile radios, base stations and associated towers, portable radios, speed detection radar and calibration equipment, breath testing equipment, mobile computing devices, in-car video systems, alarm systems, and specialized electronic systems.

Through a DPS initiative, the Missouri State-Wide Interoperability Network (MOSWIN) went live in Q4 2012. The ICTD provides technical and administrative support for this radio network that currently serves 752 other agencies and 19,902 users along with Patrol personnel. Also, the ICTD is responsible for the installation of the radio equipment in vehicles utilized by other Department of Public Safety (DPS) personnel, and the deployment of the mobile assets for disaster operations or at the request of DPS.

MULES is a core application used by law enforcement, courts and prosecutors across the state to access centralized information databases about driving records, vehicle ownership, sex offenders, outstanding warrants, and past criminal histories. Through MULES connections to other agencies, our users can review driver license information or parole status. MULES also serves as the gateway to the National Crime Information Center (NCIC). Through NCIC, MULES users have access to the same information on a national and international level. Further access through MULES to the National Law Enforcement Telecommunications System (NLETS) enables fast electronic communications with criminal justice agencies internationally. The ICTD maintains and enhances the MULES application based on user needs. It also manages the physical network to achieve reliable transmission of the data in a secure and timely method. The ICTD provides direct technical support for the @21,500 external users from 1,195 organizations in the form of a Call Center and Help Desk. In FY14 the \$5.3M vendor-driven rewrite of the MULES and Criminal History systems was completed.

The ICTD manages and maintains the following data repositories for external customer use: Computerized Criminal History (CCH), DWI Tracking System (DWITS), Sex Offender Registry (SOR), the Missouri Statewide Police Intelligence Network (MOSPIN), Missouri Automated Fingerprint Identification System (MO AFIS), Crime Reporting in Missouri (UCR, NIBRS, MIBRS), Lab Information Management System (LIMS), and Combined DNA Index System (CODIS).

Department of Public Safety

Program Name - Highway Patrol Information & Communications Technology Division

Program is found in the following core budget(s):

2. What is the authorization for this program, i.e., federal or state statute, etc.? (Include the federal program number, if applicable.)

The Missouri Law Enforcement Assistance Council Criminal Justice System Committee established the MULES program in 1969. It was established as a result of the recommendation outlined in the "System Concept and Development Plan for Missouri Statewide Law Enforcement Information System" prepared by an independent vendor, operating under a contract to the Missouri Law Enforcement Assistance Council. Other applicable statutes and mandates include:

RSMo. 43.250 - 251: Statewide Traffic Accident Report Repository

HB 490 - Child Care Workers Background Checks

RSMo. 43.505 - UCR

RSMo. Chapter 455 (SB 420) - Orders of Protection

Executive Order 5/6/75 - Establishment of SAC (Statistical Analysis Center)

RSMo. 43.401 Missing Persons Reports

RSMo. 43.500 - Criminal History Repository

RSMo. 43.545 Domestic Violence

RSMo. 221.510 (HB 144) - Jakes Law

RSMo. 301.208 VIN/Salvage - RSMo. 304.670 Racial Profiling

RSMo. 589.400 - National Sex Offender Registration

RSMo. 660.317 - DSS Background Checks

SB 44 - Lottery Investigation

NCIC CJIS Security Policy Updated March 2001

RSMo. Chapter 43 provides for radio personnel to support Patrol operations. Title 42 Chapter 46 Section 3371 USC establishes federal mandated MULES and NCIC training. The use of MULES itself is referenced in several statutes. Chapter 650.340 RSMo. establishes telecommunicator training in the state of Missouri. Communications operations must adhere to FCC part 90 regulations for the licensure, use, operation, and repair of radio communications devices.

3. Are there federal matching requirements? If yes, please explain.

Yes, ICTD receives one Byrne ADAP federal grant requiring matching state funds which are provided in the form of one FTE.

4. Is this a federally mandated program? If yes, please explain.

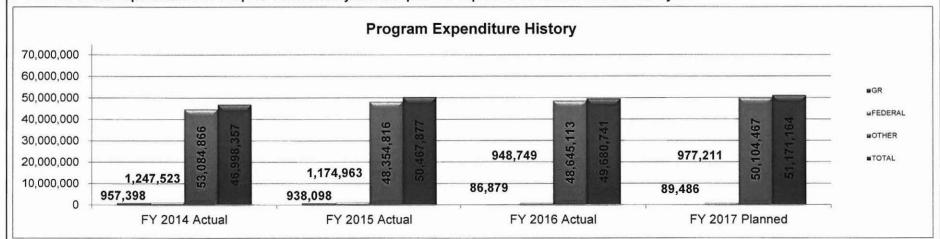
There is a federal mandate for MULES and NCIC training and adherence to FCC part 90 regulations, both functions are performed by ICTD.

Department of Public Safety

Program Name - Highway Patrol Information & Communications Technology Division

Program is found in the following core budget(s):

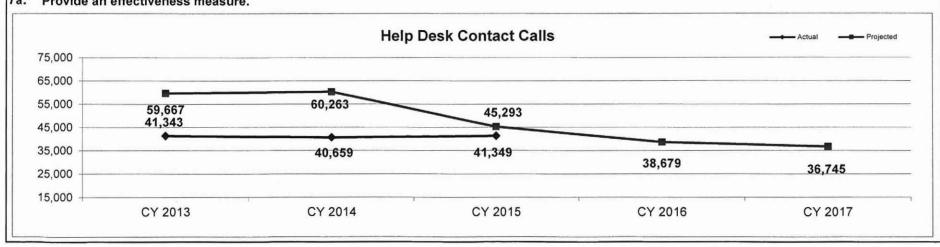
5. Provide actual expenditures for the prior three fiscal years and planned expenditures for the current fiscal year.



6. What are the sources of the "Other " funds?

Highway (0644), Criminal Records System (0671), Criminal Justice Revolving (0842), Drug Forfeiture (0194), Gaming (0286), HP Expense Fund (0793), Traffic Records (0758), Water Patrol (0400), Retirement (0701), and OASDHI (0765).

7a. Provide an effectiveness measure.

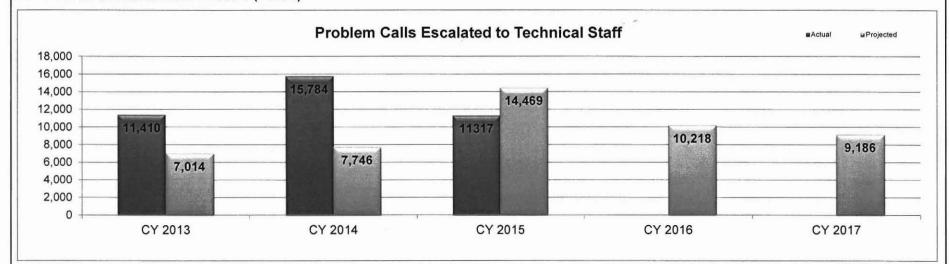


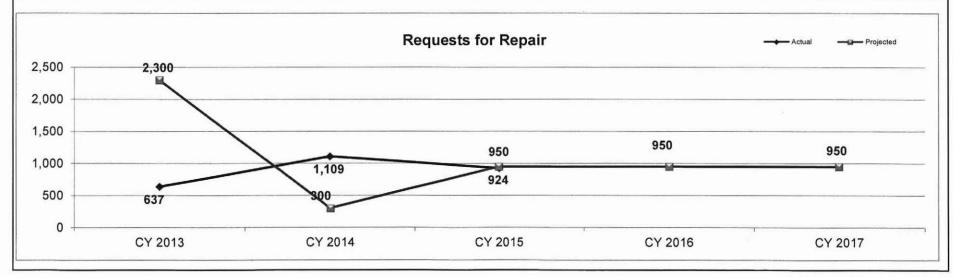
Department of Public Safety

Program Name - Highway Patrol Information & Communications Technology Division

Program is found in the following core budget(s):

7a. Provide an effectiveness measure (Cont'd).





Department of Public Safety

Program Name - Highway Patrol Information & Communications Technology Division

Program is found in the following core budget(s):

7b. Provide an efficiency measure.

ICTD continues to upgrade and enhance the primary operational systems that support the mission of MSHP. The State Message Switch (MULES) is being enhanced and upgraded to meet the changing needs of its customers and the available technology. The electronic Incident module of the Mobile Computing System (MCS) will remove the manual process of retyping every report, and will automatically populate the Records Management System (RMS) for use in intelligance gathering, court case processing, and electronic file and data transfers. Testing of a new in-car video systems and Mobile Computing Devices (MCDs) will result in considerable cost savings and ease of use for the end users.

The Patrol, working with DPS, has upgraded its communications architecture (MOSWIN) by deploying new Motorola radios that provide interoperability. This allows emergency responders across the state, in various agencies, to communicate with each other in real time. The state-wide system is being expanded through the addition of tower sites that will increase the coverage area and add reliability. This will eventually decrease the need for the old low-band system of towers and radios, thus decreasing the cost, maintenance, and manpower needed to maintain dual systems.

7c. Provide the number of clients/individuals served, if applicable.

Originating Agency Identifiers (ORI) Agencies with Terminal Served

MULES agencies served	2794	Sworn Patrol Officers	1078
MOSWIN agencies Served	<u>1,140</u>	Gaming Officers	118
Total Organizations Served	3,934	DDCC	95
		CVO	113
		COMMD	145
		Civilian Patrol Employees	868
		Total Patrol Employees	2,416
		Non-MSHP Authorized MULES users	20,136
		Non-MSHP MOSWIN users	<u>31,125</u>
		Total Customer Population	53,677

7d. Provide a customer satisfaction measure, if available.

An internal customer survey from 2013 shows that 97% of respondents were "happy" or "very happy" with the level of service they received from the Help Desk/Call Center.

Departm	ient d	of Pu	ıblic	Safety
---------	--------	-------	-------	--------

Program Name - Highway Patrol Criminal Justice Information Services

Program is found in the following core budget(s):

1. What does this program do?

The State Criminal Records Repository

The Missouri State Highway Patrol is mandated by the General Assembly to be the central repository for compiling, maintaining and disseminating all criminal history information in the state. The Criminal Justice Information Services (CJIS) Division is the sole contributor of criminal history record information and fingerprints to the FBI for the state of Missouri. The CJIS Division is responsible for Biometric (fingerprint) Identification services and compiling and disseminating complete and accurate history record information. The Automated Fingerprint Identification System (AFIS) adheres to state and federal mandates allowing Missouri's AFIS system to electronically interface with the FBI's IAFIS. The CJIS Division serves as the state's central repository for more than 900 criminal justice agencies within the state of Missouri.

While the primary users of Missouri's criminal history record information include federal, state, and local criminal justice agencies, CJIS has seen a dramatic increase in the number of non-criminal justice background checks performed for employees holding positions of public trust. Pursuant to statute, CJIS serves as the state's criminal records repository for non-criminal justice purposes. Criminal background checks for licensing and employment purposes include: conceal and carry endorsements, gaming, elementary and secondary education, child and health care providers, foster care, child day care, or persons who have direct contact with the youth, disabled or elderly. To assist with this responsibility, CJIS implemented the Missouri Automated Criminal History Site (MACHS). MACHS allows users to request and receive name-based criminal background check information online and receive the majority of results within seconds.

In addition to being the state's central repository, the CJIS Division is also charged with numerous other responsibilities. Technical operations include statewide training in criminal history reporting, state AFIS certification, administeration of the Fast ID Program, Livescan (electronic fingerprint image capture) operator certification, publication of the Missouri Charge Code Manual, non-criminal justice audits and the Sex Offender Registry. The CJIS Division provides public access to registered offenders contained in the state's Registered Sex Offender files through a public website available on the Internet. Users of this site also have the option to enroll in e-mail community notification to receive automatic sex offender updates when offenders move in their area. Additionally, a toll-free number, staffed by MSHP personnel, is also available Monday through Friday, 7 a.m. until 5:30 p.m.

Program Support Services is tasked with maintaining the technical credibility and security of data with the Missouri Uniform Law Enforcement System (MULES) and the National Crime Information Center (NCIC) computer systems. The MULES/NCIC communication network is accessed thousands of times a day for the administration of criminal justice. Files include: wants and warrants, orders of protection, stolen vehicles and/or parts, missing persons, criminal records as well as other criminal justice information. MULES/NCIC training and auditing is an integral part of the duties and responsibilities of Program Support Services. Uniform Crime Reporting (UCR), mandated by state law, tasks the CJIS Division with the collection, maintenance, analysis and reporting of incident crime activity which is forwarded to the FBI's nationwide UCR repository. Missouri's Data Exchange (MoDEx) developed as a cooperative effort to link incident/case reports, incarceration data, computer aided dispatch, photos, citations, collision and pawn data into a readily accessible record management system that is available to any law enforcement agency. The Information Security Unit (ISU) is responsible for selecting, implementing, and managing the information security infrastructure for the Patrol as well as ensuring state-wide compliance with federal and state cybersecurity regulations. Additionally, the ISU conducts log search investigations

The MSHP in conjunction with the Computer Project of Illinois implemented a new statewide message switch to replace the existing MULES network in December 2012 and the Computerized Criminal History System in February 2013. A new sex offender registry system was implemented in March of 2014. Lastly, Phase 2 of the Missouri Automated Criminal History Site (MACHS) was completed in January 2015.

Department of Public Safety

Program Name - Highway Patrol Criminal Justice Information Services

Program is found in the following core budget(s):

A contract was signed with MSHP and Morpho Trak in December 2014 to upgrade the state AFIS system. The project kicked off on January 27, 2015, with anticipated implementation in January 2016. The new AFIS system will be the most cutting edge in AFIS technology - featuring the same matchers that are utilized by the FBI's new NGI system, a new statewide photo repository, and will operate in a virtualized environment.

2. What is the authorization for this program, i.e., federal or state statute, etc.? (Include the federal program number, if applicable.)

Although CJIS has many statutes governing this division, listed below are some of the more familiar state and federal statutes:

State Mandates:

Chapter 43, RSMo. -- 1987 Enactment of the State Central Records Repository, Sections 43.500 to 43.543

Section 168.133, RSMo. -- Criminal Records Checks Required for School Personnel

Section 67.1818, RSMo. -- Licensure to Taxicab Drivers

Section 194.2495 RSMo. - Criminal Background Checks for In-Home Service Providers

Section 190.142, RSMo. -- Emergency Medical Technician License

Section 210.025, RSMo. -- Criminal Background Checks for Persons Receiving State and Federal Funds for Child Care

Section 210.487, RSMo. -- Background Checks for Foster Families

Section 210.900 to 210.937, RSMo. -- Authorized the Family Care Safety Registry and Access Line

Section 302.272, RSMo. -- School Bus Permit, Qualifications, Grounds for Refusal to Issue or Renew -- Criminal Record Checks of Applicants

Section 313.220, RSMo. -- Licensed Gaming Activities -- Background Checks Required

Section 313.810, RSMo. -- Licensed Gaming Activities -- False Information on Application

Section 571.101, RSMo. -- Concealed Carry Endorsements

Section 590.060, RSMo. -- Police Officers Selection and Training (POST)

Chapter 589, RSMo. -- Central Repository for Missouri Sex Offenders

Chapter 610.105 to 610.115, RSMo. -- Effect of Nolle Pros and Penalties Associated For Misuse of Closed Record Information

Chapter 610.122 to 610.126, RSMo. -- Arrest Record Expungement Requirements of the Central Repository

Section 660.317, RSMo. -- Criminal Background Checks for In-Home Service Providers

Federal Mandates:

Public Law 92-544 - Authorizes Access to Federal Criminal History Record Information for Civil Purposes

Trial 28, U.S.C., 534 -- Authorized Dissemination of Criminal History Record Information

Title 5, U.S.C., Section 552 -- Freedom of Information Act (Requires Records to be Accurate, Timely, and Complete)

Title 5, U.S.C., Section 552a -- Requires Administrative, Technical, and Physical Safeguards to Ensure the Security and Confidentiality of Records

Title 42, U.S.C., Chapter 140 -- National Crime Prevention and Privacy Compact (Rules, Procedures, and Standards for use of III)

Title 28 Code of Federal Regulations "Administration of Criminal Justice" to include Identification, Collection, and Storage of CHRI

Department of Public Safety

Program Name - Highway Patrol Criminal Justice Information Services

Program is found in the following core budget(s):

3. Are there federal matching requirements? If yes, please explain.

NCHIP - National Criminal History Improvement Program requires a 10% match to the federal funds provided

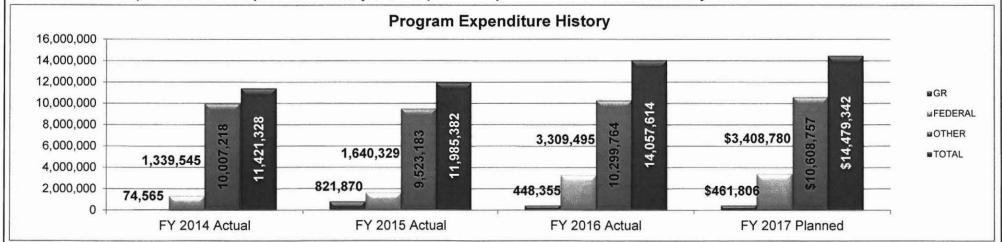
4. Is this a federally mandated program? If yes, please explain.

<u>NCHIP</u> - National Criminal History Improvement Program -- This program was established to meet national operational goals to promote timely collection of criminal record information, provide a comprehensive database of criminal history records to assist in the rapid identification of convicted felons, make available criminal data for analysis of criminal profiles, crime cost and crime impact, and assist in the development of a coordinated criminal justice network

<u>NARIP</u> - NICS Act Record Improvement Program (NARIP) -- This program was established to meet national operational goals to promote timely collection of criminal record information for complete firearm background checks pursuant to the NICS Improvement Amendments Act of 2007.

Adam Walsh Implementation Grant - This program provides funding to state and tribal jurisdictions attempting to become compliant with the Sex Offender Registration and Notification Act (SORNA).

5. Provide actual expenditures for the prior three fiscal years and planned expenditures for the current fiscal year.



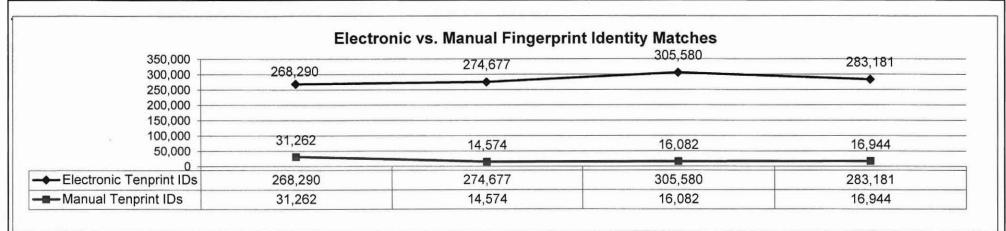
6. What are the sources of the "Other" funds?

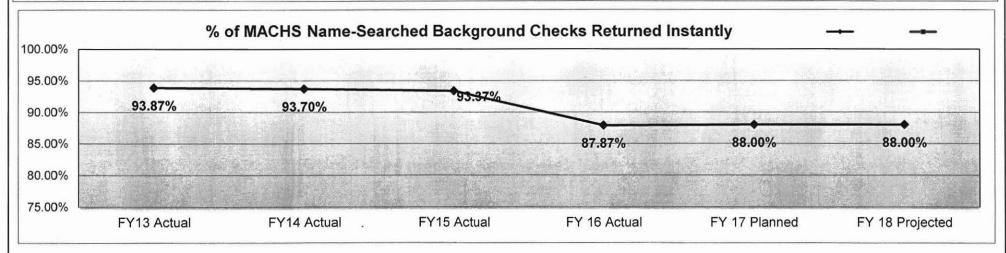
Highway (0644) and Criminal Records System (0671) Retirement (0701), OASDHI (0702), and MCHCP (0765)

Department of Public Safety

Program Name - Highway Patrol Criminal Justice Information Services

Program is found in the following core budget(s):





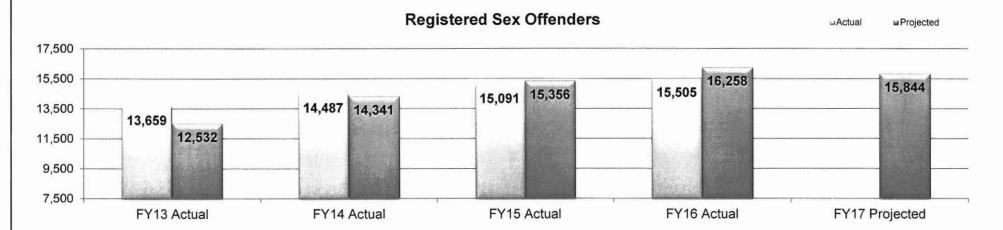
This graph shows the percent of name-based background checks that are being returned through the MACHS system without MSHP employee intervention. This graph has been revised slightly downward due to the implementation of Rap Back. Due to Rap Back, the Department of Elementary and Secondary Education will no longer be submitting name-based background checks on teachers. This will have the net effect of reducing the number of no record responses in relation to responses that have criminal history, thus reducing the percentage that can be returned without MSHP intervention.

Department of Public Safety

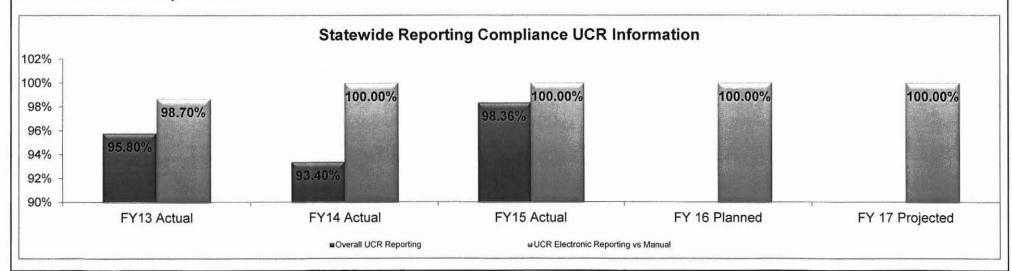
Program Name - Highway Patrol Criminal Justice Information Services

Program is found in the following core budget(s):

7a. Provide an effectiveness measure (Cont'd).



7b. Provide an efficiency measure.



Department of Public Safety

Program Name - Highway Patrol Criminal Justice Information Services

Program is found in the following core budget(s):

7c. Provide the number of clients/individuals served, if applicable.

		ACTUAL		PR	OJECTED	
	<u>FY13</u>	<u>FY14</u>	<u>FY15</u>	<u>FY16</u>	<u>FY17</u>	<u>FY18</u>
Fingerprint Cards Processed	453,296	428,931	462,388	476,213	490,451	486,219
Tenprint Verifications	88,043	65,661	69,599	71,431	73,567	81,783
Lights Out Searches-No Human Intervention	401,084	391,645	417,971	428,592	441,405	437,143
Active Sex Offenders in Database	13,659	14,487	15,091	15,807	16,523	16,183
Background Check Requests by Name	508,016	912,344	895,717	546,752	574,089	557,267
Background Check Requests by Fingerprint	186,646	169,397	184,650	193,882	203,576	224,954
Expungements	272	508	471	399	418	*Unknown
Criminal History Agency Training (Livescan, Rap Sheet, and Reporting)	63	63	75	60	63	75
Criminal History Training Participants (Livescan, Rap Sheet, and Reporting)	1,429	1,429	1,445	1,550	1,627	1,373
Number of MULES Classes Provided	487	325	287	297	317	312
Number of MULES Students Taught	4,676	5,391	5,055	5,408	5,786	5,258
Number of UCR Audits Conducted	182	207	217	227	199	193
Number of MULES Audits Conducted	207	273	226	219	272	240
Noncriminal Justice Policy Compliance Reviews (Audits)	144	204	118	155	163	141
Noncriminal Justice Policy Agency Training (MACHS & Security Awareness)	n/a	n/a	58	61	64	60
Noncriminal Justice Training Participants (MACHS & Security Awareness)	298	n/a	943	990	1,037	1,000
Log Search Investigations Conducted		274	332	415	498	642

^{*} The passage of SB 588 introduced a population of almost 1 million individuals that are now eligible for expungement. While this is expected to greatly increase the number of expungements beginning in FY18, the percentage of increase is currently unknown.

7d. Provide a customer satisfaction measure, if available.

Missouri's Sex Offender Registry was awarded the country's only "gold medal" in 2007 from "TopTenREVIEWS, Inc." due to our excellence in information provided, search functions, ease of use, and contact information. The summary describes the Registry as "easy to use and full of important information."

Missouri's Automated Criminal History Site (MACHS) was nominated for the 2011 Governor's Award for Quality and Productivity - Efficiency/Process improvement due to the program's successful implementation. As of June 15, 2015, MACHS has processed 2,935,082 personal identifier background checks with the overwhelming majority being returned instantly to the user's screen.

19

RANK:

27

OF

	nt - Public Safety				Budget Unit	81555C			
	Missouri State Hiç								
Ol Name -	Mobile Identificat	ion Devices		1#1812042	HB Section	08.135			
I. AMOUN	IT OF REQUEST								
	F	Y 2018 Budget	Request			FY 2018	B Governor's	Recommend	dation
	GR	Federal	Other	Total	E	GR	Federal	Other	Total E
PS	0	0	0	0	PS	0	0	0	0
EE	0	0	0	0	EE	0	0	117,800	117,800
PSD	0	0	0	0	PSD	0	0	0	0
TRF	0	0	0	0	TRF	0	0	0	0
Total	0	0	0	0	Total	0	0	117,800	117,800
FTE	0.00	0.00	0.00	0.00	FTE	0.00	0.00	0.00	0.00
Est. Fringe		0	0	0	Est. Fringe	0	0	0	0
Vote: Fring	ges budgeted in Ho	ouse Bill 5 excep	ot for certain f	ringes	Note: Fringe	s budgeted in F	House Bill 5 ex	xcept for certa	ain fringes
oudgeted a	lirectly to MoDOT,	Highway Patrol,	and Conserv	ation.	budgeted dire	ectly to MoDOT	, Highway Pa	trol, and Cons	servation.
Other Fund	ls:				Other Funds:	Highway (0644	-)		
2. THIS RE	QUEST CAN BE	CATEGORIZED	AS:						
	New Legislation		_		New Program		F	Fund Switch	
	_ Federal Mandate	•	_	Х	Program Expansion	_	(Cost to Contin	nue
	GR Pick-Up		_		Space Request	_	E	Equipment Re	eplacement
	Pay Plan		_		Other:	_			

The Patrol's Criminal Justice Information Systems Division (CJIS) implemented the statewide Fast ID program on October 6, 2011. This program enables law enforcement officers to perform a roadside fingerprint search through the state Automated Fingerprint Identification System (AFIS) and Federal Bureau of Investigation (FBI) Repository of Individuals of Special Concern (RISC) database, receiving results in an average of 30 seconds versus the two hour average response time without this technology. The RISC database contains more than 3 million fingerprints from: sex offenders, known or suspected terrorists,

immigration violators, and persons entered into NCIC with an FBI number and an active warrant. Since program inception, over 18,000 searches have been performed, resulting in 13,341 AFIS and 778 RISC identifications. The Patrol's goal is to have one mobile device per zone (118 zones) and one device per individual full-time Drug Interdiction officer (12 officers). MSHP currently owns 54 devices, which leaves 76 devices to purchase. The cost per device is \$1,550, with a grand total of \$117,800.

RANK:	19	OF	27

Department - Public Safety		Budget Unit	81555C	
Division - Missouri State Highway Patrol				
DI Name - Mobile Identification Devices	DI#1812042	HB Section	08.135	
				

4. DESCRIBE THE DETAILED ASSUMPTIONS USED TO DERIVE THE SPECIFIC REQUESTED AMOUNT. (How did you determine that the requested number of FTE were appropriate? From what source or standard did you derive the requested levels of funding? Were alternatives such as outsourcing or automation considered? If based on new legislation, does request tie to TAFP fiscal note? If not, explain why. Detail which portions of the request are one-times and how those amounts were calculated.)

The cost for this project is based on state contract pricing for these devices. Fund 0644/2285.

	Dept Req GR	Dept Req GR	Dept Req FED	Dept Req FED	Dept Req OTHER	Dept Req OTHER	Dept Req TOTAL	Dept Req TOTAL	Dept Req One-Time	
Budget Object Class/Job Class	DOLLARS	FTE	DOLLARS	FTE	DOLLARS	FTE	DOLLARS	FTE	DOLLARS	Ε
							0			
							0	0.0		
Total PS	0	0.0	0	0.0	0	0.0	0	0.0	0	
							U			
							0		0	
Total EE									<u>0</u>	
	ŭ		J		ŭ		Ū		J	
Program Distributions							0			
Total PSD	0		0		0	•	0		0	
Transfers										
Total TRF	0		0		0		0		0	
Grand Total		0.0	0	0.0	0	0.0		0.0		_

RANK: 19 OF 27

Department - Public Safety				Budget Unit	81555C					
Division - Missouri State Highway Patrol DI Name - Mobile Identification Devices		DI#1812042		HB Section	08.135					
Budget Object Class/Job Class	Gov Rec GR DOLLARS	Gov Rec GR FTE	Gov Rec FED DOLLARS	Gov Rec FED FTE	Gov Rec OTHER DOLLARS	Gov Rec OTHER FTE	Gov Rec TOTAL DOLLARS	Gov Rec TOTAL FTE	Gov Rec One-Time DOLLARS	E
							0	0.0		
Total PS	0	0.0	0	0.0	0	0.0	0	0.0	0	
							0			
590 - Specific Use Equipment Total EE	0			,	117,800 117,800		0 117,800 117,800		106,020 106,020	
Program Distributions Total PSD	0)	0		<u>0</u>		0	
Transfers Total TRF	0	-		<u>.</u>	0		0		0	
Grand Total		0.0	(0.0	117,800	0.0	117,800	0.0	106,020	

RANK: 19

OF 27

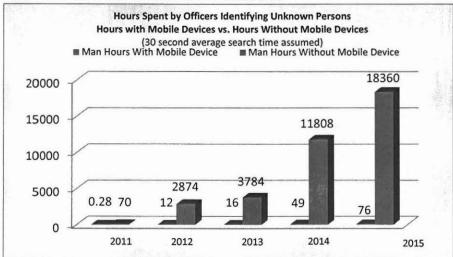
Department - Public Safety
Division - Missouri State Highway Patrol
DI Name - Mobile Identification Devices
DI#1812042

Budget Unit 81555C

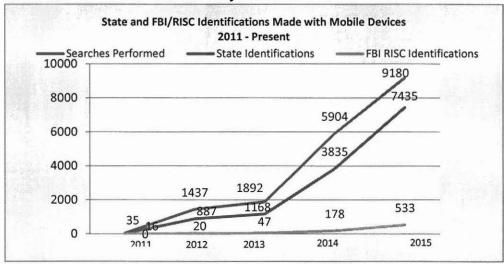
HB Section 08.135

6. PERFORMANCE MEASURES (If new decision item has an associated core, separately identify projected performance with & without additional funding.)

6a. Provide an effectiveness measure.



6b. Provide an efficiency measure.



 Provide the number of clients/individuals served, if applicable. 6d.

Provide a customer satisfaction measure, if available.

N/A

N/A

7. STRATEGIES TO ACHIEVE THE PERFORMANCE MEASUREMENT TARGETS:

The Patrol will use existing contracts to purchase the requested equipment.

MISSOURI DEPARTMENT OF PUB	LIC SAFETY	•					DECISION ITE	EM DETAIL
Budget Unit Decision Item Budget Object Class	FY 2016 ACTUAL DOLLAR	FY 2016 ACTUAL FTE	FY 2017 BUDGET DOLLAR	FY 2017 BUDGET FTE	FY 2018 DEPT REQ DOLLAR	FY 2018 DEPT REQ FTE	FY 2018 GOV REC DOLLAR	FY 2018 GOV REC FTE
SHP TECHNICAL SERVICE Mobile ID Units - 1812042 OTHER EQUIPMENT	0	0.00	0	0.00	0	0.00	117,800	0.00
TOTAL - EE	0	0.00	0	0.00	0	0.00	117,800	0.00
GRAND TOTAL	\$0	0.00	\$0	0.00	\$0	0.00	\$117,800	0.00
GENERAL REVENUE FEDERAL FUNDS OTHER FUNDS	\$0 \$0 \$0	0.00 0.00 0.00	\$0 \$0 \$0	0.00	\$0 \$0 \$0	0.00 0.00 0.00	\$0 \$0 \$117,800	0.00 0.00 0.00

OF 27

RANK: 18

Department	- Public Saf	ety				Budget Unit	81555C				
Division - M	issouri State	High	way Patrol	-	· <u>-</u>	-					
DI Name - C	ampus Netw	ork Ir	frastructure	Upgrade D	I#1812046	HB Section	08.135				
4 4 4 4 4 4 4 4 4 4 4 4 4 4 4 4 4 4 4 4							· · · · · · · · · · · · · · · · · · ·				
1. AMOUNT	OF REQUE	SI									
		FY	2018 Budget	-				Governor's	Recommend	dation	
_	GR		Federal	Other	<u>Total</u> E		GR	Federal	Other	Total E	:
PS		0	0	0	0	PS	0	0	0	0	
EE		0	0	0	0	EE	0	0	450,000	450,000	
PSD		0	0	0	0	PSD	0	0	0	0	
TRF		0	0	0	0_	TRF	0	0	0	0	
Total		0	0	0	0	Total	0	0	450,000	450,000	
FTE		0.00	0.00	0.00	0.00	FTE	0.00	0.00	0.00	0.00	
Est. Fringe		0	0	0	0	Est. Fringe	0	0	0	0	
	es budgeted i	n Hou	se Bill 5 excep	t for certain fi	inges		s budgeted in Ho	ouse Bill 5 ex	cept for certa	ain fringes	
budgeted dire	ectly to MoD	OT, Hi	ghway Patrol,	and Conserv	ation.	budgeted dire	ctly to MoDOT,	Highway Pat	trol, and Cons	servation.	
Other Funds:						Other Funds:				_	
2. THIS REC	UEST CAN	BE CA	TEGORIZED	AS:							
	New Legislat	ion			N	ew Program		5	und Switch		
	Federal Man					rogram Expansion			Cost to Contir	1110	
	GR Pick-Up	aate		_		pace Request	_		Equipment Re		
	Pay Plan			_		ther:	_		-quipinent ite	placement	
<u> </u>	1 dy 1 ldi1				~				···		
CONSTITUT	IONAL AUT	HORIZ	ZATION FOR	THIS PROGE	RAM.	FOR ITEMS CHECKED I					
additional control headquarter power and control	omputing equing are end of cooling to ha	uipmer life as ndle th	nt and to repla well and will be increasing o	ce older cabli need to be re demands of th	ng. The wirin placed. Curre le equipment.	panels, punch down blocking closet switches also neently many wiring closets. The wiring closets will neently buildings as well as T	ed to be replace have environme ed to have cool	ed as they ar intal deficiend ing and unin	e approachin cies as well.	g end of life. I They do not h	Routers at troop ave enough

RANK:	18	OI	=	27
				

Department - Public Safety

Division - Missouri State Highway Patrol

DI Name - Campus Network Infrastructure Upgrade DI#1812046

HB Section 08.135

4. DESCRIBE THE DETAILED ASSUMPTIONS USED TO DERIVE THE SPECIFIC REQUESTED AMOUNT. (How did you determine that the requested number of FTE were appropriate? From what source or standard did you derive the requested levels of funding? Were alternatives such as outsourcing or automation considered? If based on new legislation, does request tie to TAFP fiscal note? If not, explain why. Detail which portions of the request are one-times and how those amounts were calculated.)

Item	Number	Unit Cost	Total Cost
Switches	70	\$9,946	\$696,220
Enclosure/wiring	19	\$10,154	\$192,926
Professional services (FY20)	1	\$10,000	\$10,000
		Total Cost:	\$899,146

This is requested as a two year project due to the number of buildings (15), volume, and labor intensive work to be completed.

FY18 Cost: \$450,000 | FY19 Cost: | \$449,146 |
Ongoing Cost beginning FY20: \$10,000

	Dept Req	Dept Req	Dept Req	Dept Req	Dept Req	Dept Req	Dept Req	Dept Req	Dept Req	
	GR	GR	FED	FED	OTHER	OTHER	TOTAL	TOTAL	One-Time	
Budget Object Class/Job Class	DOLLARS	FTE	DOLLARS	FTE	DOLLARS	FTE	DOLLARS	FTE	DOLLARS	E
							0	0.0		
Total PS	0	0.0	0	0.0	0	0.0	0	0.0	0	
									0	
Total EE	0		0	•	0	,	0		0	
Program Distributions Total PSD	0		0		0		0		0	
Transfers Total TRF			0		0		0		0	
Grand Total	0	0.0	0	0.0	0	0.0	0	0.0	0	

Department - Public Safety		<u> </u>		Budget Unit	81555C					
Division - Missouri State Highway Pa DI Name - Campus Network Infrastru		DI#1812046	- -	HB Section	08.135					
Budget Object Class/Job Class	Gov Rec GR DOLLARS	Gov Rec GR FTE	Gov Rec FED DOLLARS	Gov Rec FED FTE	Gov Rec OTHER DOLLARS	Gov Rec OTHER FTE	Gov Rec TOTAL DOLLARS	Gov Rec TOTAL FTE	Gov Rec One-Time DOLLARS	E
							0	0.0		
Total PS		0.0	···· 0	0.0	0	0.0	0	0.0	0	
							0			
480 - Over threshold comp. equip. 400 - Professional services					445,000 5,000		445,000 5,000			
Total EE	(<u> </u>		<u> </u>	450,000		450,000		0	
Program Distributions Total PSD		,		<u>, </u>	0		0 0		0	
Transfers Total TRF		<u>.</u>		<u>.</u>	0		0		0	
Grand Total		0.0	(0.0	0 450,000	0.0	450,000	0.0	0	

OF

27

18

RANK:

	ent - Public Safety	Budget Unit	81555C
	Missouri State Highway Patrol - Campus Network Infrastructure Upgrade DI#1812046	HB Section	08.135
6. PERFO	DRMANCE MEASURES (If new decision item has an associated	core, separately ic	lentify projected performance with & without additional
6a.	Provide an effectiveness measure.	6b.	Provide an efficiency measure.
	N/A		N/A
6c.	Provide the number of clients/individuals served, if applicable.	6d.	Provide a customer satisfaction measure, if available.
	N/A		N/A
	TEGIES TO ACHIEVE THE PERFORMANCE MEASUREMENT TA		utilization of Patrol personnel will be maximized to install the new
equipme	-	or these items, and	utilization of Fatrol personner will be maximized to install the new

MISSOURI DEPARTMENT OF PUB	LIC SAFETY	(Ε	DECISION ITE	EM DETAII
Budget Unit	FY 2016	FY 2016	FY 2017	FY 2017	FY 2018	FY 2018	FY 2018	FY 2018
Decision Item	ACTUAL	ACTUAL	BUDGET	BUDGET	DEPT REQ	DEPT REQ	GOV REC	GOV REC
Budget Object Class	DOLLAR	FTE	DOLLAR	FTE	DOLLAR	FTE	DOLLAR	FTE
SHP TECHNICAL SERVICE								
SHPTech Infrastructure Upgrade - 1812046								
PROFESSIONAL SERVICES	0	0.00	0	0.00	0	0.00	5,000	0.00
COMPUTER EQUIPMENT	0	0.00	0	0.00	0	0.00	445,000	0.00
TOTAL - EE	0	0.00	0	0.00	0	0.00	450,000	0.00
GRAND TOTAL	\$0	0.00	\$0	0.00	\$0	0.00	\$450,000	0.00
GENERAL REVENUE	\$0	0.00	\$0	0.00	\$0	0.00	\$0	0.00
FEDERAL FUNDS	\$0	0.00	\$0	0.00	\$0	0.00	\$0	0.00
OTHER FUNDS	\$0	0.00	\$0	0.00	\$0	0.00	\$450,000	0.00

Division - Mi	- Public Safety issouri State Highy	way Patrol			Budget Unit __	81555C			
	ghway Fund Align) #1812051	HB Section	08.135			
. AMOUNT	OF REQUEST	-							
	FY 2	2018 Budget	Request			FY 2018	Governor's	Recommend	lation
_	GR	Federal	Other	Total E		GR	Federal	Other	Total E
PS -	0	0	203,645	203,645	PS	0	0	203,645	203,645
EE	0	0	0	0	EE	0	0	0	0
PSD	0	0	0	0	PSD	0	0	0	0
ΓRF __	0	0	0	<u> </u>	TRF	0	0	0	0_
「otal	0	0	203,645	203,645	Total	0	0	203,645	203,645
TE	0.00	0.00	3.00	3.00	FTE	0.00	0.00	3.00	3.00
st. Fringe	0	0	176,092	176,092	F-4 F			470.000	470.000
.st. i illige i	V 1	0 1	110,032	170,092	Est. Fringe	0	0	176,092	176,092
	s budgeted in Hous	- 1				budgeted in H	ouse Bill 5 ex	cept for certa	ain fringes
lote: Fringe		e Bill 5 excep	ot for certain f	ringes	Note: Fringes		ouse Bill 5 ex	cept for certa	ain fringes
Note: Fringe oudgeted dire	s budgeted in Hous	e Bill 5 excep	ot for certain f	ringes	Note: Fringes budgeted direc	budgeted in H	ouse Bill 5 ex Highway Pa	cept for certa	ain fringes
Note: Fringe oudgeted dire Other Funds:	s budgeted in Hous ectly to MoDOT, Hig	e Bill 5 excep hway Patrol,	ot for certain f and Conserv	ringes	Note: Fringes budgeted direc	budgeted in Hottly to MoDOT,	ouse Bill 5 ex Highway Pa	cept for certa	ain fringes
Note: Fringe budgeted direction of the Punds: 2. THIS REQ	s budgeted in Housectly to MoDOT, Highway (0644) UEST CAN BE CAN	e Bill 5 excep hway Patrol,	ot for certain f and Conserv	ringes vation.	Note: Fringes budgeted direct Other Funds: New Program	budgeted in Hottly to MoDOT,	ouse Bill 5 ex Highway Pa	cept for certa	ain fringes
Note: Fringe budgeted dire Other Funds:	s budgeted in Housectly to MoDOT, Highway (0644) UEST CAN BE CA New Legislation Federal Mandate	e Bill 5 excep hway Patrol,	ot for certain f and Conserv	ringes vation.	Note: Fringes budgeted direct Other Funds: New Program Program Expansion	budgeted in Hottly to MoDOT,	ouse Bill 5 ex Highway Pa X F	cept for certa trol, and Cons und Switch Cost to Contin	ain fringes servation.
Note: Fringe budgeted dire Other Funds:	s budgeted in Housectly to MoDOT, Highway (0644) UEST CAN BE CA New Legislation Federal Mandate GR Pick-Up	e Bill 5 excep hway Patrol,	ot for certain f and Conserv	ringes vation. N F	Note: Fringes budgeted direct Other Funds: New Program Program Expansion Space Request	budgeted in Hottly to MoDOT,	ouse Bill 5 ex Highway Pa X F	cept for certa trol, and Cons	ain fringes servation.
Note: Fringe budgeted dire Other Funds:	s budgeted in Housectly to MoDOT, Highway (0644) UEST CAN BE CA New Legislation Federal Mandate	e Bill 5 excep hway Patrol,	ot for certain f and Conserv	ringes vation. N F	Note: Fringes budgeted direct Other Funds: New Program Program Expansion	budgeted in Hottly to MoDOT,	ouse Bill 5 ex Highway Pa X F	cept for certa trol, and Cons und Switch Cost to Contin	ain fringes servation.
Note: Fringe budgeted dire Other Funds:	s budgeted in Housectly to MoDOT, Highway (0644) UEST CAN BE CA New Legislation Federal Mandate GR Pick-Up Pay Plan	e Bill 5 excephway Patrol,	ot for certain f and Conserv AS:	ringes vation.	Note: Fringes budgeted direct Other Funds: New Program Program Expansion Space Request Other:	budgeted in H ctly to MoDOT, Highway (0644)	ouse Bill 5 ex Highway Pa X F	ccept for certa trol, and Cons und Switch Cost to Contin Equipment Re	servation.
Note: Fringe budgeted directly of the Punds: 2. THIS REQ	s budgeted in Housectly to MoDOT, Highway (0644) UEST CAN BE CA New Legislation Federal Mandate GR Pick-Up Pay Plan	e Bill 5 exception of the Bill	ot for certain f and Conserv AS:	ringes vation. N F S C PLANATION	Note: Fringes budgeted direct Other Funds: New Program Program Expansion Space Request	budgeted in H ctly to MoDOT, Highway (0644)	ouse Bill 5 ex Highway Pa X F	ccept for certa trol, and Cons und Switch Cost to Contin Equipment Re	servation.

RANK:	6	OF	27

Department - Public Safety

Division - Missouri State Highway Patrol

DI Name - Highway Fund Alignment

DI#1812051

Budget Unit 81555C

Budget Unit 81555C

4. DESCRIBE THE DETAILED ASSUMPTIONS USED TO DERIVE THE SPECIFIC REQUESTED AMOUNT. (How did you determine that the requested number of FTE were appropriate? From what source or standard did you derive the requested levels of funding? Were alternatives such as outsourcing or automation considered? If based on new legislation, does request tie to TAFP fiscal note? If not, explain why. Detail which portions of the request are one-times and how those amounts were calculated.)

The requested level of funding is a portion of the ongoing appropriation in the Patrol's core budget. (0644/0630)

	Dept Req	Dept Req	Dept Req	Dept Req	Dept Req	Dept Req	Dept Req	Dept Req	Dept Req	
Budget Object Class/Job Class	GR DOLLARS	GR FTE	FED DOLLARS	FED FTE	OTHER DOLLARS	OTHER FTE	TOTAL DOLLARS	TOTAL FTE	One-Time DOLLARS	_
100 - Wages V07004/Lieutenant	DOLLARS	FIL	DOLLARS	- 116	87,813	1.0	87,813	1.0		<u> </u>
100 - Wages V07444/Comm. Operator II					51,144	1.0	51,144	1.0		
100 - Wages V08004/CITS I					64,688	1.0	64,688	1.0		
Total PS	0	0.0	0	0.0	203,645	3.0		3.0	0	
							0			
							0			
					0		0			
Total EE	0		0		0		0		0	
Program Distributions							0			
Total PSD	0		0	,	0		0		0	
Transfers										
Total TRF	0		0		0		0		0	
Grand Total	0	0.0	0	0.0	203,645	3.0	203,645	3.0	0	

NEW DECISION ITEM
RANK: 6 OF 27

Department - Public Safety		-		Budget Unit	81555C					
Division - Missouri State Highway Patrol				-						
DI Name - Highway Fund Alignment		DI#1812051		HB Section	08.135					
	Gov Rec	Gov Rec	Gov Rec	Gov Rec	Gov Rec	Gov Rec	Gov Rec	Gov Rec	Gov Rec	
	GR	GR	FED	FED	OTHER	OTHER	TOTAL	TOTAL	One-Time	
Budget Object Class/Job Class	DOLLARS	FTE	DOLLARS	FTE	DOLLARS	FTE	DOLLARS	FTE	DOLLARS	E
100 - Wages V07004/Lieutenant					87,813	1.0	87,813	1.0		
100 - Wages V07444/Comm. Operator II					51,144	1.0	51,144	1.0		
100 - Wages V08004/CITS I					64,688	1.0	64,688	1.0		
Total PS	0	0.0	C	0.0	203,645	3.0	203,645	3.0	0	
					0		0			
Total EE	0	•	C	<u>, </u>	0		0		0	
Program Distributions							0			
Total PSD	0	•	()	0		0		0	
Transfers										
Total TRF	0	_	(<u> </u>	0		0		0	
Grand Total	0	0.0		0.0	203,645	3.0	203,645	3.0	0	

Departm	ent - Public Safety	Budget Unit 81555C	
	- Missouri State Highway Patrol		
	- Highway Fund Alignment DI#1812	051 HB Section <u>08.135</u>	
6. PERF	· · · · · · · · · · · · · · · · · · ·	essociated core, separately identify projected performance with & without additional	
6a.	Provide an effectiveness measure.	6b. Provide an efficiency measure.	
	N/A	N/A	
6c.	Provide the number of clients/individuals served, applicable.	if 6d. Provide a customer satisfaction measure, if available.	
	N/A	N/A	
7. STRA	TEGIES TO ACHIEVE THE PERFORMANCE MEASUR	EMENT TARGETS:	
N/A			

MISSOURI DEPARTMENT OF PUBLIC SAFETY

DECISION ITEM DETAIL

Budget Unit	FY 2016	FY 2016	FY 2017	FY 2017	FY 2018	FY 2018	FY 2018	FY 2018
Decision Item	ACTUAL	ACTUAL	BUDGET	BUDGET	DEPT REQ	DEPT REQ	GOV REC	GOV REC
Budget Object Class	DOLLAR	FTE	DOLLAR	FTE	DOLLAR	FTE	DOLLAR	FTE
SHP TECHNICAL SERVICE						-	,,	
Tech Serv - Hwy Fund Alignment - 1812051								
LIEUTENANT	(0.00	0	0.00	0	0.00	87,813	1.00
COMMUNICATIONS OPERATOR II	(0.00	0	0.00	0	0.00	51,144	1.00
COMPUTER INFO TECH SPEC I	(0.00	0	0.00	0	0.00	64,688	1.00
TOTAL - PS		0.00	0	0.00	0	0.00	203,645	3.00
GRAND TOTAL	\$(0.00	\$0	0.00	\$0	0.00	\$203,645	3.00
GENERAL REVENUE	\$(0.00	\$0	0.00	\$0	0.00	\$0	0.00
FEDERAL FUNDS	\$(0.00	\$0	0.00	\$0	0.00	\$0	0.00
OTHER FUNDS	\$(0.00	\$0	0.00	\$0	0.00	\$203,645	3.00

CORE DECISION ITEM

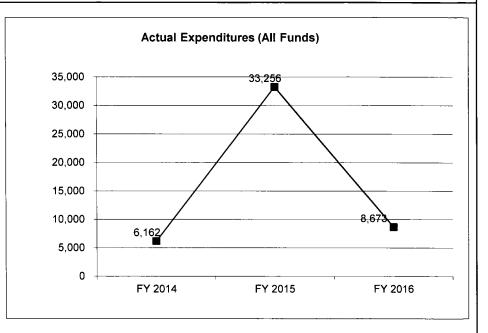
Department	Public Safety				Budget Unit	81565C			
Division	Missouri State Hi	ghway Patrol			_				
Core	Personal Equipm				HB Section _	08.135			
1. CORE FINAL	NCIAL SUMMARY								
		/ 2018 Budge	t Request			FY 2018	Governor's R	ecommenda	tion
	GR	Federal	Other	Total I	E	GR	Federal	Other	Total E
PS	0	0	0	0	PS	0	0	0	0
EE	0	0	65,000	65,000	EE	0	0	65,000	65,000
PSD	0	0	0	0	PSD	0	0	0	0
TRF	0	0	0	0	TRF	0	0	0	0
Total	0	0	65,000	65,000	Total	0	0	65,000	65,000
FTE	0.00	0.00	0.00	0.00	FTE	0.00	0.00	0.00	0.00
Est. Fringe	0 1	0	0 1	0	Est. Fringe	0 1	0	0	0
	budgeted in House E	•			Note: Fringes	- T		- 1	
	tly to MoDOT, Highw				budgeted direc				
						IP Expense (07			
Other Funds:	HP Eypense (07)	931			Other Funds. I	ii Expense (or	00)		
Other Funds:	HP Expense (079	93)							
	<u>. </u>	93) 							
2. CORE DESC	CRIPTION		ol's Personal	Equipment fu	und, which provides paymen	t for uniform and	d uniform item	S.	

CORE DECISION ITEM

Department	Public Safety	Budget Unit 81565C
Division	Missouri State Highway Patrol	
Core	Personal Equipment	HB Section08.135
	·	

4. FINANCIAL HISTORY

	FY 2014 Actual	FY 2015 Actual	FY 2016 Actual	FY 2017 Current Yr.
Appropriation (All Funds)	65,000	65,000	65,000	65,000
Less Reverted (All Funds)	0	0	0	N/A
Less Restricted (All Funds)	0	0	0	N/A
Budget Authority (All Funds)	65,000	65,000	65,000	N/A
Actual Expenditures (All Funds)	6,162	33,256	8,673	N/A
Unexpended (All Funds)	58,838	31,744	56,327	N/A
Unexpended, by Fund:				
General Revenue	0	0	0	N/A
Federal	0	0	0	N/A
Other	58,838	31,744	56,327	N/A



Reverted includes the statutory three-percent reserve amount (when applicable).

Restricted includes any Governor's Expenditure Restrictions which remained at the end of the fiscal year (when applicable).

NOTES:

CORE RECONCILIATION DETAIL

STATE

HWY PTR PERSONAL EQUIPMENT

5. CORE RECONCILIATION DETAIL

	Budget Class	FTE	GR	Federal		Other	Total	E
TAFP AFTER VETOES								
	EĒ	0.00	C	C)	65,000	65,000)
	Total	0.00	O	0)	65,000	65,000	-) =
DEPARTMENT CORE REQUEST								
	EE	0.00	C) C)	65,000	65,000)
	Total	0.00	C	C)	65,000	65,000	-) =
GOVERNOR'S RECOMMENDED	CORE							
	EE	0.00	C) ()	65,000	65,000)
	Total	0.00	0) ()	65,000	65,000	<u> </u>

MISSOURI DEPARTMENT OF PUBLIC SA	AFFTY
----------------------------------	--------------

DECISION ITEM SUMMARY

TOTAL	8,673	0.00	65,000	0.00	65,000	0.00	65,000	0.00
TOTAL - PD	2,000	0.00		0.00		0.00		0.00
PROGRAM-SPECIFIC HIGHWAY PATROL EXPENSE FUND	2,000	0.00	0	0.00	0	0.00	0	0.00
TOTAL - EE	6,673	0.00	65,000	0.00	65,000	0.00	65,000	0.00
EXPENSE & EQUIPMENT HIGHWAY PATROL EXPENSE FUND	6,673	0.00	65,000	0.00	65,000	0.00	65,000	0.00
CORE								
HWY PTR PERSONAL EQUIPMENT		•						***
Fund	DOLLAR	FTE	DOLLAR	FTE	DOLLAR	FTE	DOLLAR	FTE
Budget Object Summary	ACTUAL	ACTUAL	BUDGET	BUDGET	DEPT REQ	DEPT REQ	GOV REC	GOV REC
Budget Unit Decision Item	FY 2016	FY 2016	FY 2017	FY 2017	FY 2018	FY 2018	FY 2018	FY 2018

im_disummary

MISSOURI DEPARTMENT OF PUB	ISSOURI DEPARTMENT OF PUBLIC SAFETY							
Budget Unit	FY 2016	FY 2016	FY 2017	FY 2017	FY 2018	FY 2018	FY 2018	FY 2018
Decision Item	ACTUAL	ACTUAL	ACTUAL BUDGET	BUDGET DE	DEPT REQ	DEPT REQ	GOV REC DOLLAR	GOV REC
Budget Object Class	DOLLAR	FTE	DOLLAR	FTE	DOLLAR	FTE		FTE
HWY PTR PERSONAL EQUIPMENT							-	
CORE								
TRAVEL, IN-STATE	538	0.00	0	0.00	0	0.00	0	0.00
TRAVEL, OUT-OF-STATE	1,970	0.00	0	0.00	0	0.00	0	0.00
PROFESSIONAL DEVELOPMENT	1,439	0.00	0	0.00	0	0.00	0	0.00
COMMUNICATION SERV & SUPP	2,726	0.00	0	0.00	0	0.00	0	0.00
MISCELLANEOUS EXPENSES	0	0.00	65,000	0.00	65,000	0.00	65,000	0.00
TOTAL - EE	6,673	0.00	65,000	0.00	65,000	0.00	65,000	0.00
REFUNDS	2,000	0.00	0	0.00	0	0.00	0	0.00
TOTAL - PD	2,000	0.00	0	0.00	0	0.00	0	0.00
GRAND TOTAL	\$8,673	0.00	\$65,000	0.00	\$65,000	0.00	\$65,000	0.00
GENERAL REVENUE	\$0	0.00	\$0	0.00	\$0	0.00	\$0	0.00
FEDERAL FUNDS	\$0	0.00	\$0	0.00	\$0	0.00	\$0	0.00

\$65,000

0.00

\$65,000

0.00

\$65,000

OTHER FUNDS

\$8,673

0.00

0.00

CORE RECONCILIATION DETAIL

^-	PA.	TE
5	ΙA	
·		

HP INSPECTION FUND TRANSFER

5. CORE RECONCILIATION DETAIL

	Budget Class	FTE	CB	Federal		Other	Total	_
		<u> </u>	<u>G</u> R	reuerai		Other	Total	E
TAFP AFTER VETOES								
	TRF	0.00	()	0	2,000,000	2,000,000)
	Total	0.00)	0	2,000,000	2,000,000	-) =
DEPARTMENT CORE REQUEST			·					
	TRF	0.00	()	0	2,000,000	2,000,000)
	Total	0.00)	0	2,000,000	2,000,000	-) =
GOVERNOR'S RECOMMENDED	CORE							
	TRF	0.00	(0	2,000,000	2,000,000)
	Total	0.00)	0	2,000,000	2,000,000	_)

MISSOURI DEPARTMENT OF F	PUBLIC SAFET	ΓY				DEC	ISION ITEM	SUMMARY
Budget Unit	-							
Decision Item	FY 2016	FY 2016	FY 2017	FY 2017	FY 2018	FY 2018	FY 2018	FY 2018
Budget Object Summary	ACTUAL	ACTUAL	BUDGET	BUDGET	DEPT REQ	DEPT REQ	GOV REC	GOV REC
Fund	DOLLAR	FTÉ	DOLLAR	FTE	DOLLAR	AR FTE	DOLLAR FTE	FTE
HP INSPECTION FUND TRANSFER								
CORE								
FUND TRANSFERS								
HIGHWAY PATROL INSPECTION		0.00	2,000,000	0.00	2,000,000	0.00	2,000,000	0.00
TOTAL - TRF		0 0.00	2,000,000	0.00	2,000,000	0.00	2,000,000	0.00
TOTAL		0.00	2,000,000	0.00	2,000,000	0.00	2,000,000	0.00
GRAND TOTAL		0.00	\$2,000,000	0.00	\$2,000,000	0.00	\$2,000,000	0.00

MISSOURI DEPARTMENT OF PUB	LIC SAFETY	•					DECISION IT	EM DETAIL
Budget Unit Decision Item	FY 2016 ACTUAL	FY 2016 ACTUAL	FY 2017 BUDGET	FY 2017 BUDGET	FY 2018 DEPT REQ	FY 2018 DEPT REQ	FY 2018 GOV REC	FY 2018 GOV REC
Budget Object Class	DOLLAR	FTE	DOLLAR	FTE	DOLLAR	FTE	DOLLAR	FTE
HP INSPECTION FUND TRANSFER		<u>-</u>						
CORE								
TRANSFERS OUT	0	0.00	2,000,000	0.00	2,000,000	0.00	2,000,000	0.00
TOTAL - TRF	0	0.00	2,000,000	0.00	2,000,000	0.00	2,000,000	0.00
GRAND TOTAL	\$0	0.00	\$2,000,000	0.00	\$2,000,000	0.00	\$2,000,000	0.00
GENERAL REVENUE	\$0	0.00	\$0	0.00	\$0	0.00	\$0	0.00
FEDERAL FUNDS	\$0	0.00	\$0	0.00	\$0	0.00	\$0	0.00
OTHER FUNDS	\$0	0.00	\$2,000,000	0.00	\$2,000,000	0.00	\$2,000,000	0.00