PUBLIC DEFENDER COMMISSION



With Governor's Recommendations

Missouri State Public Defender System
Budget Request
Fiscal Year 2018

PUBLIC DEFENDER COMMISSION

Budget Request Fiscal Year 2018

Michael Barrett
State Public Defender, Director
573-526-5212



Office of the State Public Defender 231 East Capitol

Jefferson City, Missouri 65101

573-526-5210 – Phone 573-526-5213 – Fax

February 7, 2017

Dear Governor Greitens,

Enclosed is the 35th budget request of the Missouri State Public Defender System (MSPD). The mission of MSPD is to carry out the government's obligation to provide competent counsel in indigent criminal cases.

For too long, Missouri has ranked 49th out of 50 states in public defense funding, despite the belief that this leads not just to an inequality in the justice system, but to inflated costs in so many other areas - an artificially inflated prison budget being one such example. One key factor contributing to the prison population ballooning well beyond current capacity, with a yearly budget that has grown from \$575 million in 2006 to \$727 million in 2017, is the challenge of providing adequate representation to each defendant given the lack of existing attorneys and the significant increase in cases over the last year. Unfortunately, MSPD's caseload has risen 12% over the last year (from approx. 74,000 to 82,000 cases), and that regrettable reality is only aggravated by the 18% increase in litigation costs to MSPD since 2009.

So it is upon MSPD, as the department tasked with guaranteeing that all Missourians are treated equally under the law, to submit a budget that will address the excessive caseload levied upon the department and remedy the systematic constitutional violations that were the focus of last year's report by the Department of Justice.

Justice under the American system requires that it be administered to everyone equally, without any regard to race or gender, position of influence, or socioeconomic status. The enclosed Fiscal Year 2018 budget represents what is needed to guarantee the Bill of Rights for all Missourians.

Very truly yours,

Michael Barrett

Director, Missouri State Public Defender

State Public Defender Table of Contents

| Program Description Summary | 1 |
|---|----|
| Decision Item Summary – Legal Services | 11 |
| Legal Services Core Request | 12 |
| Decision Items | |
| Fair Labor Standards—Overtime | 16 |
| Constitutionally Mandated Representation | 22 |
| Comprehensive Compensation Structure | 38 |
| Juvenile Advocacy Offices | 46 |
| Federal & Other – Core Request | 55 |
| Legal Defense and Defender Fund – Core Request | 60 |
| Homicide/Conflict Cases & Litigation Expenses –Core Request | 65 |
| Debt Offset Escrow Fund – Core Request | 70 |

| Department: | Office of the State Public Defender | HB Section(s): HB 12.400 |
|------------------|-------------------------------------|--------------------------|
| Program Name: | Public Defender | |
| Program is found | in the following core budget(s): | |

1. What does this program do?

The Sixth Amendment to the United States Constitution provides that, "In all criminal prosecutions, the accused shall enjoy the right to . . . have the assistance of counsel for his defence." If an individual cannot afford to hire an attorney, the state must provide one for him in order for the prosecution to proceed. The Missouri State Public Defender System was created to meet this obligation of the State of Missouri. Its lawyers provide criminal defense representation to indigent defendants in all of Missouri's criminal trial and appellate courts, as well as in a variety of quasi-criminal matters which carry a right to counsel, such as juvenile delinquency cases, sexually violent predator commitment cases, petitions for release from the Department of Mental Health, probation revocations and post-conviction motions to vacate criminal convictions.

2. What is the authorization for this program, i.e., federal or state statute, etc.? (Include the federal program number, if applicable.)

Chapter 600 R.S. Mo, which was enacted to comply with the state's obligations under the U.S. Constitution and Missouri Constitutions:

In all criminal prosecutions, the accused shall enjoy the right to . . . have the assistance of counsel for his defence.

Amend VI, U.S. Constitution

In order to assert our rights, acknowledge our duties, and proclaim the principles on which our government is founded, we declare: . . . That in criminal prosecutions the accused shall have the right to appear and defend in person and by counsel. Article I, Section 18(a), Missouri Constitution.

3. Are there federal matching requirements? If yes, please explain.

No

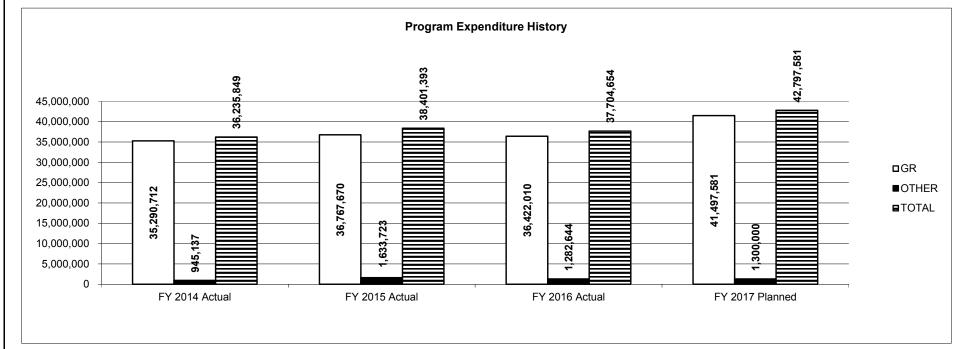
| Department: | Office of the State Public Defender | HB Section(s): HB 12.400 |
|------------------|-------------------------------------|--------------------------|
| Program Name: | Public Defender | |
| Program is found | in the following core budget(s): | |

4. Is this a federally mandated program? If yes, please explain.

Yes. The provision of counsel to indigent defendants facing prosecution and the potential loss of their liberty is federally mandated under the United States Constitution:

In all criminal prosecutions, the accused shall enjoy the right to . . . have the assistance of counsel for his defence." Amend VI, U.S. Constitution Bill of Rights

5. Provide actual expenditures for the prior three fiscal years and planned expenditures for the current fiscal year.



6. What are the sources of the "Other " funds?

Legal Defense and Defender Fund - Collections from Clients

| Department: | Office of the State Public Defender | HB Section(s): HB 12.400 |
|------------------|-------------------------------------|--------------------------|
| Program Name: | Public Defender | |
| Program is found | in the following core budget(s): | |
| | | |

7a. Provide an effectiveness measure.

There are three primary measures of effectiveness applicable to the Missouri State Public Defender System:

- (1) **Case Law:** Through cases ruled upon by the United States Supreme Court, the Missouri Supreme Court and Courts of Appeal, specific standards of what does or does not constitute effective assistance of counsel in the representation of a criminal defendant have evolved. Where an attorney is found by the court to have failed to meet those standards, any conviction of the defendant must be set aside.
- (2) Missouri Rules of Professional Responsibility are established by the Missouri Supreme Court and applicable to every attorney licensed to practice law within the State of Missouri. The Rules set out what is expected from a competent, professional attorney and are enforced by the Missouri Supreme Court through its Office of Chief Disciplinary Counsel. Failure to comply with these rules can result in actions being taken against the attorney's license, ranging from a formal reprimand up to and including permanent disbarment from the right to practice law within the state.
- (3) **MSPD Guidelines for Representation** adopted by the Missouri State Public Defender Commission, which set out the Commission's expectations of its attorneys in order to meet the above standards for effective representation of clients served by Missouri Public Defenders.

Unfortunately, the Missouri State Public Defender System is not currently able to meet many of these standards because it is staffed to handle only a percentage of the total caseload assigned to it this last year. The overload has forced lawyers and investigators alike to cut corners, skip steps, and make on-the-fly triage decisions in order to keep up with the deluge of cases coming in the door. As a result, effectiveness in many of these cases is seriously compromised.

American Bar Association Ethical Advisory Opinion re Public Defender Caseloads: In 2006, the American Bar Association issued an ethical advisory opinion warning against ethical violations caused by excessive defender caseloads and highlighting the fact that public defenders are not exempt from the professional obligation of all attorneys not to take on more cases than they can effectively handle. That opinion cited national caseload standards, as a base which should not be exceeded, but warned that other factors must also be taken into consideration, such as availability (or lack of) support staff to assist the attorneys, time taken away from case preparation by other non-case-related duties, such as travel, training, management, etc., and the specifics of local practice that could impact the amount of time needed for handling particular case types. See, ABA Formal Opinion 06-441: Ethical Obligations of Lawyers who Represent Indigent Criminal Defendants When Excessive Caseload Interfere with Competent and Diligent Representation, May 13, 2006.

| Department: | Office of the State Public Defender | HB Section(s): HB 12.400 |
|------------------|-------------------------------------|--------------------------|
| Program Name: | Public Defender | |
| Program is found | I in the following core budget(s): | |

Over the last ten years, the issue of Missouri Public Defender's workload has been the subject of five different studies: one by a Missouri Bar Task Force, two by *The Spangenberg Group*, an independent consultant, another by a Senate Interim Committee, and the most recent by the American Bar Association titled *The Missouri Project*. Each of these investigations reached the same conclusion: Missouri's public defenders have too many cases and not enough lawyers or support staff to fulfill the state's constitutional obligations.

The most recent ABA study, conducted and overseen by RubinBrown of St. Louis, one of the nation's top accounting and business analytics firms, was designed to not only identify excessive work overloads – which it did -- but also to establish reliable case weights to determine what staffing levels are needed to match the existing workload (i.e., the average number of hours a competent attorney could expect to spend on a particular case type to provide competent representation).

When these case weights are applied to MSPD's 2016 caseload, the number of staff MSPD would need to meet its existing caseload is 333 additional attorneys (see case weight metrics below). 311 attorneys are requested in the Constitutionally Mandated Representation decision item. 11.50 attorneys are requested in the Juvenile Advocacy decision item. This proposal further seeks funding that would allow MSPD to assign all Trial Division conflict cases to private attorneys, which remains the single most efficient way to immediately impact case overload.

| ABA/RubinBrow Workload Study | |
|---------------------------------|-------|
| Non-Capital Homicide | 106.6 |
| A/B Felony Offense | 47.6 |
| C/D Felony Offense | 25.0 |
| Sex Offense - Felony | 63.8 |
| Misdemeanor | 11.7 |
| Juvenile | 19.5 |
| Appeals/PCR | 96.5 |
| Probation Violation | 9.8 |

| Department: | Office of the State Public Defender | HB Section(s): HB 12.400 |
|------------------|-------------------------------------|--------------------------|
| Program Name: | Public Defender | · |
| Program is found | in the following core budget(s): | |

The budget request also includes the addition of:

Two Youth Advocacy Units, one in Kansas City and one in St. Louis, to specialize in the representation of juveniles (11.50 attorneys); A comprehensive compensation structure for Attorney staff; and

Each of these constitutes a measured, but significant step forward on the road toward fulfilling the state's constitutionally mandated obligations.

At the request of the Office of Administration, a decision item was added to reflect the impact of the changes anticipated by the Fair Labor Standard's overtime exemption regulation.

7b. Provide an efficiency measure.

The Missouri State Public Defender System's 369.50 Trial and Appellate lawyers opened 76,150 cases last year, appearing in every courthouse in every county across the state. The same staff closed 70,219 cases at an average cost to the state's taxpayers of just \$355.87 per case. This astonishingly low cost of indigent defense in Missouri – among the lowest in the nation — is not a cause for celebration. It comes at the cost of justice, the result of widespread failure to provide indigent defendants the effective assistance of counsel that the U.S. Constitution's Bill of Rights guarantees them. There is a limit to the 'Do More With Less' mantra within the arena of criminal justice, and Missouri passed it sometime ago.

Every Missouri Public Defender attorney, investigator and mitigation specialist now tracks their time in five-minute increments by task and case type so that it can be seen exactly what is – and what is NOT – getting done on the cases assigned to MSPD.

Department: Office of the State Public Defender HB Section(s): HB 12.400
Program Name: Public Defender

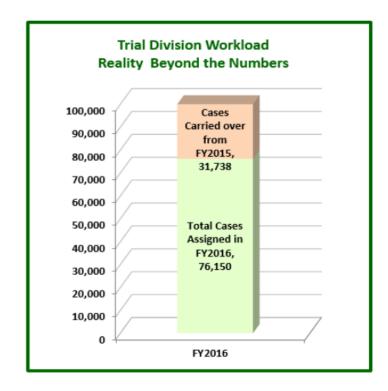
7c. Provide the number of clients/individuals served, if applicable.

Program is found in the following core budget(s):

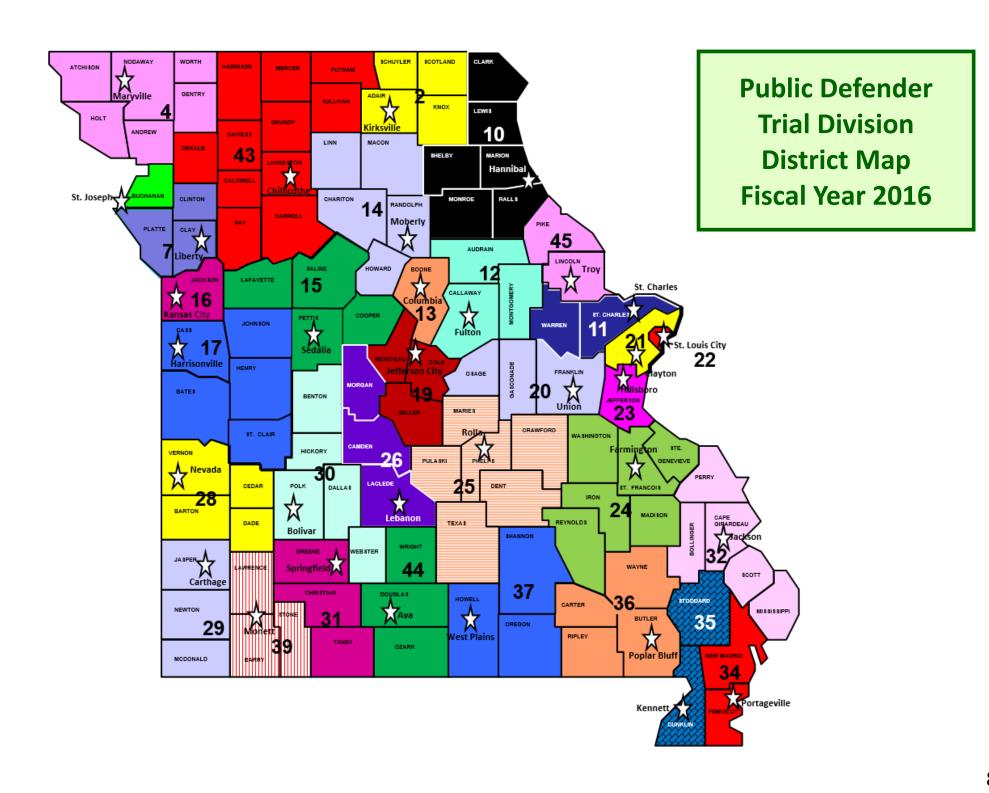
In FY2016, MSPD provided representation in 76,150 new cases. The Public Defender Commission sets the indigency guidelines that are used to determine who is eligible for public defender services. Currently, those guidelines match the Federal Poverty Guidelines. Strictly applied, that would mean an individual making only \$12,000 a year would not qualify for a public defender. According to recent reports, Missouri ranks 50th out of 50 states in income eligibility standards for public defender services, leaving a wide gap of ineligible defendants who in reality still lack the means to retain private counsel in the market. The guidelines, however, do allow for the taking into consideration of all of the defendant's particular circumstances affecting his/her ability to hire counsel, so things such as the seriousness of the charge may impact that decision. Defendants have the right to appeal MSPD's denial of their application to the court for an independent review of their eligibility. If the court finds they are unable to afford private counsel, the court can overrule the public defender denial.

The table on the following page shows an 9.75% total increase in the number of cases assigned to the Public Defender System. The Trial Division saw a 12% increase in the number of cases they opened.

In addition, as many cases take longer than a year to resolve, at the beginning of Fiscal Year 2016 there were 31,738 cases pending in the Trial Division.



| | Missouri State Public Defender System | | | | | | | | | | | |
|-------------|---------------------------------------|----------------|--------|-----------------------------|-------------|----------|---------|-------|------------------------|---------|--------------|--------------|
| | | | | C | Cases Assig | ned by C | ase Typ | e | | | | |
| Fiscal Year | Murder 1st | Other Homicide | Felony | Murder + Felony Caseload | Misdemeanor | Juvenile | PCR | Other | Probation Violation | Appeals | Total Opened | Total Closed |
| FY16 | 187 | 138 | 42,276 | 42,601 | 16,121 | 1,677 | 829 | 204 | 18,557 | 766 | 80,755 | 71,934 |
| FY15 | 167 | 148 | 37,879 | 38,194 | 14,853 | 1,831 | 916 | 174 | 16,831 | 799 | 73,598 | 71,464 |
| FY14 | 129 | 138 | 38,554 | 38,821 | 15,228 | 1,830 | 939 | 166 | 17,460 | 752 | 75,196 | 72,197 |
| FY13 | 152 | 207 | 38,785 | 39,144 | 16,692 | 1,670 | 986 | 238 | 18,477 | 792 | 77,999 | 79,985 |
| FY12 | 121 | 197 | 38,551 | 38,869 | 20,948 | 1,923 | 1,212 | 159 | 20,320 | 966 | 84,397 | 81,871 |
| FY11 | 148 | 149 | 35,753 | 36,050 | 22,767 | 1,893 | 1,088 | 119 | 20,066 | 913 | 82,896 | 80,137 |
| FY10 | 161 | 164 | 34,781 | 35,106 | 24,768 | 2,393 | 1,141 | 131 | 20,147 | 930 | 84,616 | 81,346 |
| FY09 | 121 | 180 | 33,226 | 33,527 | 25,181 | 2,513 | 1,264 | 181 | 19,518 | 898 | 83,082 | 81,704 |
| FY08 | 158 | 154 | 34,766 | 35,078 | 26,098 | 2,715 | 1,061 | 182 | 19,555 | 716 | 85,405 | 85,116 |
| FY07 | 174 | 161 | 35,109 | 35,444 | 27,816 | 3,380 | 828 | 129 | 19,157 | 743 | 87,497 | 85,133 |
| FY06 | 138 | 146 | 35,339 | 35,623 | 28,227 | 3,676 | 838 | 46 | 19,412 | 710 | 88,532 | 83,260 |
| FY05 | 156 | 124 | 33,282 | 33,562 | 28,931 | 3,881 | 937 | 120 | 20,012 | 688 | 88,131 | 87,180 |
| FY04 | 154 | 140 | 34,422 | 34,716 | 28,018 | 4,258 | 807 | 98 | 20,263 | 756 | 88,916 | 86,356 |
| FY03 | 195 | 114 | 35,425 | 35,734 | 25,807 | 4,147 | 806 | 103 | 18,479 | 832 | 85,908 | 81,059 |
| FY02 | 163 | 132 | 33,183 | 33,478 | 25,147 | 3,918 | 802 | 64 | 18,047 | 750 | 82,206 | 77,165 |
| FY01 | 182 | 125 | 29,934 | 30,241 | 22,903 | 4,488 | 711 | 82 | 17,663 | 698 | 76,786 | 73,438 |
| FY00 | 147 | 109 | 28,019 | 28,275 | 24,119 | 4,998 | 763 | 76 | 16,768 | 739 | 75,738 | 69,591 |
| FY99 | 182 | 108 | 28,892 | 29,182 | 23,721 | 4,629 | 797 | 112 | 14,488 | 809 | 73,738 | 74,570 |
| FY98 | 196 | 87 | 31,591 | 31,874 | 24,676 | 4,270 | 674 | 138 | 14,141 | 689 | 76,462 | 74,495 |
| FY97 | 169 | 79 | 29,663 | 29,911 | 21,912 | 4,075 | 513 | 156 | 13,437 | 839 | 70,843 | 67,870 |
| FY96 | 175 | 88 | 30,198 | 30,461 | 23,069 | 3,612 | 707 | 178 | 11,444 | 1,038 | 70,509 | 70,664 |
| FY95 | 256 | 109 | 27,688 | 28,053 | 17,696 | 3,916 | 719 | 165 | 9,362 | 1,138 | 61,049 | 61,710 |
| FY94 | 255 | 152 | 25,338 | 25,745 | 17,852 | 3,374 | 682 | 201 | 8,225 | 1,017 | 57,096 | 52,453 |
| FY93 | 301 | 136 | 24,402 | 24,839 | 15,883 | 3,146 | 766 | 249 | 7,301 | 872 | 53,056 | 52,363 |
| FY92 | 282 | 37 | 25,458 | 25,777 | 19,974 | 3,372 | 1,129 | 167 | 5,321 | 569 | 56,309 | 55,651 |
| FY91 | 193 | 63 | 21,304 | 21,560 | 13,941 | 2,713 | 588 | 169 | 5,051 | 820 | 44,842 | 49,038 |
| FY90 | 227 | 109 | 23,336 | 23,672 | 14,627 | 3,300 | 732 | 369 | 5,834 | 1,094 | 49,628 | 46,425 |
| FY89 | 193 | 149 | 20,838 | 21,180 | 12,902 | 3,298 | 1,342 | 418 | 5,074 | 1,243 | 45,457 | 42,532 |
| FY88 | 202 | 161 | 20,640 | 21,003 | 12,427 | 3,455 | 1,006 | 470 | 4,475 | 920 | 43,756 | 40,117 |
| FY87 | 199 | 145 | 19,254 | 19,598 | 11,736 | 3,564 | 755 | 443 | 4,308 | 728 | 41,132 | 37,081 |
| FY86 | 166 | 175 | 17,042 | 17,383 | 10,602 | 3,328 | 612 | 611 | 3,815 | 608 | 36,959 | 34,491 |
| FY85 | 152 | 172 | 15,397 | 15,721 | 9,126 | 3,500 | 543 | 522 | 3,293 | 632 | 33,337 | 32,410 |
| FY84 | 176 | 175 | 15,048 | 15,399 | 9,256 | 3,058 | 534 | 499 | 2,878 | 506 | 32,130 | 31,730 |



State Auditor's Reports and Oversight Evaluation

| Program or Division Name | Type of Report | Date Issued | Website |
|----------------------------|----------------|-----------------|--|
| Public Defender Commission | Audit | October 1, 2012 | http://www.auditor.mo.gov/Press/2012-129.pdf |
| | | | |
| | | | |
| | | | |

Office of the State Public Defender

DECISION ITEM RANKING

| Budgeting Unit | | FY 2018 | FY 2018 | FY 2018 | FY 2018 | EGIGIGIA II EIII | |
|--------------------------------------|------|--------------|----------|--------------|---------|------------------|--------|
| Decision Item | Rank | DEPT REQ | DEPT REQ | GOV REC | GOV REC | CUMULATIVE | TOTAL |
| Fund | | DOLLAR | FTE | DOLLAR | FTE | DOLLARS | FTE |
| OFFICE OF THE DIRECTOR | | | | | | | |
| CORE | 001 | | | | | | |
| GENERAL REVENUE | | 37,776,510 | 595.13 | 36,776,510 | 595.13 | 36,776,510 | 595.13 |
| TOTAL | | 37,776,510 | 595.13 | 36,776,510 | 595.13 | | |
| EXTRAORDINARY EXPENSE/CONFLIC | | | | | | | |
| CORE | 001 | | | | | | |
| GENERAL REVENUE | | 3,721,071 | 0.00 | 3,721,071 | 0.00 | 40,497,581 | 595.13 |
| TOTAL | | 3,721,071 | 0.00 | 3,721,071 | 0.00 | | |
| LEGAL DEFENSE & DEFENDER FUND | | | | | | | |
| CORE | 001 | | | | | | |
| LEGAL DEFENSE AND DEFENDER | | 2,985,943 | 2.00 | 2,985,943 | 2.00 | 43,483,524 | 597.13 |
| TOTAL | | 2,985,943 | 2.00 | 2,985,943 | 2.00 | | |
| DEBT OFFSET ESCROW FUND | | | | | | | |
| CORE | 001 | | | | | | |
| DEBT OFFSET ESCROW | | 1,200,000 | 0.00 | 1,200,000 | 0.00 | 44,683,524 | 597.13 |
| TOTAL | | 1,200,000 | 0.00 | 1,200,000 | 0.00 | | |
| GRANTS | | | | | | | |
| CORE | 001 | | | | | | |
| PUBLIC DEFENDER-FEDERAL & OTHR | | 125,000 | 0.00 | 125,000 | 0.00 | 44,808,524 | 597.13 |
| TOTAL | | 125,000 | 0.00 | 125,000 | 0.00 | | |
| OFFICE OF THE DIRECTOR | | | | | | | |
| Federal Overtime Change - 0000016 | 005 | | | | | | |
| GENERAL REVENUE | | 70,008 | 0.00 | 0 | 0.00 | 44,808,524 | 597.13 |
| TOTAL | | 70,008 | 0.00 | 0 | 0.00 | | |
| Constitutionally Mandated - 1151001 | 005 | | | | | | |
| GENERAL REVENUE | | 23,939,583 | 415.00 | 0 | 0.00 | 44,808,524 | 597.13 |
| TOTAL | | 23,939,583 | 415.00 | 0 | 0.00 | | |
| Comprehensive Compensation - 1151002 | 005 | | | | | | |
| GENERAL REVENUE | | 728,805 | 0.00 | 0 | 0.00 | 44,808,524 | 597.13 |
| TOTAL | | 728,805 | 0.00 | 0 | 0.00 | | |
| Juvenile Advocacy - 1151003 | 005 | | | | | | |
| GENERAL REVENUE | | 1,055,751 | 19.50 | 0 | 0.00 | 44,808,524 | 597.13 |
| TOTAL | | 1,055,751 | 19.50 | 0 | 0.00 | | |
| GRAND TOTAL | | \$71,602,671 | 1,031.63 | \$44,808,524 | 597.13 | | |

2/7/17 13:20 im_di_ranking Page 1 of 1

| Budget Unit | | | | | | | | |
|--------------------------------------|--------------|-------------|--------------|---------|------------------------|----------|--------------|---------|
| Decision Item | FY 2016 | FY 2016 | FY 2017 | FY 2017 | FY 2018 | FY 2018 | FY 2018 | FY 2018 |
| Budget Object Summary | ACTUAL | ACTUAL | BUDGET | BUDGET | DEPT REQ | DEPT REQ | GOV REC | GOV REC |
| Fund | DOLLAR | FTE | DOLLAR | FTE | DOLLAR | FTE | DOLLAR | FTE |
| OFFICE OF THE DIRECTOR | | | | | | | | |
| CORE | | | | | | | | |
| PERSONAL SERVICES | | | | | | | | |
| GENERAL REVENUE | 27,865,647 | 579.27 | 29,896,943 | 595.13 | 29,896,943 | 595.13 | 29,896,943 | 595.13 |
| TOTAL - PS | 27,865,647 | 579.27 | 29,896,943 | 595.13 | 29,896,943 | 595.13 | 29,896,943 | 595.13 |
| EXPENSE & EQUIPMENT GENERAL REVENUE | 4,835,293 | 0.00 | 7,879,567 | 0.00 | 7,879,567 | 0.00 | 6,879,567 | 0.00 |
| TOTAL - EE | 4,835,293 | 0.00 | 7,879,567 | 0.00 | 7,879,567 | 0.00 | 6,879,567 | 0.00 |
| TOTAL | 32,700,940 | 579.27 | 37,776,510 | 595.13 | 37,776,510 | 595.13 | 36,776,510 | 595.13 |
| Federal Overtime Change - 0000016 | | | | | | | | |
| PERSONAL SERVICES | | | | | | | | |
| GENERAL REVENUE | 0 | 0.00 | 0 | 0.00 | 70,008 | 0.00 | 0 | 0.00 |
| TOTAL - PS | 0 | 0.00 | 0 | 0.00 | 70,008 | 0.00 | 0 | 0.00 |
| TOTAL | 0 | 0.00 | 0 | 0.00 | 70,008 | 0.00 | 0 | 0.00 |
| Constitutionally Mandated - 1151001 | | | | | | | | |
| PERSONAL SERVICES | | | | | | | | |
| GENERAL REVENUE | 0 | 0.00 | 0 | 0.00 | 18,863,820 | 415.00 | 0 | 0.00 |
| TOTAL - PS | 0 | 0.00 | 0 | 0.00 | 18,863,820 | 415.00 | 0 | 0.00 |
| EXPENSE & EQUIPMENT | 0 | 0.00 | 0 | 0.00 | E 07E 700 | 0.00 | 0 | 0.00 |
| GENERAL REVENUE | 0 | 0.00 | 0 | 0.00 | 5,075,763 5,075,763 | 0.00 | 0 | 0.00 |
| TOTAL - EE | | | | 0.00 | | | | 0.00 |
| TOTAL | 0 | 0.00 | 0 | 0.00 | 23,939,583 | 415.00 | 0 | 0.00 |
| Comprehensive Compensation - 1151002 | | | | | | | | |
| PERSONAL SERVICES | 0 | 0.00 | 0 | 0.00 | 700 005 | 0.00 | 0 | 0.00 |
| GENERAL REVENUE | 0 | 0.00 | 0 | 0.00 | 728,805 728,805 | 0.00 | 0 | 0.00 |
| TOTAL - PS | | | | 0.00 | | | | 0.00 |
| TOTAL | 0 | 0.00 | 0 | 0.00 | 728,805 | 0.00 | 0 | 0.00 |
| Juvenile Advocacy - 1151003 | | | | | | | | |
| PERSONAL SERVICES | | | | | | | | |
| GENERAL REVENUE | 0 | 0.00 | 0 | 0.00 | 881,766 | 19.50 | 0 | 0.00 |
| TOTAL - PS | 0 | 0.00 | 0 | 0.00 | 881,766 | 19.50 | 0 | 0.00 |
| EXPENSE & EQUIPMENT | _ | 2.25 | _ | 2.25 | / - | 2.25 | _ | |
| GENERAL REVENUE | 0 | 0.00 | 0 | 0.00 | 173,985 | 0.00 | 0 | 0.00 |
| TOTAL - EE | 0 | 0.00 | | 0.00 | 173,985 | 0.00 | 0 | 0.00 |
| TOTAL | 0 | 0.00 | 0 | 0.00 | 1,055,751 | 19.50 | 0 | 0.00 |
| GRAND TOTAL | \$32,700,940 | 579.27 | \$37,776,510 | 595.13 | \$63,570,657 | 1,029.63 | \$36,776,510 | 595.13 |

CORE DECISION ITEM

| Department: | Office of the State | e Public Defend | der | | | Budget Unit | 1511C | | | | |
|--------------|---------------------|-----------------|-----------|------------|---|--------------|------------------|------------|-----------|------------|---|
| Division: | Legal Services | , | | | | _ | | | | | |
| Core: | Legal Services | | | | | HB Section _ | HB 12.400 | | | | |
| 1. CORE FINA | NCIAL SUMMARY | | | | | | | | | | |
| | | FY 2018 Budge | t Request | | | | FY 2018 | Governor's | Recommend | lation | |
| | GR | Federal | Other | Total | E | | GR | Federal | Other | Total | Ε |
| PS | 29,896,943 | 0 | 0 | 29,896,943 | | PS | 29,896,943 | 0 | 0 | 29,896,943 | |
| EE | 7,879,567 | 0 | 0 | 7,879,567 | | EE | 6,879,567 | 0 | 0 | 6,879,567 | |
| PSD | 0 | 0 | 0 | 0 | | PSD | 0 | 0 | 0 | 0 | |
| TRF | 0 | 0 | 0 | 0 | | TRF | 0 | 0 | 0 | 0 | |
| Total | 37,776,510 | 0 | 0 | 37,776,510 | = | Total | 36,776,510 | 0 | 0 | 36,776,510 | _ |
| FTE | 595.13 | 0.00 | 0.00 | 595.13 | ; | FTE | 595.13 | 0.00 | 0.00 | 595.13 | } |
| Est. Fringe | 14,296,465 | 0 | 0 | 14,296,465 |] | Est. Fringe | 14,296,465 | 0 | 0 | 14,296,465 | 1 |
| • | budgeted in House E | • | • | budgeted | | _ | budgeted in Ho | | • | • | |
| • | OT, Highway Patrol, | • | • | |] | _ | etly to MoDOT, F | | • | • | |

2. CORE DESCRIPTION

The Missouri State Public Defender System [MSPD] is a statewide system, providing legal representation to indigent defendants accused of state crimes in Missouri's trial, appellate, and supreme courts. It is an independent department of state government, located within, but not supervised by, the Judicial Branch. It is governed by a seven-member Public Defender Commission, appointed by the governor.

This decision item includes funding for public defenders and their support staff throughout the state and central administrative staff.

3. PROGRAM LISTING (list programs included in this core funding)

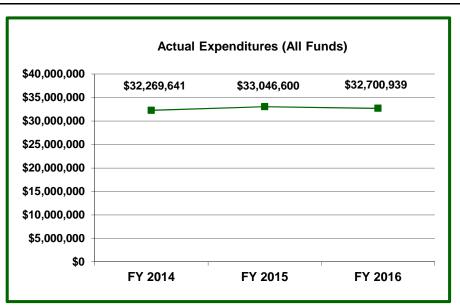
The Missouri State Public Defender has only one program: providing constitutionally required criminal defense representation to Missourians facing the loss of liberty in state misdemeanor and felony prosecutions, as well as in appellate and post-conviction representation matters in which the state has created a right to counsel.

CORE DECISION ITEM

| Department: | Office of the State Public Defen | ler Budget Unit 1511C |
|-------------|----------------------------------|-----------------------|
| Division: | Legal Services | |
| Core: | Legal Services | HB Section HB 12.400 |
| | | |

4. FINANCIAL HISTORY

| | FY 2014 Actual | FY 2015 Actual | FY 2016 Actual | FY 2017 Current Yr. |
|---|--------------------|-------------------|-------------------|------------------------|
| Appropriation (All Funds) | \$32,269,722 | \$36,018,838 | \$32,700,939 | \$34,276,510 |
| Less Reverted (All Funds) | \$0 | \$0 | \$0 | \$0 |
| Less Restricted (All Funds) | \$0 | -\$2,972,238 | \$0 | \$0 |
| Budget Authority (All Funds) | \$32,269,722 | \$33,046,600 | \$32,700,939 | \$34,276,510 |
| Actual Expenditures (All Funds) | \$32,269,641 | \$33,046,600 | \$32,700,939 | \$0 |
| Unexpended (All Funds) | \$81 | \$0 | \$0 | \$34,276,510 |
| Unexpended, by Fund: General Revenue Federal Other | \$81 \$0 \$0 | \$0 \$0 \$0 | \$0 \$0 \$0 | \$0 \$0 \$0 |



Reverted includes the statutory three-percent reserve amount (when applicable).

Restricted includes any Governor's Expenditure Restrictions which remained at the end of the fiscal year (when applicable).

NOTES:

On June 30, 2015, after the close of the Accounting Fiscal Year, Governor Nixon "released" the \$2,972,238 that had been withheld.

As of February 7, 2017 - \$3,500,000 of the Fiscal Year 2017 Appropriation is being withheld.

Office of the State Public Defender

DECISION ITEM DETAIL

| Budget Unit | FY 2016 | FY 2016 | FY 2017 | FY 2017 | FY 2018 | FY 2018 | FY 2018 | FY 2018 |
|--------------------------------|--------------|---------|--------------|---------|--------------|----------|----------------|----------------|
| Decision Item | ACTUAL | ACTUAL | BUDGET | BUDGET | DEPT REQ | DEPT REQ | GOV REC | GOV REC |
| Budget Object Class | DOLLAR | FTE | DOLLAR | FTE | DOLLAR | FTE | DOLLAR | FTE |
| OFFICE OF THE DIRECTOR | | | | | | | | |
| CORE | | | | | | | | |
| TEMPORARY EMPLOYEE | 11,469 | 0.48 | 0 | 0.00 | 0 | 0.00 | 0 | 0.00 |
| SECRETARY | 3,248,889 | 120.17 | 3,421,458 | 122.50 | 3,409,888 | 122.50 | 3,409,888 | 122.50 |
| COMPUTER INFO. SPECIALIST | 341,099 | 6.55 | 341,903 | 6.25 | 469,099 | 6.25 | 469,099 | 6.25 |
| INVESTIGATOR | 1,941,973 | 54.72 | 2,076,024 | 57.38 | 2,108,350 | 57.38 | 2,108,350 | 57.38 |
| PARALEGAL | 205,623 | 5.83 | 237,639 | 6.50 | 200,753 | 6.50 | 200,753 | 6.50 |
| MITIGATION SPECIALIST | 309,443 | 7.89 | 324,767 | 7.00 | 286,874 | 7.00 | 286,874 | 7.00 |
| ASSISTANT PUBLIC DEFENDER | 17,532,725 | 325.95 | 18,897,914 | 336.50 | 18,885,424 | 336.50 | 18,885,424 | 336.50 |
| DISTRICT DEFENDER | 2,974,534 | 40.76 | 3,249,546 | 43.00 | 3,267,012 | 43.00 | 3,267,012 | 43.00 |
| DIVISION DIRECTOR | 616,764 | 5.83 | 520,563 | 5.00 | 580,849 | 5.00 | 580,849 | 5.00 |
| PROGRAM TECHNICIAN | 122,324 | 3.61 | 141,404 | 4.00 | 164,644 | 4.00 | 164,644 | 4.00 |
| PROGRAM MANAGER | 415,461 | 6.48 | 537,475 | 6.00 | 375,912 | 6.00 | 375,912 | 6.00 |
| DIRECTOR | 145,343 | 1.00 | 148,250 | 1.00 | 148,138 | 1.00 | 148,138 | 1.00 |
| TOTAL - PS | 27,865,647 | 579.27 | 29,896,943 | 595.13 | 29,896,943 | 595.13 | 29,896,943 | 595.13 |
| TRAVEL, IN-STATE | 890,169 | 0.00 | 876,000 | 0.00 | 950,000 | 0.00 | 950,000 | 0.00 |
| TRAVEL, OUT-OF-STATE | 11,515 | 0.00 | 5,000 | 0.00 | 12,500 | 0.00 | 12,500 | 0.00 |
| FUEL & UTILITIES | 46,724 | 0.00 | 50,000 | 0.00 | 47,500 | 0.00 | 47,500 | 0.00 |
| SUPPLIES | 295,518 | 0.00 | 367,725 | 0.00 | 305,000 | 0.00 | 305,000 | 0.00 |
| PROFESSIONAL DEVELOPMENT | 3,646 | 0.00 | 143,750 | 0.00 | 4,500 | 0.00 | 4,500 | 0.00 |
| COMMUNICATION SERV & SUPP | 382,689 | 0.00 | 418,250 | 0.00 | 418,205 | 0.00 | 418,205 | 0.00 |
| PROFESSIONAL SERVICES | 2,032,626 | 0.00 | 4,950,677 | 0.00 | 4,950,677 | 0.00 | 3,950,677 | 0.00 |
| HOUSEKEEPING & JANITORIAL SERV | 107,369 | 0.00 | 100,000 | 0.00 | 118,685 | 0.00 | 118,685 | 0.00 |
| M&R SERVICES | 171,408 | 0.00 | 102,200 | 0.00 | 175,000 | 0.00 | 175,000 | 0.00 |
| COMPUTER EQUIPMENT | 26,524 | 0.00 | 25,000 | 0.00 | 25,000 | 0.00 | 25,000 | 0.00 |
| OFFICE EQUIPMENT | 20,717 | 0.00 | 10,000 | 0.00 | 20,000 | 0.00 | 20,000 | 0.00 |
| OTHER EQUIPMENT | 0 | 0.00 | 5,000 | 0.00 | 5,000 | 0.00 | 5,000 | 0.00 |
| BUILDING LEASE PAYMENTS | 778,566 | 0.00 | 775,965 | 0.00 | 780,000 | 0.00 | 780,000 | 0.00 |
| EQUIPMENT RENTALS & LEASES | 16,355 | 0.00 | 15,000 | 0.00 | 17,500 | 0.00 | 17,500 | 0.00 |
| MISCELLANEOUS EXPENSES | 51,467 | 0.00 | 35,000 | 0.00 | 50,000 | 0.00 | 50,000 | 0.00 |
| TOTAL - EE | 4,835,293 | 0.00 | 7,879,567 | 0.00 | 7,879,567 | 0.00 | 6,879,567 | 0.00 |
| GRAND TOTAL | \$32,700,940 | 579.27 | \$37,776,510 | 595.13 | \$37,776,510 | 595.13 | \$36,776,510 | 595.13 |
| GENERAL REVENUE | \$32,700,940 | 579.27 | \$37,776,510 | 595.13 | \$37,776,510 | 595.13 | \$36,776,510 | 595.13 |
| FEDERAL FUNDS | \$0 | 0.00 | \$0 | 0.00 | \$0 | 0.00 | \$0 | 0.00 |
| OTHER FUNDS | \$0 | 0.00 | \$0 | 0.00 | \$0 | 0.00 | \$0 | 0.00 |

FLEXIBILITY REQUEST FORM

| BUDGET UNIT NUMBER: | 1151000 | DEPARTMENT: | Office of the State Public Defender |
|---------------------|-------------------------------------|-------------|-------------------------------------|
| BUDGET UNIT NAME: | Office of the State Public Defender | | |
| HOUSE BILL SECTION: | 12.400 | DIVISION: | Legal Services |
| | | | |

1. Provide the amount by fund of personal service flexibility and the amount by fund of expense and equipment flexibility you are requesting in dollar and percentage terms and explain why the flexibility is needed. If flexibility is being requested among divisions, provide the amount by fund of flexibility you are requesting in dollar and percentage terms and explain why the flexibility is needed.

DEPARTMENT REQUEST

As in previous years, the Office of the State Public Defender is requesting full flexibility in our legal services appropriations. (Appropriations 0911, 0912 and 8727). Due to the turnover of attorney positions, the number of conflicts and the overload of cases, it is frequently necessary to transfer cases from state employees (Appropriation 0911) to private counsel who can be compensated from appropriation 0912 or 8727.

It is also necessary to transfer vacancy savings dollars from the Personal Service Appropriation to the Expense and Equipment Appropriation to cover appropriation shortfalls in case litigation expenses and increasing office expenses such as travel, postage, equipment maintenance and network charges.

2. Estimate how much flexibility will be used for the budget year. How much flexibility was used in the Prior Year Budget and the Current Year Budget? Please specify the amount.

| PRIOR YEAR ACTUAL AMOUNT OF FLEXIBILITY USED | CURRENT YEAR ESTIMATED AMOUNT OF FLEXIBILITY THAT WILL BE USED | BUDGET REQUEST ESTIMATED AMOUNT OF FLEXIBILITY THAT WILL BE USED |
|---|--|--|
| \$912,845 | \$900,000 | \$1,000,000 |

3. Please explain how flexibility was used in the prior and/or current years.

| PRIOR YEAR | CURRENT YEAR |
|--|--|
| EXPLAIN ACTUAL USE | EXPLAIN PLANNED USE |
| \$912,845 was transferred from Personal Service (0911) to E&E (0912) to cover a sificiant shortage in litigation costs, general office operating costs and conflict cases. | Flexibility will be utilized to best meet the caseload demands of the State Public Defender System. Dollars from Personal Service could be used to meet the cost of operating the local offices or to contract out cases to the private bar as the need arises or to pay for increasing necessary litigation expenses. |

| NFW | DFC | ISION | ITFM |
|-----|-----|-------|------|
| | | | |

RANK: 4

| • | partment: Office of the State Public Defender | | | Budget Unit _ | 15111C | | | | |
|--------------|---|----------------|---------------|---------------|----------------|----------------------|-----------------|-----------------|-----------|
| ivision: | Public Defender - | | | | | | | | |
| J.S. Depart | ment of Labor Overt | ime Rule Ch | ange D |)I# 0000016 | HB Section _ | 12.400 | | | |
| AMOUNT | OF REQUEST | | | | | | | | |
| | FY 20 |)18 Budget F | Request | | | FY 2018 G | overnor's R | ecommenda | ation |
| | GR | Federal | Other | Total E | _ | GR F | ederal | Other | Total E |
| PS | 70,008 | 0 | 0 | 70,008 | PS | 0 | 0 | 0 | 0 |
| ΕE | 0 | 0 | 0 | 0 | EE | 0 | 0 | 0 | 0 |
| PSD | 0 | 0 | 0 | 0 | PSD | 0 | 0 | 0 | 0 |
| ΓRF | 0 | 0 | 0 | 0 | TRF _ | 0 | 0 | 0 | 0 |
| otal | 70,008 | 0 | 0 | 70,008 | Total = | 0 | 0 | 0 | 0 |
| TE | 0.00 | 0.00 | 0.00 | 0.00 | FTE | 0.00 | 0.00 | 0.00 | 0.00 |
| st. Fringe | | 0 | 0 | 19,112 | Est. Fringe | 0 | 0 | 0 | 0 |
| lote: Fringe | es budgeted in House | Bill 5 except | for certain f | ringes | Note: Fringes | budgeted in Hou | ise Bill 5 exce | ept for certail | n fringes |
| udgeted dir | rectly to MoDOT, High | nway Patrol, a | and Conserv | ation. | budgeted direc | tly to MoDOT, H | lighway Patro | l, and Conse | ervation. |
| ther Funds | : | | | | Other Funds: | | | | |
| . THIS REC | QUEST CAN BE CAT | EGORIZED A | AS: | | | | | | |
| | New Legislation | | | New F | Program | | Fui | nd Switch | |
| Х | Federal Mandate | | | | | ion Cost to Continue | | | |
| | GR Pick-Up Space Request | | Request | | Eq. | uipment Rep | lacement | | |
| | Pay Plan | | | Other: | | | | | |

On May 18, 2016, the U.S. Department of Labor (USDOL) announced an overtime rule change to expand employee overtime protections. Effective December 1, 2016, employees making less than \$47,476 per year will earn time and a half pay after working 40 hours per week. The previous threshold was \$23,660 per year. In addition, the USDOL will index the income threshold every three years. State agencies will take steps to minimize the fiscal impact of this rule change; however, the current core budget may be insufficient to cover these additional expenses.

| RANK: | 4 | OF | 4 | |
|-------|----------|----|---|--|
| - | <u> </u> | - | | |

| Department: | Office of the State Public Defender | | Budget Unit | 15111C |
|--------------|-------------------------------------|-------------|-------------|--------|
| Division: | Public Defender - Legal Services | | | |
| U.S. Departm | ent of Labor Overtime Rule Change | DI# 0000016 | HB Section | 12.400 |

4. DESCRIBE THE DETAILED ASSUMPTIONS USED TO DERIVE THE SPECIFIC REQUESTED AMOUNT. (How did you determine that the requested number of FTE were appropriate? From what source or standard did you derive the requested levels of funding? Were alternatives such as outsourcing or automation considered? If based on new legislation, does request tie to TAFP fiscal note? If not, explain why. Detail which portions of the request are one-times and how those amounts were calculated.)

The Department of Labor (DOL) issued the final regulations making changes to overtime exemptions under the Fair Labor Standards Act (FLSA). The new employee salary threshold is slated to be set at \$47,476/year. The prior salary threshold was \$23,660. The new salary threshold will encompass several MSPD employees that are currently classified as exempt.

There is an automatic escalator every three years in the minimum salary level for exempt employees. Employers must comply with the new rule by December 1, 2016.

To the right is a spreadsheet analyzing the impact of potential changes on MSPD.

| Classification | Annual Salary As of 7/1/16 | Annual Cost To Adjust To FLSA Threshold Of \$47,476 |
|---------------------------------|-------------------------------|--|
| | | |
| Support Services Coordinator I | \$36,924.00 | \$10,552.00 |
| Support Services Coordinator II | \$39,708.00 | \$7,768.00 |
| Mitigation Specialist I | \$38,304.00 | \$9,172.00 |
| Mitigation Specialist I | \$36,924.00 | \$10,552.00 |
| Mitigation Specialist I | \$38,304.00 | \$9,172.00 |
| Mitigation Specialist II | \$41,184.00 | \$6,292.00 |
| Mitigation Specialist II | \$43,560.00 | \$3,916.00 |
| Mitigation Specialist II | \$41,184.00 | \$6,292.00 |
| Mitigation Specialist II | \$41,184.00 | \$6,292.00 |
| | | |
| | \$357,276.00 | \$70,008.00 |

| RANK: | 4 | OF | 4 | |
|-------|---|----|---|--|
| | | | | |

The FLSA regulation does **not** apply to employees who are licensed attorneys.

As a point of interest, there are 153 MSPD attorney staff whose salaries fall below the threshold amount of \$47,476. To bring these 153 attorneys to the minimum threshold would cost \$496,524.

| Assistant Public Defenders Earning Less than the Overtime Exemption Salary | | | | | | | |
|--|---------------------|----------------------|----------------|--------------------|--------------------|--|--|
| Job Title | Current # of FTE | Proposed # of FTE | FY17 Salary | Proposed Salary | Cost | | |
| | | | 4 | | 4 | | |
| Assistant Public Defender I | 58.00 | | \$39,708 | | \$2,303,064 | | |
| Assistant Public Defender I | | 58.00 | | \$47,476 | \$2,753,608 | | |
| Ass | istant Publi | c Defender I | Salary Adjus | tment Cost | <u>\$450,544</u> | | |
| | | | | | | | |
| Assistant Public Defender II | 95.00 | | \$46,992 | | <u>\$4,464,240</u> | | |
| Assistant Public Defender II | | 95.00 | | \$47,476 | \$4,510,220 | | |
| Assi | tment Cost | <u>\$45,980</u> | | | | | |
| Total FTE | 153.00 | | | | \$496,524 | | |

| RANK: | 4 | OF | 4 |
|-------|---|----|---|
| | | | |

| | Dept Req | Dept Req | Dept Req | Dept Req | Dept Req | Dept Req | Dept Req | Dept Req | Dept Req | |
|-------------------------------|----------|----------|----------------|----------|----------------|----------|----------------|----------|----------------|---|
| | GR | GR | FED | FED | OTHER | OTHER | TOTAL | TOTAL | One-Time | |
| Budget Object Class/Job Class | DOLLARS | FTE | DOLLARS | FTE | DOLLARS | FTE | DOLLARS | FTE | DOLLARS | Ε |
| Program Manager/C00570 | 18,320 | | | | | | 18,320 | | | |
| Mitigation Specialist/C00350 | 51,688 | | | | | | 51,688 | 0.0 | | |
| Total PS | 70,008 | 0.0 | 0 | 0.0 | 0 | 0.0 | 70,008 | 0.0 | 0 | |
| | | | | | | | 0 | | | |
| | | | | | | | 0 | | | |
| | | | | | | | 0 | | | |
| Total EE | 0 | | 0 | | 0 | • | 0 | | 0 | |
| Program Distributions | | | | | | | 0 | | | |
| Total PSD | 0 | | 0 | • | 0 | • | 0 | | 0 | |
| Transfers | | | | | | | | | | |
| Total TRF | 0 | | 0 | • | 0 | • | 0 | | 0 | |
| Grand Total | 70,008 | 0.0 | 0 | 0.0 | 0 | 0.0 | 70,008 | 0.0 | 0 | |

NEW DECISION ITEM
RANK: 4 OF 4

| Department: Office of the State Public | | | | Budget Unit | 15111C | | | | | |
|--|--------------------------|----------------------|---------------------------|-----------------------|-----------------------------|-------------------------|-----------------------------|-------------------------|--------------------------------|---|
| Division: Public Defender - Legal U.S. Department of Labor Overtime Ru | | DI# 0000016 | | HB Section | 12.400 | | | | | |
| Budget Object Class/Job Class | Gov Rec GR DOLLARS | Gov Rec GR FTE | Gov Rec FED DOLLARS | Gov Rec FED FTE | Gov Rec OTHER DOLLARS | Gov Rec OTHER FTE | Gov Rec TOTAL DOLLARS | Gov Rec TOTAL FTE | Gov Rec One-Time DOLLARS | E |
| | | | | | | | 0 | 0.0 | | |
| Total PS | 0 | 0.0 | 0 | 0.0 | 0 | 0.0 | 0 | 0.0 | | |
| | | | | | | | 0 0 0 | | | |
| Total EE | 0 | | 0 | - | 0 | | <u>0</u> | | 0 | |
| Program Distributions Total PSD | 0 | | 0 | - | 0 | | 0 0 | | 0 | |
| Transfers Total TRF | 0 | | 0 | - | 0 | | 0 | | 0 | |
| Grand Total | 0 | 0.0 | 0 | 0.0 | 0 0 | 0.0 | 0 | 0.0 | 0 | |

Office of the State Public Defender

DECISION ITEM DETAIL

| Budget Unit | FY 2016 | FY 2016 | FY 2017 | FY 2017 | FY 2018 | FY 2018 | FY 2018 | FY 2018 | |
|-----------------------------------|---------|---------|---------|---------|----------|----------|----------------|----------------|--|
| Decision Item | ACTUAL | ACTUAL | BUDGET | BUDGET | DEPT REQ | DEPT REQ | GOV REC | GOV REC | |
| Budget Object Class | DOLLAR | FTE | DOLLAR | FTE | DOLLAR | FTE | DOLLAR | FTE | |
| OFFICE OF THE DIRECTOR | | | | | | | | | |
| Federal Overtime Change - 0000016 | | | | | | | | | |
| MITIGATION SPECIALIST | C | 0.00 | 0 | 0.00 | 51,688 | 0.00 | 0 | 0.00 | |
| PROGRAM MANAGER | C | 0.00 | 0 | 0.00 | 18,320 | 0.00 | 0 | 0.00 | |
| TOTAL - PS | C | 0.00 | 0 | 0.00 | 70,008 | 0.00 | 0 | 0.00 | |
| GRAND TOTAL | \$0 | 0.00 | \$0 | 0.00 | \$70,008 | 0.00 | \$0 | 0.00 | |
| GENERAL REVENUE | \$0 | 0.00 | \$0 | 0.00 | \$70,008 | 0.00 | | 0.00 | |
| FEDERAL FUNDS | \$0 | 0.00 | \$0 | 0.00 | \$0 | 0.00 | | 0.00 | |
| OTHER FUNDS | \$0 | 0.00 | \$0 | 0.00 | \$0 | 0.00 | | 0.00 | |

| | | | | RANK: | 5 | _ OF | 5 | | | | |
|---------------|---|-----------------|-------------|---------------|---------------|-------------------|-----------------|---------------|-----------------|-----------|---|
| Department: | Office of the Sta | ate Public Def | ender | | | Budget Unit | 15111C | | | | |
| Division: | Public Defender | r - Legal Servi | ces | | • | | | | | | |
| DI Name: | Caseload Relief | - Constitution | nally | | | | | | | | |
| | Mandated Repre | sentation | | DI# 1151001 | - | HB Section | 12.400 | | | | |
| 1. AMOUNT | OF REQUEST | | | | | | | | | | |
| | FY | 2018 Budget I | Request | | | | FY 2018 | Governor's | Recommend | ation | |
| | GR | _ | Other | Total | E | | GR | Federal | Other | Total E | |
| PS | 18,863,820 | 0 | 0 | 18,863,820 | • | PS | 0 | 0 | 0 | 0 | |
| EE | 5,075,763 | 0 | 0 | 5,075,763 | | EE | 0 | 0 | 0 | 0 | |
| PSD | 0 | 0 | 0 | 0 | | PSD | 0 | 0 | 0 | 0 | |
| TRF | 0 | 0 | 0 | 0 | | TRF | 0 | 0 | 0 | 0 | |
| Total | 23,939,583 | 0 | 0 | 23,939,583 | • | Total | 0 | 0 | 0 | 0 | |
| FTE | 415.00 | 0.00 | 0.00 | 415.00 | | FTE | 0.00 | 0.00 | 0.00 | 0.00 | |
| Est. Fringe | 9,427,643 | 0 | 0 | 9,427,643 |] | Est. Fringe | 0 | 0 | 0 | 0 | |
| | budgeted in House | | | | | Note: Fringes | • | | • | _ | |
| budgeted dire | ctly to MoDOT, Hig | hway Patrol, a | nd Conserv | ation. | | budgeted direc | tly to MoDOT | , Highway Pat | rol, and Cons | ervation. | |
| Other Funds: | | | | | | Other Funds: | | | | | |
| 2. THIS REQU | JEST CAN BE CAT | TEGORIZED A | S: | | | | | | | | |
| N | lew Legislation | | | | New Progra | am | | F | und Switch | | |
| F | ederal Mandate | | | | Program E | xpansion | | | Cost to Continu | ue | |
| G | R Pick-Up | | _ | | Space Req | uest | | E | quipment Rep | olacement | |
| P | ay Plan | | _ | X | Other: | Constitution | ally Mandat | ed Represer | ntation | | |
| | 3. WHY IS THIS FUNDING NEEDED? PROVIDE AN EXPLANATION FOR ITEMS CHECKED IN #2. INCLUDE THE FEDERAL OR STATE STATUTORY OR CONSTITUTIONAL AUTHORIZATION FOR THIS PROGRAM. | | | | | | | | | | |
| requests, t | in the program de the Missouri State are too few and the | Public Defend | er (MSPD) l | nas warned th | nat the right | ts of poor Missou | ırians are beii | • | | _ | - |

| | | · · · · · · — · · · · | | |
|-------|---|-----------------------|---|--|
| RANK: | 5 | OF_ | 5 | |

| Department: | Office of the State Public Defender | | Budget Unit | 15111C | |
|-------------|-------------------------------------|-------------|-------------|--------|--|
| Division: | Public Defender - Legal Services | | | | |
| DI Name: | Caseload Relief - Constitutionally | | | | |
| | Mandated Representation | DI# 1151001 | HB Section | 12.400 | |
| | | | | | |

In the Spring of 2013, the National Juvenile Defender Center (NJDC) released a report that declared Missouri's indigent defense system to be "in crisis" after having "endured two decades of crushing caseloads and inadequate resources to provide its mandated services." A year later, following yet another failed attempt to acquire more resources, the American Bar Association (ABA) released the results of a commissioned report using a nationally renowned accounting firm, RubinBrown, which assessed MSPD's workload data in order to draw unbiased conclusions.

To facilitate this review, MSPD became the first public defender system in the country to require its attorneys to track time in five minute increments. Applying the Delphi methodology, a proven business-analysis model, the ABA Report, "The Missouri Project", found that MSPD did not have nearly enough resources to meet its obligations and that a significant number of additional attorneys were needed.

When these case weights are applied to MSPD's 2016 caseload, the number of staff MSPD would need to meet its caseload is 333 additional attorneys (see case weight metrics to the right). 311 attorneys are requested in the Constitutionally Mandated Representation decision item. 11.50 attorneys are requested in the Juvenile Advocacy decision item. In addition, 10 FTE are currently being restricted by Governor NIxon. This proposal further seeks funding that would allow MSPD to assign all Trial Division conflict cases to private attorneys, which remains the single most efficient way to immediately impact case overload.

ABA/RubinBrown Workload Study Hours Per Type of Case

| 106.6 |
|-------|
| 47.6 |
| 25.0 |
| 63.8 |
| 11.7 |
| 19.5 |
| 96.5 |
| 9.8 |
| |

4. DESCRIBE THE DETAILED ASSUMPTIONS USED TO DERIVE THE SPECIFIC REQUESTED AMOUNT. (How did you determine that the requested number of FTE were appropriate? From what source or standard did you derive the requested levels of funding? Were alternatives such as outsourcing or automation considered? If based on new legislation, does request tie to TAFP fiscal note? If not, explain why. Detail which portions of the request are one-times and how those amounts were calculated.)

This decision item assumes that:

- 1. All Trial Division conflict cases are contracted out to the private bar; (PART A)
- 2. Current contract fee amounts to private counsel remain flat;
- 3. Caseload, and the percentage of cases that have conflicts, remain relatively flat; and
- 4. The increase in the number of attorneys and support staff are also funded. (PARTB)

| RANK: | 5 | OF | 5 | |
|---------|--------------|----|---|--|
| <u></u> | . | | | |

| Department: | Office of the State Public Defender | | Budget Unit | 15111C | |
|-------------|-------------------------------------|-------------|-------------|--------|--|
| Division: | Public Defender - Legal Services | | | | |
| DI Name: | Caseload Relief - Constitutionally | | | | |
| | Mandated Representation | DI# 1151001 | HB Section | 12.400 | |
| | | | ! | | |

CASELOAD RELIEF- Constitutionally Mandated Representation Contracting All Trial Division Conflict Cases (PART A):

Currently, when a case involves multiple defendants, there is always the risk that one will point a finger at the other. Therefore, the local defender office can only represent one co-defendant and any other co-defendants must be represented elsewhere, either by another defender office or by private counsel on a contract for representation. Historically, MSPD has sent the first co-defendant to another defender office and contracted out additional co-defendants to private counsel. However, this in- house handling of trial division conflict cases is not a cost-effective approach because it pulls lawyers out of their primary jurisdictions and requires them to drive significant distances to appear in court, conduct investigations, witness interviews and depositions, visit their clients in jail, all in a distant county. It is not uncommon for each trip to take a day of the attorney's time to deal with one or two cases. Instead, economies of scale suggest it is more cost-effective and efficient to contract all trial level conflict cases to local attorneys in the private bar and allow the defender offices to concentrate on effectively representing the cases that arise within the counties they are designated to serve.

At present, MSPD uses the fee schedule on the following page for cases contracted out to private counsel. Litigation expenses (the cost of transcripts, investigation, experts, or depositions) are not included in these fees but are approved on a case-by-case basis. Such costs would be incurred by MSPD whether the case was being handled internally or by private counsel.

Given the assumptions set out, the cost of contracting out all Trial Division conflict cases to private counsel would run a little over \$6.573 million. Since our Fiscal Year 2017 appropriation for this purpose is approximately \$2.278 million, and the Governor is currently withholding \$2.957 million, which this budget requests assumes will be part of the Fiscal Year 2018 core, contracting out all conflict cases would require an additional \$1.338 million, as shown in the tables on the following pages.

| Missouri State Public Defender Private Counsel Fee Schedule | | | | | | |
|---|-----------------------------------|----------------|--|--|--|--|
| Case Type | Description | Contract Rates | | | | |
| 15 | Murder 1st Degree | \$10,000 | | | | |
| 20 | Other Homicide | \$6,000 | | | | |
| 30D | AB Felony Drug | \$750 | | | | |
| 30F | AB Felony Other | \$1,500 | | | | |
| 30X | AB Felony Sex | \$2,000 | | | | |
| 35D | CD Felony Drug | \$750 | | | | |
| 35F | CD Felony Other | \$750 | | | | |
| 35X | CD Felony Sex | \$1,500 | | | | |
| 45M | Misdemeanor | \$375 | | | | |
| 45T | Misdemeanor - Traffic | \$375 | | | | |
| 50N | Juvenile - Non Violent | \$500 | | | | |
| 50S | Juvenile - Status | \$500 | | | | |
| 50V | Juvenile - Violent | \$750 | | | | |
| 65F | Probation Violation - Felony | \$375 | | | | |
| 65M | Probation Violation - Misdemeanor | \$375 | | | | |
| 110F | Direct Appeals - Felony | \$3,750 | | | | |
| 110S | Direct Appeal - Misdemeanor | \$3,750 | | | | |
| 124A | Rule 24.035 Appeal | \$500 | | | | |
| 124M | Rule 24.035 Motion | \$500 | | | | |
| 129A | Rule 29.15 Appeal | \$1,875 | | | | |
| 129M | Rule 29.15 Motion | \$1,000 | | | | |
| | | | | | | |

Note: MSPD will pay additional compensation in cases resolved by:

Jury Trial \$1,500 for the first day and \$750 for each additional day

Bench Trial \$750 per day - prorated

FY2016 CONFLICT CASES - Trial & Appellate Division

Does Not include Capital or CDU

| 5000 Hot motate supration of 550 | | | | | | | | |
|----------------------------------|------------------------------|---|--|-------------------|-------------------------|--|--|--|
| Case Type | Description | Conflicts Currently Handled by MSPD Sister Offices 41's & 49's | Conflicts Currently Contracted to Private Counsel 42's & 44's | Contract Rates | Cost of Contracts | | | |
| 15 | Murder 1st Degree | 24 | 10 | \$10,000 | \$340,000 | | | |
| 20 | Other Homicide | 23 | 1 | \$6,000 | \$144,000 | | | |
| 30D | AB Felony Drug | 475 | 135 | \$750 | \$457,500 | | | |
| 30F | AB Felony Other | 611 | 146 | \$1,500 | \$1,135,500 | | | |
| 30X | AB Felony Sex | 55 | 7 | \$2,000 | \$124,000 | | | |
| 35D | CD Felony Drug | 1,261 | 294 | \$750 | \$1,166,250 | | | |
| 35F | CD Felony Other | 2,349 | 477 | \$750 | \$2,119,500 | | | |
| 35X | CD Felony Sex | 20 | 1 | \$1,500 | \$31,500 | | | |
| 45M | Misdemeanor | 1,072 | 191 | \$375 | \$473,625 | | | |
| 45T | Misdemeanor - Traffic | 94 | 17 | \$375 | \$41,625 | | | |
| 50N | Juvenile - Non Violent | 112 | 19 | \$500 | \$65,500 | | | |
| 50S | Juvenile - Status | 6 | 1 | \$500 | \$3,500 | | | |
| 50V | Juvenile - Violent | 70 | 6 | \$750 | \$57,000 | | | |
| 65F | Probation Violation - Felony | 675 | 115 | \$375 | \$296,250 | | | |
| 65M | Probation Violation - Misd | 181 | 17 | \$375 | \$74,250 | | | |
| 110F | Direct Appeals - Felony | 3 | | \$3,750 | \$11,250 | | | |
| 110S | Direct Appeal - Misdemeanor | | | \$500 | \$0 | | | |
| 124A | Rule 24.035 Appeal | | | \$500 | \$0 | | | |
| 124M | Rule 24.035 Motion | 15 | 1 | \$500 | \$8,000 | | | |
| 129A | Rule 29.15 Appeal | 4 | | \$3,750 | \$15,000 | | | |
| 129M | Rule 29.15 Motion | 17 | 2 | \$500 | \$9,500 | | | |
| | | | | | | | | |
| | | | | | | | | |
| | Totals | 7,067 | 1,440 | | \$6,573,750 | | | |
| | | Fiscal | ear 2017 Contra | ct Budget | <u>-\$2,278,012</u> | | | |
| | | Gov | vernor's 2017 Wi | ithholding | -\$2,957,120 | | | |
| | Additional Approp | riation Required | to Contract Out | All Conflicts | \$1,338,618 | | | |
| | ALL TRIAL & APPELLATE CON | FLICTS TO PRIV | /ATE COUNSEL | | | | | |
| | | | | | | | | |

| RANK:5 | OF_ | 5 | |
|--------|-----|---|--|
|--------|-----|---|--|

| Office of the State Public Defender | | Budget Unit | 15111C | |
|-------------------------------------|---|---|---|---|
| Public Defender - Legal Services | | | | |
| Caseload Relief - Constitutionally | | | | |
| Mandated Representation | DI# 1151001 | HB Section | 12.400 | |
| | Public Defender - Legal Services Caseload Relief - Constitutionally | Public Defender - Legal Services Caseload Relief - Constitutionally | Public Defender - Legal Services Caseload Relief - Constitutionally | Public Defender - Legal Services Caseload Relief - Constitutionally |

CASELOAD RELIEF - FUNDING FOR 311 ASSISTANT PUBLIC DEFENDERS & 86 SUPPORT STAFF (PART B)

Attorney Staff Needed to Handle Remaining Caseload: Removing all conflict cases helps to reduce the public defender case overload, but it does not eliminate it. Assuming that there is no increase in caseload, MSPD would still be 332.9 lawyers short of the number of attorneys needed according to the ABA report. This number is determined by applying RubinBrown's average case weights to the number of cases for each case type assigned for Fiscal Year 2016. The number was calculated after conflicts have all been eliminated and contracted to private attorneys. Actual attorney travel time and court time were added to the RubinBrown metrics calculations, resulting in 1,419,445.40 attorney hours required. Assuming 2,080 available attorney hours each year—682.40 attorneys would be required to provide effective, constitutional representation. The current number of Trial and Appellate Division attorneys is 349.50, there are 10 FTE currently being restricted by Governor Nixon. There are 11.50 attorneys requested in a separate Juvenile Advocacy decision item; leaving 311 attorneys to be requested in this decision item.

Support Staff: Every law practice management expert will affirm that lawyer time needs to be leveraged by utilizing support staff for everything that can be done by a non-lawyer. This allows the lawyer to focus on tasks that only a lawyer can do. Therefore, MSPD is requesting 1 legal assistant for every 3 attorneys; that would mean 104 legal assistants in order to meet that ratio.

Attorneys and support staff would be allocated to the most over-worked offices based on several factors including but not limited to: the RubinBrown caseload weights, problematic counties to practice in, difficult prosecutors to negotiate with, office space available, etc. The calculations for the Trial Division office only include the juvenile cases where the public defender system is currently providing juvenile representation. Some local public defender offices do not provide representation for juveniles and in those instances many counties are contracting with private attorneys to do so. A separate decision item is included in MSPD's FY2018 Legislative Budget Request to set up juvenile advocacy offices in St. Louis Area and in Kansas City.

Some of the staffing requested in this decision item would be used to establish a Springfield Appellate/Post-Conviction office. (The caseload numbers for these appellate/pcr cases are included in the RubinBrown metrics and in the total number of attorneys needed for effective representation.) The Appellate/Post-conviction Division presents unique overload issues, which unlike Trial Division conflicts, are best addressed not through increased contracting to private counsel, but by the creation of an additional appellate/post-conviction office in Springfield, MO.

The attorneys in this division represent defendants who have already been convicted of a crime and are raising issues of error in the judicial process that led to their conviction. Post-conviction counsel must always review and raise, where appropriate, the issue of ineffective assistance of the client's previous counsel. This means that the office that provides appellate representation for a client will always have a conflict handling that client's post-conviction proceedings, which is why MSPD has six appellate/post-conviction offices, two each in St. Louis, Kansas City, and Columbia. Each duo of offices is able to handle conflict cases for one another, without (most) of those cases having to be shipped across the state to one of the other two appellate/post-conviction office locations.

| RANK: | 5 | OF | 5 | |
|-------|---|----|---|--|
| | | | | |

| Department: | Office of the State Public Defender | | Budget Unit | : <u>15111C</u> |
|-------------|-------------------------------------|-------------|-------------|-----------------|
| Division: | Public Defender - Legal Services | | | |
| DI Name: | Caseload Relief - Constitutionally | | | |
| | Mandated Representation | DI# 1151001 | HB Section | 12.400 |
| | | | | |

However, travel is still a significant problem in this division because of the nature of post-conviction proceedings, which take place in the circuit court of conviction. This means MSPD has five offices covering post-conviction proceedings in 114 counties plus the City of St. Louis. (Only one of the offices in Columbia handles post-conviction matters, the other handles only appellate cases.) The map on the next page shows how the counties are currently divided among the existing offices. As the map indicates, the heavier concentration of cases in the two urban areas of St. Louis and Kansas City leave the attorneys in those areas unable to take on as many counties as their Central Missouri counterparts are required to cover. But even with fewer cases coming in from each of the outstate (grey) counties, MSPD's Central PCR office is carrying a caseload at 300% of its attorney capacity. Add in the amount of travel involved and it becomes an equation that is simply not sustainable.

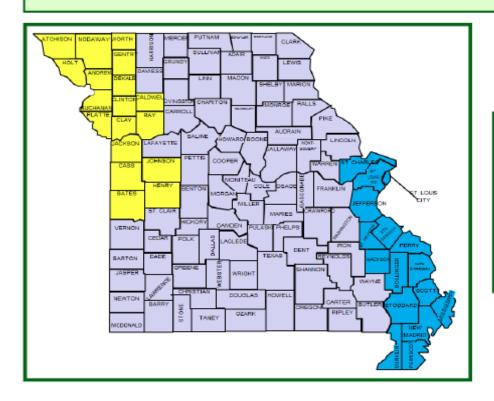
MSPD has attempted to reduce the travel burden on these offices by contracting out "remote-county PCR's", as they are known within the system, to local private counsel, but this approach has not been successful. Post-conviction practice is unique and very technical. Very few private attorneys have any experience, much less expertise, in these types of cases. MSPD's attempts to contract these cases to private counsel have too frequently resulted in the cases having to be brought back in-system to correct significant, case-changing errors made by attorneys who are in over their heads. MSPD attempted to address this problem by offering training to private attorneys interested in taking these cases, but that, too, has proved insufficient to the task. Few accepted the opportunity and those who did, ended up taking these cases so infrequently that any benefit they may have received from the training has long since worn off by the time they get their next PCR.

Therefore, part of this decision will address the problem by adding an additional office in Springfield. Missouri's appellate courts are located in St. Louis, Kansas City, and Springfield (with the Supreme Court in Jefferson City), so the new office would be conveniently located to the appellate court, while also reducing the travel time associated with a majority of the post-conviction cases in southwest Missouri. As expected, given the fact that Springfield is Missouri's third most populated city and Joplin is not far behind, the southwest region of the state accounts for a significant number of the post-conviction cases currently overloading the Central PCR office. Creating an additional appellate/pcr office in Springfield will siphon these cases off the Columbia office, provide better service to the clients and courts in Southwest Missouri while reducing travel costs and freeing up time for the Columbia Central PCR attorneys to better handle the workload in the remainder of Missouri's outstate counties.

RANK: 5 OF 5

| Department: Offi | fice of the State Public Defender | | Budget Unit | <u></u> |
|------------------|-----------------------------------|-------------|-------------|---------|
| Division: Pub | blic Defender - Legal Services | | | |
| DI Name: Cas | seload Relief - Constitutionally | _ | | |
| Man | ndated Representation | DI# 1151001 | HB Section | 12.400 |

Current PCR County Assignments



Post Conviction Relief - Trials
(Circuit Court Level)

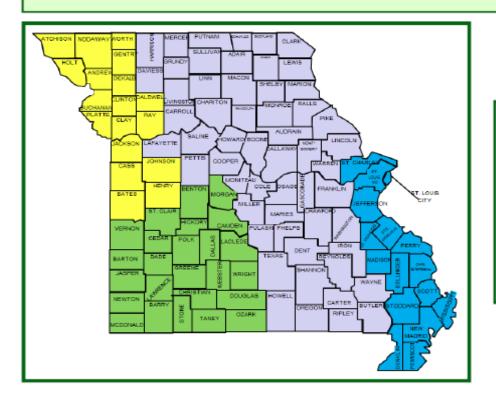
Central PCR
District 67

Eastern Appellate/PCR
Districts 51 & 68
Western Appellate/PCR
Districts 52 & 69

RANK: 5 OF 5

| Department: | Office of the State Public Defender | | Budget Unit | 15111C | |
|-------------|-------------------------------------|-------------|-------------|--------|--|
| Division: | Public Defender - Legal Services | | | | |
| DI Name: | Caseload Relief - Constitutionally | _ | | | |
| | Mandated Representation | DI# 1151001 | HB Section | 12.400 | |

Proposed PCR County Assignments



Post Conviction Relief - Trials
(Circuit Court Level)

Central PCR
District 67
Eastern Appellate/PCR
Districts 51 & 68
Western Appellate/PCR
Districts 52 & 69
Proposed PCR Office
District 66

Fiscal Year 2016 ASSIGNED CASES -

Trial & Appellate Division Caseload, Adjusted for Withdrawals, and Office Conflicts MSPD to Retain All Cases That Are Not Conflicts

Does Not include Capital or CDU

| Type Code | Case Type | Trial & Appellate Division Cases | Adjusted for FY16 Withdrawn | 1st Level Conflicts 41's, & 49's - Sending Office | 1st Level Conflicts 41's, & 49's - Receiving Office | Conflicts Assigned to Private Counsel 42's & 44's | Trial & Appellate Adjusted Caseload NO CONFLICTS | RubinBrown Hours Required for Case Type | FY16 Required Hours |
|--------------|------------------------------|---|-----------------------------------|---|---|---|--|--|---------------------------|
| 15 | Murder 1st Degree | 147 | (28) | (24) | (24) | (10) | 61 | 106.60 | 6,503 |
| 20 | Other Homicide | 133 | (22) | (23) | (23) | (1) | 64 | 106.60 | 6,822 |
| 30D | AB Felony Drug | 2,704 | (348) | (475) | (475) | (135) | 1,271 | 47.60 | 60,500 |
| 30F | AB Felony Other | 4,277 | (548) | (611) | (611) | (146) | 2,361 | 47.60 | 112,384 |
| 30X | AB Felony Sex | 677 | (99) | (55) | (55) | (7) | 461 | 63.80 | 29,412 |
| 35D | CD Felony Drug | 10,006 | (764) | (1,261) | (1,261) | (294) | 6,426 | 25.00 | 160,650 |
| 35F | CD Felony Other | 22,357 | (1,783) | (2,329) | (2,329) | (477) | 15,439 | 25.00 | 385,975 |
| 35X | CD Felony Sex | 300 | (29) | (20) | (20) | (1) | 230 | 63.80 | 14,674 |
| 45M | Misdemeanor | 13,557 | (625) | (1,072) | (1,072) | (191) | 10,597 | 11.70 | 123,985 |
| 45T | Misdemeanor - Traffic | 2,057 | (160) | (94) | (94) | (17) | 1,692 | 11.70 | 19,796 |
| 50N | Juvenile - Non Violent | 912 | (34) | (112) | (112) | (19) | 635 | 19.50 | 12,383 |
| 50S | Juvenile - Status | 81 | (5) | (6) | (6) | (1) | 63 | 19.50 | 1,229 |
| 50V | Juvenile - Violent | 625 | (50) | (70) | (70) | (6) | 429 | 19.50 | 8,366 |
| 60 | 552 Release Petitions | 9 | (9) | | | | 0 | 0.00 | 0 |
| 65F | Probation Violation - Felony | 14,880 | (706) | (675) | (675) | (115) | 12,709 | 9.80 | 124,548 |
| 65M | Probation Violation - Misd | 3,350 | (128) | (181) | (181) | (17) | 2,843 | 9.80 | 27,861 |
| 75 | Special Writ | 10 | | | | | 10 | 0.00 | 0 |
| 110F | Direct Appeals - Felony | 396 | (1) | (3) | (3) | | 389 | 96.50 | 37,539 |
| 110J | Direct Appeal - Juvenile | 3 | | | | | 3 | 96.50 | 290 |
| 110S | Direct Appeal - Misdemeanor | 21 | | | | | 21 | 96.50 | 2,027 |
| 124A | Rule 24.035 Appeal | 168 | | | | | 168 | 96.50 | 16,212 |
| 124M | Rule 24.035 Motion | 547 | | (15) | (15) | (1) | 516 | 96.50 | 49,794 |
| 129A | Rule 29.15 Appeal | 213 | | (4) | (4) | | 205 | 96.50 | 19,783 |
| 129M | Rule 29.15 Motion | 262 | | (17) | (17) | (2) | 226 | 96.50 | 21,809 |
| Other | Other | 98 | (9) | (20) | (20) | | 49 | 0.00 | 0 |
| | Totals | 77,790 | (5,348) | (7,067) | (7,067) | (1,440) | 56,868 | Case Hours | 1,242,538 |

Trial and Appellate Division - Case Standards - 2016 Attorney Calculation Assuming All Trial Division Conflicts to Private Counsel Appellate PCR's Remain with Public Defender System

| From Time Log - Attorney Travel Time Per Year | 47,812.5 |
|---|--------------------|
| From Time Log - Attorney In Court Time | 129,094.5 |
| Case Hours Required Per ABA/RubinBrown Study - January 2014 | <u>1,242,538.4</u> |
| Total Attorney Hours Required Per Year | 1,419,445.4 |
| | |
| Attorney Hours Available Per Year | 2,080.0 |
| | |
| Number of Attorneys Required | 682.4 |
| | |
| Current Number of Trial & Appellate Division Attorneys | 240.5 |
| (Authorized FTE) | <u>349.5</u> |
| | |
| Number of Attorneys Needed to meet RubinBrown Standard | 332.9 |
| | |

Note: These figures do not include juvenile cases not represented by the public defender. 11.50 attorneys are requested in the Juvenile Advocacy decision item. In addition there are 10 FTE currently being restricted by Governor Nixon. The remaining 311 attorneys are requested in the Constitutionally Mandated Representation decision item.

NEW DECISION ITEM

| RANK: | 5 | OF | 5 | |
|-------|---|----|---|--|
| | | | | |

| Department: Of | Office of the State Public Defender | | Budget Unit | : <u>15111C</u> |
|----------------|-------------------------------------|-------------|-------------|-----------------|
| Division: Pu | ublic Defender - Legal Services | | | |
| DI Name: Ca | aseload Relief - Constitutionally | _ | | |
| Ma | andated Representation | DI# 1151001 | HB Section | 12.400 |

5. BREAK DOWN THE REQUEST BY BUDGET OBJECT CLASS, JOB CLASS, AND FUND SOURCE. IDENTIFY ONE-TIME COSTS.

| | Dept Req | | Dept Req | Dept Req | Dept Req | Dept Req | Dept Req | Dept Req | Dept Req | |
|---------------------------------------|----------------|----------|----------------|----------|----------------|----------|----------------|----------|-----------|---|
| | GR | Dept Req | FED | FED | OTHER | OTHER | TOTAL | TOTAL | One-Time | |
| Budget Object Class/Job Class | DOLLARS | GR FTE | DOLLARS | FTE | DOLLARS | FTE | DOLLARS | FTE | DOLLARS | Е |
| Assistant Public Defender III/C00400 | 16,208,076 | 311.0 | | | | | 16,208,076 | 311.0 | | |
| egal Assistant /C00200 | 2,655,744 | 104.0 | | | | | 2,655,744 | 104.0 | | |
| otal PS | 18,863,820 | 415.0 | 0 | 0.0 | 0 | 0.0 | 18,863,820 | 415.0 | 0 | |
| ravel/140 | 1,089,000 | | | | | | 1,089,000 | | | |
| upplies/190 | 173,700 | | | | | | 173,700 | | | |
| Communications Service & Supplies/340 | 498,000 | | | | | | 498,000 | | | |
| Professional Services/400 | 1,338,618 | | | | | | 1,338,618 | | | |
| Computer Equipment/480 | 487,625 | | | | | | 487,625 | | 487,625 | |
| Office Equipment/580 | 560,715 | | | | | | 560,715 | | 560,715 | |
| ther Equipment/590 | 139,605 | | | | | | 139,605 | | 139,605 | |
| Building Lease Payments/680 | 788,500 | | | | | | 788,500 | | | |
| otal EE | 5,075,763 | | 0 | | 0 | | 5,075,763 | - | 1,187,945 | |
| Program Distributions | | | | | | | 0 | | | |
| otal PSD | 0 | | 0 | | 0 | | 0 | - | 0 | |
| ransfers | | | | | | | | | | |
| otal TRF | 0 | | 0 | | 0 | | 0 | - | 0 | |
| Grand Total | 23,939,583 | 415.0 | 0 | 0.0 | 0 | 0.0 | 23,939,583 | 415.0 | 1,187,945 | |

NEW DECISION ITEM
RANK: 5 OF 5

| Department: | Office of the State Public I | | | | Budget Unit | 15111C | | | | | |
|----------------------|------------------------------|----------|-------------|---------|--------------------|---------|---------|---------|---------|----------|---|
| Division: | Public Defender - Legal Se | | | | | | | | | | |
| DI Name: | Caseload Relief - Constitut | tionally | | | | | | | | | |
| | Mandated Representation | | DI# 1151001 | • | HB Section | 12.400 | | | | | |
| | | Gov Rec | | Gov Rec | Gov Rec | Gov Rec | Gov Rec | Gov Rec | Gov Rec | Gov Rec | |
| | | GR | Gov Rec | FED | FED | OTHER | OTHER | TOTAL | TOTAL | One-Time | |
| Budget Object | Class/Job Class | DOLLARS | GR FTE | DOLLARS | | DOLLARS | FTE | DOLLARS | FTE | DOLLARS | Ε |
| | | | | | | | | 0 | | | |
| | | | | | | | | 0 | 0.0 | | |
| Total PS | | 0 | 0.0 | 0 | 0.0 | 0 | 0.0 | 0 | 0.0 | 0 | |
| | | | | | | | | | | | |
| | | | | | | | | 0 | | | |
| | | | | | | | | 0 | | | |
| | | | | | | | | 0 | | | |
| | | | _ | | _ | | | 0 | | | |
| Total EE | | 0 | - | 0 | | 0 | | 0 | | 0 | |
| Program Distrib | outions | | | | | | | 0 | | | |
| Total PSD | | 0 | _ | 0 | - | 0 | • | 0 | • | 0 | |
| | | | | | | | | | | | |
| Transfers Total TRF | | 0 | - | 0 | - | | | 0 | , | 0 | |
| TOTAL TRE | | U | | U | | U | | U | | U | |
| Grand Total | • | 0 | 0.0 | 0 | 0.0 | 0 | 0.0 | 0 | 0.0 | 0 | |
| | | | | | | | | | | | |
| | | | | | | | | | | | |
| | | | | | | | | | | | |
| | | | | | | | | | | | |

Trial and Appellate Divisions Case Standards Assuming All Conflicts to Private Counsel RubinBrown

| COST BREAKDOWN | TOTAL COSTS |
|--|------------------------|
| Personal Service | |
| Assistant Public Defender III - Range 30 \$52,116 | 311.00 \$16,208,076 |
| Legal Assistants - Range 15 \$25,536 | 104.00 \$2,655,744 |
| | <u>415.00</u> |
| Total Personal Service | \$18,863,820 |
| Expense & Equipment | |
| One-time Purchases | |
| Attorney Package | 311.00 |
| \$2,855 | \$887,905 |
| Legal Assistant Package | 104.00 |
| \$2,885 | <u>\$300,040</u> |
| Total One-Time Purchases | \$1,187,945 |
| On-Going Costs | |
| Attorneys | 311.00 |
| \$6,600 | \$2,052,600 |
| Legal Assistant | 104.00 |
| \$4,775 | <u>\$496,600</u> |
| Total Personnel Related On-Going Costs | <u>\$2,549,200</u> |
| Total Expense and Equipment | <u>\$3,737,145</u> |
| Total Decision Item Request | \$22,600,965 |

Position Cost Detail for New FTE's

| One Time Equipment Purchase | |
|---------------------------------------|----------------|
| One time Equipment Fulchase | |
| Attorneys | |
| Desk | \$540 |
| Chair | \$175 |
| Side Chair (2) | \$250 |
| Bookcase | \$230 \$215 |
| File Cabinet (2) | \$215 |
| Telephone | \$225 \$275 |
| | • |
| Laptop w/ Docking Station PC Software | \$960 \$215 |
| PC SOftware | \$215 |
| | \$2,855 |
| C Cl . ff | |
| Support Staff | 45.40 |
| Desk | \$540 |
| Chair | \$175 |
| Side Chair (2) | \$250 |
| Camera | \$190 |
| Digital Recorder | \$105 |
| File Cabinet (2) | \$225 |
| Telephone | \$225 |
| Laptop w/ Docking Station | \$960 |
| PC Software | \$215 |
| | \$2,885 |
| | |
| | |

| Detail for Projections | |
|--|--|
| On-Going Costs - Trial & Appellate Divisons | |
| | |
| Attama | |
| <u>Attorneys</u> | |
| Travel @ \$250 per month | \$3,000 |
| Office | \$500 |
| Rent | \$1,900 |
| Phone & Network Communications | <u>\$1,200</u> |
| | \$6,600 |
| | |
| Legal Assistants/Investigators | |
| Travel @ \$125 per month | \$1,500 |
| Office | \$175 |
| Rent | \$1,900 |
| Phone & Network Communications | \$1,200 |
| | \$4,775 |
| | |
| Legal Assistants/Investigators Travel @ \$125 per month Office Rent | \$6,600 \$1,500 \$175 \$1,900 <u>\$1,200</u> |

DECISION ITEM DETAIL

| Budget Unit | FY 2016 | FY 2016 | FY 2017 | FY 2017 | FY 2018 | FY 2018 | FY 2018 | FY 2018 | |
|-------------------------------------|---------|---------|---------|---------|--------------|----------|----------------|----------------|--|
| Decision Item | ACTUAL | ACTUAL | BUDGET | BUDGET | DEPT REQ | DEPT REQ | GOV REC | GOV REC | |
| Budget Object Class | DOLLAR | FTE | DOLLAR | FTE | DOLLAR | FTE | DOLLAR | FTE | |
| OFFICE OF THE DIRECTOR | | | | | | | | | |
| Constitutionally Mandated - 1151001 | | | | | | | | | |
| SECRETARY | C | 0.00 | 0 | 0.00 | 2,655,744 | 104.00 | 0 | 0.00 | |
| ASSISTANT PUBLIC DEFENDER | (| 0.00 | 0 | 0.00 | 16,208,076 | 311.00 | 0 | 0.00 | |
| TOTAL - PS | C | 0.00 | 0 | 0.00 | 18,863,820 | 415.00 | 0 | 0.00 | |
| TRAVEL, IN-STATE | C | 0.00 | 0 | 0.00 | 1,089,000 | 0.00 | 0 | 0.00 | |
| SUPPLIES | C | 0.00 | 0 | 0.00 | 173,700 | 0.00 | 0 | 0.00 | |
| COMMUNICATION SERV & SUPP | C | 0.00 | 0 | 0.00 | 498,000 | 0.00 | 0 | 0.00 | |
| PROFESSIONAL SERVICES | C | 0.00 | 0 | 0.00 | 1,338,618 | 0.00 | 0 | 0.00 | |
| COMPUTER EQUIPMENT | C | 0.00 | 0 | 0.00 | 487,625 | 0.00 | 0 | 0.00 | |
| OFFICE EQUIPMENT | C | 0.00 | 0 | 0.00 | 560,715 | 0.00 | 0 | 0.00 | |
| OTHER EQUIPMENT | C | 0.00 | 0 | 0.00 | 139,605 | 0.00 | 0 | 0.00 | |
| BUILDING LEASE PAYMENTS | C | 0.00 | 0 | 0.00 | 788,500 | 0.00 | 0 | 0.00 | |
| TOTAL - EE | C | 0.00 | 0 | 0.00 | 5,075,763 | 0.00 | 0 | 0.00 | |
| GRAND TOTAL | \$0 | 0.00 | \$0 | 0.00 | \$23,939,583 | 415.00 | \$0 | 0.00 | |
| GENERAL REVENUE | \$0 | 0.00 | \$0 | 0.00 | \$23,939,583 | 415.00 | | 0.00 | |
| FEDERAL FUNDS | \$0 | 0.00 | \$0 | 0.00 | \$0 | 0.00 | | 0.00 | |
| OTHER FUNDS | \$0 | 0.00 | \$0 | 0.00 | \$0 | 0.00 | | 0.00 | |

| NEW DECISION ITEM | : VV | ᄱ | CIO | IUN | | .IVI |
|--------------------------|------|---|-----|-----|--|------|
|--------------------------|------|---|-----|-----|--|------|

OF

5

RANK:

| Department: | Office of the S | tate Public D | efender | | | Budget Unit | 15111C | | | | |
|--------------|---|---------------|------------|-------------|----------------|---------------|------------------------------------|-------------|----------------|----------|-----|
| Division: | Public Defender - Legal Services Comprehensive Compensation Structure | | | | 9 | | | | | | |
| DI Name: | | | | DI# 1151002 | HB Section | 12.400 | | | | | |
| 1. AMOUNT (| OF REQUEST | | | | | | | | | | _ |
| | FY | 2018 Budget | Request | | | | FY 2018 G | overnor's F | Recommenda | ation | |
| | GR | Federal | Other | Total | E | | | ederal | Other | | Е |
| PS | 728,805 | 0 | 0 | 728,805 | | PS | 0 | 0 | 0 | 0 | |
| EE | 0 | 0 | 0 | 0 | | EE | 0 | 0 | 0 | 0 | |
| PSD | 0 | 0 | 0 | 0 | | PSD | 0 | 0 | 0 | 0 | |
| TRF | 0 | 0 | 0 | 0 | | TRF _ | 0 | 0 | 0 | 0 | |
| Total = | 728,805 | 0 | 0 | 728,805 | | Total = | 0 | 0 | 0 | 0 | : |
| FTE | 0.00 | 0.00 | 0.00 | 0.00 | | FTE | 0.00 | 0.00 | 0.00 | 0.00 | |
| Est. Fringe | 198,964 | 0 | 0 | 198,964 | | Est. Fringe | 0 | 0 | 0 | 0 | 1 |
| • | budgeted in Housetly to MoDOT, Hi | • | | • | | _ | budgeted in Ho ctly to MoDOT, F | | • | _ | |
| Other Funds: | | | | | | Other Funds: | | | | | |
| 2. THIS REQU | JEST CAN BE CA | ATEGORIZED | AS: | | | | | | | | |
| N | lew Legislation | | | | New Program | | | Fu | and Switch | | |
| F | ederal Mandate | | _ | | Program Expai | nsion | <u></u> | Co | ost to Continu | ie | |
| G | R Pick-Up | | | | Space Reques | t | | Ed | quipment Rep | lacement | |
| X P | ay Plan | | _ | | Other: | | | | | | |
| 3. WHY IS TH | IIS FUNDING NE | EDED? PRO | VIDE AN EX | PLANATION | N FOR ITEMS CI | HECKED IN #2. | INCLUDE THE | FEDERAL (| OR STATE S | TATUTORY | Y C |
| CONCTITUTIO | ONAL AUTHORIZ | ATION FOR | THIS DDAG | O A M | | | | | | | |

representation, especially in light of the fact that it is operating at less than one half the attorneys and one quarter the support staff needed for its caseload. Further, MSPD must be able to retain the employees it does have in order to avoid the backload that occurs to the existing high caseloads when attorneys move on to other jobs.

| NEW DECISION ITEM | | DEC | 7121 | ON | |
|--------------------------|--|-----|------|----|--|
|--------------------------|--|-----|------|----|--|

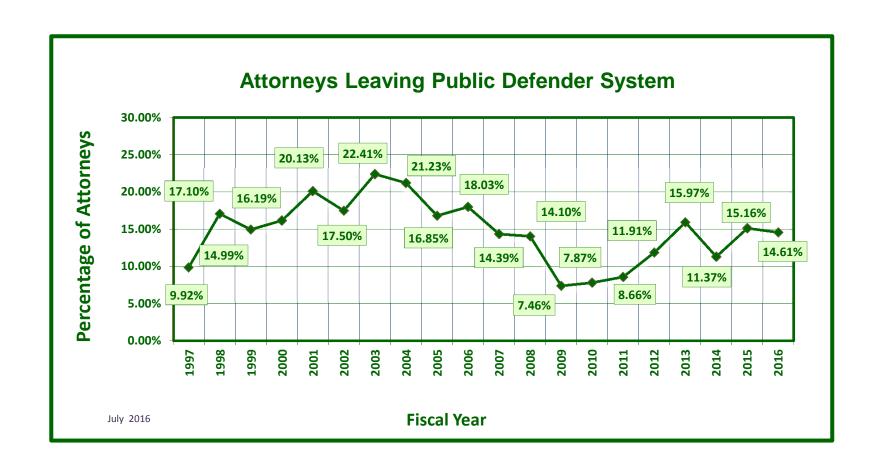
| RANK: | 5 | OF | 5 | |
|-------|---|----|---|---|
| | | _ | | - |

| | epartment: C |
|---|--------------|
| Division: Public Defender - Legal Services | ivision: P |
| DI Name: Comprehensive Compensation Structure DI# 1151002 HB Section 12.400 | I Name: C |

4. DESCRIBE THE DETAILED ASSUMPTIONS USED TO DERIVE THE SPECIFIC REQUESTED AMOUNT. (How did you determine that the requested number of FTE were appropriate? From what source or standard did you derive the requested levels of funding? Were alternatives such as outsourcing or automation considered? If based on new legislation, does request tie to TAFP fiscal note? If not, explain why. Detail which portions of the request are one-times and how those amounts were calculated.)

Without moving somewhat closer in salary parity to prosecuting attorneys, MSPD cannot recruit or retain employees. The resulting revolving door, as evidenced by our increasingly high turnover rate, which increased from 11.37 % in 2014 to 15.16% in 2015. The rate remains at an unacceptable 14.61%, which makes it more likely that innocent persons will be incarcerated, that clients will languish in jail waiting until someone can get to their cases, and that non-violent offenders will be unnecessarily sent to prison, all at an extraordinarily high cost to Missouri's citizens, a much higher cost than what it would take to provide salary parity and greater retention for our employees. Every time an attorney leaves, his or her cases are reassigned and an already overloaded attorney adds the case to his or her existing backlog. With MSPD operating at one quarter the support staff needed, it also is critical that MSPD is able to retain the existing investigators, paralegals, legal assistants, mitigation specialists, and other clerical staff.

A comprehensive compensation structure, with some minor adjustments to existing salaries, will provide the needed promotion tracks to retain attorneys throughout their career.



| Division: Public Defender - Lega | | | | | | | | | | |
|-----------------------------------|------------------|------------|---------------|------------|-------------|------------|----------|----------|----------|---|
| DI Name: Comprehensive Comp | ensation Structu | ire | DI# 1151002 | HB Section | 12.400 | | | | | |
| 5. BREAK DOWN THE REQUEST BY | BUDGET OBJEC | T CLASS, J | OB CLASS, AND | FUND SOUR | CE. IDENTIF | Y ONE-TIME | COSTS. | | | |
| | Dept Req | Dept Req | Dept Req | Dept Req | Dept Req | Dept Req | Dept Req | Dept Req | Dept Req | |
| | GR | GR | FED | FED | OTHER | OTHER | TOTAL | TOTAL | One-Time | |
| Budget Object Class/Job Class | DOLLARS | FTE | DOLLARS | FTE | DOLLARS | FTE | DOLLARS | FTE | DOLLARS | Е |
| Assistant Public Defenders/C00400 | 564,905 | | | | | | 564,905 | | | |
| District Defenders/C00460 | 163,900 | | | | | | 163,900 | 0.0 | | |
| Total PS | 728,805 | 0.0 | 0 | 0.0 | 0 | 0.0 | • | 0.0 | 0 | |
| | | | | | | | 0 | | | |
| | | | | | | | 0 | | | |
| | | | | | | | 0 | | | |
| Total EE | 0 | | 0 | | 0 | • | 0 | | 0 | |
| Program Distributions | | | | | | | 0 | | | |
| Total PSD | 0 | | 0 | • | 0 | | 0 | | 0 | |
| Transfers | | | | | | | | | | |
| Total TRF | 0 | | 0 | • | 0 | • | 0 | | 0 | |
| Grand Total | 728,805 | 0.0 | 0 | 0.0 | 0 | 0.0 | 728,805 | 0.0 | 0 | |

 NEW DECISION ITEM

 RANK:
 5
 OF
 5

| Department: | Office of the State Pub | | | | Budget Unit | 15111C | | | | | |
|------------------------------------|-------------------------|--------------------------|----------------------|---------------------------|-----------------------|-----------------------------|-------------------------|-----------------------------|-------------------------|--------------------------------|---|
| Division: | Public Defender - Lega | | | | | | | | | | |
| DI Name: | Comprehensive Compo | ensation Structu | ire | DI# 1151002 | HB Section | 12.400 | | | | | |
| Budget Objec | rt Class/Job Class | Gov Rec GR DOLLARS | Gov Rec GR FTE | Gov Rec FED DOLLARS | Gov Rec FED FTE | Gov Rec OTHER DOLLARS | Gov Rec OTHER FTE | Gov Rec TOTAL DOLLARS | Gov Rec TOTAL FTE | Gov Rec One-Time DOLLARS | E |
| <u> </u> | | | | | | | | 0 | 0.0 | | |
| Total PS | | 0 | 0.0 | (| 0.0 | 0 | 0.0 | 0 0 | 0.0 | | |
| | | | | | | | | 0 0 | | | |
| Total EE | | 0 | | | , | 0 | | 0 0 | | 0 | |
| Program Distri Total PSD | butions | 0 | | | , | 0 | | 0 0 | | 0 | |
| Transfers Total TRF | | 0 | | |) | 0 | | 0 | | 0 | |
| Grand Total | | 0 | 0.0 | | 0.0 | 0 | 0.0 | 0 | 0.0 | 0 | |

| Assistant Public Defenders | | | | | | | | | |
|-------------------------------|---------------------|----------------------|-----------------|--------------------|---------------------|--|--|--|--|
| Job Title | Current # of FTE | Proposed # of FTE | FY17 Salary | Proposed Salary | Cost | | | | |
| Assistant Dublis Defendent | F0.00 | | 620.700 | | ć2 202 0C4 | | | | |
| Assistant Public Defender I | 58.00 | | \$39,708 | | \$2,303,064 | | | | |
| Assistant Public Defender I | | 58.00 | | \$42,708 | <u>\$2,477,064</u> | | | | |
| ļ | Assistant Pub | olic Defender | I Salary Adjus | tment Cost | \$174,000 | | | | |
| Assistant Public Defender II | 95.00 | | \$46,992 | | <u>\$4,464,240</u> | | | | |
| Assistant Public Defender II | | 95.00 | | \$48,156 | \$4,574,820 | | | | |
| А | ssistant Pub | lic Defender I | II Salary Adjus | tment Cost | \$110,580 | | | | |
| | | | | | | | | | |
| Assistant Public Defender III | 56.00 | | \$52,116 | | <u>\$2,918,496</u> | | | | |
| Assistant Public Defender III | | 56.00 | | \$54,288 | \$3,040,128 | | | | |
| As | sistant Publ | ic Defender II | II Salary Adjus | tment Cost | <u>\$121,632</u> | | | | |
| | | | | | | | | | |
| Assistant Public Defender IV | 115.50 | | \$63,912 | | <u>\$7,381,836</u> | | | | |
| Assistant Public Defender IV | | 40.50 | | \$62,664 | \$2,537,892 | | | | |
| As | sistant Publ | ic Defender I\ | / Salary Adjus | tment Cost | <u>-\$4,843,944</u> | | | | |
| | | | | | | | | | |
| Assistant Public Defender V | 0.00 | | \$0 | | <u>\$0</u> | | | | |
| Assistant Public Defender V | | 60.00 | | \$65,364 | \$3,921,840 | | | | |
| Α | ssistant Pub | lic Defender \ | / Salary Adjus | tment Cost | <u>\$3,921,840</u> | | | | |
| | 0.00 | | 4.0 | | *- | | | | |
| Assistant Public Defender VI | 0.00 | | \$0 | | <u>\$0</u> | | | | |
| Assistant Public Defender VI | | 15.00 | | \$71,100 | \$1,066,500 | | | | |
| As | sistant Publ | ic Defender V | 'I Salary Adjus | tment Cost | <u>\$1,066,500</u> | | | | |
| Takal ETE | 224.50 | | Tatal David | | ¢550,600 | | | | |
| Total FTE | 324.50 | | Total Decisio | n Item Cost | \$550,608 | | | | |

District Defenders Deputy District Defenders

| Job Title | Current # of FTE | Proposed # of FTE | Average FY17 Salary | Proposed Salary | Cost |
|------------------------------|---------------------|----------------------|---------------------------|--------------------|--------------------|
| | | | | | |
| Deputy District Defender | 11.00 | | \$69,605 | | <u>\$765,655</u> |
| Deputy District Defender I | | 4.00 | | \$68,160 | \$272,640 |
| Deputy District Defender II | | 4.00 | | \$71,100 | \$284,400 |
| Deputy District Defender III | | 3.00 | | \$74,304 | \$222,912 |
| | | 11.00 | | | <u>\$779,952</u> |
| | Deputy Dist | <u>\$14,297</u> | | | |
| | | | | | |
| | | | | | |
| District Defender | 43.00 | | \$74,600 | | <u>\$3,207,800</u> |
| District Defender I | | 20.00 | | \$74,304 | \$1,486,080 |
| District Defender II | | 19.00 | | \$81,036 | \$1,539,684 |
| District Defender III | | 4.00 | | \$86,484 | <u>\$345,936</u> |
| | | | | | <u>\$3,371,700</u> |
| | Dis | trict Defende | r Salary Adjus | tment Cost | <u>\$163,900</u> |
| | | | | | |
| Total FTE | 54.00 | | Decisio | n Item Cost | \$178,197 |

DECISION ITEM DETAIL

| Budget Unit | FY 2016 | FY 2016 | FY 2017 | FY 2017 | FY 2018 | FY 2018 | FY 2018 | FY 2018 | |
|--------------------------------------|---------|---------|---------|---------|-----------|----------|-------------------|----------------|--|
| Decision Item | ACTUAL | ACTUAL | BUDGET | BUDGET | DEPT REQ | DEPT REQ | GOV REC DOLLAR | GOV REC | |
| Budget Object Class | DOLLAR | FTE | DOLLAR | FTE | DOLLAR | FTE | | FTE | |
| OFFICE OF THE DIRECTOR | | | | | | | | | |
| Comprehensive Compensation - 1151002 | | | | | | | | | |
| ASSISTANT PUBLIC DEFENDER | C | 0.00 | 0 | 0.00 | 564,905 | 0.00 | 0 | 0.00 | |
| DISTRICT DEFENDER | C | 0.00 | 0 | 0.00 | 163,900 | 0.00 | 0 | 0.00 | |
| TOTAL - PS | 0 | 0.00 | 0 | 0.00 | 728,805 | 0.00 | 0 | 0.00 | |
| GRAND TOTAL | \$0 | 0.00 | \$0 | 0.00 | \$728,805 | 0.00 | \$0 | 0.00 | |
| GENERAL REVENUE | \$0 | 0.00 | \$0 | 0.00 | \$728,805 | 0.00 | | 0.00 | |
| FEDERAL FUNDS | \$0 | 0.00 | \$0 | 0.00 | \$0 | 0.00 | | 0.00 | |
| OTHER FUNDS | \$0 | 0.00 | \$0 | 0.00 | \$0 | 0.00 | | 0.00 | |

| | NEW | DECISION | ITEN |
|-------|-----|----------|------|
| RANK: | : | 5 | |

| Department: | partment: Office of the State Public Defender | | | | Budget Unit | 15111C | | | | |
|------------------------|---|-----------------------------|----------------|------------|------------------|---------------------------------------|-----------------|-----------------|-----------------|--|
| Division: | Public Defender | | | | · · | | | | | |
| DI Name: | Juvenile Advoca | acy Offices | | DI# 115100 | HB Section | 12.400 | | | | |
| 1. AMOUNT | OF REQUEST | | | | | | | | | |
| FY 2018 Budget Request | | | | | FY 2018 | 8 Governor's | Recommend | dation | | |
| | GR | Federal | Other | Total | | GR | Federal | Other | Total E | |
| PS | 881,766 | 0 | 0 | 881,766 | PS | 0 | 0 | 0 | 0 | |
| EE | 173,985 | 0 | 0 | 173,985 | EE | 0 | 0 | 0 | 0 | |
| PSD | 0 | 0 | 0 | 0 | PSD | 0 | 0 | 0 | 0 | |
| TRF | 0 | 0 | 0 | 0 | TRF | 0 | 0 | 0 | 0 | |
| Total | 1,055,751 | 0 | 0 | 1,055,751 | Total | 0 | 0 | 0 | 0 | |
| FTE | 19.50 | 0.00 | 0.00 | 2.00 | FTE | 0.00 | 0.00 | 0.00 | 0.00 | |
| Est. Fringe | 441,728 | 0 | 0 | 441,728 | Est. Fringe | 0 | 0 | 0 | 0 | |
| | s budgeted in Hou | se Bill 5 exce _l | ot for certain | fringes | | es budgeted in l | House Bill 5 ex | xcept for certa | ain fringes | |
| budgeted dire | ectly to MoDOT, H | ighway Patrol, | and Conser | vation. | budgeted dir | rectly to MoDOT | Г, Highway Pa | trol, and Con | servation. | |
| Other Funds: | : | | | | Other Funds | : | | | | |
| 2. THIS REQ | UEST CAN BE CA | ATEGORIZED | AS: | | | | | | | |
| ĺ | New Legislation | | | X | w Program | | F | Fund Switch | | |
| | Federal Mandate | | - | | gram Expansion | Cost to Continue | | | | |
| | GR Pick-Up | | - | | ace Request | · · · · · · · · · · · · · · · · · · · | | | | |
| | Pay Plan | | _ | | ner: | - | | | | |
| | | | | | | | | | | |
| | | | | | OR ITEMS CHECKED | IN #2. INCLUE | E THE FEDE | RAL OR STA | ATE STATUTORY C | |
| CONCTITUT | IONAL AUTHORIZ | ZATION FOR | THIS PROG | RAM. | | | | | | |

part of a national strategy to review state juvenile indigent defense delivery systems and to evaluate how effectively attorneys in juvenile court are fulfilling their

constitutional and statutory obligations to their clients.

NEW DECISION ITEM

| RANK: | 5 | OF | 5 |
|-------|---|----|---|
| | | | |

| Department | : Office of the State Public Defender | | Budget Unit | 15111C |
|------------|---------------------------------------|-------------|-------------|--------|
| Division: | Public Defender - Legal Services | _ | | |
| DI Name: | Juvenile Advocacy Offices | DI# 1151003 | HB Section | 12.400 |
| | | | | |

The study concluded that "Missouri's indigent defense system is in crisis and has endured at least two decades of crushing caseloads and inadequate resources to provide its mandated services," and little to no attention has been paid to what this crisis has meant to poor children accused of a criminal offense. Specifically, it found that:

"children facing criminal or status offenses in Missouri's juvenile justice system frequently do so without the benefit of counsel or without adequate representation through all critical stages. There are significant gaps in both access to and quality of representation provided to youth that fall well below the standards established by the Institute of Judicial Administration and American Bar Association's Juvenile Justice Standards, the ABA Rules of Professional Conduct, the Ten Core Principles for Juvenile Indigent Defense established by NJDC and NJDS's newly release National Juvenile Defense Standards. Justice is often rationed to juveniles in Missouri for a variety of reasons, not the least of which is the crisis in the public defender system...."

| NEW DECISION IT | ЕΜ |
|-----------------|----|
|-----------------|----|

RANK.

| | | | <u> </u> | | | |
|-------------|-------------------------------------|-------------|-------------|--------|---|---|
| Department: | Office of the State Public Defender | | Budget Unit | 15111C | - | - |
| Division: | Public Defender - Legal Services | | _ | | | |
| DI Name: | Juvenile Advocacy Offices | DI# 1151003 | HB Section | 12.400 | | |

4. DESCRIBE THE DETAILED ASSUMPTIONS USED TO DERIVE THE SPECIFIC REQUESTED AMOUNT. (How did you determine that the requested number of FTE were appropriate? From what source or standard did you derive the requested levels of funding? Were alternatives such as outsourcing or automation considered? If based on new legislation, does request tie to TAFP fiscal note? If not, explain why. Detail which portions of the request are one-times and how those amounts were calculated.)

Utilizing data provided from the Office of the State Court's Administrator, there were 14,342 formal juvenile cases filed statewide in 2012 (the last year that OSCA has provided MSPD with numbers), of which 7,836 were abuse/neglect cases, leaving 6,506 juvenile cases where the juvenile was entitled to an attorney. Of the 6,506 juveniles, only 13% were actually represented by private counsel. That leaves 5,660 juvenile cases where the juvenile needed a public defender. However, in that same year, MSPD provided representation in just 1,923 juvenile cases.

As a result of this finding, the Missouri Juvenile Justice Association is seeking a rule or statutory change to prohibit the waiver of counsel by juveniles (this need has become even more so given the Department of Justice's findings in its recent report on St. Louis County). In the meantime, they have asked MSPD to pursue the reinstatement of the two Juvenile Advocacy Units, one in the Kansas City area and one in the greater St. Louis area. (MSPD previously had these units, but had to relinquish them when trial division caseloads became too high and no additional personnel were forthcoming.)

These specialized units not only better serve juvenile clients, they also provide a resource and expertise for those providing juvenile representation throughout the state. This will become even more essential if waiver of counsel in these cases is eliminated and more public defenders and inexperienced private attorneys are appointed to provide juvenile defense representation.

MSPD is requesting juvenile attorney staffing at the recommended RubinBrown workload standards. MSPD is also seeking one additional attorney in each office to represent juveniles certified to stand trial as an adult and to serve as a statewide juvenile resource attorney to assist local offices across the rest of the state.

NEW DECISION ITEM

RANK: ____5 OF ___5

Department: Office of the State Public Defender Budget Unit 15111C

Division: Public Defender - Legal Services

DI Name: Juvenile Advocacy Offices DI# 1151003 HB Section 12.400

| Budget Object Class/Job Class | Dept Req GR DOLLARS | Dept Req GR FTE | Dept Req FED DOLLARS | Dept Req FED FTE | Dept Req OTHER DOLLARS | Dept Req OTHER FTE | Dept Req TOTAL DOLLARS | Dept Req TOTAL FTE | Dept Req One-Time DOLLARS | E |
|----------------------------------|---------------------------|-----------------------|----------------------------|------------------------|------------------------------|--------------------------|------------------------------|--------------------------|---------------------------------|---|
| duget Object Class/30b Class | DOLLARS | - 115 | DOLLARS | 116 | DOLLARS | 116 | 0 | 116 | DOLLARS | |
| District Defender/C00460 | 145,056 | 2.0 | | | | | 145,056 | | | |
| Assistant Public Defender/C00400 | 495,102 | 9.5 | | | | | 495,102 | | | |
| Legal Assistants/C00200 | 51,072 | 2.0 | | | | | 51,072 | | | |
| Mitigation Specialist/C00350 | 73,848 | 2.0 | | | | | 73,848 | | | |
| Investigator/C00300 | 61152 | 2.0 | | | | | 61,152 | | | |
| Secretary/C00200 | 55,536 | 2.0 | | | | | 55,536 | 2.0 | | |
| otal PS | 881,766 | 19.5 | 0 | 0.0 | 0 | 0.0 | 881,766 | 2.0 | 0 | |
| Travel/140 | 45,720 | | | | | | 45,720 | | | |
| Supplies/190 | 9,100 | | | | | | 9,100 | | | |
| Rent/680 | 91,250 | | | | | | 91,250 | | | |
| Phones & Network Costs/340 | 12,915 | | | | | | 12,915 | | | |
| Professional Costs/400 | 15,000 | | | | | | 15,000 | | | |
| otal EE | 119,165 | | 0 | | 0 | | 173,985 | | 0 | |
| Program Distributions | | | | | | | 0 | | | |
| otal PSD | 0 | • | 0 | | 0 | | 0 | • | 0 | |
| ransfers | | | | | | | | | | |
| otal TRF | 0 | • | 0 | | 0 | | 0 | • | 0 | |
| rand Total | 1,000,931 | 19.5 | 0 | 0.0 | 0 | 0.0 | 1,055,751 | 2.0 | 0 | |

NEW DECISION ITEM
RANK: 5 OF 5

| Department: Office of the State Public D | efender | | | Budget Unit | 15111C | | | | | |
|--|---------|-------------|---------|--------------------|---------|---------|----------|---------|----------|---|
| Division: Public Defender - Legal Ser | vices | | | | | | | | | |
| DI Name: Juvenile Advocacy Offices | | DI# 1151003 | 3 | HB Section | 12.400 | | | | | ļ |
| | Gov Rec | Gov Rec | Gov Rec | Gov Rec | Gov Rec | Gov Rec | Gov Rec | Gov Rec | Gov Rec | ļ |
| | GR | GR | FED | FED | OTHER | OTHER | TOTAL | TOTAL | One-Time | ļ |
| Budget Object Class/Job Class | DOLLARS | FTE | DOLLARS | FTE | DOLLARS | FTE | DOLLARS | FTE | DOLLARS | E |
| District Defender/C00460 | | | | | | | 0 | 0.0 | | |
| Assistant Public Defender/C00400 | | | | | | | 0 | 0.0 | | ļ |
| Mitigation Specialist/C00350 | | | | | | | 0 | 0.0 | | ļ |
| Investigator/C00300 | | | | | | | 0 | 0.0 | | |
| Secretary/C00200 | | | | | | | 0 | 0.0 | | |
| Total PS | 0 | 0.0 | 0 | 0.0 | 0 | 0.0 | | 0.0 | | |
| | | | | | | | | | | ļ |
| | | | | | | | | | | ļ |
| | | | | | | | 0 | | | ļ |
| | | | | | | | 0 | | | |
| | | | | | | | 0 | | | |
| | | | | | | | 0 | | | |
| Total EE | 0 | | 0 | | 0 | | 0 | | 0 | |
| Program Distributions | | | | | | | 0 | | | ļ |
| Total PSD | | • | 0 | | | | <u>0</u> | | 0 | |
| Total 1 0D | Ū | | J | | · · | | v | | Ū | ļ |
| Transfers | | | | | | | | | | ļ |
| Total TRF | 0 | • | 0 | | 0 | | 0 | | 0 | |
| | | | | | | | | | | |
| Grand Total | 0 | 0.0 | 0 | 0.0 | 0 | 0.0 | 0 | 0.0 | 0 | |
| | | | | | | | | | | |
| | | | | | | | | | | ļ |
| | | | | | | | | | | |
| | | | | | | | | | | |

| | i State Publi /ENILE CASE | | | |
|--|------------------------------|-----------------|-----------------|-----------------|
| ST. LOUIS AREA - FY2016 Actual Juvenil | e Cases Handled | | | |
| | | | | |
| St. Louis City | 300 | | | |
| St. Louis County | 314 | | | |
| St. Charles | <u>59</u> | | | |
| Total Number of Cases | 673 | | | |
| * RubinBrown/ABA Hours | 19.50 | | *Does Not | Include Travel |
| Hours Required | 13,123.50 | | or Co | ourt Time |
| / Hours per Attorney Per Year | 2,080.00 | | | |
| · · · · · · · · · · · · · · · · · · · | 6.31 | | | |
| | | | | |
| Statewide Juvenile Resource Attorney | 1.00 | | | |
| Total Attorneys Requested | 7.31 | (Round to 7.50) | | |
| | | | | |
| Job Titles | <u>FTE</u> | <u>Salary</u> | <u>Cost</u> | |
| District Defender | 1.00 | \$72,528 | \$72,528 | |
| Assistant Public Defenders III | 6.50 | \$52,116 | \$338,754 | |
| Juvenile Dispositional Specialist | 1.00 | \$36,924 | \$36,924 | |
| Legal Assistant | 1.00 | \$25,536 | \$25,536 | |
| Investigator | 1.00 | \$30,576 | \$30,576 | |
| Secretary | <u>1.00</u> | \$27,768 | <u>\$27,768</u> | |
| TOTAL PERSONAL SERVICE | 11.50 | | | \$532,086 |
| | | | | |
| Travel & Parking | | | | |
| \$95/ mo * 12 * 12 = Parking | | | \$13,680 | |
| \$200/ mo * 12 * 8.50 = Mileage | | | \$16,800 | |
| Supplies | | | \$3,000 | |
| Professional | | | \$7,500 | |
| Telephone \$90 * 11.50 | | | \$1,035 | |
| Network Costs \$450 * 12 months | | | \$5,400 | |
| Postage \$300 * 12 months | | | \$2,400 | |
| Building Costs | | | <u>\$48,750</u> | |
| TOTAL EXPENSE & EQUIPMENT | | | | <u>\$98,565</u> |
| TOTAL COSTS ST. LOUIS AREA | | | | \$630,651 |

| | ri State Publi VENILE CASE | | | |
|---|-------------------------------|--------------|-----------------|-----------------|
| JACKSON COUNTY - FY2016 Actual Ju | uvenile Cases Hand | led | | |
| | | | | |
| Jackson County | 228.00 | | | |
| * RubinBrown/ABA Hours | <u>19.50</u> | | *Does Not | Include Travel |
| Hours Required | 4446.00 | | or Co | ourt Time |
| / Hours per Attorney Per Year | <u>2080.00</u> | | | |
| | 2.14 | | | |
| | 1.00 | | | |
| Statewide Juvenile Resource Attorney | 1.00 | | | |
| Total Attorneys Requested | 3.14 | (Round to 4) | | |
| Job Titles | FTE | Salary | Cost | |
| District Defender | 1.00 | \$72,528 | \$72,528 | |
| Assistant Public Defenders III | 3.00 | \$52,116 | \$156,348 | |
| Juvenile Dispositional Specialist | 1.00 | \$36,924 | \$36,924 | |
| Legal Assistant | 1.00 | \$25,536 | \$25,536 | |
| Investigator | 1.00 | \$30,576 | \$30,576 | |
| Secretary | 1.00 | \$27,768 | <u>\$27,768</u> | |
| TOTAL PERSONAL SERVICE | 8.00 | | | \$349,680 |
| Travel & Parking | | | | |
| \$65/ mo *12*8 = Parking | | | \$6,240 | |
| \$125/ mo *12*6 = Mileage | | | \$9,000 | |
| Supplies | | | \$2,500 | |
| Professional | | | \$7,500 | |
| Telephone \$90 *12 | | | \$1,080 | |
| Network Costs \$450 * 12 | | | \$5,400 | |
| Postage \$100 * 12 | | _ | \$1,200 | _ |
| Building Costs | | | <u>\$42,500</u> | |
| TOTAL EXPENSE & EQUIPMENT | | | | <u>\$75,420</u> |
| TOTAL COSTS JACKSON COUNTY | | | | \$425,100 |
| TOTAL COSTS FOR EXISTING JUVEN ST. LOUIS AREA & JACKSON COUNT | | | | \$1,055,751 |

DECISION ITEM DETAIL

| Budget Unit | FY 2016 | FY 2016 | FY 2017 | FY 2017 | FY 2018 | FY 2018 | FY 2018 | FY 2018 |
|-----------------------------|---------|---------|---------|---------|-------------|----------|----------------|----------------|
| Decision Item | ACTUAL | ACTUAL | BUDGET | BUDGET | DEPT REQ | DEPT REQ | GOV REC | GOV REC |
| Budget Object Class | DOLLAR | FTE | DOLLAR | FTE | DOLLAR | FTE | DOLLAR | FTE |
| OFFICE OF THE DIRECTOR | | | | | | | | |
| Juvenile Advocacy - 1151003 | | | | | | | | |
| SECRETARY | (| 0.00 | 0 | 0.00 | 106,608 | 4.00 | 0 | 0.00 |
| INVESTIGATOR | (| 0.00 | 0 | 0.00 | 61,152 | 2.00 | 0 | 0.00 |
| MITIGATION SPECIALIST | (| 0.00 | 0 | 0.00 | 73,848 | 2.00 | 0 | 0.00 |
| ASSISTANT PUBLIC DEFENDER | (| 0.00 | 0 | 0.00 | 495,102 | 9.50 | 0 | 0.00 |
| DISTRICT DEFENDER | (| 0.00 | 0 | 0.00 | 145,056 | 2.00 | 0 | 0.00 |
| TOTAL - PS | (| 0.00 | 0 | 0.00 | 881,766 | 19.50 | 0 | 0.00 |
| TRAVEL, IN-STATE | (| 0.00 | 0 | 0.00 | 45,720 | 0.00 | 0 | 0.00 |
| SUPPLIES | (| 0.00 | 0 | 0.00 | 9,100 | 0.00 | 0 | 0.00 |
| COMMUNICATION SERV & SUPP | (| 0.00 | 0 | 0.00 | 12,915 | 0.00 | 0 | 0.00 |
| PROFESSIONAL SERVICES | (| 0.00 | 0 | 0.00 | 15,000 | 0.00 | 0 | 0.00 |
| BUILDING LEASE PAYMENTS | (| 0.00 | 0 | 0.00 | 91,250 | 0.00 | 0 | 0.00 |
| TOTAL - EE | (| 0.00 | 0 | 0.00 | 173,985 | 0.00 | 0 | 0.00 |
| GRAND TOTAL | \$0 | 0.00 | \$0 | 0.00 | \$1,055,751 | 19.50 | \$0 | 0.00 |
| GENERAL REVENUE | \$(| 0.00 | \$0 | 0.00 | \$1,055,751 | 19.50 | | 0.00 |
| FEDERAL FUNDS | \$0 | 0.00 | \$0 | 0.00 | \$0 | 0.00 | | 0.00 |
| OTHER FUNDS | \$0 | 0.00 | \$0 | 0.00 | \$0 | 0.00 | | 0.00 |

DECISION ITEM SUMMARY

| Budget Unit | | | | | | | | |
|--------------------------------|---------|----------|-----------|---------|-----------|----------|----------------|----------------|
| Decision Item | FY 2016 | FY 2016 | FY 2017 | FY 2017 | FY 2018 | FY 2018 | FY 2018 | FY 2018 |
| Budget Object Summary | ACTUAL | ACTUAL | BUDGET | BUDGET | DEPT REQ | DEPT REQ | GOV REC | GOV REC |
| Fund | DOLLAR | FTE | DOLLAR | FTE | DOLLAR | FTE | DOLLAR | FTE |
| GRANTS | | | | | | | | |
| CORE | | | | | | | | |
| PROGRAM-SPECIFIC | | | | | | | | |
| PUBLIC DEFENDER-FEDERAL & OTHR | | 0.00 | 125,000 | 0.00 | 125,000 | 0.00 | 125,000 | 0.00 |
| TOTAL - PD | | 0.00 | 125,000 | 0.00 | 125,000 | 0.00 | 125,000 | 0.00 |
| TOTAL | | 0.00 | 125,000 | 0.00 | 125,000 | 0.00 | 125,000 | 0.00 |
| GRAND TOTAL | | \$0 0.00 | \$125,000 | 0.00 | \$125,000 | 0.00 | \$125,000 | 0.00 |

| | | e Public Defer | | | Budget Unit | 15131C | | | |
|------------------------|--|------------------|---------------|----------------------|----------------------|------------------|-----------------|------------------|----------------|
| Division: | Public Defender - | Federal & Otl | her | | | | | | |
| Core: | Core Request | | | | HB Section | 12.400 | | | |
| 1. CORE FIN | ANCIAL SUMMARY | | | | | | | | |
| | F' | Y 2018 Budge | t Request | | | FY 2018 | Governor's R | ecommenda | tion |
| | GR | Federal | Other | Total E | | GR | Federal | Other | Total E |
| PS | 0 | 0 | 0 | 0 | PS | 0 | 0 | 0 | 0 |
| EE | 0 | 125,000 | 0 | 125,000 | EE | 0 | 125,000 | 0 | 125,000 |
| PSD | 0 | 0 | 0 | 0 | PSD | 0 | 0 | 0 | 0 |
| ΓRF | 0 | 0 | 0 | 0 | TRF | 0 | 0 | 0 | 0_ |
| Γotal | 0 | 125,000 | 0 | 125,000 | Total | 0 | 125,000 | 0 | 125,000 |
| TE. | 0.00 | 0.00 | 0.00 | 0.00 | FTE | 0.00 | 0.00 | 0.00 | 0.00 |
| Est. Fringe | 0 1 | 0 | 0 | 0 | Est. Fringe | 0 | 0 | 0 | 0 |
| | s budgeted in House E | • | • | | Note: Fringes b | · . | • | • | • |
| • | ctly to MoDOT, Highw | • | _ | | budgeted direct | | | | |
| zaagetea anee | say to mobor, riigiin | ray i atioi, and | Conscivatio | 11. | baagetea an eot | iy to wobor, r | ngriway r atro | , and conser | vation. |
| Other Funds: | | | | | Other Funds: | | | | |
| Julei Fullus. | | | | | | | | | |
| | ODIDTION | | | | | | | | |
| | CRIPTION | | | | | | | | |
| | CRIPTION | | | | | | | | |
| | CRIPTION | | | | | | | | |
| 2. CORE DES | | ave aponding | authority sho | uld fodoral or other | funda hacema availak | olo during Figor | J Voor 2019 to | accept in find | ling the State |
| 2. CORE DES Appropria | ntion is requested to h | ave spending | authority sho | uld federal or other | funds become availab | ole during Fisca | ıl Year 2018 to | o assist in find | ling the State |
| 2. CORE DES Appropria | | ave spending | authority sho | uld federal or other | funds become availab | ole during Fisca | ıl Year 2018 to | o assist in find | ling the State |
| 2. CORE DES Appropria | ntion is requested to h | ave spending | authority sho | uld federal or other | funds become availab | ble during Fisca | ıl Year 2018 to | assist in find | ling the State |
| 2. CORE DES Appropria | ntion is requested to h | ave spending | authority sho | uld federal or other | funds become availat | ole during Fisca | ıl Year 2018 to | assist in find | ling the State |
| 2. CORE DES Appropria | ntion is requested to h | ave spending | authority sho | uld federal or other | funds become availab | ole during Fisca | ıl Year 2018 to | assist in find | ling the State |
| Appropria Public De | ition is requested to h fender System | | · | | funds become availab | ole during Fisca | ıl Year 2018 to | assist in find | ling the State |
| Appropria Public De | ntion is requested to h | | · | | funds become availab | ole during Fisca | ıl Year 2018 to | assist in find | ling the State |
| Appropria Public De | ition is requested to h fender System | | · | | funds become availab | ole during Fisca | ıl Year 2018 to | assist in find | ling the State |
| Appropriate Public Def | ition is requested to h fender System | | · | | funds become availab | ole during Fisca | ıl Year 2018 to | assist in find | ling the State |
| Appropria Public De | ition is requested to h fender System | | · | | funds become availab | ole during Fisca | ıl Year 2018 to | assist in find | ling the State |

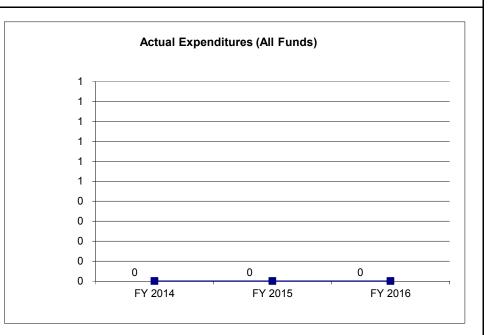
Department: Office of the State Public Defender Budget Unit 15131C

Division: Public Defender - Federal & Other

Core: Core Request HB Section 12.400

4. FINANCIAL HISTORY

| | FY 2014 Actual | FY 2015 Actual | FY 2016 Actual | FY 2017 Current Yr. |
|---------------------------------|-------------------|-------------------|-------------------|------------------------|
| | Actual | Aotuui | Aotuui | Garrent III. |
| Appropriation (All Funds) | 125,000 | 125,000 | 125,000 | 125,000 |
| Less Reverted (All Funds) | 0 | 0 | 0 | 0 |
| Less Restricted (All Funds) | 0 | 0 | 0 | 0 |
| Budget Authority (All Funds) | 125,000 | 125,000 | 125,000 | 125,000 |
| | | | | |
| Actual Expenditures (All Funds) | 0 | 0 | 0 | 0 |
| Unexpended (All Funds) | 125,000 | 125,000 | 125,000 | 125,000 |
| | | | | <u>;</u> |
| Unexpended, by Fund: | | | | |
| General Revenue | 0 | 0 | 0 | 0 |
| Federal | 0 | 0 | 0 | 0 |
| Other | 0 | 0 | 0 | 0 |
| | - | | | - |



Reverted includes the statutory three-percent reserve amount (when applicable).

Restricted includes any Governor's Expenditure Restrictions which remained at the end of the fiscal year (when applicable).

NOTES:

Approopriation is requested to have spending authority should federal or other funds become available during Fiscal Year 2018 to assist in funding the Missouri State Public Defender System.

Office of the State Public Defender **DECISION ITEM DETAIL Budget Unit** FY 2016 FY 2016 FY 2017 FY 2017 FY 2018 FY 2018 FY 2018 FY 2018 **ACTUAL Decision Item** ACTUAL **BUDGET BUDGET DEPT REQ DEPT REQ GOV REC GOV REC Budget Object Class** DOLLAR FTE **DOLLAR** FTE **DOLLAR FTE DOLLAR** FTE **GRANTS** CORE PROGRAM DISTRIBUTIONS 0 0.00 125,000 0.00 125,000 0.00 125,000 0.00 **TOTAL - PD** 125,000 0.00 125,000 0.00 125,000 0 0.00 0.00 **GRAND TOTAL** \$0 0.00 0.00 0.00 \$125,000 \$125,000 \$125,000 0.00 **GENERAL REVENUE** \$0 0.00 \$0 0.00 \$0 0.00 \$0 0.00 \$125,000 **FEDERAL FUNDS** \$0 0.00 0.00 \$125,000 0.00 \$125,000 0.00

\$0

0.00

\$0

0.00

\$0

0.00

OTHER FUNDS

\$0

0.00

| | | STATE OF MISSOUR | <u></u> | | |
|--|-------------------------------|-------------------------------|-------------------------------|--------------------------|----------------------------------|
| | | ID FINANCIAL SUMM | | | |
| DEPARTMENT: 151 - State Public Defence FUND NAME: Federal & Other FUND NUMBER: 0112 | | _ | | | |
| | Х | Federal Fund | | | |
| Statutory | Х | Administratively Create | d | Subject To Biennial S | weep |
| Constitutional | | Interest Deposited To F | und | Subject to Other Swe | eps (see Notes) |
| FUND OPERATIONS | FY 2016 ADJUSTED APPROP | FY 2016 ACTUAL SPENDING | FY 2017 ADJUSTED APPROP | FY 2018 REQUESTED | FY 2018 GOVERNOR RECOMMEND |
| BEGINNING CASH BALANCE | 0 | 0 | 0 | 0 | 0 |
| RECEIPTS: REVENUE (Cash Basis: July 1 - June 30) TRANSFERS IN TOTAL RECEIPTS | 0 0 0 | 0 0 0 | 0 0 | 0 0 0 | 0 0 |
| TOTAL RECEIPTS TOTAL RESOURCES AVAILABLE | 0 | 0 | 0 | 0 | 0 |
| APPROPRIATIONS (INCLUDES REAPPROF OPERATING APPROPS TRANSFER APPROPS CAPITAL IMPROVEMENTS APPROPS TOTAL APPROPRIATIONS BUDGET BALANCE UNEXPENDED APPROPRIATION * | 0 0 0 0 0 | 0 0 0 0 | 0 0 0 0 | 0 0 0 0 | 0 0 0 0 |
| OTHER ADJUSTMENTS ENDING CASH BALANCE | 0 | 0 | 0 | 0 | 0 |
| ENDING GAOTI BALANGE | | <u> </u> | | <u> </u> | |
| FUND OBLIGATIONS | | | | | |
| ENDING CASH BALANCE OTHER OBLIGATIONS OUTSTANDING PROJECTS CASH FLOW NEEDS TOTAL OTHER OBLIGATIONS | 0 0 0 0 | 0 0 0 0 | 0 0 0 0 | 0 0 0 | 0 0 0 |
| UNOBLIGATED CASH BALANCE | 0 | 0 | 0 | 0 | 0 |
| REVENUE SOURCE: Appropriation Fiscal Year 2018 to assit in funding the Stat | | MSPD to have spending a stem. | uthority should federa | al and/or funds become a | vailable during |
| FUND PURPOSE: To assist in fur | ding the State Public | Defender System. | | | |

DECISION ITEM SUMMARY

| omeo or the otate r abile belon | aoi | | | | | D _0 | | |
|---------------------------------|-------------|---------|-------------|---------|-------------|-------------|-------------|----------------|
| Budget Unit | | | | | | | | |
| Decision Item | FY 2016 | FY 2016 | FY 2017 | FY 2017 | FY 2018 | FY 2018 | FY 2018 | FY 2018 |
| Budget Object Summary | ACTUAL | ACTUAL | BUDGET | BUDGET | DEPT REQ | DEPT REQ | GOV REC | GOV REC |
| Fund | DOLLAR | FTE | DOLLAR | FTE | DOLLAR | FTE | DOLLAR | FTE |
| LEGAL DEFENSE & DEFENDER FUND | | | | | | | | |
| CORE | | | | | | | | |
| PERSONAL SERVICES | | | | | | | | |
| LEGAL DEFENSE AND DEFENDER | 132,536 | 1.90 | 135,187 | 2.00 | 135,187 | 2.00 | 135,187 | 2.00 |
| TOTAL - PS | 132,536 | 1.90 | 135,187 | 2.00 | 135,187 | 2.00 | 135,187 | 2.00 |
| EXPENSE & EQUIPMENT | | | | | | | | |
| LEGAL DEFENSE AND DEFENDER | 1,127,991 | 0.00 | 2,800,756 | 0.00 | 2,825,756 | 0.00 | 2,825,756 | 0.00 |
| TOTAL - EE | 1,127,991 | 0.00 | 2,800,756 | 0.00 | 2,825,756 | 0.00 | 2,825,756 | 0.00 |
| PROGRAM-SPECIFIC | | | | | | | | |
| LEGAL DEFENSE AND DEFENDER | 22,117 | 0.00 | 50,000 | 0.00 | 25,000 | 0.00 | 25,000 | 0.00 |
| TOTAL - PD | 22,117 | 0.00 | 50,000 | 0.00 | 25,000 | 0.00 | 25,000 | 0.00 |
| TOTAL | 1,282,644 | 1.90 | 2,985,943 | 2.00 | 2,985,943 | 2.00 | 2,985,943 | 2.00 |
| GRAND TOTAL | \$1,282,644 | 1.90 | \$2,985,943 | 2.00 | \$2,985,943 | 2.00 | \$2,985,943 | 2.00 |

| Department: | Office of the State Public Defender | Budget Unit | 15141C |
|--------------|---|-------------|-----------------------------------|
| Division: | Public Defender - Legal Defense & Defender Fund | | |
| Core: | Core Request - LDDF | HB Section | 12.400 |
| | | | |
| 1. CORE FINA | ANCIAL SUMMARY | | |
| | EV 2019 Budget Beguest | | EV 2019 Governor's Pasammandation |

| | FY 2 | 2018 Budge | et Request | | | | FY 2018 | Governor's l | Recommend | ation |
|----------------------|---------------------|---------------|-----------------|-----------|---|-------------------|---------------|----------------|-----------------|-----------|
| | GR | Federal | Other | Total | E | | GR | Federal | Other | Total |
| PS - | 0 | 0 | 135,187 | 135,187 | | PS | 0 | 0 | 135,187 | 135,187 |
| E | 0 | 0 | 2,825,756 | 2,825,756 | | EE | 0 | 0 | 2,825,756 | 2,825,756 |
| PSD | 0 | 0 | 25,000 | 25,000 | | PSD | 0 | 0 | 25,000 | 25,000 |
| TRF | 0 | 0 | 0 | 0 | | TRF | 0 | 0 | 0 | 0 |
| Total | 0 | 0 | 2,985,943 | 2,985,943 | = | Total | 0 | 0 | 2,985,943 | 2,985,943 |
| FTE | 0.00 | 0.00 | 0.00 | 0.00 | 1 | FTE | 0.00 | 0.00 | 0.00 | 0.00 |
| Est. Fringe | 0 | 0 | 36,906 | 36,906 | 1 | Est. Fringe | 0 | 0 | 36,906 | 36,906 |
| Note: Fringes bud | geted in House Bill | l 5 except fo | or certain frin | ges | 1 | Note: Fringes bu | udgeted in Ho | use Bill 5 exc | ept for certair | n fringes |
| budgeted directly to | MoDOT, Highwa | y Patrol, an | d Conservati | ion. | | budgeted directly | to MoDOT, F | lighway Patro | ol, and Conse | ervation. |

Other Funds: Other Funds:

2. CORE DESCRIPTION

As laws continue to change and staff continues to turnover, training of public defenders and their staff becomes even more critical. The funds in this appropriation are collected from the indigent accused and by statute are used at the discretion of the Director of the State Public Defender System for the operation of the department, including, but not limited to, training, Missouri Bar Dues, legal research, one-time equipment purchases and office moves.

3. PROGRAM LISTING (list programs included in this core funding)

There are no separate programs within this appropriation. Monies collected are utilized to assist in funding the State Public Defender System.

Department: Office of the State Public Defender

Budget Unit 15141C

Division:

Public Defender - Legal Defense & Defender Fund

Core:

Core Request - LDDF

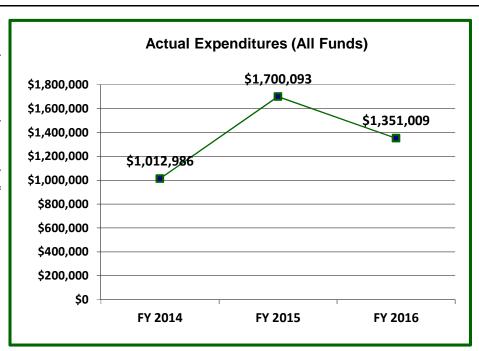
HB Section

12.400

4. FINANCIAL HISTORY

| | FY 2014 Actual | FY 2015 Actual | FY 2016 Actual | FY 2017 Current Yr. |
|---------------------------------|-------------------|-------------------|-------------------|------------------------|
| | | | | |
| Appropriation (All Funds) | 2,981,482 | 2,982,583 | 2,983,293 | 2,985,943 |
| Less Reverted (All Funds) | 0 | 0 | 0 | 0 |
| Less Restricted (All Funds) | 0 | 0 | 0 | 0 |
| Budget Authority (All Funds) | 2,981,482 | 2,982,583 | 2,983,293 | 2,985,943 |
| | | | | |
| Actual Expenditures (All Funds) | 1,012,986 | 1,700,093 | 1,351,009 | 0 |
| Unexpended (All Funds) | 1,968,496 | 1,282,490 | 1,632,284 | 2,985,943 |
| | | | | - |
| Unexpended, by Fund: | | | | |
| General Revenue | 0 | 0 | 0 | 0 |
| Federal | 0 | 0 | 0 | 0 |
| Other | 478,300 | 141,262 | 151,270 | 0 |

Note: Expended includes OA Transfers, HB 5.250 & Fringe Benefits



Reverted includes the statutory three-percent reserve amount (when applicable).

Restricted includes any Governor's Expenditure Restrictions which remained at the end of the fiscal year (when applicable).

MSPD can only expend what is collected up to the limits of the appropriation.

Last Lapse Date = June 30, 2015

Appropriation is requested to have spending authority should federal or other funds become available during Fiscal Year 2018 to assist in fund the State Public Defender System.

DECISION ITEM DETAIL

| Budget Unit | FY 2016 | FY 2016 | FY 2017 | FY 2017 | FY 2018 | FY 2018 | FY 2018 | FY 2018 |
|---------------------------------------|-------------|---------|-------------|---------|-------------|----------|-------------|----------------|
| Decision Item | ACTUAL | ACTUAL | BUDGET | BUDGET | DEPT REQ | DEPT REQ | GOV REC | GOV REC |
| Budget Object Class | DOLLAR | FTE | DOLLAR | FTE | DOLLAR | FTE | DOLLAR | FTE |
| LEGAL DEFENSE & DEFENDER FUND | | | | | | | | |
| CORE | | | | | | | | |
| DIVISION DIRECTOR | 87,878 | 0.90 | 94,985 | 1.00 | 94,985 | 1.00 | 94,985 | 1.00 |
| PROGRAM TECHNICIAN | 44,658 | 1.00 | 40,202 | 1.00 | 40,202 | 1.00 | 40,202 | 1.00 |
| TOTAL - PS | 132,536 | 1.90 | 135,187 | 2.00 | 135,187 | 2.00 | 135,187 | 2.00 |
| TRAVEL, IN-STATE | 310,412 | 0.00 | 908,256 | 0.00 | 800,756 | 0.00 | 800,756 | 0.00 |
| TRAVEL, OUT-OF-STATE | 60,109 | 0.00 | 75,000 | 0.00 | 75,000 | 0.00 | 75,000 | 0.00 |
| SUPPLIES | 121,671 | 0.00 | 95,000 | 0.00 | 130,000 | 0.00 | 130,000 | 0.00 |
| PROFESSIONAL DEVELOPMENT | 182,329 | 0.00 | 85,000 | 0.00 | 185,000 | 0.00 | 185,000 | 0.00 |
| COMMUNICATION SERV & SUPP | 0 | 0.00 | 60,000 | 0.00 | 160,000 | 0.00 | 160,000 | 0.00 |
| PROFESSIONAL SERVICES | 3,995 | 0.00 | 125,000 | 0.00 | 125,000 | 0.00 | 125,000 | 0.00 |
| M&R SERVICES | 263,281 | 0.00 | 225,000 | 0.00 | 375,000 | 0.00 | 375,000 | 0.00 |
| COMPUTER EQUIPMENT | 20,925 | 0.00 | 450,000 | 0.00 | 450,000 | 0.00 | 450,000 | 0.00 |
| OFFICE EQUIPMENT | 631 | 0.00 | 195,000 | 0.00 | 195,000 | 0.00 | 195,000 | 0.00 |
| OTHER EQUIPMENT | 0 | 0.00 | 275,000 | 0.00 | 75,000 | 0.00 | 75,000 | 0.00 |
| BUILDING LEASE PAYMENTS | 9,550 | 0.00 | 17,500 | 0.00 | 10,000 | 0.00 | 10,000 | 0.00 |
| EQUIPMENT RENTALS & LEASES | 44,094 | 0.00 | 40,000 | 0.00 | 45,000 | 0.00 | 45,000 | 0.00 |
| MISCELLANEOUS EXPENSES | 110,994 | 0.00 | 250,000 | 0.00 | 200,000 | 0.00 | 200,000 | 0.00 |
| TOTAL - EE | 1,127,991 | 0.00 | 2,800,756 | 0.00 | 2,825,756 | 0.00 | 2,825,756 | 0.00 |
| REFUNDS | 22,117 | 0.00 | 50,000 | 0.00 | 25,000 | 0.00 | 25,000 | 0.00 |
| TOTAL - PD | 22,117 | 0.00 | 50,000 | 0.00 | 25,000 | 0.00 | 25,000 | 0.00 |
| GRAND TOTAL | \$1,282,644 | 1.90 | \$2,985,943 | 2.00 | \$2,985,943 | 2.00 | \$2,985,943 | 2.00 |
| GENERAL REVENUE | \$0 | 0.00 | \$0 | 0.00 | \$0 | 0.00 | \$0 | 0.00 |
| FEDERAL FUNDS | \$0 | 0.00 | \$0 | 0.00 | \$0 | 0.00 | \$0 | 0.00 |
| OTHER FUNDS | \$1,282,644 | 1.90 | \$2,985,943 | 2.00 | \$2,985,943 | 2.00 | \$2,985,943 | 2.00 |

STATE OF MISSOURI FUND FINANCIAL SUMMARY DEPARTMENT: Office of the State Public Defender FUND NAME: Legal Defense and Defender Fund FUND NUMBER: 0670 X Statutory RSMo 600.090.6 Constitutional Statutory RSMo 600.090.6 X Interest Deposited To Fund Sweeps (Notes)

| | FY 2016 ADJUSTED | FY 2016 ACTUAL | FY 2017 ADJUSTED | FY 2018 |
|--|---------------------|-------------------|---------------------|-----------|
| FUND OPERATIONS | APPROP | SPENDING | APPROP | REQUESTED |
| BEGINNING CASH BALANCE | 141,261 | 141,261 | 151,269 | 0 |
| RECEIPTS: | | | | |
| REVENUE (Cash Basis: July 1 - June 30) | 1,361,017 | 1,361,017 | 1,335,000 | 2,931,935 |
| TRANSFERS IN | 0 | 0 | 0 | 0 |
| TOTAL RECEIPTS | 1,361,017 | 1,361,017 | 1,335,000 | 2,931,935 |
| TOTAL RESOURCES AVAILABLE | 1,502,278 | 1,502,278 | 1,486,269 | 2,931,935 |
| APPROPRIATIONS (INCLUDES REAPPROPS) | : | | | |
| OPERATING APPROPS | 2,983,293 | 1,282,644 | 2,985,943 | 2,985,943 |
| TRANSFER APPROPS | 60,246 | 68,365 | 61,025 | 64,529 |
| CAPITAL IMPROVEMENTS APPROPS | 0 | 0 | 0 | 0 |
| TOTAL APPROPRIATIONS | 3,043,539 | 1,351,009 | 3,046,968 | 3,050,472 |
| BUDGET BALANCE | (1,541,261) | 151,269 | (1,560,699) | (118,537) |
| UNEXPENDED APPROPRIATION * | 1,541,261 | 0 | 1,560,699 | 118,537 |
| OTHER ADJUSTMENTS | 0 | 0 | 0 | 0 |
| ENDING CASH BALANCE | 0 | 151,269 | 0 | 0 |
| FUND OBLIGATIONS | | | | |
| ENDING CASH BALANCE | 0 | 151,269 | 0 | 0 |
| OTHER OBLIGATIONS | | | | |
| OUTSTANDING PROJECTS | 0 | 0 | 0 | 0 |
| CASH FLOW NEEDS | 0 | 0 | 0 | 0 |
| TOTAL OTHER OBLIGATIONS | 0 | 0 | 0 | 0 |
| UNOBLIGATED CASH BALANCE | 0 | 151,269 | 0 | 0 |

DECISION ITEM SUMMARY

| | | | | | | | | •••••• |
|-------------------------------|-------------|---------|-------------|---------|-------------|----------|-------------|----------------|
| Budget Unit | | | | | | | | |
| Decision Item | FY 2016 | FY 2016 | FY 2017 | FY 2017 | FY 2018 | FY 2018 | FY 2018 | FY 2018 |
| Budget Object Summary | ACTUAL | ACTUAL | BUDGET | BUDGET | DEPT REQ | DEPT REQ | GOV REC | GOV REC |
| Fund | DOLLAR | FTE | DOLLAR | FTE | DOLLAR | FTE | DOLLAR | FTE |
| EXTRAORDINARY EXPENSE/CONFLIC | | | | | | | | |
| CORE | | | | | | | | |
| EXPENSE & EQUIPMENT | | | | | | | | |
| GENERAL REVENUE | 3,721,070 | 0.00 | 3,721,071 | 0.00 | 3,721,071 | 0.00 | 3,721,071 | 0.00 |
| TOTAL - EE | 3,721,070 | 0.00 | 3,721,071 | 0.00 | 3,721,071 | 0.00 | 3,721,071 | 0.00 |
| TOTAL | 3,721,070 | 0.00 | 3,721,071 | 0.00 | 3,721,071 | 0.00 | 3,721,071 | 0.00 |
| GRAND TOTAL | \$3,721,070 | 0.00 | \$3,721,071 | 0.00 | \$3,721,071 | 0.00 | \$3,721,071 | 0.00 |

D. . . I . . . 4 I I . . 14

| Division: Public Defender Core: Extraordinary Expenses/Conflict Core Request HB Section 12.400 1. CORE FINANCIAL SUMMARY FY 2018 Budget Request FY 2018 Governor's Recommend GR PS 0 0 0 PS 0 | ation |
|---|-----------|
| FY 2018 Budget Request GR Federal Other Total E PS 0 0 0 0 0 0 PS 0 0 0 0 PS EE 3,721,071 0 0 3,721,071 EE 3,721,071 0 0 0 PSD 0 0 0 0 PSD 0 0 0 0 TRF 0 0 0 0 0 TRF 0 0 0 0 Total 3,721,071 0 0 3,721,071 Total 3,721,071 0 0 | ation |
| GR Federal Other Total E GR Federal Other PS 0 0 0 0 PS 0 0 0 EE 3,721,071 0 0 3,721,071 EE 3,721,071 0 0 PSD 0 0 0 PSD 0 0 0 IRF 0 0 0 TRF 0 0 0 Total 3,721,071 0 0 3,721,071 0 0 | ation |
| PS 0 0 0 0 0 0 0 0 0 0 0 0 0 0 0 0 0 0 0 | |
| EE 3,721,071 0 0 3,721,071 EE 3,721,071 0 0 PSD 0 0 0 0 PSD 0 0 0 TRF 0 0 0 0 TRF 0 0 0 Total 3,721,071 0 0 3,721,071 0 0 | Total |
| PSD 0 0 0 0 0 PSD 0 0 0 0 TRF 0 0 0 0 TRF 0 0 0 0 Total 3,721,071 0 0 3,721,071 Total 3,721,071 0 0 | 0 |
| TRF 0 0 0 0 TRF 0 0 0 0 TRF 1 0 0 0 0 0 0 0 0 0 0 0 0 0 0 0 0 0 0 | 3,721,071 |
| Total 3,721,071 0 0 3,721,071 Total 3,721,071 0 0 | 0 |
| | 0 |
| | 3,721,071 |
| FTE 0.00 0.00 0.00 FTE 0.00 0.00 0.00 | 0.00 |
| Est. Fringe 0 0 0 Est. Fringe 0 0 0 | 0 |
| Note: Fringes budgeted in House Bill 5 except for certain fringes Note: Fringes budgeted in House Bill 5 except for certain | n fringes |
| budgeted directly to MoDOT, Highway Patrol, and Conservation. budgeted directly to MoDOT, Highway Patrol, and Conse | ervation. |
| Other Funds: Other Funds: | |

2. CORE DESCRIPTION

This appropriation was established to cover three main types of expenses.

Office of the Oteta Buildia Batemate

VIOLENT CRIMES: Payment of expenses associated with the defense of violent crimes, including those charged as sexually violent predators.

LITIGATION EXPENSES: Litigation expenses costing over \$500 are paid out of the appropriation. These would include, but are not limited to, such things as independent analysis of DNA evidence, mental health evaluations by experts, depositions, interpreters, medical records, transcriptions, exhibits, immigration consultations, fingerprint experts, handwriting analysis, etc. There has been no increase in funding for litigation expense since fiscal year 1996.

CONFLICT CASES: A conflict requiring a case to be contracted out to private counsel occurs when there are multiple co-defendants charged in a particular incident. Should these co-defendants, each want to snitch on the other, an ethical problem is created and one defender office may not represent more than one co-defendant.

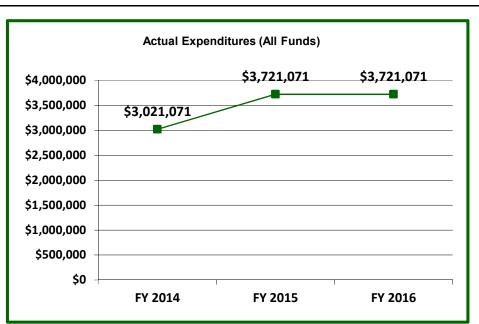
3. PROGRAM LISTING (list programs included in this core funding)

There are no "separate" programs within this appropriation.

A chart depicting the contract rates paid to private counsel may be found under the tab "Constitutionally Mandated".

4. FINANCIAL HISTORY

| | FY 2014 Actual | FY 2015 Actual | FY 2016 Actual | FY 2017 Current Yr. |
|---|-------------------|-------------------|-------------------|------------------------|
| Appropriation (All Funds) | 3,021,071 | 3,721,071 | 3,721,071 | 3,721,071 |
| Less Reverted (All Funds) | 0 | 0 | 0 | 0 |
| Less Restricted (All Funds) | 0 | 0 | 0 | 0 |
| Budget Authority (All Funds) | 3,021,071 | 3,721,071 | 3,721,071 | 3,721,071 |
| Actual Expenditures (All Funds) | 3,021,071 | 3,721,071 | 3,721,071 | 0 |
| Unexpended (All Funds) | 0 | 0 | 0 | 3,721,071 |
| Unexpended, by Fund: General Revenue Federal Other | 0 0 0 | 0 0 0 | 0 0 0 | 0 0 0 |



Reverted includes the statutory three-percent reserve amount (when applicable).

Restricted includes any Governor's Expenditure Restrictions which remained at the end of the fiscal year (when applicable).

NOTES:

Fiscal Year 2016 CONFLICT and CONTRACT ASSIGNMENTS - By Case Type -

| | | # of | # of | |
|-------|---|------------|------------|-------|
| Code | Casa Tuna Description | Conflict | Overload | Total |
| Code | Case Type Description | Cases | Cases | IOLAI |
| | | Contracted | Contracted | |
| 110F | Direct Appeal - Felony | | | 0 |
| 1101 | Direct Appeal - Interlocutory | | | 0 |
| 110J | Direct Appeal - Juvenile | | | 0 |
| 110S | Direct Appeal - Misdemeanor | | | 0 |
| 124A | Rule 24.035 Appeal - PCR Appeal | | | 0 |
| 124M | Rule 24.035 Motion - Post Plea PCR | 1 | 17 | 18 |
| 124SA | Rule 24.035 Appeal - State's Appeal | | | 0 |
| 129A | Rule 29.15 Appeal - PCR Appeal | | | 0 |
| 129M | Rule 29.15 Motion - Post Trial PCR | 2 | | 2 |
| 175T | Writ Trial | | | 0 |
| | | | | |
| 10 | Murder 1 - Death Penalty | | | 0 |
| 15 | Murder 1 - Non-Death Penalty | 14 | 4 | 18 |
| 20 | Other Homicide | 2 | 1 | 3 |
| 30D | A - B Felony Drug | 207 | 1 | 208 |
| 30F | A - B Felony Other | 259 | 6 | 265 |
| 30X | A - B Felony Sex | 34 | | 34 |
| 35D | C - D Felony Drug | 542 | 7 | 549 |
| 35F | C - D Felony Other | 842 | 51 | 893 |
| 35X | C - D Felony Sex | 5 | 1 | 6 |
| 45M | Misdemeanor (other than Traffic) | 437 | 21 | 458 |
| 45T | Misd Traffic (RSMo. 301-307) | 42 | 7 | 49 |
| 50N | Juvenile Non-violent (all other) | 32 | 11 | 43 |
| 50S | Juvenile Status | 2 | | 2 |
| 50V | Juvenile Violent (crimes against persons) | 9 | 5 | 14 |
| 62 | Sexual Predator Trial | | | 0 |
| 65F | Probation Violation - Felony | 241 | 11 | 252 |
| 65M | Probation Violation - Misdemeanor | 75 | | 75 |
| 99 | None | 4 | | 4 |
| | | 2750 | 143 | |
| | Total Private Counsel Conflict & Contract Ass | | 143 | 2893 |
| | Total Titrate counsel confinet & contract Ass | 56.113 | | 2033 |

DECISION ITEM DETAIL

| Budget Unit | FY 2016 | FY 2016 | FY 2017 | FY 2017 | FY 2018 | FY 2018 | FY 2018 | FY 2018 |
|---------------------------------------|-------------|---------|-------------|---------|-------------|----------|----------------|----------------|
| Decision Item | ACTUAL | ACTUAL | BUDGET | BUDGET | DEPT REQ | DEPT REQ | GOV REC | GOV REC |
| Budget Object Class | DOLLAR | FTE | DOLLAR | FTE | DOLLAR | FTE | DOLLAR | FTE |
| EXTRAORDINARY EXPENSE/CONFLIC | | | | | | | | |
| CORE | | | | | | | | |
| TRAVEL, IN-STATE | 294,618 | 0.00 | 130,000 | 0.00 | 295,000 | 0.00 | 295,000 | 0.00 |
| TRAVEL, OUT-OF-STATE | 55,592 | 0.00 | 35,800 | 0.00 | 60,000 | 0.00 | 60,000 | 0.00 |
| FUEL & UTILITIES | 5,782 | 0.00 | 7,500 | 0.00 | 6,000 | 0.00 | 6,000 | 0.00 |
| SUPPLIES | 22,540 | 0.00 | 29,500 | 0.00 | 23,000 | 0.00 | 23,000 | 0.00 |
| PROFESSIONAL DEVELOPMENT | 0 | 0.00 | 1,500 | 0.00 | 1,500 | 0.00 | 1,500 | 0.00 |
| COMMUNICATION SERV & SUPP | 22,529 | 0.00 | 21,300 | 0.00 | 23,000 | 0.00 | 23,000 | 0.00 |
| PROFESSIONAL SERVICES | 3,096,254 | 0.00 | 3,242,396 | 0.00 | 3,099,571 | 0.00 | 3,099,571 | 0.00 |
| HOUSEKEEPING & JANITORIAL SERV | 2,777 | 0.00 | 3,000 | 0.00 | 2,500 | 0.00 | 2,500 | 0.00 |
| M&R SERVICES | 6,131 | 0.00 | 7,500 | 0.00 | 6,000 | 0.00 | 6,000 | 0.00 |
| OFFICE EQUIPMENT | 150 | 0.00 | 25,000 | 0.00 | 1,500 | 0.00 | 1,500 | 0.00 |
| BUILDING LEASE PAYMENTS | 208,438 | 0.00 | 214,000 | 0.00 | 200,000 | 0.00 | 200,000 | 0.00 |
| EQUIPMENT RENTALS & LEASES | 1,376 | 0.00 | 575 | 0.00 | 1,500 | 0.00 | 1,500 | 0.00 |
| MISCELLANEOUS EXPENSES | 4,883 | 0.00 | 3,000 | 0.00 | 1,500 | 0.00 | 1,500 | 0.00 |
| TOTAL - EE | 3,721,070 | 0.00 | 3,721,071 | 0.00 | 3,721,071 | 0.00 | 3,721,071 | 0.00 |
| GRAND TOTAL | \$3,721,070 | 0.00 | \$3,721,071 | 0.00 | \$3,721,071 | 0.00 | \$3,721,071 | 0.00 |
| GENERAL REVENUE | \$3,721,070 | 0.00 | \$3,721,071 | 0.00 | \$3,721,071 | 0.00 | \$3,721,071 | 0.00 |
| FEDERAL FUNDS | \$0 | 0.00 | \$0 | 0.00 | \$0 | 0.00 | \$0 | 0.00 |
| OTHER FUNDS | \$0 | 0.00 | \$0 | 0.00 | \$0 | 0.00 | \$0 | 0.00 |

DECISION ITEM SUMMARY

| <u> </u> | | | | | | | | |
|-------------------------|-----------|---------|-------------|---------|-------------|----------|-------------|----------------|
| Budget Unit | | | | | | | | |
| Decision Item | FY 2016 | FY 2016 | FY 2017 | FY 2017 | FY 2018 | FY 2018 | FY 2018 | FY 2018 |
| Budget Object Summary | ACTUAL | ACTUAL | BUDGET | BUDGET | DEPT REQ | DEPT REQ | GOV REC | GOV REC |
| Fund | DOLLAR | FTE | DOLLAR | FTE | DOLLAR | FTE | DOLLAR | FTE |
| DEBT OFFSET ESCROW FUND | | | | | | | | |
| CORE | | | | | | | | |
| PROGRAM-SPECIFIC | | | | | | | | |
| DEBT OFFSET ESCROW | 995,229 | 0.00 | 1,200,000 | 0.00 | 1,200,000 | 0.00 | 1,200,000 | 0.00 |
| TOTAL - PD | 995,229 | 0.00 | 1,200,000 | 0.00 | 1,200,000 | 0.00 | 1,200,000 | 0.00 |
| TOTAL | 995,229 | 0.00 | 1,200,000 | 0.00 | 1,200,000 | 0.00 | 1,200,000 | 0.00 |
| GRAND TOTAL | \$995,229 | 0.00 | \$1,200,000 | 0.00 | \$1,200,000 | 0.00 | \$1,200,000 | 0.00 |

| Department: | Office of the State | e Public Def | ender | | | Budget Unit _ | 15161C | | | | |
|--------------|--|--------------|------------|-----------|-------------------|---------------|------------------------------------|--------------|-----------|-----------|-------------------|
| Division: | Public Defender | | | | | | | | | | |
| Core: | Debt Offset Core | Request | | | | HB Section _ | 12.400 | | | | |
| 1. CORE FINA | ANCIAL SUMMARY | | | | | | | | | | |
| | FY | / 2018 Budge | et Request | | | | FY 2018 (| Governor's I | Recommend | ation | |
| | GR | Federal | Other | Total | E | | GR | Federal | Other | Total | Ε |
| PS | 0 | 0 | 0 | 0 | | PS | 0 | 0 | 0 | 0 | |
| EE | 0 | 0 | 1,200,000 | 1,200,000 | | EE | 0 | 0 | 1,200,000 | 1,200,000 | |
| PSD | 0 | 0 | 0 | 0 | | PSD | 0 | 0 | 0 | 0 | |
| TRF | 0 | 0 | 0 | 0 | | TRF | 0 | 0 | 0 | 0 | |
| Total | 0 | 0 | 1,200,000 | 1,200,000 | - = | Total | 0 | 0 | 1,200,000 | 1,200,000 | - = |
| FTE | 0.00 | 0.00 | 0.00 | 0.00 |) | FTE | 0.00 | 0.00 | 0.00 | 0.00 | |
| Est. Fringe | 0 | 0 | 0 | 0 | 1 | Est. Fringe | 0 | 0 | 0 | 0 | 1 |
| - | budgeted in House B tly to MoDOT, Highw | • | | |] | _ | budgeted in Hou tly to MoDOT, H | | • | - | |
| Other Funds: | | | | | | Other Funds: | | | | | |

2. CORE DESCRIPTION

Beginning in FY1995, each department/agency participating in the Department of Revenue's Debt Offset Program, was required to establish an appropriation to receive money intercepted from individual Missouri State Income Tax Refunds by the Department of Revenue on behalf of the department/agency. The Department of Revenue has also set up an intercept program from individual lottery winnings.

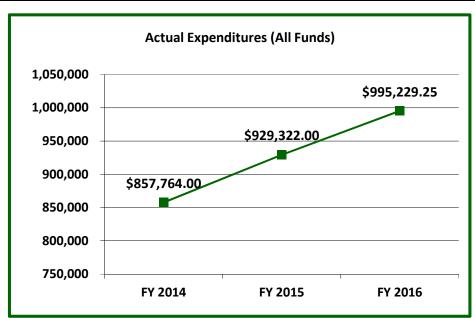
3. PROGRAM LISTING (list programs included in this core funding)

In Fiscal Year 2016, the Missouri State Public Defender System intercepted \$963,213.72 of Missouri State Income Tax refunds and \$54,272.90 of Lottery winnings from past Public Defender clients who have/had outstanding debts to the State Public Defender.

| Department: | Office of the State Public Defe | er Budget Unit | 15161C | |
|-------------|---------------------------------|----------------|--------|--|
| Division: | Public Defender | | | |
| Core: | Debt Offset Core Request | HB Section | 12.400 | |
| | | - | | |

4. FINANCIAL HISTORY

| | FY 2014 | FY 2015 | FY 2016 | FY 2017 |
|---------------------------------|-----------|-----------|-----------|-------------|
| | Actual | Actual | Actual | Current Yr. |
| | | | | |
| Appropriation (All Funds) | 1,200,000 | 1,200,000 | 1,200,000 | 1,200,000 |
| Less Reverted (All Funds) | 0 | 0 | 0 | 0 |
| Less Restricted (All Funds) | 0 | 0 | 0 | 0 |
| Budget Authority (All Funds) | 1,200,000 | 1,200,000 | 1,200,000 | 1,200,000 |
| | | | | |
| Actual Expenditures (All Funds) | 857,764 | 929,322 | 995,229 | 0 |
| Unexpended (All Funds) | 342,236 | 270,678 | 204,771 | 1,200,000 |
| | | | | |
| Unexpended, by Fund: | | | | |
| General Revenue | 0 | 0 | 0 | 0 |
| Federal | 0 | 0 | 0 | 0 |
| Other | 0 | 0 | 0 | 0 |
| | | | | |



Reverted includes the statutory three-percent reserve amount (when applicable).

Restricted includes any Governor's Expenditure Restrictions which remained at the end of the fiscal year (when applicable).

NOTES:

| Office of the State Public Defender | • | | | | | | ECISION IT | EM DETAIL |
|-------------------------------------|-----------|---------|-------------|---------|-------------|----------|----------------|-----------|
| Budget Unit | FY 2016 | FY 2016 | FY 2017 | FY 2017 | FY 2018 | FY 2018 | FY 2018 | FY 2018 |
| Decision Item | ACTUAL | ACTUAL | BUDGET | BUDGET | DEPT REQ | DEPT REQ | GOV REC | GOV REC |
| Budget Object Class | DOLLAR | FTE | DOLLAR | FTE | DOLLAR | FTE | DOLLAR | FTE |
| DEBT OFFSET ESCROW FUND | | | | | | | | |
| CORE | | | | | | | | |
| REFUNDS | 995,229 | 0.00 | 1,200,000 | 0.00 | 1,200,000 | 0.00 | 1,200,000 | 0.00 |
| TOTAL - PD | 995,229 | 0.00 | 1,200,000 | 0.00 | 1,200,000 | 0.00 | 1,200,000 | 0.00 |
| GRAND TOTAL | \$995,229 | 0.00 | \$1,200,000 | 0.00 | \$1,200,000 | 0.00 | \$1,200,000 | 0.00 |
| GENERAL REVENUE | \$0 | 0.00 | \$0 | 0.00 | \$0 | 0.00 | \$0 | 0.00 |
| FEDERAL FUNDS | \$0 | 0.00 | \$0 | 0.00 | \$0 | 0.00 | \$0 | 0.00 |
| OTHER FUNDS | \$995,229 | 0.00 | \$1,200,000 | 0.00 | \$1,200,000 | 0.00 | \$1,200,000 | 0.00 |