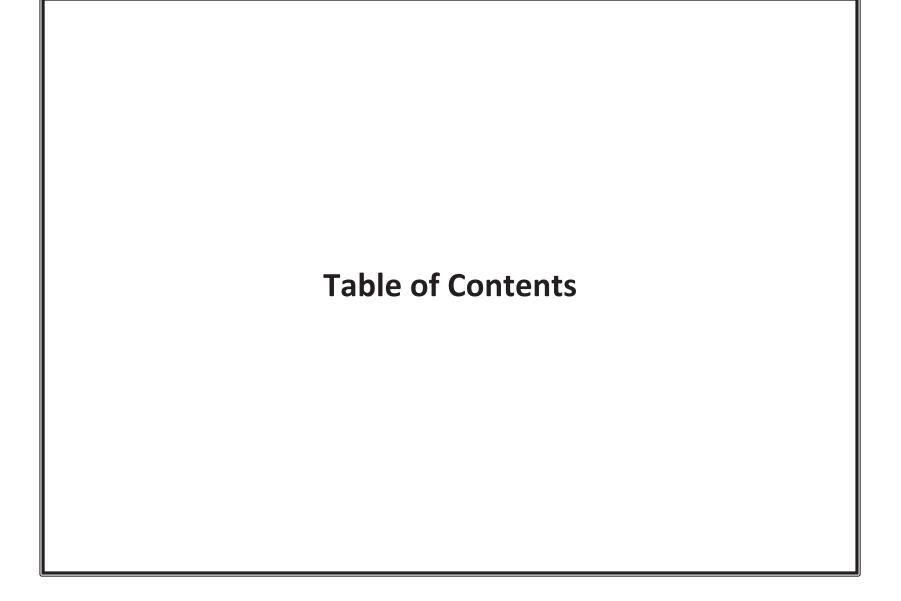


## OFFICE OF THE MISSOURI STATE TREASURER FY 2025 BUDGET REQUEST INCLUDES GOVERNOR'S RECOMMENDATIONS





#### TABLE OF CONTENTS OFFICE OF THE MISSOURI STATE TREASURER FY 2025 BUDGET Submission

|  | PAGE |
|--|------|
| Executive Budget Narrative   | 2    |
| State Auditor Reports and Legislative Oversight Evaluations                    | 5    |
| New Decision Item - STO Statewide Pay Plan                                     | 7    |
| New Decision Item - MESAP Statewide Pay Plan                                   | 12   |
| Core - State Treasurer's Office  | 16   |
| New Decision Item - STO Pay Plan   | 30   |
| New Decision Item - MO ABLE  | 36   |
| Core - MESAP   | 41   |
| New Decision Item - Charter School Capital Funding                             | 50   |
| New Decision Item - Charter School Capital Funding Transfer                    | 56   |
| Core - Abandoned Fund Advertising and Auction                                  | 62   |
| New Decision Item - AF Advertising & Auction Increase                          | 71   |
| Core - Treasurer's Information Fund  | 76   |
| Core - Duplicate and Outlawed Checks   | 82   |
| Core - Abandoned Fund Claims   | 88   |
| New Decision Item - AF Claims Increase   | 94   |
| Core - Abandoned Fund Transfer   | 99   |
| Core - Abandoned Fund to General Revenue Transfer                              | 105  |
| Core - Linked Deposit Refunds  | 111  |
| Core - Debt Offset Transfer  | 117  |
| New Decision Item - Debt Offset Transfer Increase                              | 123  |
| Core - Biennial to General Revenue Transfer                                    | 128  |
| Core - State Public School Transfer  | 134  |
| Other Submissions:   |      |
| Flexibility Requests   | 140  |
| Fund Financial Summary - State Treasurer's General Operating Fund              | 141  |
| Fund Financial Summary - Abandoned Fund  | 143  |
| Fund Financial Summary - Missouri Empowerment Scholarship Account Program Fund | 145  |
| Fund Financial Summary - Central Check Mail                                    | 147  |
| Fund Financial Summary - Treasurer's Information Fund                          | 149  |
| Fund Financial Summary - Pansy Johnson-Travis Memorial State Fund              | 151  |
| Department Organization Chart  | 153  |

# **Executive Budget Narrative**

1

## **Executive Budget Narrative**

#### ADMINISTRATION

The State Treasurer is responsible for receiving and investing state moneys, posting receipts to the proper funds, and signing warrants drawn according to law. As custodian of those funds, the State Treasurer determines the amount of state moneys not needed for current operating expenses and invests those funds in interest-bearing time deposits in Missouri financial institutions or in short-term United States government obligations or other instruments as provided by Article IV, Section 15 of the Missouri Constitution. Safety and liquidity are the State Treasurer's priorities in the investment of the public's funds. The State Treasurer monitors capital markets and works to maximize the return on the state's \$18.3 billion portfolio without compromising safety, earning the state millions of dollars in interest income each year.

The State Treasurer is also responsible for all state banking services, for authorizing all state payments and for reconciling those accounts. The State Treasurer establishes bank accounts for the collection of state moneys and for the receipt of all electronic payments. To protect taxpayers' money, the State Treasurer maintains a separate accounting system to provide a check and balance on the Office of Administration accounting system, and distributes investment earnings to the proper funds.

Additionally, the State Treasurer is tasked with the biennial transfer of funds to the General Revenue Fund and the transfer of excess interest earned on the debt offset escrow account as set forth in Section 33.080, RSMo and Section 143.786, RSMo.

#### MO BUCK\$ INTIATIVE

The MO BUCK\$ linked deposit program encourages economic growth and development in Missouri. It enables the state to provide reduced-rate deposits to financial institutions, which in turn make low-interest loans to eligible borrowers, as specified in Section 30.750, RSMo. Qualified borrower categories include agriculture, job creation, small business, alternative energy, local governments or other authorized categories. Under the MO BUCK\$ linked deposit program, the State Treasurer places deposits in Missouri financial institutions at a discount of up to 60 percent on the normal market interest rate. In turn, the financial institutions pass on the interest-rate savings by making loans to qualified borrowers at interest rates no more than 70 percent of the market rate. If the lending institution does not loan the full amount of the deposit, the institution must pay the state the difference between the market rate and the reduced linked deposit rate. If the State Treasurer determines that the lending institution miscalculated and overpaid additional interest, a refund is made to the lending institution.

## UNCLAIMED PROPERTY AND THE ABANDONED FUND ACCOUNT

The State Treasurer administers the state's unclaimed property program by collecting, safeguarding, and working to return unclaimed property sent by financial institutions, insurance companies, private businesses, and public agencies. The State Treasurer's Office holds this cash and property until the owner or heir can be located or comes forward. The Treasurer is committed to returning as much unclaimed property as possible and continues to break records in this area. As required by state statute, the Treasurer also annually notifies owners of their unclaimed property via postcards sent to their last known address as well as by taking out advertisements in local newspapers.

In accordance with Section 447.543, RSMo the abandoned fund account receives and holds these unclaimed funds, making payment of valid claims. Any time the abandoned fund exceeds 1/12 of the previous fiscal year's disbursements, the State Treasurer may, and at least once every year shall, transfer the excess to general revenue. If verified claims for payment should reduce the balance in the account to less than 1/24 of the previous fiscal year's disbursements, the State Treasurer shall transfer from general revenue an amount sufficient to restore the fund to 1/12 of the previous fiscal year's disbursements. Additionally, pursuant to Section 470.020, RSMo the State Treasurer makes an annual transfer from the abandoned fund to the public schools fund equal to 5% of net transfers from the abandoned fund to general revenue.

#### ISSUING DUPLICATE AND OUTLAWED CHECKS

The State Treasurer is charged with replacing state-issued checks in the event they are not presented for payment within the legally required 12-month period pursuant to Section 30.200, RSMo.

#### CENTRAL CHECK MAIL SERVICE

The State Treasurer operates a centralized check mailing service for state agencies pursuant to Section 30.245, RSMo that allows the state to take advantage of bulk mailing rates and consolidation of payments to a single vendor.

#### MO SCHOLARS

The MO Scholars Program provides educational options to Missouri students and families. Additionally, the law provides for state tax credits for contributions to approved, non-profit Education Assistance Organizations (EAOs). These EAOs use the contributions to award scholarships to eligible Missouri students. The State Treasurer administers the fund and monitors compliance pursuant to Sections 166.705-166.720 RSMo.

# State Auditor's Reports and Oversight Evaluation

#### State Auditor's Reports and Oversight Evaluation

| Program or Division Name      | Type of Report         | Date Issued   | Website  |
|-------------------------------|------------------------|---------------|--|
| Office of the State Treasurer | State Auditor's Report | August 2023   | https://auditor.mo.gov/AuditReport/ViewReport?report=2023033 |
| Office of the State Treasurer | State Auditor's Report | August 2022   | https://auditor.mo.gov/AuditReport/ViewReport?report=2022052 |
| Office of the State Treasurer | State Auditor's Report | June 2021     | https://auditor.mo.gov/AuditReport/ViewReport?report=2021036 |
| Office of the State Treasurer | State Auditor's Report | December 2019 | https://auditor.mo.gov/AuditReport/ViewReport?report=2019130 |
| Office of the State Treasurer | State Auditor's Report | May 2019      | https://auditor.mo.gov/AuditReport/ViewReport?report=2019033 |
| Office of the State Treasurer | State Auditor's Report | May 2019      | https://auditor.mo.gov/AuditReport/ViewReport?report=2019034 |
| Office of the State Treasurer | State Auditor's Report | March 2018    | https://auditor.mo.gov/AuditReport/ViewReport?report=2018014 |
| Office of the State Treasurer | State Auditor's Report | April 2017    | https://auditor.mo.gov/AuditReport/ViewReport?report=2017029 |
| Office of the State Treasurer | State Auditor's Report | April 2017    | https://auditor.mo.gov/AuditReport/ViewReport?report=2017028 |
| Office of the State Treasurer | State Auditor's Report | April 2016    | https://auditor.mo.gov/AuditReport/ViewReport?report=2016019 |
| Office of the State Treasurer | State Auditor's Report | April 2015    | https://auditor.mo.gov/AuditReport/ViewReport?report=2015016 |
| Office of the State Treasurer | State Auditor's Report | May 2014      | https://auditor.mo.gov/AuditReport/ViewReport?report=2014034 |

# NDI STO Core Statewide Pay Plan

|                 |                     |            |         | NEW D       | ECISION ITEM             |               |            |                |           |  |
|-----------------|---------------------|------------|---------|-------------|--------------------------|---------------|------------|----------------|-----------|--|
|                 |                     |            |         | RANK: 2     | 2 OF                     | 10            |            |                |           |  |
| epartment: Si   | tate Treasurer's C  | Office     |         |             | Budget Unit              | Various       |            |                |           |  |
| Department-wi   |                     |            |         |             |                          |               |            |                |           |  |
| Pay Plan - FY 2 | :025                |            | 0       | DI# 0000012 | HB Section               | Various       |            |                |           |  |
| I. AMOUNT OI    | F REQUEST           |            |         |             |                          |               |            |                |           |  |
|                 | FY 20               | )25 Budget | Request |             |                          | FY 2025       | Governor's | Recommend      | lation    |  |
|                 | GR F                | Federal    | Other   | Total       |                          | GR            | Federal    | Other          | Total     |  |
| °S              | 0                   | 0          | 0       | 0           | PS -                     | 0             | 0          | 105,314        | 105,314   |  |
| E               | 0                   | 0          | 0       | 0           | EE                       | 0             | 0          | 0              | 0         |  |
| PSD             | 0                   | 0          | 0       | 0           | PSD                      | 0             | 0          | 0              | 0         |  |
| RF              | 0                   | 0          | 0       | 0           | TRF                      | 0             | 0          | 0              | 0         |  |
| otal            | 0                   | 0          | 0       | 0           | Total                    | 0             | 0          | 105,314        | 105,314   |  |
| TE              | 0.00                | 0.00       | 0.00    | 0.00        | FTE                      | 0.00          | 0.00       | 0.00           | 0.00      |  |
| Est. Fringe     | 0                   | 0          | 0       | 0           | Est. Fringe              | 0             | 0          | 39,251         | 39,251    |  |
|                 | oudgeted in House   |            | v .     |             | Note: Fringes            | budgeted in H | -          |                |           |  |
| •               | ly to MoDOT, High   |            |         | 0           | budgeted direc           |               |            |                |           |  |
|                 |                     |            |         |             | Other Funds: Non-Counts: | /arious       |            |                |           |  |
|                 | ST CAN BE CAT       | EGORIZED   | AS:     |             |                          |               |            |                |           |  |
|                 | w Legislation       |            | _       |             | Program                  | _             |            | und Switch     |           |  |
|                 | deral Mandate       |            | _       |             | m Expansion              | _             |            | Cost to Contin |           |  |
| GR              | ≀ Pick-Up<br>y Plan |            | _       | Space       | Request                  |               | E          | quipment Re    | placement |  |
|                 |                     |            |         | Other:      |                          |               |            |                |           |  |

 NEW DECISION ITEM

 RANK:
 2
 OF
 10

| Department: State Treasurer's Office       |                |              | I             | Budget Unit    | Various        |               |              |             |             |
|--|----------------|--------------|---------------|----------------|----------------|---------------|--------------|-------------|-------------|
| Department-wide                            |                |              |               |                |                |               |              |             |             |
| Pay Plan - FY 2025                         |                | DI# 0000012  | I             | HB Section     | Various        |               |              |             |             |
|  |                |              |               |                |                |               |              |             | -           |
| 4. DESCRIBE THE DETAILED ASSUMPT           |                |              |               |                |                | •             |              |             | uested      |
| number of FTE were appropriate? From       |                |              | •             | •              |                | -             |              |             |             |
| outsourcing or automation considered?      | If based on n  | ew legislati | on, does requ | lest tie to TA | FP fiscal note | e? If not, ex | plain why. D | etail which | portions of |
| the request are one-times and how those    | amounts we     | re calculate | d.)           |                |                |               |              |             |             |
|  | - 0005         |              |               |                |                |               |              |             |             |
| The appropriated amount for the Fiscal Yea | r 2025 pay pia | n was based  | on a 3.2% pa  | y increase for | employees.     |               |              |             |             |
|  |                |              |               |                |                |               |              |             |             |
|  |                |              |               |                |                |               |              |             |             |
|  |                |              |               |                |                |               |              |             |             |
|  |                |              |               |                |                |               |              |             |             |
|  |                |              |               |                |                |               |              |             |             |
|  |                |              |               |                |                |               |              |             |             |
| 5. BREAK DOWN THE REQUEST BY BU            | DGET OBJEC     | T CLASS, J   | OB CLASS, A   | ND FUND SC     | URCE. IDEN     | TIFY ONE-T    | IME COSTS.   |             |             |
|  |                |              |               |                |                |               |              |             |             |
|  | Gov Rec        | Gov Rec      | Gov Rec       | Gov Rec        | Gov Rec        | Gov Rec       | Gov Rec      | Gov Rec     | Gov Rec     |
|  | GR             | GR           | FED           | FED            | OTHER          | OTHER         | TOTAL        | TOTAL       | One-Time    |
| Budget Object Class/Job Class              | DOLLARS        | FTE          | DOLLARS       | FTE            | DOLLARS        | FTE           | DOLLARS      | FTE         | DOLLARS     |
|  |                |              |               |                |                |               |              |             |             |
| 100 - Salaries and Wages                   |                |              |               |                | 105,314        |               | 105,314      | 0.0         |             |
| Total PS                                   | 0              | 0.0          | 0             | 0.0            | 105,314        | 0.0           | 105,314      | 0.0         | 0           |
|  | -              |              | -             |                | , -            |               | , -          |             |             |
| Grand Total                                | 0              | 0.0          | 0             | 0.0            | 105,314        | 0.0           | 105,314      | 0.0         | 0           |
|  |                |              | •             |                | ,              |               | ,            |             | •           |
|  |                |              |               |                |                |               |              |             |             |
|  |                |              |               |                |                |               |              |             |             |
|  |                |              |               |                |                |               |              |             |             |
|  |                |              |               |                |                |               |              |             |             |

|                                   |         |         |         |         |          |          | DECISION ITI | EM DETAI |
|-----------------------------------|---------|---------|---------|---------|----------|----------|--------------|----------|
| Budget Unit                       | FY 2023 | FY 2023 | FY 2024 | FY 2024 | FY 2025  | FY 2025  | FY 2025      | FY 2025  |
| Decision Item                     | ACTUAL  | ACTUAL  | BUDGET  | BUDGET  | DEPT REQ | DEPT REQ | GOV REC      | GOV REC  |
| Budget Object Class               | DOLLAR  | FTE     | DOLLAR  | FTE     | DOLLAR   | FTE      | DOLLAR       | FTE      |
| OFFICE OF STATE TREASURER         |         |         |         |         |          |          |              |          |
| Pay Plan - 0000012                |         |         |         |         |          |          |              |          |
| HOURLY/INTERN                     | 0       | 0.00    | 0       | 0.00    | 0        | 0.00     | 2,924        | 0.00     |
| TREASURY COORDINATOR I            | C       | 0.00    | 0       | 0.00    | 0        | 0.00     | 1,489        | 0.00     |
| CASH MANAGER I                    | 0       | 0.00    | 0       | 0.00    | 0        | 0.00     | 1,706        | 0.00     |
| CASH MANAGER III                  | 0       | 0.00    | 0       | 0.00    | 0        | 0.00     | 2,036        | 0.00     |
| TREASURY ANALYST I                | 0       | 0.00    | 0       | 0.00    | 0        | 0.00     | 1,706        | 0.00     |
| TREASURY ANALYST III              | 0       | 0.00    | 0       | 0.00    | 0        | 0.00     | 2,036        | 0.00     |
| ASSISTANT DIR OF INVESTMENTS      | 0       | 0.00    | 0       | 0.00    | 0        | 0.00     | 3,478        | 0.00     |
| DIR OF UNCLAIMED PROPERTY         | 0       | 0.00    | 0       | 0.00    | 0        | 0.00     | 3,358        | 0.00     |
| COMMUNICATIONS COORDINATOR        | 0       | 0.00    | 0       | 0.00    | 0        | 0.00     | 1,378        | 0.00     |
| RESEARCH SPECIALIST               | 0       | 0.00    | 0       | 0.00    | 0        | 0.00     | 1,275        | 0.00     |
| RESEARCH SPECIALIST II            | 0       | 0.00    | 0       | 0.00    | 0        | 0.00     | 1,388        | 0.00     |
| ASST DIR OF UNCLAIMED PROPERTY    | 0       | 0.00    | 0       | 0.00    | 0        | 0.00     | 5,297        | 0.00     |
| BUDGET & TRANSPARENCY COOR        | 0       | 0.00    | 0       | 0.00    | 0        | 0.00     | 2,349        | 0.00     |
| SR HOLDER & CASH COORD            | C       | 0.00    | 0       | 0.00    | 0        | 0.00     | 1,559        | 0.00     |
| PROCESSING CLERK I                | 0       | 0.00    | 0       | 0.00    | 0        | 0.00     | 4,497        | 0.00     |
| PROCESSING CLERK II               | C       | 0.00    | 0       | 0.00    | 0        | 0.00     | 5,068        | 0.00     |
| SECURITIES SPECIALIST             | C       | 0.00    | 0       | 0.00    | 0        | 0.00     | 2,864        | 0.00     |
| UCP OPERATIONS ANALYST            | 0       | 0.00    | 0       | 0.00    | 0        | 0.00     | 2,856        | 0.00     |
| STATE TREASURER                   | 0       | 0.00    | 0       | 0.00    | 0        | 0.00     | 3,622        | 0.00     |
| DEPUTY STATE TREASURER            | C       | 0.00    | 0       | 0.00    | 0        | 0.00     | 4,176        | 0.00     |
| ASST DEPUTY STATE TREASURER       | C       | 0.00    | 0       | 0.00    | 0        | 0.00     | 39           | 0.00     |
| RECEPTIONIST                      | C       | 0.00    | 0       | 0.00    | 0        | 0.00     | 981          | 0.00     |
| SR. GENERAL SERVICES ASSOCIATE    | C       | 0.00    | 0       | 0.00    | 0        | 0.00     | 1,178        | 0.00     |
| SENIOR POLICY ADVISOR             | C       | 0.00    | 0       | 0.00    | 0        | 0.00     | 2,059        | 0.00     |
| ADMINISTRATIVE SERVICES COORD     | C       | 0.00    | 0       | 0.00    | 0        | 0.00     | 1,989        | 0.00     |
| EXECUTIVE ASSISTANT II            | C       | 0.00    | 0       | 0.00    | 0        | 0.00     | 1,664        | 0.00     |
| INFORMATION TECHNOLOGY SUPERVIS   | C       | 0.00    | 0       | 0.00    | 0        | 0.00     | 2,548        | 0.00     |
| COMMUNICATIONS DIRECTOR           | C       |         | 0       | 0.00    | 0        | 0.00     | 3,160        | 0.00     |
| GENERAL COUNSEL                   | C       | 0.00    | 0       | 0.00    | 0        | 0.00     | 3,800        | 0.00     |
| GENERAL SERVICES ASSOCIATE        | 0       |         | 0       | 0.00    | 0        | 0.00     | 2,555        | 0.00     |
| DIRECTOR OF GENERAL & ADMIN SERVI | 0       |         | 0       | 0.00    | 0        | 0.00     | 2,095        | 0.00     |
| CHIEF OF STAFF                    | 0       |         | 0       | 0.00    | 0        | 0.00     | 3,258        | 0.00     |

Page 7 of 27

#### **DECISION ITEM DETAIL Budget Unit** FY 2023 FY 2023 FY 2024 FY 2024 FY 2025 FY 2025 FY 2025 FY 2025 **Decision Item** ACTUAL ACTUAL BUDGET BUDGET DEPT REQ **DEPT REQ** GOV REC GOV REC **Budget Object Class** DOLLAR FTE DOLLAR FTE DOLLAR FTE DOLLAR FTE OFFICE OF STATE TREASURER Pay Plan - 0000012 INVESTMENT ANALYST 0 0.00 0 0.00 0 0.00 296 0.00 DIRECTOR OF BANKING 0 0.00 0 0.00 0 0.00 3,562 0.00 INVESTMENT COORDINATOR I 0 0.00 0 0.00 0 0.00 1,572 0.00 SENIOR INVESTMENT COORDINATOR 0 0.00 0 0.00 0 0.00 1,946 0.00 LINKED DEPOSIT COORDINATOR 0 0.00 0 0.00 0 0.00 1,064 0.00 INVESTMENT COORDINATOR II 0 0.00 0 0.00 0 0.00 3,406 0.00 DIRECTOR OF INVESTMENTS 0 0.00 0 0.00 0 0.00 5,844 0.00 ASST DIRECTOR OF BANKING 0 0.00 0 0.00 0 0.00 2,824 0.00 INFORMATION TECHNOLOGIST IV 0 0.00 0 0.00 0 0.00 4,412 0.00 **TOTAL - PS** 0 0 0.00 0 0.00 105,314 0.00 0.00 **GRAND TOTAL** \$0 0.00 \$0 0.00 \$0 0.00 \$105,314 0.00 **GENERAL REVENUE** \$0 0.00 \$0 0.00 \$0 0.00 \$0 0.00 FEDERAL FUNDS \$0 0.00 \$0 0.00 \$0 0.00 \$0 0.00 **OTHER FUNDS** \$0 0.00 \$0 0.00 \$0 0.00 \$105,314 0.00

# NDI MESAP Core Statewide Pay Plan

|                  |                   |            |         | NEW D       | ECISION ITEM             |                |              |               |           |  |
|------------------|-------------------|------------|---------|-------------|--------------------------|----------------|--------------|---------------|-----------|--|
|                  |                   |            |         | RANK:       | 3 OF                     | 10             |              |               |           |  |
| epartment: Sta   | ate Treasurer's ( | Office     |         |             | Budget Unit              | Various        |              |               |           |  |
| Department-wid   | de                |            |         |             | -                        |                |              |               |           |  |
| Pay Plan - FY 20 | 025               |            | C       | DI# 0000012 | HB Section               | Various        |              |               |           |  |
| . AMOUNT OF      | REQUEST           |            |         |             |                          |                |              |               |           |  |
|                  | FY 20             | 025 Budget | Request |             |                          | FY 2025        | Governor's I | Recommend     | lation    |  |
|                  | GR                | Federal    | Other   | Total       |                          | GR             | Federal      | Other         | Total     |  |
| PS               | 0                 | 0          | 0       | 0           | PS -                     | 0              | 0            | 7,091         | 7,091     |  |
| E                | 0                 | 0          | 0       | 0           | EE                       | 0              | 0            | 0             | 0         |  |
| PSD              | 0                 | 0          | 0       | 0           | PSD                      | 0              | 0            | 0             | 0         |  |
| RF               | 0                 | 0          | 0       | 0           | TRF                      | 0              | 0            | 0             | 0         |  |
| 「otal            | 0                 | 0          | 0       | 0           | Total                    | 0              | 0            | 7,091         | 7,091     |  |
| TE               | 0.00              | 0.00       | 0.00    | 0.00        | FTE                      | 0.00           | 0.00         | 0.00          | 0.00      |  |
| Est. Fringe      | 0                 | 0          | 0       | 0           | Est. Fringe              | 0              | 0            | 2,643         | 2,643     |  |
|                  | udgeted in House  |            | v .     |             | Note: Fringes            | budgeted in Hi | -            |               |           |  |
| •                | y to MoDOT, High  |            |         | 0           | budgeted direc           | •              |              | ,             | •         |  |
|                  |                   |            |         |             | Other Funds: Non-Counts: | ∕arious        |              |               |           |  |
|                  | ST CAN BE CAT     | EGORIZED   | AS:     |             |                          |                |              |               |           |  |
|                  | v Legislation     |            | _       |             | rogram                   |                |              | und Switch    |           |  |
|                  | leral Mandate     |            | _       |             | am Expansion             |                | C            | ost to Contin | ue        |  |
|                  | Pick-Up           |            |         | Space       | Request                  |                | E            | quipment Re   | placement |  |
|                  |                   |            |         |             | -                        |                |              |               | 1         |  |
|                  | , Plan            |            | _       | Other:      | -                        |                |              |               |           |  |

# NEW DECISION ITEM RANK: 3 OF 10

| Department: State Treasurer's Office         |                |              | I              | Budget Unit    | Various        |               |              |               |             |
|--|----------------|--------------|----------------|----------------|----------------|---------------|--------------|---------------|-------------|
| Department-wide                              |                |              |                |                |                |               |              |               |             |
| Pay Plan - FY 2025                           |                | DI# 0000012  | I              | HB Section     | Various        |               |              |               |             |
|  |                |              |                |                |                |               |              |               |             |
| 4. DESCRIBE THE DETAILED ASSUMPT             |                |              |                |                |                | •             |              | •             | uested      |
| number of FTE were appropriate? From         |                |              | •              | •              |                | -             |              |               |             |
| outsourcing or automation considered?        | If based on n  | ew legislati | on, does requ  | lest tie to TA | FP fiscal note | e? If not, ex | plain why. D | etail which I | portions of |
| the request are one-times and how those      | amounts we     | re calculate | d.)            |                |                |               |              |               |             |
| The environminted even untifer the Field Ven | * 0005 may mla |              | an a 2 20/ nav | vinere eee fer |                |               |              |               |             |
| The appropriated amount for the Fiscal Year  | r 2025 pay pia | n was based  | on a 3.2% pa   | y increase for | employees.     |               |              |               |             |
|  |                |              |                |                |                |               |              |               |             |
|  |                |              |                |                |                |               |              |               |             |
|  |                |              |                |                |                |               |              |               |             |
|  |                |              |                |                |                |               |              |               |             |
|  |                |              |                |                |                |               |              |               |             |
|  |                |              |                |                |                |               |              |               |             |
| 5. BREAK DOWN THE REQUEST BY BUI             | DGET OBJEC     | T CLASS, J   | OB CLASS, A    | ND FUND SC     | URCE. IDEN     | ITIFY ONE-T   | IME COSTS.   |               |             |
|  |                |              |                |                |                |               |              |               |             |
|  | Gov Rec        | Gov Rec      | Gov Rec        | Gov Rec        | Gov Rec        | Gov Rec       | Gov Rec      | Gov Rec       | Gov Rec     |
|  | GR             | GR           | FED            | FED            | OTHER          | OTHER         | TOTAL        | TOTAL         | One-Time    |
| Budget Object Class/Job Class                | DOLLARS        | FTE          | DOLLARS        | FTE            | DOLLARS        | FTE           | DOLLARS      | FTE           | DOLLARS     |
|  |                |              |                |                |                |               |              |               |             |
| 100 - Salaries and Wages                     |                |              |                |                | 7,091          |               | 7,091        | 0.0           |             |
| Total PS                                     | 0              | 0.0          | 0              | 0.0            | 7,091          | 0.0           | 7,091        | 0.0           | 0           |
|  | -              |              | -              |                | ,              |               | <b>,</b>     |               |             |
| Grand Total                                  | 0              | 0.0          | 0              | 0.0            | 7,091          | 0.0           | 7,091        | 0.0           | 0           |
|  |                |              | •              |                | .,             |               | .,           |               | •           |
|  |                |              |                |                |                |               |              |               |             |
|  |                |              |                |                |                |               |              |               |             |
|  |                |              |                |                |                |               |              |               |             |
|  |                |              |                |                |                |               |              |               |             |

## **DECISION ITEM DETAIL**

| FY 2023 | FY 2023   | FY 2024  | FY 2024  | FY 2025  | FY 2025   | FY 2025   | FY 2025   |
|---------|---|--|--|--|---|---|---|
| ACTUAL  | ACTUAL  | BUDGET   | BUDGET   | DEPT REQ   | DEPT REQ  | GOV REC   | GOV REC   |
| DOLLAR  | FTE   | DOLLAR   | FTE  | DOLLAR   | FTE   | DOLLAR  | FTE   |
|         |   |  |  |  |   |   |   |
|         |   |  |  |  |   |   |   |
| 0       | 0.00  | 0  | 0.00   | 0  | 0.00  | 1,000   | 0.00  |
| 0       | 0.00  | 0  | 0.00   | 0  | 0.00  | 2,943   | 0.00  |
| 0       | 0.00  | 0  | 0.00   | 0  | 0.00  | 3,148   | 0.00  |
| 0       | 0.00  | 0  | 0.00   | 0  | 0.00  | 7,091   | 0.00  |
| \$0     | 0.00  | \$0  | 0.00   | \$0  | 0.00  | \$7,091   | 0.00  |
| \$0     | 0.00  | \$0  | 0.00   | \$0  | 0.00  | \$0   | 0.00  |
| \$0     | 0.00  | \$0  | 0.00   | \$0  | 0.00  | \$0   | 0.00  |
| \$0     | 0.00  | \$0  | 0.00   | \$0  | 0.00  | \$7,091   | 0.00  |
|         | ACTUAL<br>DOLLAR<br>0<br>0<br>0<br>0<br>0<br>0<br>0<br>50<br>\$0<br>\$0 | ACTUAL<br>DOLLAR         ACTUAL<br>FTE           0         0.00           0         0.00           0         0.00           0         0.00           0         0.00           0         0.00           0         0.00           0         0.00           \$0         0.00           \$0         0.00           \$0         0.00           \$0         0.00 | ACTUAL<br>DOLLAR         ACTUAL<br>FTE         BUDGET<br>DOLLAR           0         0.00         0           0         0.00         0           0         0.00         0           0         0.00         0           0         0.00         0           0         0.00         0           0         0.00         0           0         0.00         0           0         0.00         0           \$0         0.00         \$0           \$0         0.00         \$0 | ACTUAL<br>DOLLAR         ACTUAL<br>FTE         BUDGET<br>DOLLAR         BUDGET<br>FTE           0         0.00         0           0         0.00         0           0         0.00         0           0         0.00         0           0         0.00         0           0         0.00         0           0         0.00         0           0         0.00         0           0         0.00         0           0         0.00         0.00           0         0.00         0.00           \$0         0.00         \$0           \$0         0.00         \$0 | ACTUAL<br>DOLLAR         ACTUAL<br>FTE         BUDGET<br>DOLLAR         BUDGET<br>FTE         BUDGET<br>DOLLAR         DEPT REQ<br>DOLLAR           0         0.00         0         0.00         0 | ACTUAL<br>DOLLAR         ACTUAL<br>FTE         BUDGET<br>DOLLAR         BUDGET<br>FTE         DEPT REQ<br>DOLLAR         DEPT REQ<br>FTE           0         0.00         0         0.00         0         0.00           0         0.00         0         0.00         0         0.00           0         0.00         0         0.00         0         0.00           0         0.00         0         0.00         0         0.00           0         0.00         0         0.00         0         0.00           0         0.00         0         0.00         0         0.00           0         0.00         0         0.00         0         0.00           0         0.00         \$0         0.00         0         0.00           \$0         0.00         \$0         0.00         \$0         0.00           \$0         0.00         \$0         0.00         \$0         0.00           \$0         0.00         \$0         0.00         \$0         0.00 | ACTUAL<br>DOLLAR         ACTUAL<br>FTE         BUDGET<br>DOLLAR         BUDGET<br>FTE         DEPT REQ<br>DOLLAR         DEPT REQ<br>FTE         DEPT REQ<br>DOLLAR         GOV REC<br>DOLLAR           0         0.00         0         0.00         0         0.00         1,000           0         0.000         0         0.00         0         0,000         1,000           0         0.000         0         0.000         0         0,000         2,943           0         0.000         0         0.000         0         0,000         2,943           0         0.000         0         0.000         0         0,000         3,148           0         0.000         0         0.000         0         0,000         7,091           \$0         0.000         \$0         0.000         \$0         0.000         \$7,091           \$0         0.000         \$0         0.000         \$0         0.000         \$0         \$0           \$0         0.000         \$0         0.000         \$0         0.000         \$0         \$0 |

# Core State Treasurer's Office

#### CORE DECISION ITEM

|                 | tate Treasurer's Of | lice      |            |           | Budget Unit   | 27201C           |            |           |           |
|-----------------|---------------------|-----------|------------|-----------|---------------|------------------|------------|-----------|-----------|
| Division: Opera | ating Core          |           |            |           | _             |                  |            |           |           |
| Core            |                     |           | 1          |           | HB Section    | 12.185           |            |           |           |
| 1. CORE FINA    | NCIAL SUMMARY       |           |            |           |               |                  |            |           |           |
|                 |                     | 2025 Buda | et Request |           |               | EY 2025          | Governor's | Recommend | ation     |
|                 | GR                  | Federal   | Other      | Total     |               | GR               | Federal    | Other     | Total     |
| PS              | 0                   | 0         | 3,291,215  | 3,291,215 | PS –          | 0                | 0          | 3,291,215 | 3,291,215 |
| EE              | 0                   | 0         | 929,802    | 929,802   | EE            | 0                | 0          | 929,802   | 929,802   |
| PSD             | 0                   | 0         | 0          | 0         | PSD           | 0                | 0          | 0         | 0         |
| TRF             | 0                   | 0         | 0          | 0         | TRF           | 0                | 0          | 0         | 0         |
| Total           | 0                   | 0         | 4,221,017  | 4,221,017 | Total         | 0                | 0          | 4,221,017 | 4,221,017 |
| FTE             | 0.00                | 0.00      | 50.40      | 50.40     | FTE           | 0.00             | 0.00       | 50.40     | 50.40     |
| Est. Fringe     | 0                   | 0         | 1,983,593  | 1,983,593 | Est. Fringe   | 0                | 0          | 1,983,593 | 1,983,593 |
|                 | budgeted in House B | •         |            |           | Note: Fringes | budgeted in Ho   |            |           |           |
| •               | tly to MoDOT, Highw |           |            | -         |               | ctly to MoDOT, H |            |           |           |
|                 |                     |           |            |           |               |                  |            |           |           |
| Other Funds:    | STO Operating F     |           |            |           |               | STO Operating I  |            |           |           |
|                 | Central Check M     | •         | 15)        |           |               | Central Check N  | •          | 15)       |           |
|                 | Abandoned Fund      | (0863)    |            |           |               | Abandoned Fund   | 1 (0863)   |           |           |
|                 |                     |           |            |           | -             |                  | 4 (0000)   |           |           |

B) Receipt and Return of Unclaimed Property
 Increase Awareness of Unclaimed Property reporting requirements.
 Increase claimant activity through efficient and cost effective utilization of marketing and promotional events.

#### CORE DECISION ITEM

## Department: State Treasurer's Office Division: Operating Core

Budget Unit 27201C

Core

HB Section 12.185

3. PROGRAM LISTING (list programs included in this core funding)

Office of the Missouri State Treasurer

#### 4. FINANCIAL HISTORY

|           | Actual   | Actual   | Current Yr.  |   |   | ditures (All Funds)   |   |
|-----------|--|--|--|---|---|---|---|
| 3,655,785 | 3,682,066  | 3,885,237  | 4,221,017  |   |   |   |   |
| 0         | 0  | 0  | 0  | 3,500,000   |   |   |   |
| 0         | 0  | 0  | 0  | 0.000.000   |   | 2 785 848   | 2,889,285   |
| 3,655,785 | 3,682,066  | 3,885,237  | 4,221,017  | 3,000,000   |   | 2,700,010   |   |
|           |  |  |  | 2,500,000   | 2,518,399   |   |   |
| 2,518,399 | 2,785,848  | 2,889,285  | N/A  |   |   |   |   |
| 1,137,386 | 896,218  | 995,952  | N/A  | 2,000,000   |   |   |   |
|           |  |  |  | 1,500,000   |   |   |   |
| 0         | 0  | 0  | N/A  | 4 000 000   |   |   |   |
| 0         | 0  | 0  | N/A  | 1,000,000   |   |   |   |
| 1,137,386 | 896,218  | 995,952  | N/A  | 500,000   |   |   |   |
|           |  |  |  | 0   |   | I   | 1   |
| as of     | _·   |  |  |   | FY 2021   | FY 2022   | FY 2023   |
| -         | 0<br>0<br>3,655,785<br>2,518,399<br>1,137,386<br>0<br>0<br>1,137,386 | 0 0<br>0 0<br>3,655,785 3,682,066<br>2,518,399 2,785,848<br>1,137,386 896,218<br>0 0<br>0 0<br>0 0 | 0 0 0 0<br>3,655,785 3,682,066 3,885,237<br>2,518,399 2,785,848 2,889,285<br>1,137,386 896,218 995,952<br>0 0 0 0<br>1,137,386 896,218 995,952 | 0         0         0         0           0         0         0         0           3,655,785         3,682,066         3,885,237         4,221,017           2,518,399         2,785,848         2,889,285         N/A           1,137,386         896,218         995,952         N/A           0         0         0         N/A           1,137,386         896,218         995,952         N/A | 0       0       0       0       3,500,000         0       0       0       0       0       3,000,000         3,655,785       3,682,066       3,885,237       4,221,017       2,500,000         2,518,399       2,785,848       2,889,285       N/A       2,500,000         1,137,386       896,218       995,952       N/A       1,500,000         0       0       0       N/A       1,000,000         1,137,386       896,218       995,952       N/A       0         0       0       0       N/A       1,000,000 | 0       0       0       0       3,500,000         3,655,785       3,682,066       3,885,237       4,221,017       3,000,000         2,518,399       2,785,848       2,889,285       N/A       2,500,000       2,518,399         2,518,399       2,785,848       2,889,285       N/A       2,000,000       1,500,000         0       0       0       N/A       1,500,000       1,500,000         1,137,386       896,218       995,952       N/A       1,000,000       1,500,000         1,137,386       896,218       995,952       N/A       1,000,000       0         0       0       0       N/A       1,000,000       0         1,137,386       896,218       995,952       N/A       500,000       0         0       0       0       N/A       500,000       0 | 0       0       0       0       3,500,000         3,655,785       3,682,066       3,885,237       4,221,017       3,000,000       2,785,848         2,518,399       2,785,848       2,889,285       N/A       2,500,000       2,518,399         1,137,386       896,218       995,952       N/A       2,000,000       1,500,000         0       0       0       N/A       1,000,000       1,500,000         1,137,386       896,218       995,952       N/A       500,000       1,500,000         0       0       N/A       1,000,000       1,500,000       1,500,000         0       0       N/A       1,000,000       1,500,000       1,500,000         0       0       N/A       500,000       1,500,000       1,500,000 |

NOTES:

#### STATE OFFICE OF STATE TREASURER

#### 5. CORE RECONCILIATION DETAIL

|                         | Budget |       |    |        |   |           |           |   |
|-------------------------|--------|-------|----|--------|---|-----------|-----------|---|
|                         | Class  | FTE   | GR | Federa | I | Other     | Total     | Ε |
| TAFP AFTER VETOES       |        |       |    |        |   |           |           |   |
|                         | PS     | 50.40 | (  | )      | 0 | 3,291,215 | 3,291,215 |   |
|                         | EE     | 0.00  | (  | )      | 0 | 929,802   | 929,802   |   |
|                         | Total  | 50.40 | (  | )      | 0 | 4,221,017 | 4,221,017 | - |
| DEPARTMENT CORE REQUEST |        |       |    |        |   |           |           |   |
|                         | PS     | 50.40 | (  | )      | 0 | 3,291,215 | 3,291,215 |   |
|                         | EE     | 0.00  | (  | )      | 0 | 929,802   | 929,802   |   |
|                         | Total  | 50.40 | (  | )      | 0 | 4,221,017 | 4,221,017 | - |
| GOVERNOR'S RECOMMENDED  | CORE   |       |    |        |   |           |           |   |
|                         | PS     | 50.40 | (  | )      | 0 | 3,291,215 | 3,291,215 |   |
|                         | EE     | 0.00  | (  | )      | 0 | 929,802   | 929,802   |   |
|                         | Total  | 50.40 | (  | )      | 0 | 4,221,017 | 4,221,017 | - |

## **DECISION ITEM SUMMARY**

| Budget Unit<br>Decision Item<br>Budget Object Summary | FY 2023<br>ACTUAL | FY 2023<br>ACTUAL | FY 2024<br>BUDGET | FY 2024<br>BUDGET | FY 2025<br>DEPT REQ | FY 2025<br>DEPT REQ | FY 2025<br>GOV REC | FY 2025<br>GOV REC |
|---|-------------------|-------------------|-------------------|-------------------|---------------------|---------------------|--------------------|--------------------|
| Fund  | DOLLAR            | FTE               | DOLLAR            | FTE               | DOLLAR              | FTE                 | DOLLAR             | FTE                |
| OFFICE OF STATE TREASURER                             |                   |                   |                   |                   |                     |                     |                    |                    |
| MO ABLE Funding - 1272004                             |                   |                   |                   |                   |                     |                     |                    |                    |
| EXPENSE & EQUIPMENT                                   |                   |                   |                   |                   |                     |                     |                    |                    |
| STATE TREASURER'S GEN OPERATIO                        | 0                 | 0.00              | 0                 | 0.00              | 45,564              | 0.00                | 45,564             | 0.00               |
| TOTAL - EE  | 0                 | 0.00              | 0                 | 0.00              | 45,564              | 0.00                | 45,564             | 0.00               |
| TOTAL   | 0                 | 0.00              | 0                 | 0.00              | 45,564              | 0.00                | 45,564             | 0.00               |
| STO Operating Pay Plan NDI - 1272005                  |                   |                   |                   |                   |                     |                     |                    |                    |
| PERSONAL SERVICES<br>STATE TREASURER'S GEN OPERATIO   | 0                 | 0.00              | 0                 | 0.00              | 72,476              | 0.00                | 0                  | 0.00               |
| CENTRAL CHECK MAIL SERV REVOLV                        | 0                 | 0.00              | 0                 | 0.00              | 1,796               | 0.00                | 0                  | 0.00               |
| ABANDONED FUND ACCOUNT                                | 0                 | 0.00              | 0                 | 0.00              | 90,726              | 0.00                | 0                  | 0.0                |
| TOTAL - PS  | 0                 | 0.00              | 0                 | 0.00              | 164,998             | 0.00                | 0                  | 0.0                |
| TOTAL   | 0                 | 0.00              | 0                 | 0.00              | 164,998             | 0.00                | 0                  | 0.00               |
| CORE  |                   |                   |                   |                   |                     |                     |                    |                    |
| PERSONAL SERVICES                                     |                   |                   |                   |                   |                     |                     |                    |                    |
| STATE TREASURER'S GEN OPERATIO                        | 1,674,083         | 23.80             | 2,395,825         | 31.90             | 2,395,825           | 31.90               | 2,395,825          | 31.90              |
| CENTRAL CHECK MAIL SERV REVOLV                        | 13,265            | 0.42              | 15,340            | 0.50              | 15,340              | 0.50                | 15,340             | 0.50               |
| ABANDONED FUND ACCOUNT                                | 586,163           | 13.58             | 880,050           | 18.00             | 880,050             | 18.00               | 880,050            | 18.00              |
| TOTAL - PS  | 2,273,511         | 37.80             | 3,291,215         | 50.40             | 3,291,215           | 50.40               | 3,291,215          | 50.40              |
| EXPENSE & EQUIPMENT                                   |                   |                   |                   |                   |                     |                     |                    |                    |
| STATE TREASURER'S GEN OPERATIO                        | 444,340           | 0.00              | 706,202           | 0.00              | 706,202             | 0.00                | 706,202            | 0.00               |
| CENTRAL CHECK MAIL SERV REVOLV                        | 48,921            | 0.00              | 100,000           | 0.00              | 100,000             | 0.00                | 100,000            | 0.00               |
| ABANDONED FUND ACCOUNT                                | 122,513           | 0.00              | 123,600           | 0.00              | 123,600             | 0.00                | 123,600            | 0.00               |
| TOTAL - EE  | 615,774           | 0.00              | 929,802           | 0.00              | 929,802             | 0.00                | 929,802            | 0.00               |
| TOTAL   | 2,889,285         | 37.80             | 4,221,017         | 50.40             | 4,221,017           | 50.40               | 4,221,017          | 50.40              |
| Pay Plan - 0000012                                    |                   |                   |                   |                   |                     |                     |                    |                    |
| PERSONAL SERVICES                                     |                   |                   |                   |                   |                     |                     |                    |                    |
| STATE TREASURER'S GEN OPERATIO                        | 0                 | 0.00              | 0                 | 0.00              | 0                   | 0.00                | 76,661             | 0.00               |
| CENTRAL CHECK MAIL SERV REVOLV                        | 0                 | 0.00              | 0                 | 0.00              | 0                   | 0.00                | 491                | 0.00               |

|                           |             |         |             |         |             | DEC      | ISION ITEM  | SUMMAR  |
|---------------------------|-------------|---------|-------------|---------|-------------|----------|-------------|---------|
| Budget Unit               |             |         |             |         |             |          |             |         |
| Decision Item             | FY 2023     | FY 2023 | FY 2024     | FY 2024 | FY 2025     | FY 2025  | FY 2025     | FY 2025 |
| Budget Object Summary     | ACTUAL      | ACTUAL  | BUDGET      | BUDGET  | DEPT REQ    | DEPT REQ | GOV REC     | GOV REC |
| Fund                      | DOLLAR      | FTE     | DOLLAR      | FTE     | DOLLAR      | FTE      | DOLLAR      | FTE     |
| OFFICE OF STATE TREASURER |             |         |             |         |             |          |             |         |
| Pay Plan - 0000012        |             |         |             |         |             |          |             |         |
| PERSONAL SERVICES         |             |         |             |         |             |          |             |         |
| ABANDONED FUND ACCOUNT    | 0           | 0.00    | 0           | 0.00    | 0           | 0.00     | 28,162      | 0.00    |
| TOTAL - PS                | 0           | 0.00    | 0           | 0.00    | 0           | 0.00     | 105,314     | 0.00    |
| TOTAL                     | 0           | 0.00    | 0           | 0.00    | 0           | 0.00     | 105,314     | 0.00    |
| GRAND TOTAL               | \$2,889,285 | 37.80   | \$4,221,017 | 50.40   | \$4,431,579 | 50.40    | \$4,371,895 | 50.40   |

#### FLEXIBILITY REQUEST FORM

| BUDGET UNIT NUMB                                      | ER: 27        | 201C            |                     |                      | DEPARTMENT:                           | 5          | State Tr | easurer's Offi | се              |                   |
|---|---------------|-----------------|---------------------|----------------------|---------------------------------------|------------|----------|----------------|-----------------|-------------------|
| BUDGET UNIT NAME:                                     | St            | ate Treasurer   |                     |                      |                                       |            |          |                |                 |                   |
| HOUSE BILL SECTION                                    | N: 12         | .185            |                     |                      | DIVISION:                             | C          | Operati  | ng Core        |                 |                   |
| 1. Provide the amoun                                  |               |                 |                     |                      |                                       |            |          |                |                 |                   |
| requesting in dollar a                                | •             | -               | -                   | •                    | •                                     |            | -        |                | -               |                   |
| provide the amount by                                 | y fund of f   | lexibility you  | i are requesti      | ing in dollar        | and percentage t                      | erms and   | d expla  | ain why the fl | exibility is ne | eded.             |
| The State Treasurer's Off                             |               |                 |                     |                      |                                       |            |          |                |                 |                   |
| in workflow by shifting res                           |               |                 |                     |                      |                                       |            |          |                |                 |                   |
| Central Check Mail Fund                               | 0515 and A    | bandoned Fun    | d 0863. E&E F       | unds: STO G          | eneral Operating Fu                   | nd 0164, ( | Central  | Check Mail Fur | nd 0515 and Ab  | andoned Fund      |
| 0863.   |               |                 |                     |                      |                                       |            |          |                |                 |                   |
|   | DEPARTN       | IENT REQUES     | бТ                  |                      |                                       | GOV        | /ERNOI   | R RECOMMEN     | DATION          |                   |
|   |               |                 |                     | Flex                 |                                       |            |          |                |                 |                   |
|   | PS or         | _               | % Flex              | Request              |                                       | PS or      |          | 100% Flex      |                 | Flex Gov          |
| Section   | E&E           | Core            | Requested           | Amount               | Section                               |            | Core     | Requested      | Rec             | Rec Amount        |
|   | PS<br>F * F   | 3,291,215       | 100%                | 3,291,215            |                                       | PS         |          |                |                 |                   |
| Total Request   | E&E           | 929,802         | <u>100%</u><br>100% | 929,802<br>4,221,017 | Total Gov Rec                         | E&E        |          |                |                 |                   |
| Total Request   |               | 4,221,017       | 100 %               | 4,221,017            | Total Gov Rec                         |            |          |                |                 |                   |
|   |               |                 |                     |                      |                                       |            |          |                |                 |                   |
| 2. Estimate how muc                                   |               |                 | d for the bud       | get year. Ho         | w much flexibilit                     | y was us   | ed in t  | he Prior Yea   | r Budget and    | the Current       |
| Year Budget? Please                                   | specify th    | ie amount.      |                     |                      |                                       |            |          |                |                 |                   |
|   |               |                 |                     | CURRENT              | YEAR                                  |            |          | BUDGE          | <b>FREQUEST</b> |                   |
| PRIOR   |               |                 |                     | TIMATED AM           |                                       |            |          |                | D AMOUNT OF     |                   |
| ACTUAL AMOUNT O                                       | F FLEXIBIL    | ITY USED        | FLEXIE              | BILITY THAT V        | VILL BE USED                          |            | F        | LEXIBILITY TH  | IAT WILL BE     | USED              |
|   |               |                 |                     |                      |                                       |            |          |                |                 |                   |
| 3.8   | 6%            |                 |                     | Unknow               | 'n                                    |            |          | Un             | known           |                   |
|   |               |                 |                     |                      |                                       |            |          |                |                 |                   |
| 3. Please explain how f                               | lexibility wa | as used in the  | prior and/or c      | urrent years.        |                                       |            |          |                |                 |                   |
|   |               |                 |                     |                      |                                       |            |          |                |                 |                   |
|   |               | IOR YEAR        |                     |                      |                                       |            |          | RRENT YEAR     |                 |                   |
|   | EXPLAII       | N ACTUAL US     | E                   |                      |                                       |            | EXPLA    | IN PLANNED     | USE             |                   |
| The State Treasurer's C<br>Flexibility allows the Sta |               |                 |                     |                      | The State Treas<br>Flexibility allows |            |          |                |                 |                   |
| to improve customer se<br>resources between E&E       | rvice or mak  | ke changes in p |                     |                      |                                       | mer servio | ce or ma | ake changes in |                 | hifting resources |

#### **DECISION ITEM DETAIL Budget Unit** FY 2023 FY 2023 FY 2024 FY 2024 FY 2025 FY 2025 FY 2025 FY 2025 **Decision Item** ACTUAL ACTUAL BUDGET BUDGET DEPT REQ DEPT REQ GOV REC GOV REC **Budget Object Class** DOLLAR FTE DOLLAR FTE DOLLAR FTE DOLLAR FTE OFFICE OF STATE TREASURER CORE HOURLY/INTERN 13.005 0.14 91.390 0.00 91.390 0.00 91.390 0.00 TREASURY COORDINATOR I 18.388 0.50 46.538 1.00 46.538 1.00 46.538 1.00 CASH MANAGER I 0 0.00 53,328 1.00 53.328 1.00 53.328 1.00 CASH MANAGER II 49.624 0.94 0 0.00 0 0.00 0 0.00 CASH MANAGER III 58.928 0.94 63.635 1 00 63.635 1 00 63.635 1.00 TREASURY ANALYST I 59,783 1.28 53,328 1.00 53,328 1.00 53,328 1.00 TREASURY ANALYST III 58,928 0.94 63,635 1.00 63,635 1.00 63,635 1.00 TIME DEPOSIT COORDINATOR 56,191 0.94 0 0.00 0 0.00 0 0.00 ASSISTANT DIR OF INVESTMENTS 0 0.00 108,700 1.00 108,700 1.00 108,700 1.00 **DIR OF UNCLAIMED PROPERTY** 99,434 0.95 104,935 1.00 104,935 1.00 104,935 1.00 COMMUNICATIONS COORDINATOR 0 0.00 43,062 1.00 43,062 1.00 43,062 1.00 RESEARCH SPECIALIST 55,145 1.62 39,830 1.00 39,830 1.00 39,830 1.00 **RESEARCH SPECIALIST II** 28,764 0.79 43,371 1.00 43,371 1.00 43,371 1.00 ASST DIR OF UNCLAIMED PROPERTY 70,530 0.95 165,541 2.00 165,541 2.00 165,541 2.00 **BUDGET & TRANSPARENCY COOR** 53,506 0.76 73,394 1.00 73,394 1.00 73,394 1.00 SR HOLDER & CASH COORD 38,718 1.06 48,711 1.00 48,711 1.00 48,711 1.00 PROCESSING CLERK I 78,381 2.47 140,519 4.00 140,519 4.00 140,519 4.00 **PROCESSING CLERK II** 84,140 2.46 158,387 4.00 158,387 4.00 158,387 4.00 SECURITIES SPECIALIST 77.506 2.00 2.00 2.00 1.91 89,499 89,499 89.499 UCP OPERATIONS ANALYST 53,545 89,257 89,257 2.00 89,257 2.00 1.37 2.00 STATE TREASURER 102.122 0.92 113.201 1.00 113.201 1.00 113.201 1.00 DEPUTY STATE TREASURER 108.103 0.89 130.494 1.00 130.494 1.00 130.494 1.00 1.227 1.227 ASST DEPUTY STATE TREASURER 15.666 0.25 1.227 0.00 0.00 0.00 RECEPTIONIST 0 0.00 30.657 1.00 30.657 1.00 30.657 1.00 SR. GENERAL SERVICES ASSOCIATE 3.139 0.08 36.812 1.00 36.812 1.00 36.812 1.00 SENIOR POLICY ADVISOR 26.405 0.23 64.335 1.00 64.335 1.00 64.335 1.00 ADMINISTRATIVE SERVICES COORD 46.826 0.89 62.154 1.00 62.154 1.00 62.154 1.00 EXECUTIVE ASSISTANT I 19.041 0.22 0 0.00 0 0.00 0 0.00 GENERAL SERVICES SUPERVISOR 37.527 0.86 0 0.00 0 0.00 0 0.00 EXECUTIVE ASSISTANT II 0 0.00 52.005 1.00 52,005 1.00 52.005 1.00 INFORMATION TECHNOLOGY SUPERVIS 75,143 0.94 79,638 1.00 79,638 1.00 79,638 1.00 COMMUNICATIONS DIRECTOR 80,027 0.90 98,753 1.00 98,753 1.00 98,753 1.00

Page 4 of 27

#### **DECISION ITEM DETAIL Budget Unit** FY 2023 FY 2023 FY 2024 FY 2024 FY 2025 FY 2025 FY 2025 FY 2025 **Decision Item** ACTUAL ACTUAL BUDGET BUDGET DEPT REQ DEPT REQ GOV REC GOV REC **Budget Object Class** DOLLAR FTE DOLLAR FTE DOLLAR FTE DOLLAR FTE OFFICE OF STATE TREASURER CORE **GENERAL COUNSEL** 98.884 0.88 118.757 1.00 118.757 1.00 118.757 1.00 SENIOR COMPLIANCE AUDITOR 367 0.00 0 0.00 0 0.00 0 0.00 GENERAL SERVICES ASSOCIATE 90.181 2.81 79.847 2.00 79.847 2.00 79.847 2.00 **DIRECTOR OF GENERAL & ADMIN SERVI** 48,936 0.61 65.478 1.00 65,478 1.00 65.478 1.00 CHIEF OF STAFF 76.389 0.80 101.804 1 00 101.804 1 00 101.804 1.00 INVESTMENT ANALYST 0 0.00 9,255 0.40 9,255 0.40 9,255 0.40 DIRECTOR OF BANKING 87,778 0.95 111,320 1.00 111,320 1.00 111,320 1.00 INVESTMENT COORDINATOR I 0 0.00 49,128 1.00 49,128 1.00 49,128 1.00 SENIOR INVESTMENT COORDINATOR 0 0.00 60,825 1.00 60,825 1.00 60,825 1.00 LINKED DEPOSIT COORDINATOR 30,389 0.78 33,252 1.00 33,252 1.00 33,252 1.00 INVESTMENT COORDINATOR II 49,830 0.99 106,444 2.00 106,444 2.00 106,444 2.00 DIRECTOR OF INVESTMENTS 113,696 0.94 182,625 1.00 182,625 1.00 182,625 1.00 ASST DIRECTOR OF BANKING 83,740 0.94 88,259 1.00 88,259 1.00 88,259 1.00 INFORMATION TECHNOLOGIST IV 124,806 1.90 137,885 2.00 137,885 2.00 137,885 2.00 **TOTAL - PS** 2,273,511 37.80 3,291,215 50.40 3,291,215 50.40 3,291,215 50.40 TRAVEL, IN-STATE 0.00 0.00 0.00 1,329 0.00 8,295 8,295 8,295 TRAVEL, OUT-OF-STATE 7,713 18,073 0.00 0.00 18,073 0.00 0.00 18,073 SUPPLIES 89,793 0.00 0.00 0.00 136,861 136,861 0.00 136,861 PROFESSIONAL DEVELOPMENT 12,544 0.00 42,157 0.00 42,157 0.00 42,157 0.00 **COMMUNICATION SERV & SUPP** 58,941 0.00 46,997 0.00 46,997 0.00 46,997 0.00 PROFESSIONAL SERVICES 401,864 0.00 478,740 0.00 478,740 0.00 478,740 0.00 HOUSEKEEPING & JANITORIAL SERV 6.170 0.00 2.150 0.00 2.150 0.00 2.150 0.00 **M&R SERVICES** 71.578 0.00 0.00 71.578 28.612 0.00 71.578 0.00 COMPUTER EQUIPMENT 5.126 0.00 67.047 0.00 67.047 0.00 67.047 0.00 MOTORIZED EQUIPMENT 0 100 0.00 0.00 100 0.00 100 0.00 OFFICE EQUIPMENT 1.848 0.00 40.334 0.00 40.334 0.00 40.334 0.00 OTHER EQUIPMENT 0 0.00 11.700 0.00 11.700 0.00 11.700 0.00 **BUILDING LEASE PAYMENTS** 0 0.00 200 0.00 200 0.00 200 0.00 0 **EQUIPMENT RENTALS & LEASES** 0.00 1.120 0.00 1.120 0.00 1.120 0.00

## **DECISION ITEM DETAIL**

| Budget Unit               | FY 2023     | FY 2023 | FY 2024     | FY 2024 | FY 2025     | FY 2025  | FY 2025     | FY 2025 |
|---------------------------|-------------|---------|-------------|---------|-------------|----------|-------------|---------|
| Decision Item             | ACTUAL      | ACTUAL  | BUDGET      | BUDGET  | DEPT REQ    | DEPT REQ | GOV REC     | GOV REC |
| Budget Object Class       | DOLLAR      | FTE     | DOLLAR      | FTE     | DOLLAR      | FTE      | DOLLAR      | FTE     |
| OFFICE OF STATE TREASURER |             |         |             |         |             |          |             |         |
| CORE                      |             |         |             |         |             |          |             |         |
| MISCELLANEOUS EXPENSES    | 1,834       | 0.00    | 4,450       | 0.00    | 4,450       | 0.00     | 4,450       | 0.00    |
| TOTAL - EE                | 615,774     | 0.00    | 929,802     | 0.00    | 929,802     | 0.00     | 929,802     | 0.00    |
| GRAND TOTAL               | \$2,889,285 | 37.80   | \$4,221,017 | 50.40   | \$4,221,017 | 50.40    | \$4,221,017 | 50.40   |
| GENERAL REVENUE           | \$0         | 0.00    | \$0         | 0.00    | \$0         | 0.00     | \$0         | 0.00    |
| FEDERAL FUNDS             | \$0         | 0.00    | \$0         | 0.00    | \$0         | 0.00     | \$0         | 0.00    |
| OTHER FUNDS               | \$2,889,285 | 37.80   | \$4,221,017 | 50.40   | \$4,221,017 | 50.40    | \$4,221,017 | 50.40   |

| PROGRAM DESCRIPT   | ION   |   |
|--|---|---|
| Department: State Treasurer's Office   | HB Section(s):  | 12.185  |
| Program Name: Investments, Banking, General Services   |   |   |
| Program is found in the following core budget(s): State Treasurer's Office Core  |   |   |
| 1a. What strategic priority does this program address?   |   |   |
| The operations of the State Treasurer's Office carry out the duties assigned to the Office or statutes. These operations manage and perform the investment of state funds; the mainter of funds from the treasury; the separate accounting of the funds of the state; and the distribution of funds from the treasury; the separate accounting of the funds of the state; and the distribution of funds from the treasury; the separate accounting of the funds of the state; and the distribution of funds from the treasury; the separate accounting of the funds of the state; and the distribution of funds from the treasury; the separate accounting of the funds of the state; and the distribution of funds from the treasury; the separate accounting of the funds of the state; and the distribution of the state funds of the state; and the distribution of the state; and t | nance and reconciliation of bank acco   |   |
| Pursuant to Article IV, Section 15, of the Missouri Constitution, the Treasurer is to be the c<br>Government. The Treasurer shall deposit all moneys not needed for current expenses in ir   |   |   |
| Pursuant to Chapter 30, RSMo, the Treasurer shall disburse state moneys upon warrants of payment are properly drawn against a legal appropriation and do not exceed the amount or not presented within one year of issuance; shall distribute interest earned on investments to maintain an investment policy and invest state funds in accordance with that policy; shall e depositaries; shall keep separate accounts of the funds of the state; shall report to the Gov General Assembly as required by statute; and shall manage any linked deposits placed ac   | of the appropriation; shall issue a duplic<br>to the funds according to law; shall con<br>ensure sufficient and satisfactory collate<br>vernor, Commissioner of Administratio | cate payment for any payments<br>tract with state depositaries; shall<br>eral is pledged by state |
| 1b. What does this program do?   |   |   |
| The State Treasurer's Office ensures that state funds are invested according to law, maint services which provide quality cash management services, distributes interest to the funds service to taxpayers and state agency personnel, establishes and administers policies for the Missouri ABLE Program, Missouri's 529 Education Plan, and the MOScholars Program to processes replacement checks.  | for the state, settles claims against th<br>the Missouri Linked Deposit Program,  | e Second Injury Fund, provides<br>the Missouri ABLE Program,                                      |

|   |         |          | PR           | OGRAM DES    | CRIPTION |          |               |          |          |
|---|---------|----------|--------------|--------------|----------|----------|---------------|----------|----------|
| epartment: State Treasurer's                                    |         |          |              |              |          | HE       | B Section(s): | 12.      | 185      |
| ogram Name: Investments,  |         |          |              | o Office Cor |          |          |               |          |          |
| ogram is found in the follow . Provide an activity meas         |         |          | le Treasurer | s Office Cor | e        |          |               |          |          |
|   | FY 2021 |          | FY 2         | 2022         | FY 2     | 2023     | FY 2024       | FY 2025  | FY 2026  |
|   | Proj.   | Actual   | Proj.        | Actual       | Proj.    | Actual   | Proj.         | Target   | Target   |
| Missouri Linked Deposits<br>and General Time<br>Deposits Placed | 1,700   | 943      | 1,100        | 809          | 1,000    | 1,237    | 1,300         | 1,100    | 1,000    |
| Dollar Amount of State<br>Payments Processed                    | 29.500b | 31.695 b | 30.500 b     | 33.723 b     | 31.500 b | 39.765 b | 40.000 b      | 41.000 b | 41.500 b |
| Demand Bank Accounts<br>Managed                                 | 123     | 119      | 119          | 125          | 125      | 120      | 120           | 120      | 120      |

## 2b. Provide a measure(s) of the program's quality.

|  | FY 2021 |        | FY 2022 |        | FY 2  | 2023   | FY 2024 | FY 2025 | FY 2026 |
|--|---------|--------|---------|--------|-------|--------|---------|---------|---------|
|  | Proj.   | Actual | Proj.   | Actual | Proj. | Actual | Proj.   | Target  | Target  |
| Proactive Letters & Affidavits Sent  | 8,000   | 9,559  | 8,100   | 7,953  | 8,200 | 7,024  | 8,200   | 8,300   | 8,500   |
| ACH (Electronic<br>Payment) Activity as a<br>percent of total<br>disbursements | 75.0%   | 76.6%  | 77.0%   | 74.8%  | 77.5% | 73.8%  | 77.5%   | 78.0%   | 78.5%   |

| rtment: State Treasurer's  | Office     |                        |              |               |       | HE     | B Section(s): | 12.     | 185     |
|--|------------|------------------------|--------------|---------------|-------|--------|---------------|---------|---------|
| am Name: Investments, I  |            | eneral Servic          | es           |               |       |        | <u> </u>      |         | 100     |
| am is found in the follow  |            |                        | te Treasurer | 's Office Cor | e     |        |               |         |         |
| Provide a measure(s) of the second seco | he program | 's impact.             |              |               |       |        |               |         |         |
|  | FY 2       | 2021                   | FY 2         | 2022          | FY 2  | 2023   | FY 2024       | FY 2025 | FY 2026 |
|  | Proj.      | Actual                 | Proj.        | Actual        | Proj. | Actual | Proj.         | Target  | Target  |
| Assets Under<br>Management (includes<br>STO Portfolio, MO ABLE,<br>MOST 529 plan)  | 9.85b      | 14.2b                  | 15b          | 19b           | 18b   | 21.7b  | 20b           | 18b     | 16b     |
| Dollar Amount of Linked<br>Deposits Outstanding  | 500m       | 293m                   | 350m         | 269m          | 300m  | 509m   | 800m          | 800m    | 800m    |
| Provide a measure(s) of t  |            | <b>'s efficiency</b> . |              | 2022          | FY 2  | 2023   | FY 2024       | FY 2025 | FY 2026 |
|  | Proj.      | Actual                 | Proj.        | Actual        | Proj. | Actual | Proj.         | Target  | Target  |
| State Investment Returns<br>as a percent of average 3<br>month T-Bill rate<br>(USGG3M)   | 400%       | 900%                   | 250%         | 154%          | 200%  | 57%    | 70%           | 100%    | 150%    |
|  |            |                        |              |               |       |        |               |         |         |

|                        |   | PROGRAM DESCRIP                          | PTION                            |                                 |
|------------------------|---|--|----------------------------------|---------------------------------|
|                        | stments, Banking, General S   | ervices<br>State Treasurer's Office Core | HB Section(s                     | s): <u>12.185</u>               |
|                        | penditures for the prior three  | fiscal years and planned expendit        | ures for the current fiscal year | . (Note: Amounts do not include |
|                        |   | Program Expanditura Hi                   | ston                             |                                 |
| 6,000,000              | ور به محمد المحمد ا<br>مد محمد المحمد محمد محمد محمد محمد محمد محمد محمد | FY 22 Actual                             | FY 23 Actual                     | FY 24 Planned                   |
| 4. What are the sour   | rces of the "Other " funds?   | □GR □FEDERAL ■OTHER                      | ■TOTAL                           |                                 |
| State Treasurer's Ge   | eneral Operations Fund (0164);  | Abandoned Fund PS (0863); Centra         | l Check Mail Fund (0515); Treas  | urer's Information Fund (0255)  |
| 5. What is the autho   | rization for this program, i.e.,  | federal or state statute, etc.? (Inc     | lude the federal program num     | ber, if applicable.)            |
| Chapters 30 and 44     | 7, RSMo.  |  |                                  |                                 |
| 6. Are there federal I | matching requirements? If ye  | es, please explain.                      |                                  |                                 |
| No                     |   |  |                                  |                                 |
| 7. Is this a federally | mandated program? If yes, p   | lease explain.                           |                                  |                                 |
| No                     |   |  |                                  |                                 |



#### OF RANK: 5 10 **Department: State Treasurer's Office** Budget Unit 27201C Division: Operating Core DI Name: STO Pay Plan FY25 DI#1272005 **HB** Section 12.185 1. AMOUNT OF REQUEST FY 2025 Budget Request FY 2025 Governor's Recommendation GR Federal Other Total GR Federal Other Total PS 0 0 164.998 164.998 PS 0 0 0 0 EE 0 0 0 0 EE 0 0 0 0 PSD 0 0 0 0 **PSD** 0 0 0 0 TRF 0 0 0 TRF 0 0 0 0 0 164.998 Total 0 0 164.998 Total 0 0 0 0 FTE 0.00 0.00 0.00 FTE 0.00 0.00 0.00 0.00 0.00 61,495 Est. Fringe 0 0 61.495 Est. Fringe 0 0 0 0 Note: Fringes budgeted in House Bill 5 except for certain fringes Note: Fringes budgeted in House Bill 5 except for certain fringes budgeted directly to MoDOT, Highway Patrol, and Conservation. budgeted directly to MoDOT, Highway Patrol, and Conservation. Other Funds: STO Operating Fund (0164) Other Funds: STO Operating Fund (0164) Central Check Mail Fund (0515) Central Check Mail Fund (0515) Abandoned Fund (0863) Abandoned Fund (0863) Non-Counts: Non-Counts: 2. THIS REQUEST CAN BE CATEGORIZED AS: New Program New Legislation Fund Switch Program Expansion Federal Mandate Cost to Continue GR Pick-Up Space Request Equipment Replacement Х Pay Plan Other: 3. WHY IS THIS FUNDING NEEDED? PROVIDE AN EXPLANATION FOR ITEMS CHECKED IN #2. INCLUDE THE FEDERAL OR STATE STATUTORY OR CONSTITUTIONAL AUTHORIZATION FOR THIS PROGRAM. In order to carry out the operations of the State Treasurer's Office, the STO is requesting a new pay plan for positions essential to the office. The State of Missouri relies on the Missouri State Treasurer's Office to receive and invest the states moneys; post receipts to the proper funds; all state banking services; administer the Unclaimed Property, MO Scholars, and MO BUCK\$ programs; replace lost or stolen state checks; and distribute checks through a central mail service. To remain competitive in the current employment landscape and preserve the financial well-being of its employees, the State Treasurer's Office must increase salaries. If the State Treasurer's Office is not able to hire and retain individuals for positions within the office, it will be difficult to maintain operations. 30

**NEW DECISION ITEM** 

#### NEW DECISION ITEM

RANK: <u>5</u> OF <u>10</u>

| Department: State Treasurer's Office   |                  |            |                | Budget Unit    | 27201C           |               |                   |              |                     |
|--|------------------|------------|----------------|----------------|------------------|---------------|-------------------|--------------|---------------------|
| Division: Operating Core   |                  | 1#4070005  |                |                | 40.405           |               |                   |              |                     |
| DI Name: STO Pay Plan FY25   | L                | DI#1272005 |                | HB Section     | 12.185           |               |                   |              |                     |
| 4. DESCRIBE THE DETAILED ASSUMPT   |                  |            |                |                |                  |               |                   |              | -                   |
| number of FTE were appropriate? From   |                  |            |                |                |                  |               |                   |              |                     |
| outsourcing or automation considered?<br>the request are one-times and how those       |                  | -          | •              | uest tie to TA | FP fiscal not    | e? If not, ex | plain why.        | Detail which | portions of         |
| The request are one-times and now those  | amounts we       |            | <u>(1.)</u>    |                |                  |               |                   |              |                     |
| To continue the STO's goal of attracting q   |                  |            |                |                |                  |               |                   |              |                     |
| increase, wages will again be stagnant an  |                  |            |                |                |                  |               |                   |              |                     |
| and non-governmental opportunities in the last 12 months indicates that hiring new end |                  |            |                |                |                  |               |                   |              |                     |
| Statistics data for comparable job types in  |                  |            |                |                |                  |               |                   |              |                     |
| 12 months, and CPI less food and energy  |                  |            |                |                |                  |               |                   |              |                     |
| wage was \$15.00 per hour. By compariso  | n, the lowest pa | aid STO em | ployees make   | about \$16.30  | per hour.        |               |                   |              |                     |
| 5. BREAK DOWN THE REQUEST BY BU  |                  |            |                |                | DURCE. IDEI      | NTIFY ONE-    | <b>FIME COSTS</b> |              |                     |
|  |                  | Dept Req   | Dept Req       | Dept Req       | Dept Req         | Dept Req      | Dept Req          | Dept Req     | Dept Req            |
| Budget Object Class/Job Class  | GR<br>DOLLARS    | GR<br>FTE  | FED<br>DOLLARS | FED<br>FTE     | OTHER<br>DOLLARS | OTHER<br>FTE  | TOTAL<br>DOLLARS  | TOTAL<br>FTE | One-Time<br>DOLLARS |
|  | DOLLARS          | 116        | DOLLARS        | 115            | DOLLARS          | 116           | 0                 | 116          | DOLLARS             |
| Salaries and Wages   |                  |            |                |                | 164,998          |               | 164,998           | 0.0          |                     |
| Total PS   | 0                | 0.0        | 0              | 0.0            | 164,998          | 0.0           | 164,998           | 0.0          | 0                   |
|  |                  |            |                |                |                  |               | 0                 |              |                     |
|  |                  |            |                |                |                  |               | 0                 |              |                     |
|  |                  |            |                |                |                  |               | 0                 |              |                     |
| Total EE   | 0                |            | 0              |                | 0                |               | 0                 |              | 0                   |
| Dre men Distributions  |                  |            |                |                |                  |               | 0                 |              |                     |
| Program Distributions Total PSD  | 0                |            | 0              |                | 0                |               | 0                 |              | 0                   |
|  | Ŭ                |            | Ŭ              |                | Ŭ                |               | Ŭ                 |              | č                   |
| Transfers  |                  |            |                |                |                  |               |                   |              |                     |
| Total TRF  | 0                |            | 0              |                | 0                |               | 0                 |              | 0                   |
| Grand Total  | 0                | 0.0        | 0              | 0.0            | 164,998          | 0.0           | 164,998           | 0.0          | 0                   |
|  |                  |            |                |                | ,                |               | ,                 |              | 31                  |
|  |                  |            |                |                |                  |               |                   |              | 51                  |

## NEW DECISION ITEM RANK: 5 OF 10

| Division: Operating Core           |                          | <b>D</b> 1///00000   |                           |                       | 10 105                      |                         |                             |                         |                                |
|------------------------------------|--------------------------|----------------------|---------------------------|-----------------------|-----------------------------|-------------------------|-----------------------------|-------------------------|--------------------------------|
| DI Name: STO Pay Plan FY25         |                          | DI#1272005           |                           | HB Section            | 12.185                      |                         |                             |                         |                                |
| Budget Object Class/Job Class      | Gov Rec<br>GR<br>DOLLARS | Gov Rec<br>GR<br>FTE | Gov Rec<br>FED<br>DOLLARS | Gov Rec<br>FED<br>FTE | Gov Rec<br>OTHER<br>DOLLARS | Gov Rec<br>OTHER<br>FTE | Gov Rec<br>TOTAL<br>DOLLARS | Gov Rec<br>TOTAL<br>FTE | Gov Rec<br>One-Time<br>DOLLARS |
|                                    | DOLLAILO                 |                      | DOLLANO                   |                       | DOLLAILO                    |                         | 0                           |                         |                                |
| Total PS                           | 0                        | 0.0                  | 0                         | 0.0                   | 0                           | 0.0                     | 0<br>0                      | 0.0<br><b>0.0</b>       |                                |
|                                    |                          |                      |                           |                       |                             |                         | 0                           |                         |                                |
|                                    |                          |                      |                           |                       |                             |                         | 0<br>0                      |                         |                                |
| Fotal EE                           | 0                        |                      | 0                         |                       | 0                           |                         | <u> </u>                    |                         | 0                              |
| Program Distributions<br>Total PSD | 0                        |                      | 0                         |                       | 0                           |                         | <u> </u>                    |                         | 0                              |
| Transfers<br><b>Fotal TRF</b>      | 0                        |                      | 0                         |                       | 0                           |                         | 0                           |                         | 0                              |
| Grand Total                        | 0                        | 0.0                  | 0                         | 0.0                   | 0                           | 0.0                     | 0                           | 0.0                     | 0                              |

#### **DECISION ITEM DETAIL Budget Unit** FY 2023 FY 2023 FY 2024 FY 2024 FY 2025 FY 2025 FY 2025 FY 2025 **Decision Item** ACTUAL ACTUAL BUDGET BUDGET DEPT REQ DEPT REQ GOV REC GOV REC **Budget Object Class** DOLLAR FTE DOLLAR FTE DOLLAR FTE DOLLAR FTE OFFICE OF STATE TREASURER STO Operating Pay Plan NDI - 1272005 TREASURY COORDINATOR I 0 0.00 0 0.00 2.094 0.00 0 0.00 CASH MANAGER I 0 0.00 0 0.00 2.400 0.00 0 0.00 CASH MANAGER III 0 0.00 0 0.00 2.864 0.00 0 0.00 TREASURY ANALYST I 0 0.00 0 0.00 2.400 0.00 0 0.00 TREASURY ANALYST III 0 0.00 0 0.00 2.864 0.00 0 0.00 ASSISTANT DIR OF INVESTMENTS 0 0.00 0 0.00 4,892 0.00 0 0.00 COMMUNICATIONS COORDINATOR 0 0.00 0 0.00 1,938 0.00 0 0.00 RESEARCH SPECIALIST 0 0.00 0 0.00 1,792 0.00 0 0.00 RESEARCH SPECIALIST II 0 0.00 0 0.00 1,952 0.00 0 0.00 ASST DIR OF UNCLAIMED PROPERTY 0 0.00 0 0.00 14,899 0.00 0 0.00 **BUDGET & TRANSPARENCY COOR** 0 0.00 0 0.00 3,303 0.00 0 0.00 SR HOLDER & CASH COORD 0 0.00 0 0.00 2,192 0.00 0 0.00 PROCESSING CLERK I 0 0.00 0 0.00 25,293 0.00 0 0.00 PROCESSING CLERK II 0 0.00 0 0.00 28,510 0.00 0 0.00 SECURITIES SPECIALIST 0 0.00 0 0.00 8,055 0.00 0 0.00 UCP OPERATIONS ANALYST 0 0.00 0 0.00 8,033 0.00 0 0.00 RECEPTIONIST 0 0.00 0 0.00 1,380 0.00 0 0.00 SR. GENERAL SERVICES ASSOCIATE 0 0 0.00 0.00 0 0.00 0.00 1,657 0 ADMINISTRATIVE SERVICES COORD 0.00 0 0.00 2.797 0.00 0 0.00 EXECUTIVE ASSISTANT II 0 0.00 0 0.00 2,340 0.00 0 0.00 INFORMATION TECHNOLOGY SUPERVIS 0 0 0 0.00 0.00 3.584 0.00 0.00 GENERAL SERVICES ASSOCIATE 0 0 0.00 0.00 0 0.00 7.186 0.00 INVESTMENT ANALYST 0 0 167 0.00 0 0.00 0.00 0.00 INVESTMENT COORDINATOR I 0 0.00 2.211 0.00 0.00 0 0 0.00 0 0 0 SENIOR INVESTMENT COORDINATOR 0.00 0.00 2.737 0.00 0.00 LINKED DEPOSIT COORDINATOR 0 0 0 0.00 0.00 1.496 0.00 0.00 0 0 0 INVESTMENT COORDINATOR II 0.00 0.00 9.580 0.00 0.00 ASST DIRECTOR OF BANKING 0 0.00 0 0.00 3.972 0.00 0 0.00

|                                      |         |         |         |         |           | 0        | <b>DECISION ITI</b> | EM DETAIL |
|--------------------------------------|---------|---------|---------|---------|-----------|----------|---------------------|-----------|
| Budget Unit                          | FY 2023 | FY 2023 | FY 2024 | FY 2024 | FY 2025   | FY 2025  | FY 2025             | FY 2025   |
| Decision Item                        | ACTUAL  | ACTUAL  | BUDGET  | BUDGET  | DEPT REQ  | DEPT REQ | GOV REC             | GOV REC   |
| Budget Object Class                  | DOLLAR  | FTE     | DOLLAR  | FTE     | DOLLAR    | FTE      | DOLLAR              | FTE       |
| OFFICE OF STATE TREASURER            |         |         |         |         |           |          |                     |           |
| STO Operating Pay Plan NDI - 1272005 |         |         |         |         |           |          |                     |           |
| INFORMATION TECHNOLOGIST IV          | 0       | 0.00    | 0       | 0.00    | 12,410    | 0.00     | 0                   | 0.00      |
| TOTAL - PS                           | 0       | 0.00    | 0       | 0.00    | 164,998   | 0.00     | 0                   | 0.00      |
| GRAND TOTAL                          | \$0     | 0.00    | \$0     | 0.00    | \$164,998 | 0.00     | \$0                 | 0.00      |
| GENERAL REVENUE                      | \$0     | 0.00    | \$0     | 0.00    | \$0       | 0.00     |                     | 0.00      |
| FEDERAL FUNDS                        | \$0     | 0.00    | \$0     | 0.00    | \$0       | 0.00     |                     | 0.00      |
| OTHER FUNDS                          | \$0     | 0.00    | \$0     | 0.00    | \$164,998 | 0.00     |                     | 0.00      |

# NDI MO Able Funding

### RANK: 6 OF 10 Budget Unit 27201C Department: State Treasurer's Office Division: MO ABLE DI Name: MO ABLE Funding DI#1272004 HB Section 12.185 1. AMOUNT OF REQUEST FY 2025 Budget Request FY 2025 Governor's Recommendation GR Federal Other Total GR Federal Other Total PS 0 0 0 PS 0 0 0 0 0 EE 0 EE 0 0 0 45,564 45,564 45,564 45,564 PSD 0 **PSD** 0 0 0 0 0 0 0 TRF TRF 0 0 0 0 0 0 0 0 0 0 45,564 0 0 45,564 45,564 Total 45,564 Total FTE 0.00 0.00 0.00 0.00 FTE 0.00 0.00 0.00 0.00 Est. Fringe 0 0 0 Est. Fringe 0 0 0 0 0 Note: Fringes budgeted in House Bill 5 except for certain fringes Note: Fringes budgeted in House Bill 5 except for certain fringes budgeted directly to MoDOT, Highway Patrol, and Conservation. budgeted directly to MoDOT, Highway Patrol, and Conservation. Other Funds: STO Operating Fund (0164) Other Funds: STO Operating Fund (0164) Non-Counts: Non-Counts: 2. THIS REQUEST CAN BE CATEGORIZED AS: New Program New Legislation Fund Switch Federal Mandate Program Expansion Cost to Continue Х GR Pick-Up Space Request Equipment Replacement Pay Plan Other: 3. WHY IS THIS FUNDING NEEDED? PROVIDE AN EXPLANATION FOR ITEMS CHECKED IN #2. INCLUDE THE FEDERAL OR STATE STATUTORY OR CONSTITUTIONAL AUTHORIZATION FOR THIS PROGRAM. Pursuant to sections 209.600-209.645 RSMo., the Missouri Treasurer's Office, as authorized by the Missouri ABLE board, is authorized to offer MO ABLE to eligible Missouri residents. MO ABLE, is a STABLE investment account available to eligible individuals living with disabilities. STABLE accounts allow you to save and invest money without losing eligibility for certain public benefits programs, like Medicaid, Supplemental Security Income (SSI), or Social Security Disability Income (SSDI). Earnings in STABLE accounts are not subject to federal income tax when spent on qualified disability expenses.

**NEW DECISION ITEM** 

 NEW DECISION ITEM

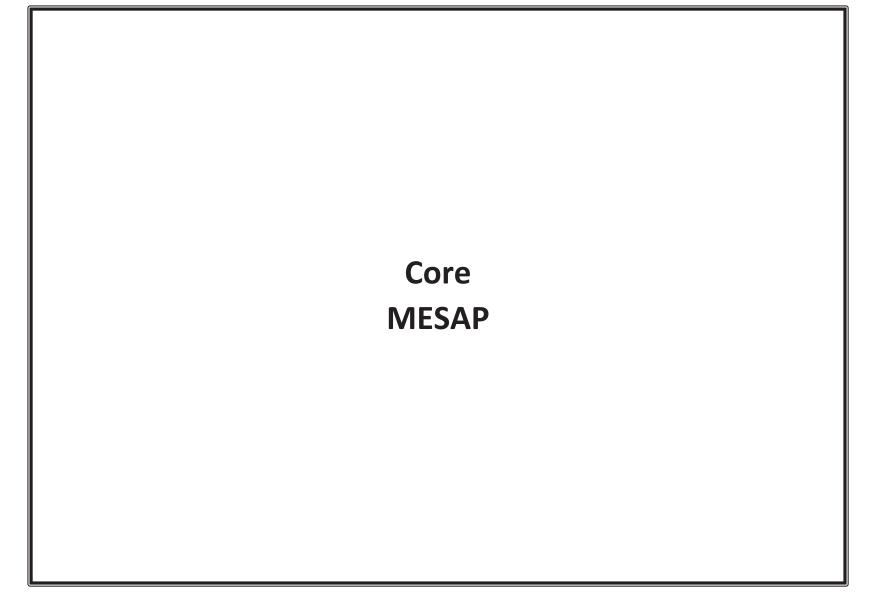
 RANK:
 6
 OF
 10

| Division: MO ABLE   |                   |               |              | -               |                 |             |                                |                 |              |
|---|-------------------|---------------|--------------|-----------------|-----------------|-------------|--------------------------------|-----------------|--------------|
| DI Name: MO ABLE Funding                                    |                   | DI#1272004    |              | HB Section      | 12.185          |             |                                |                 |              |
| . DESCRIBE THE DETAILED ASSUM                               | MPTIONS USED 1    |               | HE SPECIEI   |                 |                 | (How did vo | u determine                    | that the req    | uested       |
| number of FTE were appropriate? Fi                          |                   |               |              |                 |                 | •           |                                |                 |              |
| outsourcing or automation consider                          |                   |               |              | •               |                 | -           |                                |                 |              |
| of the request are one-times and how                        | v those amounts   | were calcula  | ated.)       |                 |                 |             |                                |                 |              |
|   |                   |               |              |                 |                 |             |                                |                 |              |
| In prior years, expenses related to ad                      |                   |               |              |                 |                 |             |                                |                 |              |
| Counsel, plus some of the STO core I                        |                   | •             |              | •               | •               | •           | O ABLE expe                    | enses out of it | s own E&E. A |
| goal of the MO ABLE Board of Truste                         | es and the STO is | to increase t | ne number of | participants in | i this importan | t program.  |                                |                 |              |
|   |                   |               |              |                 |                 |             |                                |                 |              |
|   |                   |               |              |                 |                 |             |                                |                 |              |
| . BREAK DOWN THE REQUEST BY                                 |                   |               |              |                 |                 |             |                                |                 |              |
| . BREAR BOWN THE REQUEUT BT                                 | Dept Req          | Dept Req      | Dept Req     | Dept Req        | Dept Req        | Dept Req    | Dept Req                       | Dept Req        | Dept Reg     |
|   | GR                | GR            | FED          | FED             | OTHER           | OTHER       | TOTAL                          | TOTAL           | One-Time     |
| Budget Object Class/Job Class                               | DOLLARS           | FTE           | DOLLARS      | FTE             | DOLLARS         | FTE         | DOLLARS                        | FTE             | DOLLARS      |
|   |                   |               |              |                 |                 |             | 0                              |                 |              |
|   |                   |               |              |                 |                 |             | 0                              | 0.0             |              |
| Total PS  | 0                 | 0.0           | 0            | 0.0             | 0               | 0.0         | 0                              | 0.0             | 0            |
|   |                   |               |              |                 | 45 504          |             | 15 50 4                        |                 |              |
| Supplies  |                   |               |              |                 | 15,564          |             | 15,564<br>30,000               |                 |              |
| Drafaggianal Comisso  |                   |               |              |                 |                 |             | 30.000                         |                 |              |
|   | 0                 |               | 0            |                 | 30,000          |             |                                |                 |              |
|   | 0                 |               | 0            |                 | <b>45,564</b>   |             | 45,564                         |                 | 0            |
| Professional Services<br>Total EE<br>Program Distributions  | 0                 |               | 0            |                 |                 |             | 45,564                         |                 | 0            |
| Fotal EE<br>Program Distributions                           |                   |               |              |                 | 45,564          |             |                                |                 |              |
| Fotal EE<br>Program Distributions                           | 0                 |               | 0            |                 |                 |             | <b>45,564</b><br>0             |                 | 0            |
|   |                   |               |              |                 | 45,564          |             | <b>45,564</b><br>0             |                 |              |
| Fotal EE<br>Program Distributions<br>Fotal PSD              |                   |               |              |                 | 45,564          |             | <b>45,564</b><br>0             |                 |              |
| Fotal EE<br>Program Distributions<br>Fotal PSD<br>Fransfers | 0                 |               | 0            |                 | 45,564          |             | <b>45,564</b><br>0<br><b>0</b> |                 | 0            |

# NEW DECISION ITEM RANK: 6 OF 10

| Department: State Treasurer's Office Division: MO ABLE |                          |                      |                           | Budget Unit           | 212010                      |                         |                             |                         |                                |
|--|--------------------------|----------------------|---------------------------|-----------------------|-----------------------------|-------------------------|-----------------------------|-------------------------|--------------------------------|
| DI Name: MO ABLE Funding                               |                          | DI#1272004           |                           | HB Section            | 12.185                      |                         |                             |                         |                                |
| Budget Object Class/Job Class                          | Gov Rec<br>GR<br>DOLLARS | Gov Rec<br>GR<br>FTE | Gov Rec<br>FED<br>DOLLARS | Gov Rec<br>FED<br>FTE | Gov Rec<br>OTHER<br>DOLLARS | Gov Rec<br>OTHER<br>FTE | Gov Rec<br>TOTAL<br>DOLLARS | Gov Rec<br>TOTAL<br>FTE | Gov Rec<br>One-Time<br>DOLLARS |
|  |                          |                      |                           |                       |                             |                         | 0                           | 0.0                     |                                |
| Total PS   | 0                        | 0.0                  | 0                         | 0.0                   | 0                           | 0.0                     | 0                           | 0.0                     |                                |
|  |                          |                      |                           |                       |                             |                         | 0                           |                         |                                |
|  |                          |                      |                           |                       | 15,564<br>30,000            |                         | 0<br>15,564<br>30,000       |                         |                                |
| Total EE   | 0                        |                      | 0                         |                       | 45,564                      |                         | <b>45,564</b>               |                         | 0                              |
| Program Distributions Total PSD                        | 0                        |                      | 0                         |                       | 0                           |                         | 0<br><b>0</b>               |                         | 0                              |
| Transfers<br>Total TRF                                 | 0                        |                      | 0                         |                       | 0                           |                         | 0                           |                         | 0                              |
| Grand Total  | 0                        | 0.0                  | 0                         | 0.0                   | 45,564                      | 0.0                     | 45,564                      | 0.0                     | 0                              |

### **DECISION ITEM DETAIL** Budget Unit FY 2023 FY 2025 FY 2025 FY 2023 FY 2024 FY 2024 FY 2025 FY 2025 **Decision Item** ACTUAL BUDGET DEPT REQ GOV REC ACTUAL BUDGET DEPT REQ **GOV REC** Budget Object Class DOLLAR FTE DOLLAR FTE DOLLAR FTE DOLLAR FTE OFFICE OF STATE TREASURER MO ABLE Funding - 1272004 0 SUPPLIES 0.00 0 0.00 15,564 0.00 15,564 0.00 PROFESSIONAL SERVICES 0 0.00 0 0.00 30,000 0.00 30,000 0.00 TOTAL - EE 0 0.00 0 0.00 45,564 0.00 45,564 0.00 **GRAND TOTAL** \$45,564 \$0 0.00 \$0 0.00 \$45,564 0.00 0.00 GENERAL REVENUE \$0 \$0 0.00 0.00 0.00 0.00 \$0 \$0 FEDERAL FUNDS \$0 0.00 \$0 0.00 \$0 0.00 \$0 0.00 OTHER FUNDS \$0 0.00 \$0 0.00 \$45,564 0.00 \$45,564 0.00



## CORE DECISION ITEM

| Department: Stat                      |                                       | fice                        |                                 |                                | Budget Unit   | 27208C          |               |               |           |  |
|---------------------------------------|---------------------------------------|-----------------------------|---------------------------------|--------------------------------|---|-----------------|---------------|---------------|-----------|--|
| Division: STO Op                      | erating                               |                             |                                 |                                | UD Continu  | 10 105          |               |               |           |  |
| Core: MESAP                           |                                       |                             |                                 |                                | HB Section  | 12.185          |               |               |           |  |
| 1. CORE FINANC                        | IAL SUMMARY                           |                             |                                 |                                |   |                 |               |               |           |  |
|                                       | F١                                    | / 2025 Budge                | et Request                      |                                |   | FY 2025         | Governor's I  | Recommenda    | ation     |  |
|                                       | GR                                    | Federal                     | Other                           | Total                          | _   | GR              | Federal       | Other         | Total     |  |
| PS                                    | 0                                     | 0                           | 221,611                         | 221,611                        | PS  | 0               | 0             | 221,611       | 221,611   |  |
| EE                                    | 0                                     | 0                           | 809,025                         | 809,025                        | EE  | 0               | 0             | 809,025       | 809,025   |  |
| PSD                                   | 0                                     | 0                           | 0                               | 0                              | PSD   | 0               | 0             | 0             | 0         |  |
| TRF                                   | 0                                     | 0                           | 0                               | 0                              | TRF   | 0               | 0             | 0             | 0         |  |
| Total                                 | 0                                     | 0                           | 1,030,636                       | 1,030,636                      | Total =   | 0               | 0             | 1,030,636     | 1,030,636 |  |
| FTE                                   | 0.00                                  | 0.00                        | 4.00                            | 4.00                           | FTE   | 0.00            | 0.00          | 4.00          | 4.00      |  |
| Est. Fringe                           | 0                                     | 0                           | 142,670                         | 142,670                        | Est. Fringe   | 0               | 0             | 142,670       | 142,670   |  |
| Note: Fringes bud                     |                                       |                             |                                 |                                |   | budgeted in Ho  |               |               |           |  |
| budgeted directly                     | to MoDOT, Highv                       | vay Patrol, an              | d Conservatio                   | on.                            | budgeted direc  | tly to MoDOT, F | Highway Patro | ol, and Conse | rvation.  |  |
| Other Funds:                          | MO Empowerme                          | ent Scholarshi              | p (0278)                        |                                | Other Funds:  | MO Empowe       | erment Schola | arship (0278) |           |  |
| 2. CORE DESCRI                        | PTION                                 |                             |                                 |                                |   |                 |               |               |           |  |
| Accounts Progra<br>tax credits, 4) or | m" otherwise kno<br>going oversight o | own as MOSc<br>of EAOs, and | holars: 1) pro<br>5) annual pro | omulgation of r<br>gam audits. | surer's Office to take severa<br>rules, 2) certification of Edu |                 |               |               |           |  |
| 3. PROGRAM LIS                        | STING (list prog                      | rams include                | d in this cor                   | e funding)                     |   |                 |               |               |           |  |
| MOScholars Pro                        | gram                                  |                             |                                 |                                |   |                 |               |               |           |  |

## CORE DECISION ITEM

| Department: State Treasurer's O   | office            |                   |                    | I                      | Budget Unit       | 27208C            |                       |         |
|---|-------------------|-------------------|--------------------|------------------------|-------------------|-------------------|-----------------------|---------|
| Division: STO Operating<br>Core: MESAP                                    |                   |                   |                    |                        | HB Section        | 12.185            |                       |         |
|   |                   |                   |                    | •                      |                   | 12.100            |                       |         |
| 4. FINANCIAL HISTORY  |                   |                   |                    |                        |                   |                   |                       |         |
|   | FY 2021<br>Actual | FY 2022<br>Actual | FY 2023<br>Actual  | FY 2024<br>Current Yr. |                   | Actual Expe       | enditures (All Funds) |         |
| Appropriation (All Funds)<br>Less Reverted (All Funds)                    | 0<br>0            | 1,000,000<br>0    | 1,012,899<br>0     | 1,030,636<br>0         | 600,000           |                   |                       |         |
| Less Restricted (All Funds)*<br>Budget Authority (All Funds)              | 0                 | 0<br>1,000,000    | 0 1,012,899        | 0<br>1,030,636         | 500,000 -         |                   |                       | 483,160 |
| Actual Expenditures (All Funds)<br>Unexpended (All Funds)                 | 0                 | 36,066<br>963,934 | 483,160<br>529,739 | N/A<br>N/A             | 400,000 -         |                   |                       |         |
| Unexpended, by Fund:  | 0                 | 903,934           | 529,139            | <u> </u>               | 300,000 -         |                   | /                     |         |
| General Revenue<br>Federal  | 0                 | 0                 | 0                  | N/A<br>N/A             | 200,000           |                   |                       |         |
| Other   | 0                 | 963,934           | 529,739            | N/A                    | 100,000 -         | 0                 | 36,066                |         |
| *Current Year restricted amount is  | as of             |                   |                    |                        | 0 +               | FY 2021           | FY 2022               | FY 2023 |
| Reverted includes the statutory thr<br>Restricted includes any Governor's |                   |                   |                    |                        | the fiscal year ( | when applicable). |                       |         |
| NOTES:  |                   |                   |                    |                        |                   |                   |                       |         |

## STATE MESAP

## 5. CORE RECONCILIATION DETAIL

|                          | Budget |      |    |        |   |           |           |             |
|--------------------------|--------|------|----|--------|---|-----------|-----------|-------------|
|                          | Class  | FTE  | GR | Federa |   | Other     | Total     | E           |
| TAFP AFTER VETOES        |        |      |    |        |   |           |           |             |
|                          | PS     | 4.00 | (  | )      | 0 | 221,611   | 221,611   |             |
|                          | EE     | 0.00 | (  | )      | 0 | 809,025   | 809,025   |             |
|                          | Total  | 4.00 |    | )      | 0 | 1,030,636 | 1,030,636 |             |
| DEPARTMENT CORE REQUEST  |        |      |    |        |   |           |           |             |
|                          | PS     | 4.00 | (  | )      | 0 | 221,611   | 221,611   |             |
|                          | EE     | 0.00 | (  | )      | 0 | 809,025   | 809,025   |             |
|                          | Total  | 4.00 |    | )      | 0 | 1,030,636 | 1,030,636 | =           |
| GOVERNOR'S RECOMMENDED O | ORE    |      |    |        |   |           |           |             |
|                          | PS     | 4.00 | (  | )      | 0 | 221,611   | 221,611   |             |
|                          | EE     | 0.00 | (  | )      | 0 | 809,025   | 809,025   | _           |
|                          | Total  | 4.00 |    | )      | 0 | 1,030,636 | 1,030,636 | -<br>-<br>- |

## **DECISION ITEM SUMMARY**

| Budget Unit                                       |           |         |             |         |             |          |             |         |
|---|-----------|---------|-------------|---------|-------------|----------|-------------|---------|
| Decision Item                                     | FY 2023   | FY 2023 | FY 2024     | FY 2024 | FY 2025     | FY 2025  | FY 2025     | FY 2025 |
| Budget Object Summary                             | ACTUAL    | ACTUAL  | BUDGET      | BUDGET  | DEPT REQ    | DEPT REQ | GOV REC     | GOV REC |
| Fund  | DOLLAR    | FTE     | DOLLAR      | FTE     | DOLLAR      | FTE      | DOLLAR      | FTE     |
| MESAP   |           |         |             |         |             |          |             |         |
| CORE  |           |         |             |         |             |          |             |         |
| PERSONAL SERVICES<br>MO EMPOWERMENT SCHOLARSHIP   | 87,407    | 1.39    | 221,611     | 4.00    | 221,611     | 4.00     | 221,611     | 4.00    |
| TOTAL - PS  | 87,407    | 1.39    | 221,611     | 4.00    | 221,611     | 4.00     | 221,611     | 4.00    |
| EXPENSE & EQUIPMENT<br>MO EMPOWERMENT SCHOLARSHIP | 395,753   | 0.00    | 809.025     | 0.00    | 809,025     | 0.00     | 809,025     | 0.00    |
| TOTAL - EE  | 395,753   | 0.00    | 809,025     | 0.00    | 809,025     | 0.00     | 809,025     | 0.00    |
| TOTAL   | 483,160   | 1.39    | 1,030,636   | 4.00    | 1,030,636   | 4.00     | 1,030,636   | 4.00    |
| Pay Plan - 0000012                                |           |         |             |         |             |          |             |         |
| PERSONAL SERVICES                                 |           |         |             |         |             |          |             |         |
| MO EMPOWERMENT SCHOLARSHIP                        | 0         | 0.00    | 0           | 0.00    | 0           | 0.00     | 7,091       | 0.00    |
| TOTAL - PS  | 0         | 0.00    | 0           | 0.00    | 0           | 0.00     | 7,091       | 0.00    |
| TOTAL   | 0         | 0.00    | 0           | 0.00    | 0           | 0.00     | 7,091       | 0.00    |
| GRAND TOTAL                                       | \$483,160 | 1.39    | \$1,030,636 | 4.00    | \$1,030,636 | 4.00     | \$1,037,727 | 4.00    |

## FLEXIBILITY REQUEST FORM

| BUDGET UNIT NUMB                                      | ER: 2        | 7208C                |                |                      | DEPARTMENT:          |             | State T  | reasurer's Off    | ice           |                     |
|---|--------------|----------------------|----------------|----------------------|----------------------|-------------|----------|-------------------|---------------|---------------------|
| BUDGET UNIT NAME:                                     |              | IESAP                |                |                      |                      |             |          |                   |               |                     |
| HOUSE BILL SECTION                                    | N: 1         | 2.185                |                |                      | DIVISION:            | :           | State T  | reasurer          |               |                     |
| 1. Provide the amoun                                  | -            | -                    |                | -                    | -                    | -           |          |                   |               |                     |
| in dollar and percenta                                | -            |                      |                |                      |                      | -           |          | -                 |               | vide the            |
| amount by fund of fle                                 |              | •                    | •              | •                    |                      | •           | •        | •                 |               |                     |
| The State Treasurer's C<br>in workflow by shifting re |              |                      |                |                      |                      |             |          |                   |               |                     |
| Scholarship Account Pre                               |              |                      |                |                      |                      |             |          |                   | ssoun Empow   | erment              |
|   |              | · · · ·              |                |                      |                      | •           | ,        | ,                 |               |                     |
|   | DEPART       | MENT REQUES          | ST             |                      |                      | GO\         | /ERNO    | R RECOMMEN        | IDATION       |                     |
|   | PS or        |                      | % Flex         | Flex<br>Request      |                      | PS or       |          | 100% Flex         | % Flex Gov    | Flex Gov            |
| Section   | E&E          | Core                 | Requested      | Amount               | Section              |             | Core     |                   | Rec           | Rec Amount          |
|   | PS           | 221,611              | 100%           | 221,611              |                      | PS          |          | -                 |               |                     |
| Total Deguast   | E&E          | 809,025<br>1,030,636 |                | 809,025              | Total Gov Rec        | E&E _       |          |                   |               |                     |
| Total Request   |              | 1,030,636            | 100%           | 1,030,636            | Total Gov Rec        |             |          |                   |               |                     |
|   |              |                      |                | I                    |                      |             |          |                   |               |                     |
| 2. Estimate how muc                                   |              | •                    | d for the bud  | get year. Ho         | w much flexibility   | / was us    | sed in t | the Prior Yea     | r Budget and  | d the Current       |
| Year Budget? Please                                   | specify t    | he amount.           |                |                      |                      |             |          |                   |               |                     |
|   |              |                      |                | CURRENT Y            | /EAR                 |             |          | BUDGE             | T REQUEST     |                     |
| PRIOR   |              |                      | ES             |                      | OUNT OF              |             |          | ESTIMATE          | D AMOUNT O    | F                   |
| ACTUAL AMOUNT O                                       | F FLEXIBI    | LITY USED            | FLEXI          | <b>BILITY THAT V</b> | VILL BE USED         | _           | F        | LEXIBILITY T      | HAT WILL BE   | USED                |
|   |              |                      |                |                      |                      |             |          |                   |               |                     |
| 0   | %            |                      |                | Unknow               | n                    |             |          | Ur                | nknown        |                     |
|   |              |                      |                |                      |                      |             |          |                   |               |                     |
| 3. Please explain how fl                              | lexibility w | ras used in the      | prior and/or o | urrent years.        |                      |             |          |                   |               |                     |
|   |              | RIOR YEAR            |                |                      |                      |             |          |                   |               |                     |
|   | PI<br>EXPLA  |                      |                |                      |                      | IRRENT YEAR |          |                   |               |                     |
|   |              | IN ACTUAL 00         |                |                      |                      |             |          |                   | UUL           |                     |
| Flexibility allows the Sta                            | to Tropour   | er's Office to tal   | ke advantage o | of opportunities     | Elevibility allows t | the State   | Тгорец   | rer's Office to t | ake advantage | of opportunities to |
| to improve customer set                               |              |                      |                |                      | improve custome      |             |          |                   |               |                     |
| between E&E and Perso                                 |              |                      | , 0            |                      | between E&E and      |             |          | • ·               | , 0           |                     |
|   |              |                      |                |                      |                      |             |          |                   |               | 45                  |

## **DECISION ITEM DETAIL**

| Budget Unit                       | FY 2023   | FY 2023 | FY 2024     | FY 2024 | FY 2025     | FY 2025  | FY 2025     | FY 2025 |
|-----------------------------------|-----------|---------|-------------|---------|-------------|----------|-------------|---------|
| Decision Item                     | ACTUAL    | ACTUAL  | BUDGET      | BUDGET  | DEPT REQ    | DEPT REQ | GOV REC     | GOV REC |
| Budget Object Class               | DOLLAR    | FTE     | DOLLAR      | FTE     | DOLLAR      | FTE      | DOLLAR      | FTE     |
| MESAP                             |           |         |             |         |             |          |             |         |
| CORE                              |           |         |             |         |             |          |             |         |
| PROCESSING CLERK I                | 0         | 0.00    | 31,262      | 1.00    | 31,262      | 1.00     | 31,262      | 1.00    |
| ASST DEPUTY STATE TREASURER       | 1,788     | 0.03    | 0           | 0.00    | 0           | 0.00     | 0           | 0.00    |
| RESEARCH ANALYST                  | 0         | 0.00    | 91,984      | 2.00    | 91,984      | 2.00     | 91,984      | 2.00    |
| INFORMATION TECHNOLOGY SUPERVIS   | 3,296     | 0.04    | 0           | 0.00    | 0           | 0.00     | 0           | 0.00    |
| SENIOR COMPLIANCE AUDITOR         | 25,250    | 0.39    | 0           | 0.00    | 0           | 0.00     | 0           | 0.00    |
| SPECIAL PROJECTS COORDINATOR      | 16,098    | 0.32    | 0           | 0.00    | 0           | 0.00     | 0           | 0.00    |
| DIRECTOR OF GENERAL & ADMIN SERVI | 26,000    | 0.33    | 0           | 0.00    | 0           | 0.00     | 0           | 0.00    |
| INVESTMENT COORDINATOR II         | 14,975    | 0.28    | 0           | 0.00    | 0           | 0.00     | 0           | 0.00    |
| DIRECTOR OF ADMINISTRATION        | 0         | 0.00    | 98,365      | 1.00    | 98,365      | 1.00     | 98,365      | 1.00    |
| TOTAL - PS                        | 87,407    | 1.39    | 221,611     | 4.00    | 221,611     | 4.00     | 221,611     | 4.00    |
| TRAVEL, IN-STATE                  | 4         | 0.00    | 0           | 0.00    | 0           | 0.00     | 0           | 0.00    |
| SUPPLIES                          | 484       | 0.00    | 1,236       | 0.00    | 1,236       | 0.00     | 1,236       | 0.00    |
| PROFESSIONAL DEVELOPMENT          | 0         | 0.00    | 20,600      | 0.00    | 20,600      | 0.00     | 20,600      | 0.00    |
| COMMUNICATION SERV & SUPP         | 772       | 0.00    | 0           | 0.00    | 0           | 0.00     | 0           | 0.00    |
| PROFESSIONAL SERVICES             | 394,061   | 0.00    | 787,189     | 0.00    | 787,189     | 0.00     | 787,189     | 0.00    |
| MISCELLANEOUS EXPENSES            | 432       | 0.00    | 0           | 0.00    | 0           | 0.00     | 0           | 0.00    |
| TOTAL - EE                        | 395,753   | 0.00    | 809,025     | 0.00    | 809,025     | 0.00     | 809,025     | 0.00    |
| GRAND TOTAL                       | \$483,160 | 1.39    | \$1,030,636 | 4.00    | \$1,030,636 | 4.00     | \$1,030,636 | 4.00    |
| GENERAL REVENUE                   | \$0       | 0.00    | \$0         | 0.00    | \$0         | 0.00     | \$0         | 0.00    |
| FEDERAL FUNDS                     | \$0       | 0.00    | \$0         | 0.00    | \$0         | 0.00     | \$0         | 0.00    |
| OTHER FUNDS                       | \$483,160 | 1.39    | \$1,030,636 | 4.00    | \$1,030,636 | 4.00     | \$1,030,636 | 4.00    |

### **PROGRAM DESCRIPTION**

Department: State Treasurer's Office

Program Name: MESAP

HB Section(s): 12.185

Program is found in the following core budget(s): 27208C

## 1a. What strategic priority does this program address?

MOScholars puts parents of at-risk students in charge of a scholarship account, which can be used for a wide range of educational resources.

## 1b. What does this program do?

In 2021, the Missouri General Assembly passed HB349 and SB86, which established the Missouri Empowerment Scholarship Accounts Program, MOScholars. The law provides state tax credits for contributions to approved, non-profit Educational Assistance Organizations (EAOs). These EAOs use the contributions to award scholarships to Missouri students with Individual Education Plans (IEPs) and students living in low-income households.

## 2a. Provide an activity measure(s) for the program.

|  | FY 2021 |        | FY 2022 |        | FY 2  | 2023   | FY 2024 | FY 2025 | FY 2026 |
|--|---------|--------|---------|--------|-------|--------|---------|---------|---------|
|  | Proj.   | Actual | Proj.   | Actual | Proj. | Actual | Proj.   | Target  | Target  |
| Number of MOScholars<br>Scholarships Awarded | N/A     | N/A    | N/A     | N/A    | 800   | 1,365  | 1,500   | 1,600   | 1,700   |

## 2b. Provide a measure(s) of the program's quality.

|                     | FY 2021 |        | FY 2022 |        | FY 2  | 2023   | FY 2024 | FY 2025 | FY 2026 |
|---------------------|---------|--------|---------|--------|-------|--------|---------|---------|---------|
|                     | Proj.   | Actual | Proj.   | Actual | Proj. | Actual | Proj.   | Target  | Target  |
| Parent Satisfaction | N/A     | N/A    | N/A     | N/A    | 0.75  | 0.95   | 0.75    | 0.75    | 0.75    |

## 2c. Provide a measure(s) of the program's impact.

|   | FY 2021 |        | FY 2022 |        | FY 2  | 2023   | FY 2024 | FY 2025 | FY 2026 |
|---|---------|--------|---------|--------|-------|--------|---------|---------|---------|
|   | Proj.   | Actual | Proj.   | Actual | Proj. | Actual | Proj.   | Target  | Target  |
| Number of Schools<br>Participating in<br>MOScholars Program | N/A     | N/A    | N/A     | N/A    | 150   | 179    | 200     | 220     | 240     |

### PROGRAM DESCRIPTION

Department: State Treasurer's Office

HB Section(s): 12.185

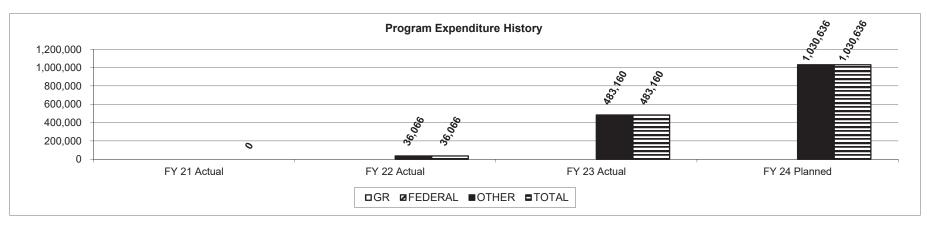
### Program Name: MESAP

Program is found in the following core budget(s): 27208C

2d. Provide a measure(s) of the program's efficiency.

|   | FY 2021 |        | FY 2022 |        | FY 2023 |        | FY 2024 | FY 2025 | FY 2026 |
|---|---------|--------|---------|--------|---------|--------|---------|---------|---------|
|   | Proj.   | Actual | Proj.   | Actual | Proj.   | Actual | Proj.   | Target  | Target  |
| Admin Expenditures as a<br>Percent of Tax Credits | N/A     | N/A    | N/A     | N/A    | 10%     | 5%     | 10%     | 9%      | 8%      |

## 3. Provide actual expenditures for the prior three fiscal years and planned expenditures for the current fiscal year. (Note: Amounts do not include fringe benefit costs.)



### 4. What are the sources of the "Other " funds?

MO Empowerment Scholarship (0278)

5. What is the authorization for this program, i.e., federal or state statute, etc.? (Include the federal program number, if applicable.)

Section 166.705, RSMo

6. Are there federal matching requirements? If yes, please explain.

No

7. Is this a federally mandated program? If yes, please explain.

No

# NDI Charter School Capital Funding

|               |                   |                   |                | N               | EW DECISION ITEM              |                  |                 |                  |                 |                |
|---------------|-------------------|-------------------|----------------|-----------------|-------------------------------|------------------|-----------------|------------------|-----------------|----------------|
|               |                   |                   |                | RANK:           | <u>10</u> OF                  | 10               |                 |                  |                 |                |
| Department:   | State Treasure    | r's Office        |                |                 | Budget Unit                   | 27201C           |                 |                  |                 |                |
| Division      |                   |                   |                |                 | <u> </u>                      |                  |                 |                  |                 |                |
|               | rter School Ca    | pital Funding     | [              | DI#1272007      | HB Section                    | 12.185           |                 |                  |                 |                |
| 1. AMOUNT     | OF REQUEST        |                   |                |                 |                               |                  |                 |                  |                 |                |
|               | F                 | Y 2025 Budget     | Request        |                 |                               | FY 202           | 5 Governor's    | s Recommen       | dation          |                |
|               | GR                | Federal           | Other          | Total           |                               | GR               | Federal         | Other            | Total           |                |
| PS –          | 0                 | 0                 | 0              | 0               | PS                            | 0                | 0               | 0                | 0               |                |
| EE            | 0                 | 0                 | 0              | 0               | EE                            | 0                | 0               | 0                | 0               |                |
| PSD           | 0                 | 0                 | 0              | 0               | PSD                           | 0                | 0               | 2,000,000        | 2,000,000       |                |
| TRF           | 0                 | 0                 | 0              | 0               | TRF                           | 0                | 0               | 0                | 0               |                |
| Total         | 0                 | 0                 | 0              | 0               | Total                         | 0                | 0               | 2,000,000        | 2,000,000       |                |
| FTE           | 0.00              | 0.00              | 0.00           | 0.00            | FTE                           | 0.00             | 0.00            | 0.00             | 0.00            |                |
| Est. Fringe   | 0                 | 0                 | 0              | 0               | Est. Fringe                   | 0                | 0               | 0                | 0               |                |
|               | budgeted in Ho    | ouse Bill 5 exce  | ot for certain |                 | Note: Fringes                 | budgeted in      | House Bill 5 e  | except for cer   | tain fringes    |                |
| budgeted dire | ctly to MoDOT,    | Highway Patrol,   | and Conserv    | vation.         | budgeted direc                | ctly to MoDOT    | T, Highway Pa   | atrol, and Cor   | nservation.     |                |
| Other Funds:  |                   |                   |                |                 | Other Funds:                  |                  |                 |                  |                 |                |
| Non-Counts:   |                   |                   |                |                 | Non-Counts:                   |                  |                 |                  |                 |                |
| 2. THIS REQU  | JEST CAN BE       | CATEGORIZED       | AS:            |                 |                               |                  |                 |                  |                 |                |
|               | ew Legislation    |                   |                | X               | New Program                   |                  |                 | Fund Switch      |                 |                |
| F             | ederal Mandate    | •                 | _              | I               | Program Expansion             | -                |                 | Cost to Conti    | nue             |                |
| G             | R Pick-Up         |                   |                |                 | Space Request                 | -                |                 | Equipment R      | eplacement      |                |
| P             | ay Plan           |                   | -              | (               | Other:                        |                  |                 |                  |                 |                |
| 3 WHVICTL     |                   |                   |                |                 | FOR ITEMS CHECKED IN          |                  |                 |                  | ATE STATUT      |                |
|               |                   | RIZATION FOR      |                |                 |                               | $\pi$ 2. INCLUE  |                 |                  | ALSIAIOI        | ORTOR          |
|               |                   |                   |                |                 |                               |                  |                 |                  |                 |                |
| Charter scho  | ools do not have  | e direct access t | o debt marke   | ts for financir | ng capital projects like scho | ol districts. La | ack of adequa   | te facilities ca | an be a barrier | to entry. This |
| appropriation | n will address th | e issue by esta   | blishing grant | funding. Gra    | nts will be made to recipien  | ts to help pay   | for facility ar | nd infrastructu  | ire needs.      |                |
|               |                   |                   |                |                 |                               |                  |                 |                  |                 |                |
|               |                   |                   |                |                 |                               |                  |                 |                  |                 | 50             |
|               |                   |                   |                |                 |                               |                  |                 |                  |                 | 50             |

# NEW DECISION ITEM RANK: 10 OF 10

| Department: State Treasurer's Office       |               |               |               | Budget Unit   | 27201C          |                 |                 |             |             |
|--|---------------|---------------|---------------|---------------|-----------------|-----------------|-----------------|-------------|-------------|
| Division                                   |               |               |               |               |                 |                 |                 |             |             |
| DI Name: Charter School Capital Funding    | [             | DI#1272007    | I             | -IB Section   | 12.185          |                 |                 |             |             |
|  |               |               |               |               |                 | <u>,,, ,, ,</u> |                 |             |             |
| 4. DESCRIBE THE DETAILED ASSUMPTI          |               |               |               |               |                 |                 |                 |             | uested      |
| number of FTE were appropriate? From v     |               |               |               |               |                 |                 |                 |             |             |
| outsourcing or automation considered?      |               | -             | •             | est tie to TA | FP fiscal note  | e? If not, ex   | plain why.  D   | etail which | portions of |
| the request are one-times and how those    | amounts wer   | e calculate   | d.)           |               |                 |                 |                 |             |             |
|  |               |               |               |               |                 |                 |                 |             |             |
| It was determined by the Governor's Office |               |               |               |               |                 |                 |                 |             | ong charter |
| schools. The STO will monitor demand for   | the program u | ipon its impl | ementation, w | nich may impa | act future budo | get requests i  | related to this | program.    |             |
|  |               |               |               |               |                 |                 |                 |             |             |
|  |               |               |               |               |                 |                 |                 |             |             |
|  |               |               |               |               |                 |                 |                 |             |             |
|  |               |               |               |               |                 |                 |                 |             |             |
| 5. BREAK DOWN THE REQUEST BY BUD           |               |               |               |               |                 |                 |                 |             |             |
|  |               | Dept Req      | Dept Req      | Dept Req      | Dept Req        | Dept Req        | Dept Req        | Dept Req    | Dept Req    |
|  | GR            | GR            | FED           | FED           | OTHER           | OTHER           | TOTAL           | TOTAL       | One-Time    |
| Budget Object Class/Job Class              | DOLLARS       | FTE           | DOLLARS       | FTE           | DOLLARS         | FTE             | DOLLARS         | FTE         | DOLLARS     |
|  |               |               |               |               |                 |                 | 0               |             |             |
|  |               |               |               |               |                 |                 | 0               | 0.0         |             |
| Total PS                                   | 0             | 0.0           | 0             | 0.0           | 0               | 0.0             | 0               | 0.0         | 0           |
|  |               |               |               |               |                 |                 |                 |             |             |
|  |               |               |               |               |                 |                 | 0               |             |             |
|  |               |               |               |               |                 |                 | 0               |             |             |
|  |               |               |               |               |                 |                 | 0               |             |             |
| Total EE                                   | 0             |               | 0             |               | 0               | -               | 0               |             | 0           |
|  |               |               |               |               |                 |                 |                 |             |             |
| Program Distributions                      |               |               |               |               |                 |                 | 0               |             |             |
| Total PSD                                  | 0             |               | 0             |               | 0               | -               | 0               |             | 0           |
|  | -             |               | -             |               | -               |                 | -               |             |             |
| Transfers                                  |               |               |               |               |                 |                 |                 |             |             |
| Total TRF                                  | 0             |               | 0             |               | 0               |                 | 0               |             | 0           |
|  | Ŭ             |               | •             |               | Ū               |                 | Ū               |             | -           |
| Grand Total                                | 0             | 0.0           | 0             | 0.0           | 0               | 0.0             | 0               | 0.0         | 0           |
| -  |               |               |               |               |                 |                 |                 |             | <i>5</i> 1  |
|  |               |               |               |               |                 |                 |                 |             | 51          |

|   |                          | RANK:                | 10                        | OF                    | 10                          |                         |                             |                         |                                |
|---|--------------------------|----------------------|---------------------------|-----------------------|-----------------------------|-------------------------|-----------------------------|-------------------------|--------------------------------|
| Department: State Treasurer's Office    |                          |                      |                           | Budget Unit           | 27201C                      |                         |                             |                         |                                |
| Division                                |                          |                      |                           |                       |                             |                         |                             |                         |                                |
| DI Name: Charter School Capital Funding | 9                        | DI#1272007           |                           | HB Section            | 12.185                      |                         |                             |                         |                                |
| Budget Object Class/Job Class           | Gov Rec<br>GR<br>DOLLARS | Gov Rec<br>GR<br>FTE | Gov Rec<br>FED<br>DOLLARS | Gov Rec<br>FED<br>FTE | Gov Rec<br>OTHER<br>DOLLARS | Gov Rec<br>OTHER<br>FTE | Gov Rec<br>TOTAL<br>DOLLARS | Gov Rec<br>TOTAL<br>FTE | Gov Rec<br>One-Time<br>DOLLARS |
|   |                          |                      |                           |                       |                             |                         | 0                           | 0.0                     |                                |
| Total PS                                | 0                        | 0.0                  | 0                         | 0.0                   | 0                           | 0.0                     | 0                           | 0.0                     |                                |
|   |                          |                      |                           |                       |                             |                         | 0                           |                         |                                |
|   |                          |                      |                           |                       |                             |                         | 0                           |                         |                                |
|   |                          |                      |                           |                       |                             |                         | 0                           |                         |                                |
| Total EE                                | 0                        | -                    | 0                         |                       | 0                           |                         | 0<br>0                      |                         | 0                              |
| Program Distributions                   |                          |                      |                           |                       | 2,000,000                   |                         | 2,000,000                   |                         |                                |
| Total PSD                               | 0                        | -                    | 0                         | -                     | 2,000,000                   |                         | 2,000,000                   |                         | 0                              |
| Transfers                               |                          |                      |                           |                       |                             |                         |                             |                         |                                |
| Total TRF                               | 0                        | -                    | 0                         |                       | 0                           |                         | 0                           |                         | 0                              |
| Grand Total                             | 0                        | 0.0                  | 0                         | 0.0                   | 2,000,000                   | 0.0                     | 2,000,000                   | 0.0                     | 0                              |

### NEW DECISION ITEM

|                             |         |     |         |         |   |         |          |           | DEC      | SION ITEM   | SUMMARY |
|-----------------------------|---------|-----|---------|---------|---|---------|----------|-----------|----------|-------------|---------|
| Budget Unit                 |         |     |         |         |   |         |          |           |          |             |         |
| Decision Item               | FY 2023 | 1   | FY 2023 | FY 2024 |   | FY 2024 | FY 2025  |           | FY 2025  | FY 2025     | FY 2025 |
| Budget Object Summary       | ACTUAL  | A   | ACTUAL  | BUDGET  |   | BUDGET  | DEPT REQ |           | DEPT REQ | GOV REC     | GOV REC |
| Fund                        | DOLLAR  |     | FTE     | DOLLAR  |   | FTE     | DOLLAR   |           | FTE      | DOLLAR      | FTE     |
| CHARTER SCHOOL CI           |         |     |         |         |   |         |          |           |          |             |         |
| Charter School CI - 1272007 |         |     |         |         |   |         |          |           |          |             |         |
| PROGRAM-SPECIFIC            |         |     |         |         |   |         |          |           |          |             |         |
| CHARTER SCHOOL CI REV FUND  |         | 0   | 0.00    | (       | 0 | 0.00    |          | 0         | 0.00     | 2,000,000   | 0.00    |
| TOTAL - PD                  |         | 0   | 0.00    |         | 0 | 0.00    |          | 0         | 0.00     | 2,000,000   | 0.00    |
| TOTAL                       |         | 0   | 0.00    |         | 0 | 0.00    |          | 0         | 0.00     | 2,000,000   | 0.00    |
| GRAND TOTAL                 |         | \$0 | 0.00    | \$      | 0 | 0.00    | :        | <b>60</b> | 0.00     | \$2,000,000 | 0.00    |

|                             |         |         |         |         |          |          | <b>DECISION ITI</b> | EM DETAIL |
|-----------------------------|---------|---------|---------|---------|----------|----------|---------------------|-----------|
| Budget Unit                 | FY 2023 | FY 2023 | FY 2024 | FY 2024 | FY 2025  | FY 2025  | FY 2025             | FY 2025   |
| Decision Item               | ACTUAL  | ACTUAL  | BUDGET  | BUDGET  | DEPT REQ | DEPT REQ | GOV REC             | GOV REC   |
| Budget Object Class         | DOLLAR  | FTE     | DOLLAR  | FTE     | DOLLAR   | FTE      | DOLLAR              | FTE       |
| CHARTER SCHOOL CI           |         |         |         |         |          |          |                     |           |
| Charter School CI - 1272007 |         |         |         |         |          |          |                     |           |
| PROGRAM DISTRIBUTIONS       | 0       | 0.00    | 0       | 0.00    | 0        | 0.00     | 2,000,000           | 0.00      |
| TOTAL - PD                  | 0       | 0.00    | 0       | 0.00    | 0        | 0.00     | 2,000,000           | 0.00      |
| GRAND TOTAL                 | \$0     | 0.00    | \$0     | 0.00    | \$0      | 0.00     | \$2,000,000         | 0.00      |
| GENERAL REVENUE             | \$0     | 0.00    | \$0     | 0.00    | \$0      | 0.00     | \$0                 | 0.00      |
| FEDERAL FUNDS               | \$0     | 0.00    | \$0     | 0.00    | \$0      | 0.00     | \$0                 | 0.00      |
| OTHER FUNDS                 | \$0     | 0.00    | \$0     | 0.00    | \$0      | 0.00     | \$2,000,000         | 0.00      |

# NDI Charter School Capital Funding Transfer

|              |                                    |                    |                | N               | EW DECISION ITEM       |              |                |                |             |       |
|--------------|------------------------------------|--------------------|----------------|-----------------|------------------------|--------------|----------------|----------------|-------------|-------|
|              |                                    |                    |                | RANK:           | <u>10</u> OF           | 10           |                |                |             |       |
| Department:  | State Treasure                     | er's Office        |                |                 | Budget Unit            | 27201C       |                |                |             |       |
| Division     |                                    |                    |                |                 | C .                    |              |                |                |             |       |
| DI Name: Ch  | arter School Ca                    | apital Funding     | [              | DI#1272006      | HB Section             | 12.185       |                |                |             |       |
| 1. AMOUNT    | OF REQUEST                         |                    |                |                 |                        |              |                |                |             |       |
|              | F                                  | Y 2025 Budget      | Request        |                 |                        | FY 202       | 5 Governor's   | s Recommend    | dation      |       |
|              | GR                                 | Federal            | Other          | Total           |                        | GR           | Federal        | Other          | Total       |       |
| PS –         | 0                                  |                    | 0              | 0               | PS                     | 0            | 0              | 0              | 0           |       |
| EE           | 0                                  |                    | 0              | 0               | EE                     | 0            | 0              | 0              | 0           |       |
| PSD          | 0                                  |                    | 0              | 0               | PSD                    | 0            | 0              | 0              | 0           |       |
| TRF          | 0                                  | 0                  | 0              | 0               | TRF                    | 0            | 0              | 2,000,000      | 0           |       |
| Total        | 0                                  | 0                  | 0              | 0               | Total                  | 0            | 0              | 2,000,000      | 0           |       |
| FTE          | 0.0                                | 0.00               | 0.00           | 0.00            | FTE                    | 0.00         | 0.00           | 0.00           | 0.00        |       |
| Est. Fringe  | 0                                  | 0                  | 0              | 0               | Est. Fringe            | 0            | 0              | 0              | 0           |       |
|              | s budgeted in He                   | -                  |                |                 | Note: Fringes          | •            |                | •              | oin fringes |       |
| •            | ectly to MoDOT,                    |                    |                | •               | budgeted dire          | •            |                | ,              | •           |       |
| budgeted and |                                    | riigiliidy r diiol |                |                 | budgeted and           |              | r, riigiiway r |                | Servation.  |       |
| Other Funds: |                                    |                    |                |                 | Other Funds:           | 0533         |                |                |             |       |
| Non-Counts:  |                                    |                    |                |                 | Non-Counts:            |              |                |                |             |       |
|              |                                    | 047500DI355        |                |                 |                        |              |                |                |             |       |
|              | UEST CAN BE                        | CATEGORIZEL        | AS:            | 1 X             | New Program            |              |                | Fund Switch    |             |       |
|              | New Legislation<br>Federal Mandate |                    | -              |                 | Program Expansion      | -            |                | Cost to Contin |             |       |
|              | GR Pick-Up                         | 5                  | -              |                 | Space Request          | -            |                |                |             |       |
|              | •                                  |                    | -              |                 |                        | -            |                | Equipment Re   | epiacement  |       |
| ł            | Pay Plan                           |                    | -              | (               | Other:                 |              |                |                |             |       |
|              |                                    |                    |                |                 |                        |              |                |                |             |       |
|              |                                    |                    |                |                 | FOR ITEMS CHECKED IN   | 1 #2. INCLUE | DE THE FED     | ERAL OR STA    | ATE STATUTO | RY OR |
| CONSTITUTI   | IONAL AUTHOR                       | RIZATION FOR       | THIS PROG      | RAM.            |                        |              |                |                |             |       |
|              |                                    |                    |                |                 |                        |              |                |                |             |       |
| This approp  | priation will be us                | sed to transfer th | ne startup cap | ital for the Cl | narter School funding. |              |                |                |             |       |
|              |                                    |                    |                |                 |                        |              |                |                |             |       |
|              |                                    |                    |                |                 |                        |              |                |                |             |       |
|              |                                    |                    |                |                 |                        |              |                |                |             |       |
|              |                                    |                    |                |                 |                        |              |                |                |             | 56    |
|              |                                    |                    |                |                 |                        |              |                |                |             | • •   |

### **NEW DECISION ITEM** RANK: 10 OF 10 Budget Unit Department: State Treasurer's Office 27201C Division DI Name: Charter School Capital Funding DI#1272006 **HB** Section 12.185 4. DESCRIBE THE DETAILED ASSUMPTIONS USED TO DERIVE THE SPECIFIC REQUESTED AMOUNT. (How did you determine that the requested number of FTE were appropriate? From what source or standard did you derive the requested levels of funding? Were alternatives such as outsourcing or automation considered? If based on new legislation, does request tie to TAFP fiscal note? If not, explain why. Detail which portions of the request are one-times and how those amounts were calculated.) Charter School Capital Funding 5. BREAK DOWN THE REQUEST BY BUDGET OBJECT CLASS, JOB CLASS, AND FUND SOURCE. IDENTIFY ONE-TIME COSTS. Dept Reg TOTAL GR FED FED OTHER OTHER TOTAL **One-Time** GR Budget Object Class/Job Class DOLLARS DOLLARS FTE DOLLARS FTE DOLLARS FTE FTE DOLLARS 0 0 0.0 Total PS 0 0.0 0 0.0 0 0.0 0 0.0 0 0 0 0 Total EE 0 0 0 0 0 **Program Distributions** 0 Total PSD 0 0 0 0 0 Transfers 0 0 0 Total TRF 0 0 Grand Total 0 0.0 0 0.0 0 0.0 0 0.0 0 57

|  |                          | RANK:                | 10                        | OF                    | 10                          |                         |                             |                         |                                |
|--|--------------------------|----------------------|---------------------------|-----------------------|-----------------------------|-------------------------|-----------------------------|-------------------------|--------------------------------|
| Department: State Treasurer's Office   |                          |                      |                           | Budget Unit           | 27201C                      |                         |                             |                         |                                |
| Division                               |                          |                      |                           |                       |                             |                         |                             |                         |                                |
| DI Name: Charter School Capital Fundir | Ig                       | DI#1272006           |                           | HB Section            | 12.185                      |                         |                             |                         |                                |
| Budget Object Class/Job Class          | Gov Rec<br>GR<br>DOLLARS | Gov Rec<br>GR<br>FTE | Gov Rec<br>FED<br>DOLLARS | Gov Rec<br>FED<br>FTE | Gov Rec<br>OTHER<br>DOLLARS | Gov Rec<br>OTHER<br>FTE | Gov Rec<br>TOTAL<br>DOLLARS | Gov Rec<br>TOTAL<br>FTE | Gov Rec<br>One-Time<br>DOLLARS |
|  |                          |                      |                           |                       |                             |                         | 0                           | 0.0                     |                                |
| Total PS                               | 0                        | 0.0                  | 0                         | 0.0                   | 0                           | 0.0                     | 0                           | 0.0                     |                                |
|  |                          |                      |                           |                       |                             |                         | 0                           |                         |                                |
|  |                          |                      |                           |                       |                             |                         | 0                           |                         |                                |
|  |                          | -                    |                           |                       |                             |                         | 0                           |                         |                                |
| Total EE                               | 0                        |                      | 0                         |                       | 0                           |                         | 0                           |                         | 0                              |
| Program Distributions                  |                          | _                    |                           |                       | 0                           |                         | 0                           |                         |                                |
| Total PSD                              | 0                        |                      | 0                         |                       | 0                           |                         | 0                           |                         | 0                              |
| Transfers                              |                          | _                    |                           |                       | 2,000,000                   |                         |                             |                         |                                |
| Total TRF                              | 0                        |                      | 0                         |                       | 2,000,000                   |                         | 0                           |                         | 0                              |
| Grand Total                            | 0                        | 0.0                  | 0                         | 0.0                   | 2,000,000                   | 0.0                     | 0                           | 0.0                     | 0                              |

### NEW DECISION ITEM

RANK: 10 OF 10

|   |         |     |      |         |       |      |          |     | DEC    | ISION ITEM  | SUMMARY |
|---|---------|-----|------|---------|-------|------|----------|-----|--------|-------------|---------|
| Budget Unit                             |         |     |      |         |       |      |          |     |        |             |         |
| Decision Item                           | FY 2023 | FY  | 2023 | FY 2024 | FY 20 | 24   | FY 2025  | F   | Y 2025 | FY 2025     | FY 2025 |
| Budget Object Summary                   | ACTUAL  | AC  | TUAL | BUDGET  | BUDG  | ET   | DEPT REQ | DE  | PT REQ | GOV REC     | GOV REC |
| Fund                                    | DOLLAR  | I   | FTE  | DOLLAR  | FTE   |      | DOLLAR   |     | FTE    | DOLLAR      | FTE     |
| CHARTER SCHOOL CI TRF                   |         |     |      |         |       |      |          |     |        |             |         |
| Charter School CI GR Transfer - 1272006 |         |     |      |         |       |      |          |     |        |             |         |
| FUND TRANSFERS                          |         |     |      |         |       |      |          |     |        |             |         |
| GENERAL REVENUE                         |         | 0   | 0.00 | (       | )     | 0.00 |          | 0   | 0.00   | 2,000,000   | 0.00    |
| TOTAL - TRF                             |         | 0   | 0.00 | (       | )     | 0.00 |          | 0   | 0.00   | 2,000,000   | 0.00    |
| TOTAL                                   |         | 0   | 0.00 | (       | )     | 0.00 |          | 0   | 0.00   | 2,000,000   | 0.00    |
| GRAND TOTAL                             |         | \$0 | 0.00 | \$(     | )     | 0.00 |          | \$0 | 0.00   | \$2,000,000 | 0.00    |

|   |         |         |         |         |          |          | DECISION ITE | EM DETAIL |
|---|---------|---------|---------|---------|----------|----------|--------------|-----------|
| Budget Unit                             | FY 2023 | FY 2023 | FY 2024 | FY 2024 | FY 2025  | FY 2025  | FY 2025      | FY 2025   |
| Decision Item                           | ACTUAL  | ACTUAL  | BUDGET  | BUDGET  | DEPT REQ | DEPT REQ | GOV REC      | GOV REC   |
| Budget Object Class                     | DOLLAR  | FTE     | DOLLAR  | FTE     | DOLLAR   | FTE      | DOLLAR       | FTE       |
| CHARTER SCHOOL CI TRF                   |         |         |         |         |          |          |              |           |
| Charter School CI GR Transfer - 1272006 |         |         |         |         |          |          |              |           |
| TRANSFERS OUT                           | 0       | 0.00    | 0       | 0.00    | 0        | 0.00     | 2,000,000    | 0.00      |
| TOTAL - TRF                             | 0       | 0.00    | 0       | 0.00    | 0        | 0.00     | 2,000,000    | 0.00      |
| GRAND TOTAL                             | \$0     | 0.00    | \$0     | 0.00    | \$0      | 0.00     | \$2,000,000  | 0.00      |
| GENERAL REVENUE                         | \$0     | 0.00    | \$0     | 0.00    | \$0      | 0.00     | \$2,000,000  | 0.00      |
| FEDERAL FUNDS                           | \$0     | 0.00    | \$0     | 0.00    | \$0      | 0.00     | \$0          | 0.00      |
| OTHER FUNDS                             | \$0     | 0.00    | \$0     | 0.00    | \$0      | 0.00     | \$0          | 0.00      |

# Core

# **Abandoned Fund Advertising and Auction**

## CORE DECISION ITEM

| Department: Stat  | - Tracquaria Off  | ico  |  |   | Budget Unit:   | 27206C  |   |   |  |                                    |
|---|---|--|--|---|--|---|---|---|--|------------------------------------|
| Division: Abando  |   |  | ction  |   | Budget Offit.  | 272000  |   |   |  |                                    |
| Core  |   | tising & Au  |  |   | HB Section   | 12.185  |   |   |  |                                    |
| 1. CORE FINANC  | CIAL SUMMARY  |  |  |   |  |   |   |   |  |                                    |
|   | F۱  | ( 2025 Budg  | et Request   |   |  | FY 2025   | Governor's                                    | Recommend   | ation  |                                    |
|   | GR  | Federal  | Other  | Total   |  | GR  | Federal                                       | Other   | Total  |                                    |
| PS  | 0   | 0  | 0  | 0   | PS   | 0   | 0   | 0   | 0  |                                    |
| EE  | 0   | 0  | 1,370,007  | 1,370,007   | EE   | 0   | 0   | 1,370,007   | 1,370,007  |                                    |
| PSD   | 0   | 0  | 0  | 0   | PSD  | 0   | 0   | 0   | 0  |                                    |
| TRF   | 0   | 0  | 0  | 0   | TRF  | 0   | 0   | 0   | 0  |                                    |
| Total   | 0   | 0  | 1,370,007  | 1,370,007   | Total  | 0   | 0   | 1,370,007   | 1,370,007  |                                    |
| FTE   | 0.00  | 0.00   | 0.00   | 0.00  | FTE  | 0.00  | 0.00  | 0.00  | 0.00   |                                    |
| Est. Fringe   | 0   | 0  | 0  | 0   | Est. Fringe  | 0   | 0   | 0   | 0  |                                    |
| Note: Fringes bud   | lgeted in House E   | Bill 5 except f  | or certain frin  | ges   |  | budgeted in Ho                                      | ouse Bill 5 exc                               | cept for certain                                  | n fringes  |                                    |
| budgeted directly   | to MoDOT, Highw   | ay Patrol, ar  | nd Conservati  | on.   | budgeted dire  | ctly to MoDOT,                                      | Highway Patr                                  | ol, and Conse                                     | ervation.  |                                    |
| Other Funds:  | Abandoned Fund  | d (0863)   |  |   | Other Funds:   | Abandoned Fi  | und (0863)                                    |   |  |                                    |
| 2. CORE DESCRI  | PTION   |  |  |   |  |   |   |   |  |                                    |
| notices, advertis<br>to locate rightful<br>the claims proce<br>auction of items | e in newspapers<br>owners of unclair<br>ess, and other clai | and utilize ou<br>ned or aband<br>ms related e<br>d to be liquid | Itreach progra<br>doned funds h<br>xpenses, inclu<br>lated. This inc | ams (i.e. radio<br>neld by the ST<br>uding comput<br>cludes securir | ising requirements (Chapter<br>b, television, website, booths<br>O. These funds will also be<br>er system costs to manage<br>ng an auctioneer, identifying<br>ction. | at public event<br>used for ongoir<br>data. The STO | s and other p<br>ng communica<br>also must ma | roactive owne<br>ations with ow<br>ke all prepara | r locations) in<br>ners, as they<br>ations to cond | an attempt<br>go through<br>uct an |
| 3. PROGRAM LIS  | STING (list progr   | ams include  | ed in this co  | e funding)  |  |   |   |   |  |                                    |
| Abandoned Fund  | d   |  |  |   |  |   |   |   |  |                                    |

## CORE DECISION ITEM

| Core                              |                   |                   |                   | H                      | B Section 1 | 2.185        |                     |                    |
|-----------------------------------|-------------------|-------------------|-------------------|------------------------|-------------|--------------|---------------------|--------------------|
| . FINANCIAL HISTORY               |                   |                   |                   |                        |             |              |                     |                    |
|                                   | FY 2021<br>Actual | FY 2022<br>Actual | FY 2023<br>Actual | FY 2024<br>Current Yr. |             | Actual Expen | ditures (All Funds) |                    |
| Appropriation (All Funds)         | 1,475,000         | 1,475,000         | 1,450,000         | 1,370,007              |             |              |                     |                    |
| ess Reverted (All Funds)          | 0                 | 0                 | 0                 | 0                      | 2,000,000   |              |                     |                    |
| ess Restricted (All Funds)*       | 0                 | 0                 | 0                 | 0                      |             |              |                     |                    |
| Budget Authority (All Funds)      | 1,475,000         | 1,475,000         | 1,450,000         | 1,370,007              | 1,500,000 — |              | 1,421,875           | 1,447, <u>8</u> 05 |
| Actual Expenditures (All Funds)   | 1,175,543         | 1,421,875         | 1,447,805         | N/A                    |             | 1,175,543    |                     |                    |
| Jnexpended (All Funds)            | 299,457           | 53,125            | 2,195             | N/A                    | (           |              |                     |                    |
|                                   |                   |                   |                   |                        | 1,000,000   |              |                     |                    |
| Jnexpended, by Fund:              |                   |                   |                   |                        |             |              |                     |                    |
| General Revenue                   | 0                 | 0                 | 0                 | N/A                    | 500.000     |              |                     |                    |
| Federal                           | 0                 | 0                 | 0                 | N/A                    | 500,000     |              |                     |                    |
| Other                             | 299,457           | 53,125            | 2,195             | N/A                    |             |              |                     |                    |
|                                   |                   |                   |                   |                        | 0           |              |                     | T                  |
| Current Year restricted amount is | as of             |                   |                   |                        |             | FY 2021      | FY 2022             | FY 2023            |
| Current real restricted amount is | as or             |                   |                   |                        |             |              |                     |                    |

NOTES:

## STATE

**AF - ADVERTISING & AUCTIONS** 

## 5. CORE RECONCILIATION DETAIL

|                         | Budget |      |    |         |   |           |           |   |
|-------------------------|--------|------|----|---------|---|-----------|-----------|---|
|                         | Class  | FTE  | GR | Federal |   | Other     | Total     | E |
| TAFP AFTER VETOES       |        |      |    |         |   |           |           |   |
|                         | EE     | 0.00 | (  | )       | 0 | 1,370,007 | 1,370,007 | 7 |
|                         | Total  | 0.00 | (  | )       | 0 | 1,370,007 | 1,370,007 | _ |
| DEPARTMENT CORE REQUEST |        |      |    |         |   |           |           |   |
|                         | EE     | 0.00 | (  | )       | 0 | 1,370,007 | 1,370,007 | 7 |
|                         | Total  | 0.00 |    | )       | 0 | 1,370,007 | 1,370,007 | 7 |
| GOVERNOR'S RECOMMENDED  | CORE   |      |    |         |   |           |           | _ |
|                         | EE     | 0.00 | (  | )       | 0 | 1,370,007 | 1,370,007 | 7 |
|                         | Total  | 0.00 | (  | )       | 0 | 1,370,007 | 1,370,007 | 7 |

## **DECISION ITEM SUMMARY**

| Budget Unit                                   |             |         |             |         |             |          |             |         |
|---|-------------|---------|-------------|---------|-------------|----------|-------------|---------|
| Decision Item                                 | FY 2023     | FY 2023 | FY 2024     | FY 2024 | FY 2025     | FY 2025  | FY 2025     | FY 2025 |
| Budget Object Summary                         | ACTUAL      | ACTUAL  | BUDGET      | BUDGET  | DEPT REQ    | DEPT REQ | GOV REC     | GOV REC |
| Fund  | DOLLAR      | FTE     | DOLLAR      | FTE     | DOLLAR      | FTE      | DOLLAR      | FTE     |
| AF - ADVERTISING & AUCTIONS                   |             |         |             |         |             |          |             |         |
| AF A&A Increase - 1272003                     |             |         |             |         |             |          |             |         |
| EXPENSE & EQUIPMENT<br>ABANDONED FUND ACCOUNT | 0           | 0.00    | 0           | 0.00    | 324,993     | 0.00     | 324,993     | 0.00    |
| TOTAL - EE                                    | 0           | 0.00    | 0           | 0.00    | 324,993     | 0.00     | 324,993     | 0.00    |
| TOTAL   | 0           | 0.00    | 0           | 0.00    | 324,993     | 0.00     | 324,993     | 0.00    |
| CORE  |             |         |             |         |             |          |             |         |
| EXPENSE & EQUIPMENT                           |             |         |             |         |             |          |             |         |
| ABANDONED FUND ACCOUNT                        | 1,447,805   | 0.00    | 1,370,007   | 0.00    | 1,370,007   | 0.00     | 1,370,007   | 0.00    |
| TOTAL - EE                                    | 1,447,805   | 0.00    | 1,370,007   | 0.00    | 1,370,007   | 0.00     | 1,370,007   | 0.00    |
| TOTAL   | 1,447,805   | 0.00    | 1,370,007   | 0.00    | 1,370,007   | 0.00     | 1,370,007   | 0.00    |
| GRAND TOTAL                                   | \$1,447,805 | 0.00    | \$1,370,007 | 0.00    | \$1,695,000 | 0.00     | \$1,695,000 | 0.00    |

### **DECISION ITEM DETAIL Budget Unit** FY 2023 FY 2023 FY 2024 FY 2024 FY 2025 FY 2025 FY 2025 FY 2025 **Decision Item** ACTUAL ACTUAL BUDGET BUDGET **DEPT REQ DEPT REQ GOV REC** GOV REC **Budget Object Class** DOLLAR FTE DOLLAR FTE DOLLAR FTE DOLLAR FTE **AF - ADVERTISING & AUCTIONS** CORE TRAVEL. IN-STATE 6.007 0.00 2.007 0.00 2.007 0.00 2.007 0.00 TRAVEL, OUT-OF-STATE 0 0.00 100 0.00 100 0.00 100 0.00 SUPPLIES 74,045 0.00 186,793 0.00 186,793 0.00 186,793 0.00 PROFESSIONAL DEVELOPMENT 50 0.00 4,100 0.00 4,100 0.00 4,100 0.00 **COMMUNICATION SERV & SUPP** 72,937 0.00 101,000 0.00 101,000 0.00 101,000 0.00 PROFESSIONAL SERVICES 1,088,066 0.00 996,507 0.00 996,507 0.00 996,507 0.00 **M&R SERVICES** 181,511 0.00 35,000 0.00 35,000 0.00 35,000 0.00 COMPUTER EQUIPMENT 478 0.00 12,000 0.00 12,000 0.00 12,000 0.00 OFFICE EQUIPMENT 11,289 0.00 12,000 0.00 12,000 0.00 12,000 0.00 OTHER EQUIPMENT 0 0.00 12,000 0.00 12,000 0.00 12,000 0.00 **BUILDING LEASE PAYMENTS** 6,000 0.00 5,000 0.00 5,000 0.00 5,000 0.00 **EQUIPMENT RENTALS & LEASES** 0 0.00 1,000 0.00 1,000 0.00 1,000 0.00 MISCELLANEOUS EXPENSES 7,422 0.00 2,500 0.00 2,500 0.00 2,500 0.00 TOTAL - EE 1,447,805 1,370,007 0.00 0.00 1,370,007 0.00 1,370,007 0.00 **GRAND TOTAL** 0.00 \$1,447,805 0.00 \$1,370,007 0.00 \$1,370,007 \$1,370,007 0.00 GENERAL REVENUE \$0 0.00 \$0 0.00 \$0 0.00 \$0 0.00 FEDERAL FUNDS \$0 0.00 \$0 0.00 \$0 0.00 \$0 0.00 **OTHER FUNDS** \$1,447,805 0.00 \$1,370,007 0.00 \$1,370,007 0.00 \$1,370,007 0.00

## **PROGRAM DESCRIPTION**

HB Section(s): 12.185, 12.195

## Department: State Treasurer's Office

Program Name: Abandoned Fund

Program is found in the following core budget(s): AF Advertising & Auction and AF Claims

## 1a. What strategic priority does this program address?

The Abandoned Fund, also known as the Unclaimed Property Program, receives, maintains, and pays out to the rightful owners of abandoned funds remitted to the state pursuant to Sections 447.500-595, RSMo.

The State Treasurer, through the Unclaimed Property Program, shall receive reports of unclaimed property from holders; shall keep record of the owner information submitted by holders; shall make prompt payment of claims submitted by owners; shall sell property held for 2 years at public sale; shall maintain a registry of representatives assisting in the recovery of unclaimed property held by the Treasurer, which have complied with the certification requirements in state statute to remain in good standing; and shall annually publish the names of persons appearing to be owners of abandoned property.

### 1b. What does this program do?

The State Treasurer's Office (STO) is obligated to issue a check to the rightful owners of unclaimed property in accordance with Missouri Statutes.

In order for the STO to fulfill its statutory advertising requirements regarding unclaimed property, the STO must mail notices, advertise in newspapers, and utilize outreach programs (i.e. radio, television, website, booths at public events and other proactive owner locations) in an attempt to locate rightful owners of unclaimed or abandoned funds held by the STO. The STO must also make all precautions to conduct an auction of items received that need to be liquidated. This includes an auctioneer, locating a place to hold the auction, cataloguing the items to be sold, and advertisement for the auction.

### 2a. Provide an activity measure(s) for the program.

|   | FY 2021 |         | FY 2022 |         | FY 2023 |         | FY 2024 | FY 2025 | FY 2026 |
|---|---------|---------|---------|---------|---------|---------|---------|---------|---------|
|   | Proj.   | Actual  | Proj.   | Actual  | Proj.   | Actual  | Proj.   | Target  | Target  |
| Unclaimed<br>Property<br>Accounts<br>Paid | 211,516 | 202,038 | 213,631 | 233,769 | 236,106 | 272,368 | 275,091 | 277,842 | 280,620 |

## PROGRAM DESCRIPTION

## Department: State Treasurer's Office

## HB Section(s): 12.185, 12.195

Program Name: Abandoned Fund

# Program is found in the following core budget(s): AF Advertising & Auction and AF Claims 2b. Provide a measure(s) of the program's quality.

|  | FY 2021 |        | FY 2022 |        | FY 2023 |        | FY 2024 | FY 2025 | FY 2026 |
|--|---------|--------|---------|--------|---------|--------|---------|---------|---------|
|  | Proj.   | Actual | Proj.   | Actual | Proj.   | Actual | Proj.   | Target  | Target  |
| Average<br>Days to<br>Process a<br>Claim | 9.66    | 15.02  | 7.73    | 2.41   | 7.00    | 5.00   | 8.00    | 6.50    | 7.00    |

## 2c. Provide a measure(s) of the program's impact.

|  | FY 2021    |            | FY 2022    |            | FY 2023    |            | FY 2024    | FY 2025    | FY 2026    |
|--|------------|------------|------------|------------|------------|------------|------------|------------|------------|
|  | Proj.      | Actual     | Proj.      | Actual     | Proj.      | Actual     | Proj.      | Target     | Target     |
| Total<br>Dollars<br>Returned &<br>Value of<br>Securities | 45,100,000 | 47,180,315 | 47,652,118 | 50,234,803 | 50,737,151 | 55,298,354 | 55,851,338 | 56,409,851 | 56,793,950 |

## 2d. Provide a measure(s) of the program's efficiency.

|  | FY 2021   |         | FY 2022   |           | FY 2023   |           | FY 2024   | FY 2025   | FY 2026   |
|--|-----------|---------|-----------|-----------|-----------|-----------|-----------|-----------|-----------|
|  | Proj.     | Actual  | Proj.     | Actual    | Proj.     | Actual    | Proj.     | Target    | Target    |
| Owner<br>Accounts<br>Received &<br>Processed | 1,013,821 | 804,369 | 1,023,960 | 1,385,655 | 1,399,511 | 1,225,352 | 1,237,605 | 1,249,981 | 1,262,480 |

### PROGRAM DESCRIPTION Department: State Treasurer's Office HB Section(s): 12.185, 12.195 Program Name: Abandoned Fund Program is found in the following core budget(s): AF Advertising & Auction and AF Claims 3. Provide actual expenditures for the prior three fiscal years and planned expenditures for the current fiscal year. (Note: Amounts do not include fringe benefit costs.) **Program Expenditure History** 208:42. ر فرکح ا °5,5 <00<sup>6</sup> (00) (2) 1.800.000 1,600,000 1,400,000 1.200.000 1,000,000 800,000 600.000 400,000 200,000 0 FY 21 Actual FY 22 Actual FY 23 Actual FY 24 Planned □GR ØFEDERAL ■OTHER ■TOTAL

## 4. What are the sources of the "Other " funds?

Abandoned Fund (0863)

- 5. What is the authorization for this program, i.e., federal or state statute, etc.? (Include the federal program number, if applicable.) Sections 447.500-595, RSMo.
- 6. Are there federal matching requirements? If yes, please explain.

No

7. Is this a federally mandated program? If yes, please explain.

No

# NDI

### **Abandoned Fund Advertising and Auction Increase**

|                                 |                            |                  |                | N<br>RANK:        | EW DECISION ITEM<br>7 OF           | 10            |                         |                                |               |              |
|---------------------------------|----------------------------|------------------|----------------|-------------------|------------------------------------|---------------|-------------------------|--------------------------------|---------------|--------------|
| Description                     | 1-1- <b>T</b>              |                  |                |                   |                                    |               |                         |                                |               |              |
| Department: S                   |                            |                  | Vuotion        |                   | Budget Unit                        | 27206C        |                         |                                |               |              |
| Division: Abar<br>DI Name: AF A |                            | Advertising & I  |                | DI#1272003        | HB Section                         | 12.185        |                         |                                |               |              |
| DI Name. AF A                   | aA IIIciease               |                  | L              | 51#1272005        | HD Section                         | 12.105        |                         |                                |               |              |
| 1. AMOUNT O                     | F REQUEST                  |                  |                |                   |                                    |               |                         |                                |               |              |
|                                 | F                          | Y 2025 Budget    | Request        |                   |                                    | FY 202        | 5 Governor's            | Recommend                      | lation        |              |
|                                 | GR                         | Federal          | Other          | Total             |                                    | GR            | Federal                 | Other                          | Total         |              |
| PS                              | 0                          | 0                | 0              | 0                 | PS                                 | 0             | 0                       | 0                              | 0             |              |
| EE                              | 0                          | 0                | 324,993        | 324,993           | EE                                 | 0             | 0                       | 324,993                        | 324,993       |              |
| PSD                             | 0                          | 0                | 0              | 0                 | PSD                                | 0             | 0                       | 0                              | 0             |              |
| TRF                             | 0                          | 0                | 0              | 0                 | TRF                                | 0             | 0                       | 0                              | 0             |              |
| Total                           | 0                          | 0                | 324,993        | 324,993           | Total                              | 0             | 0                       | 324,993                        | 324,993       |              |
| FTF                             | 0.00                       |                  | 0.00           | 0.00              | FTF                                | 0.00          | 0.00                    | 0.00                           | 0.00          |              |
| FTE                             | 0.00                       | 0.00             | 0.00           | 0.00              | FTE                                | 0.00          | 0.00                    | 0.00                           | 0.00          |              |
| Est. Fringe                     | 0                          |                  | 0              | 0                 | Est. Fringe                        | 0             | 0                       | 0                              | 0             |              |
| Note: Fringes                   |                            |                  |                |                   | Note: Fringes                      |               |                         |                                |               |              |
| budgeted direc                  | tly to MoDOT,              | Highway Patrol,  | and Conserv    | vation.           | budgeted dired                     | ctly to MoDOT | , Highway Pa            | trol, and Cons                 | servation.    |              |
| Other Funds:                    |                            |                  |                |                   | Other Funds:                       | Abandoned F   | Fund (0863)             |                                |               |              |
| Non-Counts:                     |                            |                  |                |                   | Non-Counts:                        | , ibanaonou i | unu (0000)              |                                |               |              |
|                                 |                            |                  |                |                   |                                    |               |                         |                                |               |              |
| 2. THIS REQU                    |                            |                  | AS:            |                   |                                    |               |                         |                                |               |              |
|                                 | w Legislation              |                  | -              |                   | New Program                        | -             |                         | und Switch                     |               |              |
|                                 | deral Mandate<br>R Pick-Up |                  | -              |                   | Program Expansion<br>Space Request | -             |                         | Cost to Contin<br>Equipment Re |               |              |
|                                 | y Plan                     |                  | -              |                   | Other:                             | -             | C                       |                                | placement     |              |
| F c                             | ly Fian                    |                  | -              | `                 |                                    |               |                         |                                |               |              |
| 3 WHY IS TH                     |                            | IFEDED2 PRO      |                |                   | FOR ITEMS CHECKED IN               |               |                         | RAL OR STA                     |               |              |
| CONSTITUTIO                     |                            |                  |                |                   |                                    |               |                         |                                |               |              |
|                                 |                            |                  |                |                   |                                    |               |                         |                                |               |              |
| In order for th                 | e Missouri Sta             | te Treasurer's C | Office (STO) t | o fulfill its adv | vertising requirements (Cha        | pter 447, RSN | <i>I</i> lo.) regarding | unclaimed pr                   | operty, the S | TO must mail |
|                                 |                            |                  |                |                   | adio, television, website, bo      |               |                         |                                |               |              |
|                                 |                            |                  |                |                   | STO. The Abandoned Fun             |               |                         |                                |               |              |
| after three ye                  | ars are transfe            | rred to Unclaim  | ed Property.   | -                 |                                    |               |                         |                                |               |              |
|                                 |                            |                  |                |                   |                                    |               |                         |                                |               |              |
|                                 |                            |                  |                |                   |                                    |               |                         |                                |               | 71           |

# NEW DECISION ITEM RANK: 7 OF 10

| Department: State Treasurer's Office   |  |   |  | Budget Unit                       | 27206C                            |  |                                |   |           |
|--|--|---|--|-----------------------------------|-----------------------------------|--|--------------------------------|---|-----------|
| Division: Abandoned Fund Advertisi   |  | DI#4070000  |  |                                   | 40.405                            |  |                                |   |           |
| DI Name: AF A&A Increase   |  | DI#1272003  |  | HB Section                        | 12.185                            |  |                                |   |           |
| DESCRIBE THE DETAILED ASSU<br>number of FTE were appropriate? F<br>outsourcing or automation consider<br>he request are one-times and how t<br>Advertising requirements will continue<br>requirements and Abandoned Fund s | rom what source<br>ed? If based on r<br>hose amounts we<br>e to grow simultane | or standard<br>new legislation<br>are calculate<br>eously with th | did you deriv<br>on, does requ<br>d.)<br>e increase in t | ve the request<br>uest tie to TAI | ted levels of f<br>FP fiscal note | funding? W<br>? If not, ex<br>. Additionally | ere alternativ<br>plain why. D | ves such as<br>vetail which<br>iated with adv | vertising |
| . BREAK DOWN THE REQUEST BY  |  |   |  |                                   |                                   |  |                                | -   | Dept Reg  |
|  | GR   | GR  | FED  | FED                               | OTHER                             | OTHER  | TOTAL                          | TOTAL   | One-Time  |
| Budget Object Class/Job Class  | DOLLARS  | FTE   | DOLLARS  | FTE                               | DOLLARS                           | FTE  | DOLLARS                        | FTE   | DOLLARS   |
|  |  |   |  |                                   |                                   |  | 0                              | 0.0   |           |
| Total PS   | 0  | 0.0   | 0  | 0.0                               | 0                                 | 0.0  | <b>0</b><br>0                  | 0.0   | 0         |
| //&R Services  |  |   |  |                                   | 324,993                           |  | 0<br>324,993                   |   |           |
| Total EE   | 0  |   | 0  |                                   | 324,993                           | ·  | 324,993                        |   | 0         |
| Program Distributions<br>Fotal PSD   | 0  |   | 0  |                                   | 0                                 |  | 0<br>0                         |   | 0         |
| Transfers<br><b>Total TRF</b>  | 0  |   | 0  |                                   | 0                                 |  | 0                              |   | 0         |
| Grand Total  | 0  | 0.0   | 0  | 0.0                               | 324,993                           | 0.0  | 324,993                        | 0.0   | 0         |
|  |  |   |  |                                   |                                   |  |                                |   |           |
|  |  |   |  |                                   |                                   |  |                                |   | 72        |

# NEW DECISION ITEM RANK: 7 OF 10

| Department: State Treasurer's Office<br>Division: Abandoned Fund Advertisin |                          |                      |                           | Budget Unit           | 27206C                      |                         |                             |                         |                                |
|---|--------------------------|----------------------|---------------------------|-----------------------|-----------------------------|-------------------------|-----------------------------|-------------------------|--------------------------------|
| DI Name: AF A&A Increase  |                          | DI#1272003           |                           | HB Section            | 12.185                      |                         |                             |                         |                                |
| Rudget Object Class/Job Class   | Gov Rec<br>GR<br>DOLLARS | Gov Rec<br>GR<br>FTE | Gov Rec<br>FED<br>DOLLARS | Gov Rec<br>FED<br>FTE | Gov Rec<br>OTHER<br>DOLLARS | Gov Rec<br>OTHER<br>FTE | Gov Rec<br>TOTAL<br>DOLLARS | Gov Rec<br>TOTAL<br>FTE | Gov Rec<br>One-Time<br>DOLLARS |
| Budget Object Class/Job Class   | DOLLARS                  | FIE                  | DULLARS                   | FIE                   | DULLARS                     | FIE                     | DOLLARS<br>0                | FIE                     | DULLARS                        |
| - /   |                          |                      |                           |                       |                             |                         | 0                           | 0.0                     |                                |
| Total PS  | 0                        | 0.0                  | 0                         | 0.0                   | 0                           | 0.0                     | 0                           | 0.0                     | 0                              |
|   |                          |                      |                           |                       |                             |                         | 0                           |                         |                                |
|   |                          |                      |                           |                       |                             |                         | 0                           |                         |                                |
|   |                          |                      |                           |                       |                             |                         | 0                           |                         |                                |
| M&R Services  |                          |                      |                           |                       | 324,993                     |                         | 324,993                     |                         |                                |
| Total EE  | 0                        |                      | 0                         |                       | 324,993                     |                         | 324,993                     |                         | 0                              |
| Program Distributions   |                          |                      |                           |                       |                             |                         | 0                           |                         |                                |
| Total PSD   | 0                        |                      | 0                         | •                     | 0                           |                         | 0                           |                         | 0                              |
| Transfers   |                          |                      |                           |                       |                             |                         |                             |                         |                                |
| Total TRF   | 0                        |                      | 0                         |                       | 0                           |                         | 0                           |                         | 0                              |
| Grand Total   | 0                        | 0.0                  | 0                         | 0.0                   | 324,993                     | 0.0                     | 324,993                     | 0.0                     | 0                              |

|                             |         |         |         |         |           | [        | DECISION ITE | EM DETAIL |
|-----------------------------|---------|---------|---------|---------|-----------|----------|--------------|-----------|
| Budget Unit                 | FY 2023 | FY 2023 | FY 2024 | FY 2024 | FY 2025   | FY 2025  | FY 2025      | FY 2025   |
| Decision Item               | ACTUAL  | ACTUAL  | BUDGET  | BUDGET  | DEPT REQ  | DEPT REQ | GOV REC      | GOV REC   |
| Budget Object Class         | DOLLAR  | FTE     | DOLLAR  | FTE     | DOLLAR    | FTE      | DOLLAR       | FTE       |
| AF - ADVERTISING & AUCTIONS |         |         |         |         |           |          |              |           |
| AF A&A Increase - 1272003   |         |         |         |         |           |          |              |           |
| M&R SERVICES                | 0       | 0.00    | 0       | 0.00    | 324,993   | 0.00     | 324,993      | 0.00      |
| TOTAL - EE                  | 0       | 0.00    | 0       | 0.00    | 324,993   | 0.00     | 324,993      | 0.00      |
| GRAND TOTAL                 | \$0     | 0.00    | \$0     | 0.00    | \$324,993 | 0.00     | \$324,993    | 0.00      |
| GENERAL REVENUE             | \$0     | 0.00    | \$0     | 0.00    | \$0       | 0.00     | \$0          | 0.00      |
| FEDERAL FUNDS               | \$0     | 0.00    | \$0     | 0.00    | \$0       | 0.00     | \$0          | 0.00      |
| OTHER FUNDS                 | \$0     | 0.00    | \$0     | 0.00    | \$324,993 | 0.00     | \$324,993    | 0.00      |



| I. CORE FINANCIAL SUMMARY         FY 2025 Budget Request       FY 2025 Budget Request         GR       Federal       Other       Total       GR       Federal       Other       Total         PS       0       0       0       0       PS       0       0       0       0         EE       0       0       8,000       EE       0       0       8,000       8,000         PSD       0       0       0       0       0       0       0       0         TRF       0       0       8,000       8,000       Total       0       0       8,000         Total       0       0       8,000       8,000       0       0       0       0  | Department: State  | Treasurer's Offic  | e            |                  |                  | Budget Unit               | 27250C             |               |                |                  |
|--|--------------------|--------------------|--------------|------------------|------------------|---------------------------|--------------------|---------------|----------------|------------------|
| I. CORE FINANCIAL SUMMARY         PS       FY 2025 Budget Request<br>0       FY 2025 Governor's Recommendation<br>CR         PS       GR       Federal       Other       Total         PS       GR       Federal       Other       Total         PS       GR       Federal       Other       Total         PSD       0       0       8,000       8,000       PSD       0   | Division: Treasure | er's Information F | und          |                  |                  | —                         |                    |               |                |                  |
| FY 2025 Budget Request       FY 2025 Governor's Recommendation         PS       GR       Federal       Other       Total       PS       GR       Federal       Other       Total         PSD       0   | Core               |                    |              |                  |                  | HB Section                | 12.185             |               |                |                  |
| GR       Federal       Other       Total       PS       GR       Federal       Other       Total         25       0  | . CORE FINANCI     | AL SUMMARY         |              |                  |                  |                           |                    |               |                |                  |
| GR       Federal       Other       Total       PS       GR       Federal       Other       Total         25       0  |                    |                    | 025 Budge    | t Request        |                  |                           | FY 2025 Go         | vernor's R    | ecommendat     | ion              |
| PS       0   |                    |                    | -            | •                | Total            |                           |                    |               |                |                  |
| EE       0       0       8,000       8,000       EE       0       0       8,000       8,000         SD       0 <td>rs –</td> <td>0</td> <td>0</td> <td>0</td> <td></td> <td>PS</td> <td></td> <td></td> <td>0</td> <td></td>   | rs –               | 0                  | 0            | 0                |                  | PS                        |                    |               | 0              |                  |
| SD<br>Inter       0<   |                    | 0                  | 0            | 8,000            | 8,000            | EE                        | 0                  | 0             | 8,000          | 8,000            |
| Image: State Treasurer's Information Fund       0       0       8,000       8,000         The State Treasurer's Office (STO) makes a significant investment in the form of staff time; printing and postage in preparing and disseminating information; and educational materials on the programs we operate. This appropriation from the Treasurer's Information Fund covers some of these costs.         PROGRAM LISTING (list programs included in this core funding)         Treasurer's Information Fund  |                    | 0                  | 0            | 0                | 0                | PSD                       | 0                  | 0             | 0              |                  |
| TE       0.00       < | <b>TRF</b>         | 0                  | 0            | 0                | 0                | TRF                       | 0                  | 0             | 0              | 0                |
| Est. Fringe       0 <th< td=""><td>otal</td><td>0</td><td>0</td><td>8,000</td><td>8,000</td><td>Total</td><td>0</td><td>0</td><td>8,000</td><td>8,000</td></th<>                       | otal               | 0                  | 0            | 8,000            | 8,000            | Total                     | 0                  | 0             | 8,000          | 8,000            |
| Note:       Fringes budgeted in House Bill 5 except for certain fringes<br>budgeted directly to MoDOT, Highway Patrol, and Conservation.         Other       Treasurer's Information Fund (0255)         Other Funds:       Treasurer's Information Fund (0255)         Other State Treasurer's Office (STO) makes a significant investment in the form of staff time; printing and postage in preparing and disseminating information; and<br>educational materials on the programs we operate. This appropriation from the Treasurer's Information Fund covers some of these costs.         3. PROGRAM LISTING (list programs included in this core funding)         Treasurer's Information Fund  | FTE                | 0.00               | 0.00         | 0.00             | 0.00             | FTE                       | 0.00               | 0.00          | 0.00           | 0.00             |
| Note:       Fringes budgeted in House Bill 5 except for certain fringes<br>budgeted directly to MoDOT, Highway Patrol, and Conservation.         Other       Treasurer's Information Fund (0255)         Other Funds:       Treasurer's Information Fund (0255)         Other State Treasurer's Office (STO) makes a significant investment in the form of staff time; printing and postage in preparing and disseminating information; and<br>educational materials on the programs we operate. This appropriation from the Treasurer's Information Fund covers some of these costs.         3. PROGRAM LISTING (list programs included in this core funding)         Treasurer's Information Fund  | Est. Fringe        | 0                  | 0            | 0                | 0                | Est. Fringe               | 0                  | 0             | 0              | 0                |
| budgeted directly to MoDOT, Highway Patrol, and Conservation.       budgeted directly to MoDOT, Highway Patrol, and Conservation.         Dther Funds:       Treasurer's Information Fund (0255)       Other Funds:: Treasurer's Information Fund (0255)         CORE DESCRIPTION       The State Treasurer's Office (STO) makes a significant investment in the form of staff time; printing and postage in preparing and disseminating information; and educational materials on the programs we operate. This appropriation from the Treasurer's Information Fund covers some of these costs.         B. PROGRAM LISTING (list programs included in this core funding)         Treasurer's Information Fund   | Vote: Fringes budg |                    | 5 except for | certain fringe   |                  | Note: Fringes             | budgeted in House  | e Bill 5 exce | pt for certain | fringes          |
| Other Funds:       Treasurer's Information Fund (0255)         Other Funds:       Treasurer's Information Fund (0255)         CORE DESCRIPTION       The State Treasurer's Office (STO) makes a significant investment in the form of staff time; printing and postage in preparing and disseminating information; and educational materials on the programs we operate. This appropriation from the Treasurer's Information Fund covers some of these costs.         B. PROGRAM LISTING (list programs included in this core funding)         Treasurer's Information Fund  |                    |                    |              |                  |                  | budgeted direc            | tly to MoDOT, Higi | hway Patrol   | , and Conserv  | vation.          |
| The State Treasurer's Office (STO) makes a significant investment in the form of staff time; printing and postage in preparing and disseminating information; and educational materials on the programs we operate. This appropriation from the Treasurer's Information Fund covers some of these costs.  3. PROGRAM LISTING (list programs included in this core funding) Treasurer's Information Fund  |                    |                    | ation Fund ( | 0255)            |                  | Other Funds:              | Treasurer's Inform | nation Fund   | (0255)         |                  |
| educational materials on the programs we operate. This appropriation from the Treasurer's Information Fund covers some of these costs.  3. PROGRAM LISTING (list programs included in this core funding) Treasurer's Information Fund  | 2. CORE DESCRIP    | TION               |              |                  |                  |                           |                    |               |                |                  |
| educational materials on the programs we operate. This appropriation from the Treasurer's Information Fund covers some of these costs.  3. PROGRAM LISTING (list programs included in this core funding) Treasurer's Information Fund  | The State Treasu   | rer's Office (STO) | makes a sic  | inificant invest | ment in the form | of staff time: printing a | nd postage in prep | paring and d  | isseminating   | information: and |
| 3. PROGRAM LISTING (list programs included in this core funding)<br>Treasurer's Information Fund   |                    |                    |              |                  |                  |                           |                    |               |                | ,                |
| Treasurer's Information Fund   |                    | 1 0                | ·            |                  |                  |                           |                    |               |                |                  |
| Treasurer's Information Fund   |                    |                    |              |                  |                  |                           |                    |               |                |                  |
| Treasurer's Information Fund   |                    |                    |              |                  |                  |                           |                    |               |                |                  |
| Treasurer's Information Fund   |                    |                    |              |                  |                  |                           |                    |               |                |                  |
| Treasurer's Information Fund   |                    |                    |              |                  |                  |                           |                    |               |                |                  |
| Treasurer's Information Fund   |                    |                    |              |                  |                  |                           |                    |               |                |                  |
| Treasurer's Information Fund   | 3. PROGRAM LIS     | TING (list progran | ns included  | l in this core   | funding)         |                           |                    |               |                |                  |
|  |                    |                    |              |                  |                  |                           |                    |               |                |                  |
| 76   | Treasurer's Inform | nation Fund        |              |                  |                  |                           |                    |               |                |                  |
| 76   |                    |                    |              |                  |                  |                           |                    |               |                |                  |
|  |                    |                    |              |                  |                  |                           |                    |               |                | 76               |

|      |                   |   |   | HB Section 12   | 2.185  |   |   |
|------|-------------------|---|---|---|--|---|---|
|      |                   |   |   |   |  |   |   |
|      | FY 2022<br>Actual | FY 2023<br>Actual   | FY 2024<br>Current Yr.  |   | Actual Exper   | nditures (All Funds)  |   |
| ,000 | 8,000             | 8,000   | 8,000   |   |  |   |   |
| 0    | 0                 | 0   | 0   | 3,000   |  |   | 2,733 _   |
| 0    | 0                 | 0   | 0   |   |  |   | _,  |
| ,000 | 8,000             | 8,000   | 8,000   | 2,500   |  |   |   |
| 332  | 165               | 2,733   | N/A   | 2,000   |  |   |   |
| ,668 | 7,835             | 5,267   | N/A   |   |  |   |   |
|      |                   |   |   | 1,500   |  |   | /   |
|      |                   |   |   |   |  | /   | ·   |
| 0    | 0                 | 0   | N/A   | 1,000   |  |   |   |
| 0    | 0                 | 0   | N/A   |   |  |   |   |
| ,668 | 7,835             | 5,267   | N/A   | 500   | 332  | 165   |   |
|      |                   |   |   | 0   |  |   | T1  |
|      |                   |   |   |   | FY 2021  | FY 2022   | FY 2023   |
|      | 0<br>0<br>,668    | Actual           ,000         8,000           0         0           0         0           0         0           ,000         8,000           332         165           ,668         7,835           0         0           0         0           0         0           0         0 | Actual         Actual           000         8,000         8,000           0         0         0           0         0         0           0,000         8,000         8,000           0,000         8,000         8,000           332         165         2,733           668         7,835         5,267           0         0         0         0           0,668         7,835         5,267 | Actual         Actual         Current Yr.           000         8,000         8,000         8,000           0         0         0         0         0           0         0         0         0         0         0           0         0         0         0         0         0         0           332         165         2,733         N/A         0 </td <td>Actual         Actual         Current Yr.           <math>0,000</math> <math>8,000</math> <math>8,000</math> <math>8,000</math> <math>0</math> <math>2,500</math> <math>332</math> <math>165</math> <math>2,733</math> <math>N/A</math> <math>2,000</math> <math>332</math> <math>165</math> <math>2,733</math> <math>N/A</math> <math>2,000</math> <math>332</math> <math>165</math> <math>2,733</math> <math>N/A</math> <math>1,500</math> <math>3668</math> <math>7,835</math> <math>5,267</math> <math>N/A</math> <math>1,000</math> <math>0</math> <math>0</math> <math>0</math> <math>N/A</math> <math>1,000</math> <math>0,668</math> <math>7,835</math> <math>5,267</math> <math>N/A</math> <math>500</math></td> <td>Jal         Actual         Actual         Current Yr.           0,000         8,000         8,000         8,000           0         0         0         0         0           0,000         8,000         8,000         3,000         2,500           332         165         2,733         N/A         2,000           332         165         2,733         N/A         1,500           0         0         0         N/A         1,500         332           0         0         0         N/A         1,500         332           0         0         0         N/A         1,000         332           0         0         0         N/A         1,000         332           0         0         0         N/A         500         332           0         5,267         N/A         500         332           0         5,267         N/A         500         332</td> <td>Jal         Actual         Actual         Current Yr.           ,000         8,000         8,000         8,000           0         0         0         0           0         0         0         0           332         165         2,733         N/A           ,668         7,835         5,267         N/A           0         0         0         N/A           ,668         7,835         5,267         N/A           1,500         1,000         332           0         0         0         N/A           ,668         7,835         5,267         N/A           1,000         0         N/A         1,000           500         332         165         2,207           0         0         N/A         1,000           500         5,267         N/A</td> | Actual         Actual         Current Yr. $0,000$ $8,000$ $8,000$ $8,000$ $0$ $0$ $0$ $0$ $0$ $0$ $0$ $0$ $0$ $0$ $0$ $0$ $0$ $0$ $2,500$ $332$ $165$ $2,733$ $N/A$ $2,000$ $332$ $165$ $2,733$ $N/A$ $2,000$ $332$ $165$ $2,733$ $N/A$ $1,500$ $3668$ $7,835$ $5,267$ $N/A$ $1,000$ $0$ $0$ $0$ $N/A$ $1,000$ $0,668$ $7,835$ $5,267$ $N/A$ $500$ | Jal         Actual         Actual         Current Yr.           0,000         8,000         8,000         8,000           0         0         0         0         0           0,000         8,000         8,000         3,000         2,500           332         165         2,733         N/A         2,000           332         165         2,733         N/A         1,500           0         0         0         N/A         1,500         332           0         0         0         N/A         1,500         332           0         0         0         N/A         1,000         332           0         0         0         N/A         1,000         332           0         0         0         N/A         500         332           0         5,267         N/A         500         332           0         5,267         N/A         500         332 | Jal         Actual         Actual         Current Yr.           ,000         8,000         8,000         8,000           0         0         0         0           0         0         0         0           332         165         2,733         N/A           ,668         7,835         5,267         N/A           0         0         0         N/A           ,668         7,835         5,267         N/A           1,500         1,000         332           0         0         0         N/A           ,668         7,835         5,267         N/A           1,000         0         N/A         1,000           500         332         165         2,207           0         0         N/A         1,000           500         5,267         N/A |

Restricted includes any Governor's expenditure restrictions which remained at the end of the fiscal year (when applicable).

NOTES:

### STATE

TREASURER'S INFORMATION FUND

#### 5. CORE RECONCILIATION DETAIL

| TAFP AFTER VETOES         EE       0.00       0       8,000       8,000         Total       0.00       0       0       8,000       8,000         DEPARTMENT CORE REQUEST       EE       0.00       0       0       8,000       8,000         GOVERNOR'S RECOMMENDED CORE       EE       0.00       0       0       8,000       8,000         EE       0.00       0       0       8,000       8,000  |                         | Budget |      |    |         | 0.11  |       | _ |
|---|-------------------------|--------|------|----|---------|-------|-------|---|
| EE         0.00         0         8,000         8,000           Total         0.00         0         0         8,000         8,000           DEPARTMENT CORE REQUEST         EE         0.00         0         0         8,000         8,000           GOVERNOR'S RECOMMENDED CORE         EE         0.00         0         0         8,000         8,000           EE         0.00         0         0         8,000         8,000         8,000  |                         | Class  | FTE  | GR | Federal | Other | Total | E |
| Total         0.00         0         8,000         8,000           DEPARTMENT CORE REQUEST         EE         0.00         0         0         8,000           EE         0.00         0         0         8,000         8,000           Total         0.00         0         0         8,000         8,000           GOVERNOR'S RECOMMENDED CORE         EE         0.00         0         0         8,000         8,000   | TAFP AFTER VETOES       |        |      |    |         |       |       |   |
| DEPARTMENT CORE REQUEST         EE         0.00         0         0         8,000         8,000           Total         0.00         0         0         8,000< |                         | EE     | 0.00 | 0  | 0       | 8,000 | 8,000 | ) |
| EE         0.00         0         8,000         8,000           Total         0.00         0         0         8,000         8,000           GOVERNOR'S RECOMMENDED CORE         EE         0.00         0         0         8,000         8,000  |                         | Total  | 0.00 | 0  | 0       | 8,000 | 8,000 | ) |
| Total         0.00         0         8,000         8,000           GOVERNOR'S RECOMMENDED CORE         EE         0.00         0         0         8,000         8,000  | DEPARTMENT CORE REQUEST |        |      |    |         |       |       |   |
| GOVERNOR'S RECOMMENDED CORE         EE         0.00         0         0         8,000         8,000   |                         | EE     | 0.00 | 0  | 0       | 8,000 | 8,000 | ) |
| EE 0.00 0 0 8,000 8,000   |                         | Total  | 0.00 | 0  | 0       | 8,000 | 8,000 | ) |
|   | GOVERNOR'S RECOMMENDED  | CORE   |      |    |         |       |       | _ |
| Total 0.00 0 0 8,000 8,000  |                         | EE     | 0.00 | 0  | 0       | 8,000 | 8,000 | ) |
|   |                         | Total  | 0.00 | 0  | 0       | 8,000 | 8,000 | ) |

|                              |         |         |         |         |          | DEC      | ISION ITEM | SUMMARY |
|------------------------------|---------|---------|---------|---------|----------|----------|------------|---------|
| Budget Unit                  |         |         |         |         |          |          |            |         |
| Decision Item                | FY 2023 | FY 2023 | FY 2024 | FY 2024 | FY 2025  | FY 2025  | FY 2025    | FY 2025 |
| Budget Object Summary        | ACTUAL  | ACTUAL  | BUDGET  | BUDGET  | DEPT REQ | DEPT REQ | GOV REC    | GOV REC |
| Fund                         | DOLLAR  | FTE     | DOLLAR  | FTE     | DOLLAR   | FTE      | DOLLAR     | FTE     |
| TREASURER'S INFORMATION FUND |         |         |         |         |          |          |            |         |
| CORE                         |         |         |         |         |          |          |            |         |
| EXPENSE & EQUIPMENT          |         |         |         |         |          |          |            |         |
| TREASURER'S INFORMATION      | 2,733   | 0.00    | 8,000   | 0.00    | 8,000    | 0.00     | 8,000      | 0.00    |
| TOTAL - EE                   | 2,733   | 0.00    | 8,000   | 0.00    | 8,000    | 0.00     | 8,000      | 0.00    |
| TOTAL                        | 2,733   | 0.00    | 8,000   | 0.00    | 8,000    | 0.00     | 8,000      | 0.00    |
| GRAND TOTAL                  | \$2,733 | 0.00    | \$8,000 | 0.00    | \$8,000  | 0.00     | \$8,000    | 0.00    |

### **DECISION ITEM DETAIL**

| Budget Unit                  | FY 2023 | FY 2023 | FY 2024 | FY 2024 | FY 2025  | FY 2025  | FY 2025 | FY 2025 |
|------------------------------|---------|---------|---------|---------|----------|----------|---------|---------|
| Decision Item                | ACTUAL  | ACTUAL  | BUDGET  | BUDGET  | DEPT REQ | DEPT REQ | GOV REC | GOV REC |
| Budget Object Class          | DOLLAR  | FTE     | DOLLAR  | FTE     | DOLLAR   | FTE      | DOLLAR  | FTE     |
| TREASURER'S INFORMATION FUND |         |         |         |         |          |          |         |         |
| CORE                         |         |         |         |         |          |          |         |         |
| TRAVEL, IN-STATE             | 0       | 0.00    | 1,800   | 0.00    | 1,800    | 0.00     | 1,800   | 0.00    |
| SUPPLIES                     | 1,352   | 0.00    | 2,400   | 0.00    | 2,400    | 0.00     | 2,400   | 0.00    |
| COMMUNICATION SERV & SUPP    | 570     | 0.00    | 100     | 0.00    | 100      | 0.00     | 100     | 0.00    |
| PROFESSIONAL SERVICES        | 811     | 0.00    | 1,600   | 0.00    | 1,600    | 0.00     | 1,600   | 0.00    |
| BUILDING LEASE PAYMENTS      | 0       | 0.00    | 2,000   | 0.00    | 2,000    | 0.00     | 2,000   | 0.00    |
| MISCELLANEOUS EXPENSES       | 0       | 0.00    | 100     | 0.00    | 100      | 0.00     | 100     | 0.00    |
| TOTAL - EE                   | 2,733   | 0.00    | 8,000   | 0.00    | 8,000    | 0.00     | 8,000   | 0.00    |
| GRAND TOTAL                  | \$2,733 | 0.00    | \$8,000 | 0.00    | \$8,000  | 0.00     | \$8,000 | 0.00    |
| GENERAL REVENUE              | \$0     | 0.00    | \$0     | 0.00    | \$0      | 0.00     | \$0     | 0.00    |
| FEDERAL FUNDS                | \$0     | 0.00    | \$0     | 0.00    | \$0      | 0.00     | \$0     | 0.00    |
| OTHER FUNDS                  | \$2,733 | 0.00    | \$8,000 | 0.00    | \$8,000  | 0.00     | \$8,000 | 0.00    |



| Department: Sta         | ate Treasurer's Off | fice          |               |            | Budget Unit      | 27310C        |              |               |            |
|-------------------------|---------------------|---------------|---------------|------------|------------------|---------------|--------------|---------------|------------|
| <b>Division:</b> Duplic | ate & Outlawed C    | hecks         |               |            |                  |               |              |               |            |
| Core                    |                     |               |               |            | HB Section       | 12.190        |              |               |            |
| 1. CORE FINAN           | CIAL SUMMARY        |               |               |            |                  |               |              |               |            |
|                         | FY                  | 2025 Budge    | et Request    |            |                  | FY 2025 (     | Governor's   | Recommend     | dation     |
|                         | GR                  | Federal       | Other         | Total      |                  | GR            | Federal      | Other         | Total      |
| PS                      | 0                   | 0             | 0             | 0          | PS               | 0             | 0            | 0             | 0          |
| EE                      | 0                   | 0             | 0             | 0          | EE               | 0             | 0            | 0             | 0          |
| PSD                     | 13,000,000          | 0             | 0             | 13,000,000 | PSD              | 0             | 0            | 13,000,000    | 13,000,000 |
| TRF                     | 0                   | 0             | 0             | 0          | TRF              | 0             | 0            | 0             | 0          |
| Total                   | 13,000,000          | 0             | 0             | 13,000,000 | Total            | 0             | 0            | 13,000,000    | 13,000,000 |
| FTE                     | 0.00                | 0.00          | 0.00          | 0.00       | FTE              | 0.00          | 0.00         | 0.00          | 0.00       |
| Est. Fringe             | 0                   | 0             | 0             | 0          | Est. Fringe      | 0             | 0            | 0             | 0          |
|                         | udgeted in House B  |               |               |            | Note: Fringes b  |               |              |               |            |
| budgeted directly       | ∕ to MoDOT, Highw   | ay Patrol, an | d Conservatio | on.        | budgeted directl | y to MoDOT, H | lighway Pati | ol, and Conse | ervation.  |
| Other Funds:            |                     |               |               |            | Other Funds:     |               |              |               |            |
| 2. CORE DESCR           | RIPTION             |               |               |            |                  |               |              |               |            |

Pursuant to Section 30.200, RSMo, "Any person who fails to present his check or draft for payment within twelve months from the date of issuance may receive a duplicate check or draft if he files a statement with the state treasurer of the reason for the nonpayment and obtains an appropriation made for the purpose as provided by law. A duplicate check or draft may be issued against a general appropriation for that purpose within five years immediately following the date of issuance of the original check or draft.

3. PROGRAM LISTING (list programs included in this core funding)

Missouri State Treasurer's Core

| Department: State Treasurer's C   | Office            |                   |                   |                        | Budget Unit 27 | 7310C        |                      |           |
|-----------------------------------|-------------------|-------------------|-------------------|------------------------|----------------|--------------|----------------------|-----------|
| Division: Duplicate & Outlawed    | Checks            |                   |                   |                        |                |              |                      |           |
| Core                              |                   |                   |                   |                        | HB Section 1   | 2.190        |                      |           |
| 4. FINANCIAL HISTORY              |                   |                   |                   |                        |                |              |                      |           |
|                                   | FY 2021<br>Actual | FY 2022<br>Actual | FY 2023<br>Actual | FY 2024<br>Current Yr. |                | Actual Exper | nditures (All Funds) |           |
| Appropriation (All Funds)         | 3,000,000         | 8,000,000         | 13,000,000        | 13,000,000             |                |              |                      |           |
| _ess Reverted (All Funds)         | 0                 | 0                 | 0                 | 0                      | 12,000,000     |              |                      |           |
| _ess Restricted (All Funds)*      | 0                 | 0                 | 0                 | 0                      |                |              |                      |           |
| Budget Authority (All Funds)      | 3,000,000         | 8,000,000         | 13,000,000        | 13,000,000             | 10,000,000     |              |                      | 9,547,911 |
| Actual Expenditures (All Funds)   | 2,973,294         | 5,210,291         | 9,547,911         | N/A                    | 8,000,000      |              |                      | /         |
| Jnexpended (All Funds)            | 26,706            | 2,789,709         | 3,452,089         | N/A                    |                |              | /                    |           |
|                                   |                   |                   |                   |                        | 6,000,000      |              | 5,210,291            |           |
| Inexpended, by Fund:              |                   |                   |                   |                        |                |              |                      |           |
| General Revenue                   | 26,706            | 2,789,709         | 3,452,089         | N/A                    | 4,000,000      | 2,973,294    |                      |           |
| Federal                           | 0                 | 0                 | 0                 | N/A                    |                | 2,913,204    |                      |           |
| Other                             | 0                 | 0                 | 0                 | N/A                    | 2,000,000      |              |                      |           |
|                                   |                   |                   |                   |                        | 0              |              | 1                    | T         |
| Current Year restricted amount is | as of             |                   |                   |                        |                | FY 2021      | FY 2022              | FY 2023   |

Restricted includes any Governor's expenditure restrictions which remained at the end of the fiscal year (when applicable).

NOTES:

### STATE DUPLICATE/OUTLAWED CHECKS

#### 5. CORE RECONCILIATION DETAIL

|                         | Budget | FTF  | 0.0        | Federal | Other |   | Tatal      |   |
|-------------------------|--------|------|------------|---------|-------|---|------------|---|
|                         | Class  | FTE  | GR         | Federal | Other |   | Total      | E |
| TAFP AFTER VETOES       |        |      |            |         |       |   |            |   |
|                         | PD     | 0.00 | 13,000,000 | 0       |       | 0 | 13,000,000 |   |
|                         | Total  | 0.00 | 13,000,000 | 0       |       | 0 | 13,000,000 | = |
| DEPARTMENT CORE REQUEST |        |      |            |         |       |   |            |   |
|                         | PD     | 0.00 | 13,000,000 | 0       |       | 0 | 13,000,000 |   |
|                         | Total  | 0.00 | 13,000,000 | 0       |       | 0 | 13,000,000 | _ |
| GOVERNOR'S RECOMMENDED  | CORE   |      |            |         |       |   |            | - |
|                         | PD     | 0.00 | 13,000,000 | 0       |       | 0 | 13,000,000 | ) |
|                         | Total  | 0.00 | 13,000,000 | 0       |       | 0 | 13,000,000 | - |

|                           |             |         |              |         |              | DEC      | ISION ITEM   | SUMMARY |
|---------------------------|-------------|---------|--------------|---------|--------------|----------|--------------|---------|
| Budget Unit               |             |         |              |         |              |          |              |         |
| Decision Item             | FY 2023     | FY 2023 | FY 2024      | FY 2024 | FY 2025      | FY 2025  | FY 2025      | FY 2025 |
| Budget Object Summary     | ACTUAL      | ACTUAL  | BUDGET       | BUDGET  | DEPT REQ     | DEPT REQ | GOV REC      | GOV REC |
| Fund                      | DOLLAR      | FTE     | DOLLAR       | FTE     | DOLLAR       | FTE      | DOLLAR       | FTE     |
| DUPLICATE/OUTLAWED CHECKS |             |         |              |         |              |          |              |         |
| CORE                      |             |         |              |         |              |          |              |         |
| PROGRAM-SPECIFIC          |             |         |              |         |              |          |              |         |
| GENERAL REVENUE           | 9,547,911   | 0.00    | 13,000,000   | 0.00    | 13,000,000   | 0.00     | 13,000,000   | 0.00    |
| TOTAL - PD                | 9,547,911   | 0.00    | 13,000,000   | 0.00    | 13,000,000   | 0.00     | 13,000,000   | 0.00    |
| TOTAL                     | 9,547,911   | 0.00    | 13,000,000   | 0.00    | 13,000,000   | 0.00     | 13,000,000   | 0.00    |
| GRAND TOTAL               | \$9,547,911 | 0.00    | \$13,000,000 | 0.00    | \$13,000,000 | 0.00     | \$13,000,000 | 0.00    |

### **DECISION ITEM DETAIL**

| Budget Unit               | FY 2023     | FY 2023 | FY 2024      | FY 2024 | FY 2025      | FY 2025  | FY 2025      | FY 2025 |
|---------------------------|-------------|---------|--------------|---------|--------------|----------|--------------|---------|
| Decision Item             | ACTUAL      | ACTUAL  | BUDGET       | BUDGET  | DEPT REQ     | DEPT REQ | GOV REC      | GOV REC |
| Budget Object Class       | DOLLAR      | FTE     | DOLLAR       | FTE     | DOLLAR       | FTE      | DOLLAR       | FTE     |
| DUPLICATE/OUTLAWED CHECKS |             |         |              |         |              |          |              |         |
| CORE                      |             |         |              |         |              |          |              |         |
| PROGRAM DISTRIBUTIONS     | 9,547,911   | 0.00    | 13,000,000   | 0.00    | 13,000,000   | 0.00     | 13,000,000   | 0.00    |
| TOTAL - PD                | 9,547,911   | 0.00    | 13,000,000   | 0.00    | 13,000,000   | 0.00     | 13,000,000   | 0.00    |
| GRAND TOTAL               | \$9,547,911 | 0.00    | \$13,000,000 | 0.00    | \$13,000,000 | 0.00     | \$13,000,000 | 0.00    |
| GENERAL REVENUE           | \$9,547,911 | 0.00    | \$13,000,000 | 0.00    | \$13,000,000 | 0.00     | \$13,000,000 | 0.00    |
| FEDERAL FUNDS             | \$0         | 0.00    | \$0          | 0.00    | \$0          | 0.00     | \$0          | 0.00    |
| OTHER FUNDS               | \$0         | 0.00    | \$0          | 0.00    | \$0          | 0.00     | \$0          | 0.00    |
|                           |             |         |              |         |              |          |              |         |

# Core Abandoned Fund Claims

| Division Ahand   | ate Treasurer's Offic                                    | e           | _                 |                   | Budget Unit  | 27410C          |                |               |                  |
|--|--|-------------|-------------------|-------------------|--|-----------------|----------------|---------------|------------------|
|  | doned Fund Claims  |             | _                 |                   |  |                 |                |               |                  |
| Core   |  |             | _                 |                   | HB Section   | 12.195          |                |               |                  |
| CORE EINAN   | ICIAL SUMMARY  |             |                   |                   |  |                 |                |               |                  |
|  |  |             | _                 |                   |  |                 |                | _             |                  |
|  |  |             | get Request       |                   |  |                 |                | Recommend     |                  |
|  |  | ederal      | Other             | Total             |  | GR              | Federal        | Other         | Total            |
| PS   | 0  | 0           | 0                 | 0                 | PS   | 0               | 0              | 0             | 0                |
| E  | 0  | 0           | 0                 | 0                 | EE   | 0               | 0              | 0             | 0                |
| PSD  | 0  | 0           | 58,000,000        | 58,000,000        | PSD  | 0               | 0              | 58,000,000    |                  |
| [RF  | 0  | 0           | 0                 | 0                 | TRF  | 0               | 0              | 0             | 0                |
| Fotal  | 0  | 0           | 58,000,000        | 58,000,000        | Total  | 0               | 0              | 58,000,000    | 58,000,000       |
| TE   | 0.00   | 0.00        | 0.00              | 0.00              | FTE  | 0.00            | 0.00           | 0.00          | 0.00             |
| Est. Fringe  | 0  | 0           | 0                 | 0                 | Est. Fringe  | 0               | 0              | 0             | 0                |
|  | udgeted in House Bill                                    |             |                   |                   |  | budgeted in Hou | U U            |               |                  |
| •  | y to MoDOT, Highway                                      |             |                   | •                 | Ű,   | tly to MoDOT, H |                | ,             | •                |
| Judgotou un ootiy  | , to mob o 1, 1 lightay                                  | r atroi, a  |                   |                   | budgotou anoo  |                 | iigiiliay i aa |               | orvation.        |
|  |  |             |                   |                   |  |                 |                |               |                  |
| Other Funds:   | Abandoned Fund (   | 0863)       |                   |                   | Other Funds:   | Abandoned Fu    | nd (0863)      |               |                  |
|  | ,  | 0863)       |                   |                   | Other Funds:   | Abandoned Fu    | nd (0863)      |               |                  |
|  | ,  | 0863)       |                   |                   | Other Funds:   | Abandoned Fu    | nd (0863)      |               |                  |
|  | RIPTION<br>ection 447.543, RSMo                          | , the treas |                   |                   | Other Funds:<br>ent of claims from the Aba<br>of unclaimed property. |                 |                | se claims are | o for the paymer |
| 2. CORE DESCR<br>Pursuant to Sea<br>moneys held by   | RIPTION<br>ection 447.543, RSMo                          | , the treas | in trust, for the | e rightful owners | ent of claims from the Aba   |                 |                | se claims are | o for the paymer |
| 2. CORE DESCR<br>Pursuant to Sec<br>moneys held by   | RIPTION<br>ection 447.543, RSMo<br>y the State Treasurer | , the treas | in trust, for the | e rightful owners | ent of claims from the Aba   |                 |                | se claims are | o for the paymer |
| <ol> <li>CORE DESCR</li> <li>Pursuant to Second moneys held by</li> <li>Barrow Strategy St</li></ol> | RIPTION<br>ection 447.543, RSMo<br>y the State Treasurer | , the treas | in trust, for the | e rightful owners | ent of claims from the Aba   |                 |                | se claims are | o for the paymer |

|                   |  | HI  | B Section 12   | 2.195  |   |  |
|-------------------|--|---|--|--|---|--|
|                   |  | H   | B Section 12   | 2.195  |   |  |
|                   |  |   |  |  |   |  |
|                   |  |   |  |  |   |  |
| FY 2022<br>Actual | FY 2023<br>Actual  | FY 2024<br>Current Yr.  |  | Actual Expen   | ditures (All Funds)   |  |
| 49,000,000        | 58,000,000   | 58,000,000  |  |  |   |  |
| 0                 | 0  | 0   | 60,000,000   |  |   |  |
| 0                 | 0  | 0   |  |  |   | 52,471,927   |
| 49,000,000        | 58,000,000   | 58,000,000  | 50,000,000   | 44,603,811   | 46,412,390  |  |
| 46,412,390        | 52,471,927   | N/A   | 40,000,000   | -  |   |  |
| 2,587,610         | 5,528,073  | N/A   |  |  |   |  |
|                   |  |   | 30,000,000   |  |   |  |
|                   |  |   |  |  |   |  |
| 0                 | 0  | N/A   | 20,000,000   |  |   |  |
| 0                 | 0  | N/A   |  |  |   |  |
| 2,587,610         | 5,528,073  | N/A   | 10,000,000   |  |   |  |
|                   |  |   | 0  |  | 1   | π  |
|                   |  |   |  | FY 2021  | FY 2022   | FY 2023  |
| 4                 | 19,000,000<br>0<br>19,000,000<br>16,412,390<br>2,587,610<br>0<br>2,587,610 | 19,000,000         58,000,000           0         0           0         0           19,000,000         58,000,000           19,000,000         58,000,000           16,412,390         52,471,927           2,587,610         5,528,073           0         0           2,587,610         5,528,073 | 19,000,000         58,000,000         58,000,000           0         0         0         0           0         0         0         0           19,000,000         58,000,000         58,000,000         58,000,000           19,000,000         58,000,000         58,000,000         58,000,000           16,412,390         52,471,927         N/A           2,587,610         5,528,073         N/A           0         0         N/A           2,587,610         5,528,073         N/A | 19,000,000       58,000,000       58,000,000         0       0       0         0       0       0         19,000,000       58,000,000       58,000,000         19,000,000       58,000,000       50,000,000         19,000,000       58,000,000       50,000,000         16,412,390       52,471,927       N/A         2,587,610       5,528,073       N/A         0       0       N/A         2,587,610       5,528,073       N/A         10,000,000       0       0         0       0       N/A         0       0       0 | Actual         Actual         Current Yr. $49,000,000$ $58,000,000$ $58,000,000$ 0         0         0 $49,000,000$ $58,000,000$ $50,000,000$ $49,000,000$ $58,000,000$ $50,000,000$ $40,000,000$ $50,000,000$ $44,603,811$ $46,412,390$ $52,471,927$ N/A $2,587,610$ $5,528,073$ N/A           0         0         N/A $2,587,610$ $5,528,073$ N/A $2,587,610$ $5,528,073$ N/A $0$ 0         EX 2021 | Actual         Actual         Current Yr. $19,000,000$ $58,000,000$ $58,000,000$ 0         0         0 $19,000,000$ $58,000,000$ $58,000,000$ $19,000,000$ $58,000,000$ $50,000,000$ $19,000,000$ $58,000,000$ $50,000,000$ $10,000,000$ $58,000,000$ $50,000,000$ $16,412,390$ $52,471,927$ $N/A$ $2,587,610$ $5,528,073$ $N/A$ $0$ $0$ $N/A$ $2,587,610$ $5,528,073$ $N/A$ $2,587,610$ $5,528,073$ $N/A$ $0$ $0$ $N/A$ $2,587,610$ $5,528,073$ $N/A$ $0$ $0$ $N/A$ $0$ $0$ $0$ $0$ $0$ $0$ $0$ $0$ $0$ $0$ $0$ $0$ |

NOTES:

#### STATE

AF - CLAIMS

#### 5. CORE RECONCILIATION DETAIL

|                          | Budget |      |    |         |   |            |            |       |
|--------------------------|--------|------|----|---------|---|------------|------------|-------|
|                          | Class  | FTE  | GR | Federal |   | Other      | Total      | Expla |
| TAFP AFTER VETOES        |        |      |    |         |   |            |            |       |
|                          | PD     | 0.00 | (  | )       | 0 | 58,000,000 | 58,000,000 | )     |
|                          | Total  | 0.00 |    | )       | 0 | 58,000,000 | 58,000,000 | )     |
| DEPARTMENT CORE REQUEST  |        |      |    |         |   |            |            | -     |
|                          | PD     | 0.00 | (  | )       | 0 | 58,000,000 | 58,000,000 | )     |
|                          | Total  | 0.00 | (  | )       | 0 | 58,000,000 | 58,000,000 | )     |
| GOVERNOR'S RECOMMENDED O | ORE    |      |    |         |   |            |            | -     |
|                          | PD     | 0.00 | (  | )       | 0 | 58,000,000 | 58,000,000 | )     |
|                          | Total  | 0.00 |    | )       | 0 | 58,000,000 | 58,000,000 | <br>} |

### **DECISION ITEM SUMMARY**

| GRAND TOTAL  | \$52,471,927 | 0.00    | \$58,000,000 | 0.00    | \$68,000,000 | 0.00     | \$68,000,000 | 0.00    |
|--|--------------|---------|--------------|---------|--------------|----------|--------------|---------|
| TOTAL  | 0            | 0.00    | 0            | 0.00    | 10,000,000   | 0.00     | 10,000,000   | 0.00    |
| TOTAL - PD   | 0            | 0.00    | 0            | 0.00    | 10,000,000   | 0.00     | 10,000,000   | 0.00    |
| AF Claims Increase - 1272002<br>PROGRAM-SPECIFIC<br>ABANDONED FUND ACCOUNT | 0            | 0.00    | 0            | 0.00    | 10,000,000   | 0.00     | 10,000,000   | 0.00    |
| TOTAL  | 52,471,927   | 0.00    | 58,000,000   | 0.00    | 58,000,000   | 0.00     | 58,000,000   | 0.00    |
| TOTAL - PD   | 52,471,927   | 0.00    | 58,000,000   | 0.00    | 58,000,000   | 0.00     | 58,000,000   | 0.00    |
| PROGRAM-SPECIFIC<br>ABANDONED FUND ACCOUNT                                 | 52,471,927   | 0.00    | 58,000,000   | 0.00    | 58,000,000   | 0.00     | 58,000,000   | 0.00    |
| CORE   |              |         |              |         |              |          |              |         |
| AF - CLAIMS  |              |         |              |         |              |          |              |         |
| Fund   | DOLLAR       | FTE     | DOLLAR       | FTE     | DOLLAR       | FTE      | DOLLAR       | FTE     |
| Budget Object Summary  | ACTUAL       | ACTUAL  | BUDGET       | BUDGET  | DEPT REQ     | DEPT REQ | GOV REC      | GOV REC |
| Decision Item  | FY 2023      | FY 2023 | FY 2024      | FY 2024 | FY 2025      | FY 2025  | FY 2025      | FY 2025 |
| Budget Unit  |              |         |              |         |              |          |              |         |

### **DECISION ITEM DETAIL**

| Budget Unit           | FY 2023      | FY 2023 | FY 2024      | FY 2024 | FY 2025      | FY 2025  | FY 2025      | FY 2025 |
|-----------------------|--------------|---------|--------------|---------|--------------|----------|--------------|---------|
| Decision Item         | ACTUAL       | ACTUAL  | BUDGET       | BUDGET  | DEPT REQ     | DEPT REQ | GOV REC      | GOV REC |
| Budget Object Class   | DOLLAR       | FTE     | DOLLAR       | FTE     | DOLLAR       | FTE      | DOLLAR       | FTE     |
| AF - CLAIMS           |              |         |              |         |              |          |              |         |
| CORE                  |              |         |              |         |              |          |              |         |
| PROGRAM DISTRIBUTIONS | 52,471,927   | 0.00    | 58,000,000   | 0.00    | 58,000,000   | 0.00     | 58,000,000   | 0.00    |
| TOTAL - PD            | 52,471,927   | 0.00    | 58,000,000   | 0.00    | 58,000,000   | 0.00     | 58,000,000   | 0.00    |
| GRAND TOTAL           | \$52,471,927 | 0.00    | \$58,000,000 | 0.00    | \$58,000,000 | 0.00     | \$58,000,000 | 0.00    |
| GENERAL REVENUE       | \$0          | 0.00    | \$0          | 0.00    | \$0          | 0.00     | \$0          | 0.00    |
| FEDERAL FUNDS         | \$0          | 0.00    | \$0          | 0.00    | \$0          | 0.00     | \$0          | 0.00    |
| OTHER FUNDS           | \$52,471,927 | 0.00    | \$58,000,000 | 0.00    | \$58,000,000 | 0.00     | \$58,000,000 | 0.00    |

## NDI Abandoned Fund Claims Increase

|                                 |                 |                |                 | RANK:           | IEW DECISION ITEM<br>8 OF                               | 9               |               |              |                |               |
|---------------------------------|-----------------|----------------|-----------------|-----------------|---|-----------------|---------------|--------------|----------------|---------------|
|                                 |                 |                |                 |                 |   |                 |               |              |                |               |
| Department: S                   |                 |                |                 |                 | Budget Unit   | 27480C          |               |              |                |               |
| Division: Aban<br>DI Name: AF C |                 |                |                 | DI#1272002      | HB Section  | 10.015          |               |              |                |               |
| Di Nallie. AF C                 |                 | e              |                 | DI#1272002      | nd Section  | 12.215          |               |              |                |               |
| 1. AMOUNT O                     | F REQUEST       |                |                 |                 |   |                 |               |              |                |               |
|                                 | F               | Y 2025 Budge   | et Request      |                 |   | FY 202          | 5 Governor's  | Recommer     | dation         |               |
|                                 | GR              | Federal        | Other           | Total           |   | GR              | Federal       | Other        | Total          |               |
| PS                              | 0               | 0              | 0               | 0               | PS  | 0               | 0             | 0            | 0              |               |
| EE                              | 0               | 0              | 0               | 0               | EE  | 0               | 0             | 0            | 0              |               |
| PSD                             | 0               | 0              | 10,000,000      | 10,000,000      | PSD   | 0               | 0             | 10,000,000   | 10,000,000     |               |
| TRF                             | 0               | 0              | 0               | 0               | TRF   | 0               | 0             | 0            | 0              |               |
| Total                           | 0               | 0              | 10,000,000      | 10,000,000      | Total   | 0               | 0             | 10,000,000   | 10,000,000     |               |
|                                 | 0.00            |                | 0.00            | 0.00            |   | 0.00            | 0.00          |              | 0.00           |               |
| FTE                             | 0.00            | 0.00           | 0.00            | 0.00            | FTE   | 0.00            | 0.00          | 0.00         | 0.00           |               |
| Est. Fringe                     | 0               | •              | 0               | 0               | Est. Fringe   | 0               | 0             | 0            | 0              |               |
| Note: Fringes I                 | oudgeted in Ho  | use Bill 5 exc | ept for certain | n fringes       |   | s budgeted in I |               |              |                |               |
| budgeted direct                 | ly to MoDOT, I  | Highway Patro  | ol, and Conse   | rvation.        | budgeted dire   | ectly to MoDOT  | , Highway Pa  | trol, and Co | nservation.    |               |
| Other Funds: A                  | handoned Fun    | d (0863)       |                 |                 | Other Funds:  | Abandoned F     | Fund (0863)   |              |                |               |
| Non-Counts:                     |                 | u (0000)       |                 |                 | Non-Counts:   | Abandoned I     |               |              |                |               |
|                                 |                 |                |                 |                 |   |                 |               |              |                |               |
| 2. THIS REQU                    |                 | CATEGORIZE     | D AS:           |                 |   |                 |               |              |                |               |
|                                 | w Legislation   |                |                 |                 | New Program   | -               |               | Fund Switch  |                |               |
|                                 | deral Mandate   |                |                 |                 | Program Expansion                                       | -               |               | Cost to Cont |                |               |
|                                 | R Pick-Up       |                |                 |                 | Space Request   | -               |               | Equipment R  | eplacement     |               |
| Pa                              | y Plan          |                |                 |                 | Other:  |                 |               |              |                |               |
| 0 M(1)/10 TH                    |                 |                |                 |                 |   |                 |               |              |                |               |
|                                 |                 |                |                 |                 | FOR ITEMS CHECKED I                                     | N #2. INCLUD    | E THE FEDE    | RAL OR SI    | AIESIAIUI      | ORY OR        |
| CONSTITUTIO                     | NAL AUTHUR      |                | R THIS PROC     | SKAWI.          |   |                 |               |              |                |               |
| Durayant to S                   | action 117 E12  | DCMa that      |                 | maka promot     | normant of alaims from th                               | a Abandanad I   |               |              | ma ara far tha | nov mont of   |
|                                 |                 |                |                 |                 | payment of claims from th<br>wners and heirs of unclaim |                 |               |              |                |               |
|                                 |                 |                |                 |                 | rs, the dollar amount of ou                             |                 |               |              |                |               |
|                                 |                 |                |                 | ne last ten yea |   | liaweu state Cl | ICUNS HAS INC | eased by Ov  | ei 420%, alle  | r unee years, |
| these checks                    |                 |                |                 |                 |   |                 |               |              |                |               |
| these checks                    | are transferred |                | roperty         |                 |   |                 |               |              |                |               |

NEW DECISION ITEM
RANK: 8 OF 9

| Department: State Treasurer's Office   |                                      |                               |                                      | Budget Unit                       | 27480C                          |                                  |                                 |                                  |   |
|--|--------------------------------------|-------------------------------|--------------------------------------|-----------------------------------|---------------------------------|----------------------------------|---------------------------------|----------------------------------|---|
| Division: Abandoned Fund Claims  |                                      |                               |                                      |                                   |                                 |                                  |                                 |                                  |   |
| DI Name: AF Claims Increase  |                                      | 01#1272002                    | I                                    | HB Section                        | 12.215                          |                                  |                                 |                                  |   |
| 4. DESCRIBE THE DETAILED ASSUMPTI  | ONS USED TO                          | D DERIVE T                    | HE SPECIFIC                          | REQUESTE                          | D AMOUNT.                       | (How did yo                      | u determine                     | that the reg                     | uested                                  |
| number of FTE were appropriate? From   |                                      |                               |                                      |                                   |                                 |                                  |                                 |                                  |   |
| outsourcing or automation considered?  |                                      |                               |                                      |                                   |                                 |                                  |                                 |                                  | portions of                             |
| the request are one-times and how those  | amounts wer                          | e calculate                   | d.)                                  |                                   |                                 | -                                |                                 |                                  |   |
| Appropriation activity is driven by the amou<br>have grown significantly and payouts shou<br>of outlawed checks increased from \$4.3 m<br>FY20 to FY21 and continued growth into F | ld increase as<br>illion to \$23.0 r | receipt incre<br>million over | ease. The state<br>the last ten fise | e's outlawed o<br>cal years, with | hecks are ren<br>a substantial  | nitted to the A<br>increase fror | Abandoned Fu<br>m \$9.8 million | ind after 3 ye<br>to \$18.5 mill | ars and the total<br>ion occurring from |
| 5. BREAK DOWN THE REQUEST BY BUI   | DGET OBJECT                          | T CLASS, J                    | OB CLASS, A                          | ND FUND SC                        | URCE. IDEN                      | <b>ITIFY ONE-T</b>               | IME COSTS.                      |                                  |   |
|  |                                      | Dept Req                      | Dept Req                             | Dept Req                          | Dept Req                        | Dept Req                         | Dept Req                        | Dept Req                         | Dept Req                                |
|  | GR                                   | GR                            | FED                                  | FED                               | OTHER                           | OTHER                            | TOTAL                           | TOTAL                            | One-Time                                |
| Budget Object Class/Job Class  | DOLLARS                              | FTE                           | DOLLARS                              | FTE                               | DOLLARS                         | FTE                              | DOLLARS                         | FTE                              | DOLLARS                                 |
|  |                                      |                               |                                      |                                   |                                 |                                  | 0<br>0                          | 0.0                              |   |
| Total PS   | 0                                    | 0.0                           | 0                                    | 0.0                               | 0                               | 0.0                              | 0                               | 0.0                              | 0                                       |
|  | -                                    |                               | -                                    |                                   | -                               |                                  | -                               |                                  | -                                       |
|  |                                      |                               |                                      |                                   |                                 |                                  | 0                               |                                  |   |
|  |                                      |                               |                                      |                                   |                                 |                                  | 0                               |                                  |   |
|  |                                      |                               |                                      |                                   |                                 |                                  | 0                               |                                  |   |
| Total EE   | 0                                    |                               | 0                                    |                                   | 0                               |                                  | 0                               |                                  | 0                                       |
|  |                                      |                               |                                      |                                   | 40.000.000                      |                                  | 40.000.000                      |                                  |   |
| Program Distributions Total PSD  | 0                                    |                               | 0                                    |                                   | 10,000,000<br><b>10,000,000</b> |                                  | 10,000,000<br><b>10,000,000</b> |                                  | 0                                       |
| Total FSD  | 0                                    |                               | 0                                    |                                   | 10,000,000                      |                                  | 10,000,000                      |                                  | U                                       |
| Transfers  |                                      |                               |                                      |                                   |                                 |                                  |                                 |                                  |   |
| Total TRF  | 0                                    |                               | 0                                    |                                   | 0                               |                                  | 0                               |                                  | 0                                       |
|  |                                      |                               |                                      |                                   |                                 |                                  |                                 |                                  |   |
| Grand Total  | 0                                    | 0.0                           | 0                                    | 0.0                               | 10,000,000                      | 0.0                              | 10,000,000                      | 0.0                              | 0                                       |
|  |                                      |                               |                                      |                                   |                                 |                                  |                                 |                                  | 95                                      |

|                                      |                          | RANK:                | 8                         | OF                    | 9                               |                         |                                 |                         |                                |
|--------------------------------------|--------------------------|----------------------|---------------------------|-----------------------|---------------------------------|-------------------------|---------------------------------|-------------------------|--------------------------------|
| Department: State Treasurer's Office |                          |                      |                           | Budget Unit           | 27480C                          |                         |                                 |                         |                                |
| Division: Abandoned Fund Claims      |                          |                      |                           |                       |                                 |                         |                                 |                         |                                |
| DI Name: AF Claims Increase          |                          | DI#1272002           |                           | HB Section            | 12.215                          |                         |                                 |                         |                                |
| Rudget Object Class/Job Class        | Gov Rec<br>GR<br>DOLLARS | Gov Rec<br>GR<br>FTE | Gov Rec<br>FED<br>DOLLARS | Gov Rec<br>FED<br>FTE | Gov Rec<br>OTHER<br>DOLLARS     | Gov Rec<br>OTHER<br>FTE | Gov Rec<br>TOTAL<br>DOLLARS     | Gov Rec<br>TOTAL<br>FTE | Gov Rec<br>One-Time<br>DOLLARS |
| Budget Object Class/Job Class        | DOLLARS                  | FIE                  | DULLARS                   | FIE                   | DULLARS                         | FIE                     | DULLARS<br>0                    | FIE                     | DULLARS                        |
|                                      |                          |                      |                           |                       |                                 |                         | 0                               | 0.0                     |                                |
| Total PS                             | 0                        | 0.0                  | 0                         | 0.0                   | 0                               | 0.0                     | 0                               | 0.0                     | 0                              |
|                                      |                          |                      |                           |                       |                                 |                         |                                 |                         |                                |
|                                      |                          |                      |                           |                       |                                 |                         | 0                               |                         |                                |
|                                      |                          |                      |                           |                       |                                 |                         | 0                               |                         |                                |
|                                      |                          |                      |                           |                       |                                 |                         | 0                               |                         |                                |
| Total EE                             | 0                        |                      | 0                         |                       | 0                               |                         | 0                               |                         | 0                              |
| Program Distributions                |                          |                      |                           |                       | 10 000 000                      |                         | 10 000 000                      |                         |                                |
| Total PSD                            | 0                        |                      | 0                         |                       | 10,000,000<br><b>10,000,000</b> |                         | 10,000,000<br><b>10,000,000</b> |                         | 0                              |
|                                      |                          |                      |                           |                       | , ,                             |                         | , ,                             |                         |                                |
| Transfers                            |                          |                      | 0                         |                       |                                 |                         |                                 |                         | 0                              |
| Total TRF                            | 0                        |                      | 0                         |                       | 0                               |                         | 0                               |                         | 0                              |
| Grand Total                          | 0                        | 0.0                  | 0                         | 0.0                   | 10,000,000                      | 0.0                     | 10,000,000                      | 0.0                     | 0                              |

#### NEW DECISION ITEM

RANK: 8 OF 9

### **DECISION ITEM DETAIL**

| Budget Unit                  | FY 2023 | FY 2023 | FY 2024 | FY 2024 | FY 2025      | FY 2025  | FY 2025      | FY 2025 |
|------------------------------|---------|---------|---------|---------|--------------|----------|--------------|---------|
| Decision Item                | ACTUAL  | ACTUAL  | BUDGET  | BUDGET  | DEPT REQ     | DEPT REQ | GOV REC      | GOV REC |
| Budget Object Class          | DOLLAR  | FTE     | DOLLAR  | FTE     | DOLLAR       | FTE      | DOLLAR       | FTE     |
| AF - CLAIMS                  |         |         |         |         |              |          |              |         |
| AF Claims Increase - 1272002 |         |         |         |         |              |          |              |         |
| PROGRAM DISTRIBUTIONS        | 0       | 0.00    | 0       | 0.00    | 10,000,000   | 0.00     | 10,000,000   | 0.00    |
| TOTAL - PD                   | 0       | 0.00    | 0       | 0.00    | 10,000,000   | 0.00     | 10,000,000   | 0.00    |
| GRAND TOTAL                  | \$0     | 0.00    | \$0     | 0.00    | \$10,000,000 | 0.00     | \$10,000,000 | 0.00    |
| GENERAL REVENUE              | \$0     | 0.00    | \$0     | 0.00    | \$0          | 0.00     | \$0          | 0.00    |
| FEDERAL FUNDS                | \$0     | 0.00    | \$0     | 0.00    | \$0          | 0.00     | \$0          | 0.00    |
| OTHER FUNDS                  | \$0     | 0.00    | \$0     | 0.00    | \$10,000,000 | 0.00     | \$10,000,000 | 0.00    |

# Core Abandoned Fund Transfer

| Department: State  | e Treasurer's Of  | fice                          |                                 |                                  | Budget Unit  | 27415C                                 |                 |                |                   |         |
|--|---|-------------------------------|---------------------------------|----------------------------------|--|--|-----------------|----------------|-------------------|---------|
| Division: Abando   | oned Fund Trans   | sfer                          |                                 |                                  |  |  |                 |                |                   |         |
| Core   |   |                               |                                 |                                  | HB Section   | 12.200                                 |                 |                |                   |         |
| 1. CORE FINANC   | IAL SUMMARY   |                               |                                 |                                  |  |  |                 |                |                   |         |
|  | FY  | 2025 Budge                    | t Request                       |                                  |  | FY 2025                                | Governor's R    | ecommend       | dation            |         |
|  | GR  | Federal                       | Other                           | Total                            |  | GR                                     | Federal         | Other          | Total             |         |
| PS   | 0   | 0                             | 0                               | 0                                | PS   | 0                                      | 0               | 0              | 0                 |         |
| EE   | 0   | 0                             | 0                               | 0                                | EE   | 0                                      | 0               | 0              | 0                 |         |
| PSD  | 0   | 0                             | 0                               | 0                                | PSD  | 0                                      | 0               | 0              | 0                 |         |
| TRF  | 17,500,000  | 0                             | 0                               | 17,500,000                       | TRF  | 17,500,000                             | 0               | 0              | 17,500,000        |         |
| Total  | 17,500,000  | 0                             | 0                               | 17,500,000                       | Total  | 17,500,000                             | 0               | 0              | 17,500,000        |         |
| TE   | 0.00  | 0.00                          | 0.00                            | 0.00                             | FTE  | 0.00                                   | 0.00            | 0.00           | 0.00              |         |
| Est. Fringe  | 0   | 0                             | 0                               | 0                                | Est. Fringe  | 0                                      | 0               | 0              | 0                 |         |
| Note: Fringes bud  | geted in House B  | ill 5 except for              | r certain fring                 | ges                              | Note: Fringes  | budgeted in Ho                         | use Bill 5 exce | ept for certai | in fringes        |         |
| budgeted directly to   | o MoDOT, Highw  | ay Patrol, and                | Conservatio                     | on.                              | budgeted dire  | ctly to MoDOT, I                       | Highway Patro   | l, and Conse   | ervation.         |         |
| Other Funds:   |   |                               |                                 |                                  | Other Funds:   |  |                 |                |                   |         |
| 2. CORE DESCRI   | PTION   |                               |                                 |                                  |  |  |                 |                |                   |         |
| Pursuant to Secti<br>year's total disbu<br>balance to one-tv | ion 447.543, RSN<br>rsement from the<br>velfth of the previ | abandoned p<br>ous fiscal yea | roperty fund<br>r's total disbu | , the treasurer<br>ursement form | nds ordered which reduce<br>shall transfer from the ge<br>the abandoned property f<br>neral revenue within one d | neral funds of the<br>und." This appro | e state an amo  | ount which is  | s sufficient to r | restore |

3. PROGRAM LISTING (list programs included in this core funding)

Abandoned Fund

| Department: State Treasurer's Office |           |           |            |             | Budget Unit2 | 27415C       |                       |            |
|--------------------------------------|-----------|-----------|------------|-------------|--------------|--------------|-----------------------|------------|
| Division: Abandoned Fund Trai        | nsfer     |           |            |             |              |              |                       |            |
| Core                                 |           |           |            |             | HB Section   | 12.200       |                       |            |
| 4. FINANCIAL HISTORY                 |           |           |            |             |              |              |                       |            |
|                                      | FY 2021   | FY 2022   | FY 2023    | FY 2024     |              | Actual Expo  | nditures (All Funds)  |            |
|                                      | Actual    | Actual    | Actual     | Current Yr. |              | Actual Exper | iultures (All Turius) |            |
| Appropriation (All Funds)            | 4,500,000 | 8,500,000 | 17,500,000 | 17,500,000  |              |              |                       |            |
| Less Reverted (All Funds)            | 0         | 0         | 0          | 0           | 16,000,000   |              |                       | 14,792,842 |
| Less Restricted (All Funds)*         | 0         | 0         | 0          | 0           | 14,000,000 - |              |                       |            |
| Budget Authority (All Funds)         | 4,500,000 | 8,500,000 | 17,500,000 | 17,500,000  | 14,000,000   |              |                       |            |
|                                      |           |           |            |             | 12,000,000   |              |                       |            |
| Actual Expenditures (All Funds)      | 4,500,000 | 4,407,507 | 14,792,842 | N/A         | 10,000,000 - |              |                       | /          |
| Jnexpended (All Funds)               | 0         | 4,092,493 | 2,707,158  | N/A         | 10,000,000   |              | /                     |            |
|                                      |           |           |            |             | 8,000,000    |              | /                     |            |
| Jnexpended, by Fund:                 |           |           |            |             | 6,000,000    |              |                       |            |
| General Revenue                      | 0         | 4,092,493 | 2,707,158  | N/A         | 0,000,000    | 4,500,000    | 4,40 <u>7,</u> 507    |            |
| Federal                              | 0         | 0         | 0          | N/A         | 4,000,000 -  |              |                       |            |
| Other                                | 0         | 0         | 0          | N/A         | 2,000,000    |              |                       |            |
|                                      |           | _         |            |             | 2,000,000    |              |                       |            |
|                                      |           |           |            |             | 0 +          |              | T                     | T          |
| *Current Year restricted amount is   | as of     |           |            |             |              | FY 2021      | FY 2022               | FY 2023    |

Restricted includes any Governor's expenditure restrictions which remained at the end of the fiscal year (when applicable).

NOTES:

#### STATE AF-TRANSFER

#### 5. CORE RECONCILIATION DETAIL

|                             | Budget<br>Class | FTE  | GR         | Federal | Other |   | Total      | I |
|-----------------------------|-----------------|------|------------|---------|-------|---|------------|---|
| TAFP AFTER VETOES           |                 |      |            |         |       |   |            | _ |
|                             | TRF             | 0.00 | 17,500,000 | 0       |       | 0 | 17,500,000 | ) |
|                             | Total           | 0.00 | 17,500,000 | 0       |       | 0 | 17,500,000 | ) |
| DEPARTMENT CORE REQUEST     |                 |      |            |         |       |   |            |   |
|                             | TRF             | 0.00 | 17,500,000 | 0       |       | 0 | 17,500,000 | ) |
|                             | Total           | 0.00 | 17,500,000 | 0       |       | 0 | 17,500,000 |   |
| GOVERNOR'S RECOMMENDED CORE |                 |      |            |         |       |   |            |   |
|                             | TRF             | 0.00 | 17,500,000 | 0       |       | 0 | 17,500,000 | ) |
|                             | Total           | 0.00 | 17,500,000 | 0       |       | 0 | 17,500,000 | ) |

|                       |              |         |              |         |              | DEC      | ISION ITEM SUMMARY |         |  |
|-----------------------|--------------|---------|--------------|---------|--------------|----------|--------------------|---------|--|
| Budget Unit           |              |         |              |         |              |          |                    |         |  |
| Decision Item         | FY 2023      | FY 2023 | FY 2024      | FY 2024 | FY 2025      | FY 2025  | FY 2025            | FY 2025 |  |
| Budget Object Summary | ACTUAL       | ACTUAL  | BUDGET       | BUDGET  | DEPT REQ     | DEPT REQ | GOV REC            | GOV REC |  |
| Fund                  | DOLLAR       | FTE     | DOLLAR       | FTE     | DOLLAR       | FTE      | DOLLAR             | FTE     |  |
| AF-TRANSFER           |              |         |              |         |              |          |                    |         |  |
| CORE                  |              |         |              |         |              |          |                    |         |  |
| FUND TRANSFERS        |              |         |              |         |              |          |                    |         |  |
| GENERAL REVENUE       | 14,792,842   | 0.00    | 17,500,000   | 0.00    | 17,500,000   | 0.00     | 17,500,000         | 0.00    |  |
| TOTAL - TRF           | 14,792,842   | 0.00    | 17,500,000   | 0.00    | 17,500,000   | 0.00     | 17,500,000         | 0.00    |  |
| TOTAL                 | 14,792,842   | 0.00    | 17,500,000   | 0.00    | 17,500,000   | 0.00     | 17,500,000         | 0.00    |  |
| GRAND TOTAL           | \$14,792,842 | 0.00    | \$17,500,000 | 0.00    | \$17,500,000 | 0.00     | \$17,500,000       | 0.00    |  |

### **DECISION ITEM DETAIL**

| Budget Unit         |                 | FY 2023      | FY 2023 | FY 2024      | FY 2024 | FY 2025      | FY 2025  | FY 2025      | FY 2025 |  |
|---------------------|-----------------|--------------|---------|--------------|---------|--------------|----------|--------------|---------|--|
| Decision Item       |                 | ACTUAL       | ACTUAL  | BUDGET       | BUDGET  | DEPT REQ     | DEPT REQ | GOV REC      | GOV REC |  |
| Budget Object Class |                 | DOLLAR       | FTE     | DOLLAR       | FTE     | DOLLAR       | FTE      | DOLLAR       | FTE     |  |
| AF-TRANSFER         |                 |              |         |              |         |              |          |              |         |  |
| CORE                |                 |              |         |              |         |              |          |              |         |  |
| TRANSFERS OUT       |                 | 14,792,842   | 0.00    | 17,500,000   | 0.00    | 17,500,000   | 0.00     | 17,500,000   | 0.00    |  |
| TOTAL - TRF         | _               | 14,792,842   | 0.00    | 17,500,000   | 0.00    | 17,500,000   | 0.00     | 17,500,000   | 0.00    |  |
| GRAND TOTAL         |                 | \$14,792,842 | 0.00    | \$17,500,000 | 0.00    | \$17,500,000 | 0.00     | \$17,500,000 | 0.00    |  |
|                     | GENERAL REVENUE | \$14,792,842 | 0.00    | \$17,500,000 | 0.00    | \$17,500,000 | 0.00     | \$17,500,000 | 0.00    |  |
|                     | FEDERAL FUNDS   | \$0          | 0.00    | \$0          | 0.00    | \$0          | 0.00     | \$0          | 0.00    |  |
|                     | OTHER FUNDS     | \$0          | 0.00    | \$0          | 0.00    | \$0          | 0.00     | \$0          | 0.00    |  |

# Core

### **Abandoned Fund to General Revenue Transfer**

| EE       0  | Department: Stat |                     |               | _                 |               | Budget Unit                              | 27420C  |           |             |             |   |
|---|------------------|---------------------|---------------|-------------------|---------------|--|---------|-----------|-------------|-------------|---|
| I. CORE FINANCIAL SUMMARY           A. CORE FINANCIAL SUMMARY           PS         FY 2025 Budget Request<br>0         FY 2025 Budget Request<br>0         FY 2025 Governor's Recommendation<br>0           PS         0  |                  | oned Fund to Ge     | neral Rever   | ue Transfer       |               | _  |         |           |             |             |   |
| FY 2025 Budget Request       FY 2025 Governor's Recommendation         PS       GR       Federal       Other       Total         PS       O       Other       Total         PS       O  | Core             |                     |               | -                 |               | HB Section                               | 12.205  |           |             |             |   |
| GR         Federal         Other         Total         PS         0   | 1. CORE FINANC   | CIAL SUMMARY        |               |                   |               |  |         |           |             |             |   |
| GR         Federal         Other         Total         PS         0   |                  | F                   | Y 2025 Bud    | lget Request      |               |  | FY 2025 | Governor' | s Recommend | lation      |   |
| EE         0         0         0         0         0         PSD         0  |                  |                     |               |                   | Total         |  | GR      | Federal   | Other       | Total       |   |
| PSD       0   | PS               | 0                   | 0             | 0                 | 0             | PS                                       | 0       | 0         | 0           | 0           | - |
| TRF       0       0       108,000,000 | EE               | 0                   | 0             | 0                 | 0             | EE                                       | 0       | 0         | 0           | 0           |   |
| Total       0       0       108,000,000       108,000,000       108,000,000         FTE       0.00       0.00       0.00       0.00       FTE       0.00       0.00       0.00       0.00         Est. Fringe       0       0       0       0       0       0       0       0       0.00       0.00         Note:       Fringes budgeted in House Bill 5 except for certain fringes budgeted directly to MoDOT, Highway Patrol, and Conservation.       0 <td>PSD</td> <td>0</td> <td>0</td> <td>0</td> <td>0</td> <td>PSD</td> <td>0</td> <td>0</td> <td>0</td> <td>0</td> <td></td>   | PSD              | 0                   | 0             | 0                 | 0             | PSD                                      | 0       | 0         | 0           | 0           |   |
| FTE       0.00       0.00       0.00       0.00       FTE       0.00       0.00       0.00         Est. Fringe       0  | TRF              | 0                   | 0             | 108,000,000       | 108,000,000   | TRF                                      | 0       | 0         | 108,000,000 | 108,000,000 |   |
| Est. Fringe       0 <th< td=""><td>Total</td><td>0</td><td>0</td><td>108,000,000</td><td>108,000,000</td><td>Total</td><td>0</td><td>0</td><td>108,000,000</td><td>108,000,000</td><td></td></th<>  | Total            | 0                   | 0             | 108,000,000       | 108,000,000   | Total                                    | 0       | 0         | 108,000,000 | 108,000,000 |   |
| Note:       Fringes budgeted in House Bill 5 except for certain fringes budgeted directly to MoDOT, Highway Patrol, and Conservation.         Other Funds:       Abandoned Fund (0863)       Other Funds:         2. CORE DESCRIPTION       Pursuant to Section 447.543, RSMo, excess cash balances in the Abandoned Fund are transferred to the General Revenue Fund and at least once annually, the balance in the fund that exceeds 1/12 of the previous fiscal year's total disbursements from the fund shall be transferred to the General Revenue Fund. Moneys in the fund are utilized to pay claims of unclaimed property to the rightful owner.         3. PROGRAM LISTING (list programs included in this core funding)         Abandoned Fund  | FTE              | 0.00                | 0.00          | 0.00              | 0.00          | FTE                                      | 0.00    | 0.00      | 0.00        | 0.00        |   |
| Note:       Fringes budgeted in House Bill 5 except for certain fringes budgeted directly to MoDOT, Highway Patrol, and Conservation.         Other Funds:       Abandoned Fund (0863)       Other Funds:         2. CORE DESCRIPTION       Pursuant to Section 447.543, RSMo, excess cash balances in the Abandoned Fund are transferred to the General Revenue Fund and at least once annually, the balance in the fund that exceeds 1/12 of the previous fiscal year's total disbursements from the fund shall be transferred to the General Revenue Fund. Moneys in the fund are utilized to pay claims of unclaimed property to the rightful owner.         3. PROGRAM LISTING (list programs included in this core funding)         Abandoned Fund  | Est Fringe       | 0                   | 0             | 0                 | 0             | Est Fringe                               | 0       | 0         | 0           | 0           | 1 |
| directly to MoDOT, Highway Patrol, and Conservation.       budgeted directly to MoDOT, Highway Patrol, and Conservation.         Other Funds:       Abandoned Fund (0863)       Other Funds:         2. CORE DESCRIPTION       Pursuant to Section 447.543, RSMo, excess cash balances in the Abandoned Fund are transferred to the General Revenue Fund and at least once annually, the balance in the fund that exceeds 1/12 of the previous fiscal year's total disbursements from the fund shall be transferred to the General Revenue Fund. Moneys in the fund are utilized to pay claims of unclaimed property to the rightful owner.         3. PROGRAM LISTING (list programs included in this core funding)         Abandoned Fund   |                  | •                   | •             | · · · ·           | ~             |  | •       |           | · · ·       | •           | - |
| Other Funds:       Abandoned Fund (0863) <b>2. CORE DESCRIPTION</b> Pursuant to Section 447.543, RSMo, excess cash balances in the Abandoned Fund are transferred to the General Revenue Fund and at least once annually, the balance in the fund that exceeds 1/12 of the previous fiscal year's total disbursements from the fund shall be transferred to the General Revenue Fund. Moneys in the fund are utilized to pay claims of unclaimed property to the rightful owner. <b>3. PROGRAM LISTING (list programs included in this core funding)</b> Abandoned Fund   | U U              | •                   |               | •                 | ee lou ugeteu | J. J | •       |           |             | •           |   |
| 2. CORE DESCRIPTION Pursuant to Section 447.543, RSMo, excess cash balances in the Abandoned Fund are transferred to the General Revenue Fund and at least once annually, the balance in the fund that exceeds 1/12 of the previous fiscal year's total disbursements from the fund shall be transferred to the General Revenue Fund. Moneys in the fund are utilized to pay claims of unclaimed property to the rightful owner. 3. PROGRAM LISTING (list programs included in this core funding) Abandoned Fund  |                  |                     |               |                   |               |  |         |           |             |             | 4 |
| Pursuant to Section 447.543, RSMo, excess cash balances in the Abandoned Fund are transferred to the General Revenue Fund and at least once annually, the balance in the fund that exceeds 1/12 of the previous fiscal year's total disbursements from the fund shall be transferred to the General Revenue Fund. Moneys in the fund are utilized to pay claims of unclaimed property to the rightful owner.  3. PROGRAM LISTING (list programs included in this core funding)  Abandoned Fund  | Other Funds:     | Abandoned Fund      | 1 (0863)      |                   |               | Other Funds:                             |         |           |             |             |   |
| Pursuant to Section 447.543, RSMo, excess cash balances in the Abandoned Fund are transferred to the General Revenue Fund and at least once annually, the balance in the fund that exceeds 1/12 of the previous fiscal year's total disbursements from the fund shall be transferred to the General Revenue Fund. Moneys in the fund are utilized to pay claims of unclaimed property to the rightful owner.  3. PROGRAM LISTING (list programs included in this core funding)  Abandoned Fund  | 2. CORE DESCRI   | IPTION              |               |                   |               |  |         |           |             |             |   |
| fund that exceeds 1/12 of the previous fiscal year's total disbursements from the fund shall be transferred to the General Revenue Fund. Moneys in the fund are utilized to pay claims of unclaimed property to the rightful owner.  3. PROGRAM LISTING (list programs included in this core funding)  Abandoned Fund   |                  |                     |               |                   |               |  |         |           |             |             |   |
| Abandoned Fund  | fund that exceed | ds 1/12 of the prev | ious fiscal y | /ear's total disb |               |  |         |           |             |             |   |
| Abandoned Fund  |                  |                     |               |                   |               |  |         |           |             |             |   |
| Abandoned Fund  |                  |                     |               |                   |               |  |         |           |             |             |   |
| Abandoned Fund  | 3 PROGRAM LIS    | STING (list progr   | ams includ    | ed in this core   | e funding)    |  |         |           |             |             |   |
|   |                  | orinto (not progr   |               |                   | , runung)     |  |         |           |             |             |   |
| 105   | Abandoned Fund   | d                   |               |                   |               |  |         |           |             |             |   |
| 105   |                  |                     |               |                   |               |  |         |           |             |             |   |
| 105   |                  |                     |               |                   |               |  |         |           |             |             |   |
|   | L                |                     |               |                   |               |  |         |           |             | 10          | 5 |

| Department: State Treasurer's<br>Division: Abandoned Fund to G<br>Core |                   | ue Transfer       |                   | _                      | ·                    | .205              |                     |            |
|--|-------------------|-------------------|-------------------|------------------------|----------------------|-------------------|---------------------|------------|
| 4. FINANCIAL HISTORY   |                   |                   |                   |                        |                      |                   |                     |            |
|  | FY 2021<br>Actual | FY 2022<br>Actual | FY 2023<br>Actual | FY 2024<br>Current Yr. |                      | Actual Expen      | ditures (All Funds) |            |
| Appropriation (All Funds)  | 65,000,000        | 59,000,000        | 68,000,000        | 108,000,000            |                      |                   |                     |            |
| _ess Reverted (All Funds)  | 0                 | 0                 | 0                 | 0                      | 70,000,000           |                   |                     | 66,618,498 |
| _ess Restricted (All Funds)*   | 0                 | 0                 | 0                 | 0                      | 60,000,000           |                   | 58,988,849          |            |
| Budget Authority (All Funds)   | 65,000,000        | 59,000,000        | 68,000,000        | 108,000,000            | 00,000,000           | 50 190 549        |                     |            |
|  |                   | 50,000,040        |                   |                        | 50,000,000           | 50,189,548        |                     |            |
| Actual Expenditures (All Funds)  | 50,189,548        | 58,988,849        | 66,618,498        | <u>N/A</u>             |                      |                   |                     |            |
| Jnexpended (All Funds)   | 14,810,452        | 11,151            | 1,381,502         | N/A                    | 40,000,000           |                   |                     |            |
| In even and end, by a Friends  |                   |                   |                   |                        | 30,000,000           |                   |                     |            |
| Jnexpended, by Fund:<br>General Revenue                                | 0                 | 0                 | 0                 | N/A                    |                      |                   |                     |            |
| Federal  | 0                 | 0                 | 0                 | N/A                    | 20,000,000           |                   |                     |            |
| Other  | 14,810,452        | 11,151            | 1,381,502         | N/A                    | 10,000,000           |                   |                     |            |
| Other  | 14,010,402        | 11,101            | 1,001,002         | 14/7 (                 | 10,000,000           |                   |                     |            |
|  |                   |                   |                   |                        | 0 +                  |                   | 1                   |            |
| Current Year restricted amount is                                      | s as of           |                   |                   |                        |                      | FY 2021           | FY 2022             | FY 2023    |
|  |                   | _                 |                   |                        |                      |                   |                     |            |
| Reverted includes the statutory th                                     | nree percent re   | serve amount (    | when applicab     | ole).                  |                      |                   |                     |            |
| Restricted includes any Governor                                       | 's expenditure    | restrictions wh   | ich remained a    | at the end of the fi   | scal year (when ap   | plicable).        |                     |            |
|  |                   |                   |                   |                        |                      |                   |                     |            |
| NOTES:   |                   |                   |                   |                        |                      |                   |                     |            |
| EV21 enprendiation industed a  |                   | o oppropriation   | which we          | anaidarad ta -id -     | toto coob flow but   | ultimately was as | tuand               |            |
| FY21 appropriation included a \$                                       |                   | le appropriation  | i, which was c    | onsidered to aid s     | state cash flow, but | ultimately was no | t used.             |            |
|  |                   |                   |                   |                        |                      |                   |                     |            |

#### STATE

AF TO GR TRANSFER

#### 5. CORE RECONCILIATION DETAIL

|                          | Budget |      |    |         |   |             |             |       |
|--------------------------|--------|------|----|---------|---|-------------|-------------|-------|
|                          | Class  | FTE  | GR | Federal |   | Other       | Total       | Expla |
| TAFP AFTER VETOES        |        |      |    |         |   |             |             |       |
|                          | TRF    | 0.00 | (  | )       | 0 | 108,000,000 | 108,000,000 |       |
|                          | Total  | 0.00 |    | )       | 0 | 108,000,000 | 108,000,000 | =     |
| DEPARTMENT CORE REQUEST  |        |      |    |         |   |             |             |       |
|                          | TRF    | 0.00 | (  | )       | 0 | 108,000,000 | 108,000,000 | 1     |
|                          | Total  | 0.00 |    | )       | 0 | 108,000,000 | 108,000,000 |       |
| GOVERNOR'S RECOMMENDED C | ORE    |      |    |         |   |             |             | -     |
|                          | TRF    | 0.00 | (  | )       | 0 | 108,000,000 | 108,000,000 |       |
|                          | Total  | 0.00 |    | )       | 0 | 108,000,000 | 108,000,000 | -     |

|                        |              |         |               |         |               | DEC      | ISION ITEM    | SUMMARY |
|------------------------|--------------|---------|---------------|---------|---------------|----------|---------------|---------|
| Budget Unit            |              |         |               |         |               |          |               |         |
| Decision Item          | FY 2023      | FY 2023 | FY 2024       | FY 2024 | FY 2025       | FY 2025  | FY 2025       | FY 2025 |
| Budget Object Summary  | ACTUAL       | ACTUAL  | BUDGET        | BUDGET  | DEPT REQ      | DEPT REQ | GOV REC       | GOV REC |
| Fund                   | DOLLAR       | FTE     | DOLLAR        | FTE     | DOLLAR        | FTE      | DOLLAR        | FTE     |
| AF TO GR TRANSFER      |              |         |               |         |               |          |               |         |
| CORE                   |              |         |               |         |               |          |               |         |
| FUND TRANSFERS         |              |         |               |         |               |          |               |         |
| ABANDONED FUND ACCOUNT | 66,618,498   | 0.00    | 108,000,000   | 0.00    | 108,000,000   | 0.00     | 108,000,000   | 0.00    |
| TOTAL - TRF            | 66,618,498   | 0.00    | 108,000,000   | 0.00    | 108,000,000   | 0.00     | 108,000,000   | 0.00    |
| TOTAL                  | 66,618,498   | 0.00    | 108,000,000   | 0.00    | 108,000,000   | 0.00     | 108,000,000   | 0.00    |
| GRAND TOTAL            | \$66,618,498 | 0.00    | \$108,000,000 | 0.00    | \$108,000,000 | 0.00     | \$108,000,000 | 0.00    |

### **DECISION ITEM DETAIL**

| Budget Unit         |                 | FY 2023      | FY 2023 | FY 2024       | FY 2024 | FY 2025       | FY 2025  | FY 2025       | FY 2025 |
|---------------------|-----------------|--------------|---------|---------------|---------|---------------|----------|---------------|---------|
| Decision Item       |                 | ACTUAL       | ACTUAL  | BUDGET        | BUDGET  | DEPT REQ      | DEPT REQ | GOV REC       | GOV REC |
| Budget Object Class |                 | DOLLAR       | FTE     | DOLLAR        | FTE     | DOLLAR        | FTE      | DOLLAR        | FTE     |
| AF TO GR TRANSFER   |                 |              |         |               |         |               |          |               |         |
| CORE                |                 |              |         |               |         |               |          |               |         |
| TRANSFERS OUT       |                 | 66,618,498   | 0.00    | 108,000,000   | 0.00    | 108,000,000   | 0.00     | 108,000,000   | 0.00    |
| TOTAL - TRF         | -               | 66,618,498   | 0.00    | 108,000,000   | 0.00    | 108,000,000   | 0.00     | 108,000,000   | 0.00    |
| GRAND TOTAL         |                 | \$66,618,498 | 0.00    | \$108,000,000 | 0.00    | \$108,000,000 | 0.00     | \$108,000,000 | 0.00    |
|                     | GENERAL REVENUE | \$0          | 0.00    | \$0           | 0.00    | \$0           | 0.00     | \$0           | 0.00    |
|                     | FEDERAL FUNDS   | \$0          | 0.00    | \$0           | 0.00    | \$0           | 0.00     | \$0           | 0.00    |
|                     | OTHER FUNDS     | \$66,618,498 | 0.00    | \$108,000,000 | 0.00    | \$108,000,000 | 0.00     | \$108,000,000 | 0.00    |

# Core Linked Deposit Refunds

|                  | e Treasurer's Offi  | ice             |                 |                                       | Budget Unit  | 27450C            |                |                |                 |            |
|------------------|---------------------|-----------------|-----------------|---------------------------------------|--|-------------------|----------------|----------------|-----------------|------------|
|                  | Deposit Refunds     |                 |                 |                                       | UD Continu   | 10.010            |                |                |                 |            |
| Core             |                     |                 |                 |                                       | HB Section   | 12.210            |                |                |                 |            |
| 1. CORE FINANC   | CIAL SUMMARY        |                 |                 |                                       |  |                   |                |                |                 |            |
|                  | FY                  | 2025 Budge      | t Request       |                                       |  | FY 2025 (         | Governor's R   | ecommenda      | tion            |            |
|                  | GR                  | Federal         | Other           | Total                                 |  | GR                | Federal        | Other          | Total           |            |
| PS               | 0                   | 0               | 0               | 0                                     | PS –   | 0                 | 0              | 0              | 0               |            |
| EE               | 0                   | 0               | 0               | 0                                     | EE   | 0                 | 0              | 0              | 0               |            |
| PSD              | 2,500               | 0               | 0               | 2,500                                 | PSD  | 2,500             | 0              | 0              | 2,500           |            |
| TRF              | 0                   | 0               | 0               | 0                                     | TRF  | 0                 | 0              | 0              | 0               |            |
| Total            | 2,500               | 0               | 0               | 2,500                                 | Total  | 2,500             | 0              | 0              | 2,500           |            |
| FTE              | 0.00                | 0.00            | 0.00            | 0.00                                  | FTE  | 0.00              | 0.00           | 0.00           | 0.00            |            |
| Est. Fringe      | 0                   | 0               | 0               | 0                                     | Est. Fringe  | 0                 | 0              | 0              | 0               |            |
|                  | dgeted in House Bi  | -               | Ű               |                                       |  | budgeted in Hou   | Ŭ,             | Ű,             | -               |            |
|                  | to MoDOT, Highwa    |                 |                 |                                       |  | ctly to MoDOT, H  |                |                |                 |            |
| budgeted anootiy |                     | ly r alloi, and |                 |                                       | budgotoù anot  |                   | iginiay ratio  | i, and concer  | valon.          |            |
| Other Funds:     |                     |                 |                 |                                       | Other Funds:   |                   |                |                |                 |            |
| 2. CORE DESCRI   | PTION               |                 |                 |                                       |  |                   |                |                |                 |            |
|                  |                     |                 |                 |                                       |  |                   |                |                |                 |            |
| Section 30.758.  | 5, RSMo, provides   | that, "the s    | state shall rec | eive market inte                      | nstitution regarding a link<br>erest rates on any linked | deposit or any po | ortion thereof | for any period | l of time for w | hich there |
|                  |                     |                 |                 |                                       | " When a financial insti                                 |                   | tes and overp  | pays the amou  | int of market   | interest   |
| owed to the Stat | e Treasurer's Offic | e (STO), the    | STO must ha     | ave a mechanis                        | m to refund the overpayr                                 | nent.             |                |                |                 |            |
|                  |                     |                 |                 |                                       |  |                   |                |                |                 |            |
|                  |                     |                 |                 |                                       |  |                   |                |                |                 |            |
|                  |                     |                 |                 |                                       |  |                   |                |                |                 |            |
| 3 PROGRAM LI     | STING (list progra  | ms include      | d in this core  | funding)                              |  |                   |                |                |                 |            |
|                  |                     |                 |                 | · · · · · · · · · · · · · · · · · · · |  |                   |                |                |                 |            |
| Linked Deposits  |                     |                 |                 |                                       |  |                   |                |                |                 |            |
|                  |                     |                 |                 |                                       |  |                   |                |                |                 |            |
|                  |                     |                 |                 |                                       |  |                   |                |                |                 |            |
|                  |                     |                 |                 |                                       |  |                   |                |                | 111             |            |

| Department: State Treasurer's C   |                   |                   |                   | Bu                     | udget Unit 27        | 450C        |                      |         |
|-----------------------------------|-------------------|-------------------|-------------------|------------------------|----------------------|-------------|----------------------|---------|
| Division: Linked Deposit Refund   | ls                |                   |                   |                        | <b>D C</b> astion () | 2 240       |                      |         |
| Core                              |                   |                   |                   | п                      | B Section 12         | 2.210       |                      |         |
| I. FINANCIAL HISTORY              |                   |                   |                   |                        |                      |             |                      |         |
|                                   | FY 2021<br>Actual | FY 2022<br>Actual | FY 2023<br>Actual | FY 2024<br>Current Yr. |                      | Actual Expe | nditures (All Funds) |         |
| Appropriation (All Funds)         | 2,500             | 2,500             | 2,500             | 2,500                  |                      |             |                      |         |
| Less Reverted (All Funds)         | 0                 | 0                 | 0                 | 0                      | 2,500                |             |                      |         |
| ess Restricted (All Funds)*       | 0                 | 0                 | 0                 | 0                      |                      |             |                      |         |
| Budget Authority (All Funds)      | 2,500             | 2,500             | 2,500             | 2,500                  | 2,000                |             |                      |         |
| Actual Expenditures (All Funds)   | 1,289             | 30                | 49                | N/A                    |                      |             |                      |         |
| Inexpended (All Funds)            | 1,211             | 2,470             | 2,451             | N/A                    | 1,500                | 1,289       |                      |         |
| Inexpended, by Fund:              |                   |                   |                   |                        | 1,000                |             |                      |         |
| General Revenue                   | 1,211             | 2,470             | 2,451             | N/A                    |                      | $\sim$      |                      |         |
| Federal                           | 0                 | 0                 | 0                 | N/A                    | 500                  |             | $\backslash$         |         |
| Other                             | 0                 | 0                 | 0                 | N/A                    | 500                  |             |                      |         |
|                                   |                   |                   |                   |                        | 0                    |             | 30                   | 49      |
| Current Year restricted amount is | as of             |                   |                   |                        |                      | FY 2021     | FY 2022              | FY 2023 |
|                                   |                   | _                 |                   |                        |                      |             |                      |         |

Restricted includes any Governor's expenditure restrictions which remained at the end of the fiscal year (when applicable).

NOTES:

#### STATE LINKED DEPOSIT REFUNDS

#### 5. CORE RECONCILIATION DETAIL

|                         | Budget |      | <b>67</b> |         | 0.1   |   |       | _  |
|-------------------------|--------|------|-----------|---------|-------|---|-------|----|
|                         | Class  | FTE  | GR        | Federal | Other |   | Total | Ex |
| TAFP AFTER VETOES       |        |      |           |         |       |   |       |    |
|                         | PD     | 0.00 | 2,500     | 0       |       | 0 | 2,500 | )  |
|                         | Total  | 0.00 | 2,500     | 0       |       | 0 | 2,500 | )  |
| DEPARTMENT CORE REQUEST |        |      |           |         |       |   |       |    |
|                         | PD     | 0.00 | 2,500     | 0       |       | 0 | 2,500 | )  |
|                         | Total  | 0.00 | 2,500     | 0       |       | 0 | 2,500 | )  |
| GOVERNOR'S RECOMMENDED  | CORE   |      |           |         |       |   |       | _  |
|                         | PD     | 0.00 | 2,500     | 0       |       | 0 | 2,500 | )  |
|                         | Total  | 0.00 | 2,500     | 0       |       | 0 | 2,500 | )  |

|                        |         |         |         |         |          | DEC      | ISION ITEM | SUMMARY |
|------------------------|---------|---------|---------|---------|----------|----------|------------|---------|
| Budget Unit            |         |         |         |         |          |          |            |         |
| Decision Item          | FY 2023 | FY 2023 | FY 2024 | FY 2024 | FY 2025  | FY 2025  | FY 2025    | FY 2025 |
| Budget Object Summary  | ACTUAL  | ACTUAL  | BUDGET  | BUDGET  | DEPT REQ | DEPT REQ | GOV REC    | GOV REC |
| Fund                   | DOLLAR  | FTE     | DOLLAR  | FTE     | DOLLAR   | FTE      | DOLLAR     | FTE     |
| LINKED DEPOSIT REFUNDS |         |         |         |         |          |          |            |         |
| CORE                   |         |         |         |         |          |          |            |         |
| PROGRAM-SPECIFIC       |         |         |         |         |          |          |            |         |
| GENERAL REVENUE        | 49      | 0.00    | 2,500   | 0.00    | 2,500    | 0.00     | 2,500      | 0.00    |
| TOTAL - PD             | 49      | 0.00    | 2,500   | 0.00    | 2,500    | 0.00     | 2,500      | 0.00    |
| TOTAL                  | 49      | 0.00    | 2,500   | 0.00    | 2,500    | 0.00     | 2,500      | 0.00    |
| GRAND TOTAL            | \$49    | 0.00    | \$2,500 | 0.00    | \$2,500  | 0.00     | \$2,500    | 0.00    |

# **DECISION ITEM DETAIL**

| Budget Unit            | FY 2023 | FY 2023 | FY 2024 | FY 2024 | FY 2025  | FY 2025  | FY 2025 | FY 2025 |
|------------------------|---------|---------|---------|---------|----------|----------|---------|---------|
| Decision Item          | ACTUAL  | ACTUAL  | BUDGET  | BUDGET  | DEPT REQ | DEPT REQ | GOV REC | GOV REC |
| Budget Object Class    | DOLLAR  | FTE     | DOLLAR  | FTE     | DOLLAR   | FTE      | DOLLAR  | FTE     |
| LINKED DEPOSIT REFUNDS |         |         |         |         |          |          |         |         |
| CORE                   |         |         |         |         |          |          |         |         |
| REFUNDS                | 49      | 0.00    | 2,500   | 0.00    | 2,500    | 0.00     | 2,500   | 0.00    |
| TOTAL - PD             | 49      | 0.00    | 2,500   | 0.00    | 2,500    | 0.00     | 2,500   | 0.00    |
| GRAND TOTAL            | \$49    | 0.00    | \$2,500 | 0.00    | \$2,500  | 0.00     | \$2,500 | 0.00    |
| GENERAL REVENUE        | \$49    | 0.00    | \$2,500 | 0.00    | \$2,500  | 0.00     | \$2,500 | 0.00    |
| FEDERAL FUNDS          | \$0     | 0.00    | \$0     | 0.00    | \$0      | 0.00     | \$0     | 0.00    |
| OTHER FUNDS            | \$0     | 0.00    | \$0     | 0.00    | \$0      | 0.00     | \$0     | 0.00    |

# Core Debt Offset Transfer

| Division: Debt Of                                       | e Treasurer's Office                  |                            |                                |                     | Budget Unit               | 27480C          |              |                     |         |
|---|---------------------------------------|----------------------------|--------------------------------|---------------------|---------------------------|-----------------|--------------|---------------------|---------|
| ore   | rset Transfer                         |                            |                                |                     | HB Section                | 12.215          |              |                     |         |
| CORE FINANC   | CIAL SUMMARY                          |                            |                                |                     |                           |                 |              |                     |         |
|   | FY 20                                 | )25 Budge                  | t Request                      |                     |                           | FY 2025 G       | overnor's R  | ecommenda           | tion    |
|   |                                       | ederal                     | Other                          | Total               |                           | GR              | Federal      | Other               | Total   |
| S   | 0                                     | 0                          | 0                              | 0                   | PS                        | 0               | 0            | 0                   | 0       |
| E   | 0                                     | 0                          | 0                              | 0                   | EE                        | 0               | 0            | 0                   | 0       |
| SD  | 0                                     | 0                          | 0                              | 0                   | PSD                       | 0               | 0            | 0                   | 0       |
| RF  | 0                                     | 0                          | 200,000                        | 200,000             | TRF                       | 0               | 0            | 200,000             | 200,000 |
| otal  | 0                                     | 0                          | 200,000                        | 200,000             | Total                     | 0               | 0            | 200,000             | 200,000 |
| TE  | 0.00                                  | 0.00                       | 0.00                           | 0.00                | FTE                       | 0.00            | 0.00         | 0.00                | 0.00    |
| Est. Fringe   | 0                                     | 0                          | 0                              | 0                   | Est. Fringe               | 0               | 0            | 0                   | 0       |
|   | geted in House Bill 5                 | ~                          | r certain fring                |                     | Note: Fringes bu          | °               | v .          | ~                   | •       |
| •   | to MoDOT, Highway                     |                            | •                              |                     | budgeted directly         | •               |              | •                   | •       |
|   |                                       |                            |                                |                     | ,                         |                 |              |                     |         |
|   |                                       | E 1/07E                    | •                              |                     |                           |                 | E 1/0        | 750)                |         |
| ther Funds:   | Debt Offset Escrow                    | Fund (075                  | 3)                             |                     | Other Funds: D            | ebt Offset Escr | ow Fund (07  | 753)                |         |
|   |                                       | Fund (075                  | 3)                             |                     | Other Funds: D            | ebt Offset Escr | ow Fund (07  | 753)                |         |
| <b>CORE DESCRI</b>                                      | <b>PTION</b><br>or funding the annual | l transfer fr              | rom the Debt                   |                     | Other Funds: D            | enue Fund. Pur  | suant to Sec | ,<br>ction 143.786, |         |
| . CORE DESCRI<br>This request is fo<br>accumulated in t | <b>PTION</b><br>or funding the annual | I transfer fr<br>ow Accoun | rom the Debt<br>t in excess of | f the amount requir | count to the General Reve | enue Fund. Pur  | suant to Sec | ,<br>ction 143.786, |         |

| Department: State Treasurer's C   |         |         |         |             | Budget Unit | 27480C         |                     |         |
|-----------------------------------|---------|---------|---------|-------------|-------------|----------------|---------------------|---------|
| Division: Debt Offset Transfer    |         |         |         |             |             | 40.045         |                     |         |
| Core                              |         |         |         |             | HB Section  | 12.215         |                     |         |
| I. FINANCIAL HISTORY              |         |         |         |             |             |                |                     |         |
|                                   | FY 2021 | FY 2022 | FY 2023 | FY 2024     |             | Actual Expan   |                     |         |
|                                   | Actual  | Actual  | Actual  | Current Yr. |             | Actual Expense | ditures (All Funds) |         |
| Appropriation (All Funds)         | 100,000 | 100,000 | 100,000 | 200,000     |             |                |                     |         |
| ess Reverted (All Funds)          | 0       | 0       | 0       | 0           | 100,000     |                |                     |         |
| ess Restricted (All Funds)*       | 0       | 0       | 0       | 0           | 90,000 -    | 86,773         |                     |         |
| Budget Authority (All Funds)      | 100,000 | 100,000 | 100,000 | 200,000     | 80,000 -    |                |                     |         |
|                                   | 00 770  | 07.007  | 00.075  | N1/A        | 70,000 -    |                |                     |         |
| Actual Expenditures (All Funds)   | 86,773  | 27,207  | 26,375  | <u>N/A</u>  | 60,000 -    |                |                     |         |
| Inexpended (All Funds)            | 13,227  | 72,793  | 73,625  | N/A         |             |                | $\mathbf{i}$        |         |
|                                   |         |         |         |             | 50,000 -    |                |                     |         |
| Jnexpended, by Fund:              |         | -       |         |             | 40,000      |                |                     |         |
| General Revenue                   | 0       | 0       | 0       | N/A         | 30,000      |                | 27,207              | 26,375  |
| Federal                           | 0       | 0       | 0       | N/A         | 20,000      |                |                     |         |
| Other                             | 13,227  | 72,793  | 73,625  | N/A         | 10,000 -    |                |                     |         |
|                                   |         |         |         |             |             |                |                     |         |
|                                   |         |         |         |             | 0 +         | FY 2021        | FY 2022             | FY 2023 |
| Current Year restricted amount is | as of   |         |         |             |             |                | FT 2022             | 11 2023 |

Restricted includes any Governor's expenditure restrictions which remained at the end of the fiscal year (when applicable).

NOTES:

# STATE

DEBT OFFSET TRANSFER

#### 5. CORE RECONCILIATION DETAIL

|                         | Budget |      |    |         |         |         | _  |
|-------------------------|--------|------|----|---------|---------|---------|----|
|                         | Class  | FTE  | GR | Federal | Other   | Total   | Ex |
| TAFP AFTER VETOES       |        |      |    |         |         |         |    |
|                         | TRF    | 0.00 | 0  | 0       | 200,000 | 200,000 | )  |
|                         | Total  | 0.00 | 0  | 0       | 200,000 | 200,000 | )  |
| DEPARTMENT CORE REQUEST |        |      |    |         |         |         |    |
|                         | TRF    | 0.00 | 0  | 0       | 200,000 | 200,000 | )  |
|                         | Total  | 0.00 | 0  | 0       | 200,000 | 200,000 | )  |
| GOVERNOR'S RECOMMENDED  | CORE   |      |    |         |         |         | _  |
|                         | TRF    | 0.00 | 0  | 0       | 200,000 | 200,000 | )  |
|                         | Total  | 0.00 | 0  | 0       | 200,000 | 200,000 | )  |
|                         |        |      |    |         |         |         | _  |

# **DECISION ITEM SUMMARY**

| Budget Unit                             |          |         |           |         |           |          |           |         |
|---|----------|---------|-----------|---------|-----------|----------|-----------|---------|
| Decision Item                           | FY 2023  | FY 2023 | FY 2024   | FY 2024 | FY 2025   | FY 2025  | FY 2025   | FY 2025 |
| Budget Object Summary                   | ACTUAL   | ACTUAL  | BUDGET    | BUDGET  | DEPT REQ  | DEPT REQ | GOV REC   | GOV REC |
| Fund                                    | DOLLAR   | FTE     | DOLLAR    | FTE     | DOLLAR    | FTE      | DOLLAR    | FTE     |
| DEBT OFFSET TRANSFER                    |          |         |           |         |           |          |           |         |
| CORE                                    |          |         |           |         |           |          |           |         |
| FUND TRANSFERS                          |          |         |           |         |           |          |           |         |
| DEBT OFFSET ESCROW                      | 26,375   | 0.00    | 200,000   | 0.00    | 200,000   | 0.00     | 200,000   | 0.00    |
| TOTAL - TRF                             | 26,375   | 0.00    | 200,000   | 0.00    | 200,000   | 0.00     | 200,000   | 0.00    |
| TOTAL                                   | 26,375   | 0.00    | 200,000   | 0.00    | 200,000   | 0.00     | 200,000   | 0.00    |
| Debt Offset Transfer Increase - 1272001 |          |         |           |         |           |          |           |         |
| FUND TRANSFERS                          |          |         |           |         |           |          |           |         |
| DEBT OFFSET ESCROW                      | 0        | 0.00    | 0         | 0.00    | 50,000    | 0.00     | 50,000    | 0.00    |
| TOTAL - TRF                             | 0        | 0.00    | 0         | 0.00    | 50,000    | 0.00     | 50,000    | 0.00    |
| TOTAL                                   | 0        | 0.00    | 0         | 0.00    | 50,000    | 0.00     | 50,000    | 0.00    |
| GRAND TOTAL                             | \$26,375 | 0.00    | \$200,000 | 0.00    | \$250,000 | 0.00     | \$250,000 | 0.00    |

### **DECISION ITEM DETAIL**

| Budget Unit          | FY 2023  | FY 2023 | FY 2024   | FY 2024 | FY 2025   | FY 2025  | FY 2025   | FY 2025 |
|----------------------|----------|---------|-----------|---------|-----------|----------|-----------|---------|
| Decision Item        | ACTUAL   | ACTUAL  | BUDGET    | BUDGET  | DEPT REQ  | DEPT REQ | GOV REC   | GOV REC |
| Budget Object Class  | DOLLAR   | FTE     | DOLLAR    | FTE     | DOLLAR    | FTE      | DOLLAR    | FTE     |
| DEBT OFFSET TRANSFER |          |         |           |         |           |          |           |         |
| CORE                 |          |         |           |         |           |          |           |         |
| TRANSFERS OUT        | 26,375   | 0.00    | 200,000   | 0.00    | 200,000   | 0.00     | 200,000   | 0.00    |
| TOTAL - TRF          | 26,375   | 0.00    | 200,000   | 0.00    | 200,000   | 0.00     | 200,000   | 0.00    |
| GRAND TOTAL          | \$26,375 | 0.00    | \$200,000 | 0.00    | \$200,000 | 0.00     | \$200,000 | 0.00    |
| GENERAL REVENUE      | \$0      | 0.00    | \$0       | 0.00    | \$0       | 0.00     | \$0       | 0.00    |
| FEDERAL FUNDS        | \$0      | 0.00    | \$0       | 0.00    | \$0       | 0.00     | \$0       | 0.00    |
| OTHER FUNDS          | \$26,375 | 0.00    | \$200,000 | 0.00    | \$200,000 | 0.00     | \$200,000 | 0.00    |

# NDI Debt Offset Transfer Increase

|               |                   |                  |                  |           | IEW DECISION ITEM  |                 |                 |                |             |      |
|---------------|-------------------|------------------|------------------|-----------|--|-----------------|-----------------|----------------|-------------|------|
|               |                   |                  |                  | RANK:     | <u>9</u> OF  | 9               |                 |                |             |      |
| Department:   | State Treasurer   | s Office         |                  |           | Budget Unit  | 27480C          |                 |                |             |      |
| Division: Deb | ot Offset Transfe | r                |                  |           |  |                 |                 |                |             |      |
| DI Name: Deb  | ot Offset Transfe | er Increase      | D                | l#1272001 | HB Section   | 12.215          |                 |                |             |      |
| 1. AMOUNT     | OF REQUEST        |                  |                  |           |  |                 |                 |                |             |      |
|               | FY                | 2025 Budget      | Request          |           |  | FY 202          | 5 Governor's    | Recommend      | lation      |      |
|               | GR                | Federal          | Other            | Total     |  | GR              | Federal         | Other          | Total       |      |
| PS            | 0                 | 0                | 0                | 0         | PS   | 0               | 0               | 0              | 0           |      |
| EE            | 0                 | 0                | 0                | 0         | EE   | 0               | 0               | 0              | 0           |      |
| PSD           | 0                 | 0                | 0                | 0         | PSD  | 0               | 0               | 0              | 0           |      |
| TRF           | 0                 | 0                | 50,000           | 50,000    | TRF  | 0               | 0               | 50,000         | 0           |      |
| Total         | 0                 | 0                | 50,000           | 50,000    | Total  | 0               | 0               | 50,000         | 0           |      |
| FTE           | 0.00              | 0.00             | 0.00             | 0.00      | FTE  | 0.00            | 0.00            | 0.00           | 0.00        |      |
| Est. Fringe   | 0                 | 0                | 0                | 0         | Est. Fringe  | 0               | 0               | 0              | 0           |      |
|               | s budgeted in Hol | ise Bill 5 excep | t for certain fi | ringes    | Note: Fringe   | s budgeted in I | House Bill 5 ex | cept for certa | in fringes  |      |
| budgeted dire | ctly to MoDOT, H  | lighway Patrol,  | and Conserve     | ation.    | budgeted dire  | ectly to MoDOT  | , Highway Pat   | rol, and Cons  | ervation.   |      |
| Other Funds:  | Debt Offset Escro | ow Fund (0753)   | )                |           | Other Funds:   | Debt Offset Es  | crow Fund (075  | 3)             |             |      |
| Non-Counts:   |                   |                  |                  |           | Non-Counts:  |                 |                 |                |             |      |
|               | JEST CAN BE C     | ATEGORIZED       | AS:              |           |  |                 |                 |                |             |      |
|               | lew Legislation   |                  | _                |           | New Program  | _               |                 | und Switch     |             |      |
|               | ederal Mandate    |                  | _                |           | Program Expansion  | -               |                 | Cost to Contin |             |      |
|               | GR Pick-Up        |                  | _                |           | Space Request  | _               | E               | Equipment Re   | placement   |      |
| FF            | Pay Plan          |                  | _                |           | Other:   |                 |                 |                |             |      |
|               | HIS FUNDING NE    |                  |                  |           | FOR ITEMS CHECKED IN                                     | I #2. INCLUDE   | E THE FEDER     | AL OR STAT     | E STATUTORY | ' OR |
|               |                   |                  |                  |           | crow Account to the Gene<br>unt required for interest on |                 |                 |                |             |      |

|   |                   |              | NEW DECISIO             | ON ITEM         |                |               |                |                |                 |
|---|-------------------|--------------|-------------------------|-----------------|----------------|---------------|----------------|----------------|-----------------|
|   |                   | RANK:        | 9                       | OF              | 9              |               |                |                |                 |
| Department: State Treasurer's Office  |                   |              | -                       | Budget Unit     | 27480C         |               |                |                |                 |
| Division: Debt Offset Transfer  |                   |              |                         |                 |                |               |                |                |                 |
| DI Name: Debt Offset Transfer Increase  |                   | DI#1272001   |                         | HB Section      | 12.215         |               |                |                |                 |
| . DESCRIBE THE DETAILED ASSUMP  | TIONS USED TO     | O DERIVE T   | HE SPECIFIC             | REQUESTE        | AMOUNT. (      | How did you   | determine t    | hat the requ   | ested           |
| number of FTE were appropriate? From  |                   |              |                         |                 |                |               |                |                |                 |
| or automation considered? If based on   | -                 |              | lest tie to TA          | FP fiscal note  | ? If not, expl | ain why. De   | etail which po | ortions of the | e request       |
| re one-times and how those amounts  | were calculated   | 1.)          |                         |                 |                |               |                |                |                 |
| Read on projections, investment interes   | t for EV2E will o | waaad tha au | rrant appropri          | intion of \$200 | 000 An increa  | as to the De  | ht Offaat Tran | ofor oppropri  | ation is reques |
| Based on projections, investment interest<br>to insure the entire interest amount can |                   |              | irrent appropri         | ation of \$200, | 000. An increa | ise to the De | bi Oliset Tran | isier appropri | ation is reques |
|   |                   | GR.          |                         |                 |                |               |                |                |                 |
|   |                   |              |                         |                 |                |               |                |                |                 |
| . BREAK DOWN THE REQUEST BY BU  | Dept Req          | Dept Req     | DB CLASS, A<br>Dept Req | Dept Req        | Dept Req       | Dept Req      | Dept Req       | Dept Req       | Dept Req        |
|   | GR                | GR           | FED                     | FED             | OTHER          | OTHER         | TOTAL          | TOTAL          | One-Time        |
| Budget Object Class/Job Class   | DOLLARS           | FTE          | DOLLARS                 | FTE             | DOLLARS        | FTE           | DOLLARS        | FTE            | DOLLARS         |
| duger object olassioon olass  | DOLLANO           |              | DOLLANO                 |                 | DOLLANO        |               | 0              |                | DOLLAND         |
|   |                   |              |                         |                 |                |               | 0              | 0.0            |                 |
| otal PS   | 0                 | 0.0          | 0                       | 0.0             | 0              | 0.0           | 0              | 0.0            |                 |
|   |                   |              |                         |                 |                |               |                |                |                 |
|   |                   |              |                         |                 |                |               | 0              |                |                 |
|   |                   |              |                         |                 |                |               | 0              |                |                 |
|   |                   |              |                         |                 |                |               | 0              |                |                 |
| otal EE   | 0                 |              | 0                       |                 | 0              |               | 0              |                | 0               |
|   |                   |              |                         |                 |                |               | 0              |                |                 |
| Program Distributions   | 0                 |              | 0                       |                 | 0              |               | 0              |                | 0               |
|   | 0                 |              | 0                       |                 | 0              |               | 0              |                | 0               |
|   |                   |              |                         |                 | 50,000         |               | 50,000         |                |                 |
| ransfers  |                   |              |                         |                 |                |               |                |                |                 |
| Fransfers<br>Fotal TRF  | 0                 |              | 0                       |                 |                |               | 50.000         |                | 0               |
|   | 0                 |              | 0                       |                 | 50,000         |               | 50,000         |                | 0               |

| Department: State Treasurer's Office<br>Division: Debt Offset Transfer |                          |                      |                           | Budget Unit           | 27480C                      |                         |                             |                         |                                |
|--|--------------------------|----------------------|---------------------------|-----------------------|-----------------------------|-------------------------|-----------------------------|-------------------------|--------------------------------|
| Division: Debt Offset Transfer Increase                                |                          | DI#1272001           |                           | HB Section            | 12.215                      |                         |                             |                         |                                |
| Budget Object Class/Job Class  | Gov Rec<br>GR<br>DOLLARS | Gov Rec<br>GR<br>FTE | Gov Rec<br>FED<br>DOLLARS | Gov Rec<br>FED<br>FTE | Gov Rec<br>OTHER<br>DOLLARS | Gov Rec<br>OTHER<br>FTE | Gov Rec<br>TOTAL<br>DOLLARS | Gov Rec<br>TOTAL<br>FTE | Gov Rec<br>One-Time<br>DOLLARS |
|  |                          |                      |                           |                       |                             |                         | 0                           | 0.0                     |                                |
| Total PS   | 0                        | 0.0                  | 0                         | 0.0                   | 0                           | 0.0                     | 0                           | 0.0                     |                                |
|  |                          |                      |                           |                       |                             |                         | 0<br>0                      |                         |                                |
| Total EE   | 0                        |                      | 0                         |                       | 0                           |                         | 0<br>0<br><b>0</b>          |                         | 0                              |
| Program Distributions<br>Total PSD                                     | 0                        |                      | 0                         |                       | 0                           |                         | 0<br>0                      |                         | 0                              |
| Transfers<br>Total TRF   | 0                        |                      | 0                         |                       | 50,000<br><b>50,000</b>     |                         | 0                           |                         | 0                              |
| Grand Total  | 0                        | 0.0                  | 0                         | 0.0                   | 50,000                      | 0.0                     | 0                           | 0.0                     | 0                              |

### NEW DECISION ITEM RANK: 9 OF 9

|   |         |         |         |         |          | [        | DECISION ITE | EM DETAIL |
|---|---------|---------|---------|---------|----------|----------|--------------|-----------|
| Budget Unit                             | FY 2023 | FY 2023 | FY 2024 | FY 2024 | FY 2025  | FY 2025  | FY 2025      | FY 2025   |
| Decision Item                           | ACTUAL  | ACTUAL  | BUDGET  | BUDGET  | DEPT REQ | DEPT REQ | GOV REC      | GOV REC   |
| Budget Object Class                     | DOLLAR  | FTE     | DOLLAR  | FTE     | DOLLAR   | FTE      | DOLLAR       | FTE       |
| DEBT OFFSET TRANSFER                    |         |         |         |         |          |          |              |           |
| Debt Offset Transfer Increase - 1272001 |         |         |         |         |          |          |              |           |
| TRANSFERS OUT                           | 0       | 0.00    | 0       | 0.00    | 50,000   | 0.00     | 50,000       | 0.00      |
| TOTAL - TRF                             | 0       | 0.00    | 0       | 0.00    | 50,000   | 0.00     | 50,000       | 0.00      |
| GRAND TOTAL                             | \$0     | 0.00    | \$0     | 0.00    | \$50,000 | 0.00     | \$50,000     | 0.00      |
| GENERAL REVENUE                         | \$0     | 0.00    | \$0     | 0.00    | \$0      | 0.00     | \$0          | 0.00      |
| FEDERAL FUNDS                           | \$0     | 0.00    | \$0     | 0.00    | \$0      | 0.00     | \$0          | 0.00      |
| OTHER FUNDS                             | \$0     | 0.00    | \$0     | 0.00    | \$50,000 | 0.00     | \$50,000     | 0.00      |

# Core Biennial to General Revenue Transfer

| Department: Sta   | te Treasurer's O  | ffice           |                 |              | Budget Unit  | 27485C          |                |                 |            |              |
|-------------------|-------------------|-----------------|-----------------|--------------|--|-----------------|----------------|-----------------|------------|--------------|
| Division: Bienni  |                   |                 | fer             |              |  |                 |                |                 |            |              |
| Core              |                   |                 |                 |              | HB Section   | 12.220          |                |                 |            |              |
|                   |                   |                 |                 |              |  |                 |                |                 |            |              |
| 1. CORE FINAN     | CIAL SUMMARY      |                 |                 |              |  |                 |                |                 |            |              |
|                   |                   | Y 2025 Budg     | et Request      |              |  | FY 2025 (       | Governor's     | Recommend       | ation      |              |
|                   | GR                | Federal         | Other           | Total        |  | GR              | Federal        | Other           | Total      |              |
| PS                | 0                 | 0               | 0               | 0            | PS   | 0               | 0              | 0               | 0          |              |
| EE                | 0                 | 0               | 0               | 0            | EE   | 0               | 0              | 0               | 0          |              |
| PSD               | 0                 | 0               | 0               | 0            | PSD  | 0               | 0              | 0               | 0          |              |
| TRF               | 0                 | 0               | 3,000,000       | 3,000,000    | TRF  | 0               | 0              | 3,000,000       | 3,000,000  |              |
| Total             | 0                 | 0               | 3,000,000       | 3,000,000    | Total  | 0               | 0              | 3,000,000       | 3,000,000  |              |
|                   |                   |                 |                 |              | =  |                 |                |                 |            |              |
| FTE               | 0.00              | 0.00            | 0.00            | 0.00         | FTE  | 0.00            | 0.00           | 0.00            | 0.00       |              |
| Est. Fringe       | 0                 | 0               | 0               | 0            | Est. Fringe  | 0               | 0              | 0               | 0          |              |
| Note: Fringes bu  | dgeted in House I | Bill 5 except f | or certain frin | ges          | Note: Fringes  | budgeted in Hou | ise Bill 5 exc | ept for certain | n fringes  |              |
| budgeted directly | to MoDOT, Highw   | vay Patrol, ar  | nd Conservati   | on.          | budgeted direc   | tly to MoDOT, H | lighway Patro  | ol, and Conse   | rvation.   |              |
| Other Funds:      | Various           |                 |                 |              | Other Funds:   | Various         |                |                 |            |              |
| 2. CORE DESCR     | IPTION            |                 |                 |              |  |                 |                |                 |            |              |
| balance in each   | eligible fund and | transfer it to  | the General F   | Revenue Fund | scal year, the Office of the N<br>nple of funds that could be ir |                 |                |                 | unexpended | or available |
|                   |                   |                 |                 |              |  |                 |                |                 |            |              |
| 3. PROGRAM LI     | STING (list prog  | rams include    | ed in this co   | re funding)  |  |                 |                |                 |            |              |
|                   |                   |                 |                 |              |  |                 |                |                 |            |              |
|                   |                   |                 |                 |              |  |                 |                |                 |            |              |
|                   |                   |                 |                 |              |  |                 |                |                 |            |              |
|                   |                   |                 |                 |              |  |                 |                |                 | 128        | 8            |

| Division: Biennial to General Re  | evenue Trans      | rer               |                   |                        |              |                     |                 |
|-----------------------------------|-------------------|-------------------|-------------------|------------------------|--------------|---------------------|-----------------|
| Core                              |                   |                   |                   | I                      | HB Section 1 | 2.220               |                 |
| 4. FINANCIAL HISTORY              |                   |                   |                   |                        |              |                     |                 |
|                                   | FY 2021<br>Actual | FY 2022<br>Actual | FY 2023<br>Actual | FY 2024<br>Current Yr. |              | Actual Expenditures | (All Funds)     |
| Appropriation (All Funds)         | 2,000,000         | 3,000,000         | 3,000,000         | 3,000,000              |              |                     |                 |
| _ess Reverted (All Funds)         | 0                 | 0                 | 0                 | 0                      | 1,200,000    | 1.                  | 110,208         |
| _ess Restricted (All Funds)*      | 0                 | 0                 | 0                 | 0                      |              |                     |                 |
| Budget Authority (All Funds)      | 2,000,000         | 3,000,000         | 3,000,000         | 3,000,000              | 1,000,000    | /                   |                 |
| Actual Expenditures (All Funds)   | 0                 | 1,110,208         | 0                 | N/A                    | 800,000      | /                   |                 |
| Jnexpended (All Funds)            | 2,000,000         | 1,889,792         | 3,000,000         | N/A                    |              |                     | $\backslash$    |
|                                   |                   |                   |                   |                        | 600,000 —    | /                   |                 |
| Jnexpended, by Fund:              |                   |                   |                   |                        |              |                     | $\backslash$    |
| General Revenue                   | 0                 | 0                 | 0                 | N/A                    | 400,000      | /                   | <u>_</u>        |
| Federal                           | 0                 | 0                 | 0                 | N/A                    |              |                     | $\backslash$    |
| Other                             | 2,000,000         | 1,889,792         | 3,000,000         | N/A                    | 200,000      | /                   |                 |
|                                   |                   |                   |                   |                        | 0            | 0                   | 0               |
| Current Veer restricted emount is | on of             |                   |                   |                        | 0            | FY 2021             | FY 2022 FY 2023 |
| Current Year restricted amount is | as or             | _·                |                   |                        |              |                     |                 |

Restricted includes any Governor's expenditure restrictions which remained at the end of the fiscal year (when applicable).

#### NOTES:

\$1,000,000 supplemental increase to appropriation in FY 2020

#### STATE BIENNIAL TO GR TRANSFER

#### 5. CORE RECONCILIATION DETAIL

|                         | Budget |      |    |        |   |           |           |   |
|-------------------------|--------|------|----|--------|---|-----------|-----------|---|
|                         | Class  | FTE  | GR | Federa | I | Other     | Total     | E |
| TAFP AFTER VETOES       |        |      |    |        |   |           |           |   |
|                         | TRF    | 0.00 |    | )      | 0 | 3,000,000 | 3,000,000 | ) |
|                         | Total  | 0.00 |    | )      | 0 | 3,000,000 | 3,000,000 | ) |
| DEPARTMENT CORE REQUEST |        |      |    |        |   |           |           | _ |
|                         | TRF    | 0.00 |    | )      | 0 | 3,000,000 | 3,000,000 | ) |
|                         | Total  | 0.00 |    | )      | 0 | 3,000,000 | 3,000,000 | ) |
| GOVERNOR'S RECOMMENDED  | ORE    |      |    |        |   |           |           | _ |
|                         | TRF    | 0.00 |    | )      | 0 | 3,000,000 | 3,000,000 | ) |
|                         | Total  | 0.00 |    | )      | 0 | 3,000,000 | 3,000,000 | ) |

|                                |         |     |         |             |         |             | DEC      | ISION ITEM  | SUMMARY |
|--------------------------------|---------|-----|---------|-------------|---------|-------------|----------|-------------|---------|
| Budget Unit                    |         |     |         |             |         |             |          |             |         |
| Decision Item                  | FY 2023 |     | FY 2023 | FY 2024     | FY 2024 | FY 2025     | FY 2025  | FY 2025     | FY 2025 |
| Budget Object Summary          | ACTUAL  |     | ACTUAL  | BUDGET      | BUDGET  | DEPT REQ    | DEPT REQ | GOV REC     | GOV REC |
| Fund                           | DOLLAR  |     | FTE     | DOLLAR      | FTE     | DOLLAR      | FTE      | DOLLAR      | FTE     |
| BIENNIAL TO GR TRANSFER        |         |     |         |             |         |             |          |             |         |
| CORE                           |         |     |         |             |         |             |          |             |         |
| FUND TRANSFERS                 |         |     |         |             |         |             |          |             |         |
| UNCOMPENSATED CARE FUND        |         | 0   | 0.00    | 1,001,000   | 0.00    | 1,001,000   | 0.00     | 1,001,000   | 0.00    |
| HEALTH CARE TECHNOLOGY FUND    |         | 0   | 0.00    | 1,000       | 0.00    | 1,000       | 0.00     | 1,000       | 0.00    |
| DCI ADMINISTRATIVE             |         | 0   | 0.00    | 1,000       | 0.00    | 1,000       | 0.00     | 1,000       | 0.00    |
| SUP COURT PUBLICATION REVOLV   |         | 0   | 0.00    | 125,000     | 0.00    | 125,000     | 0.00     | 125,000     | 0.00    |
| LIVESTOCK SALES & MARKETS FEES |         | 0   | 0.00    | 1,000       | 0.00    | 1,000       | 0.00     | 1,000       | 0.00    |
| HEALTH SPA REGULATORY FUND     |         | 0   | 0.00    | 1,000       | 0.00    | 1,000       | 0.00     | 1,000       | 0.00    |
| DEPT OF REVENUE INFORMATION    |         | 0   | 0.00    | 575,000     | 0.00    | 575,000     | 0.00     | 575,000     | 0.00    |
| BOARD OF ACCOUNTANCY           |         | 0   | 0.00    | 58,000      | 0.00    | 58,000      | 0.00     | 58,000      | 0.00    |
| ANTITRUST REVOLVING            |         | 0   | 0.00    | 1,200,000   | 0.00    | 1,200,000   | 0.00     | 1,200,000   | 0.00    |
| HIGHWAY PATROL EXPENSE FUND    |         | 0   | 0.00    | 1,000       | 0.00    | 1,000       | 0.00     | 1,000       | 0.00    |
| STATE COURT ADMIN REVOLVING    |         | 0   | 0.00    | 10,000      | 0.00    | 10,000      | 0.00     | 10,000      | 0.00    |
| ACUPUNCTURIST                  |         | 0   | 0.00    | 5,000       | 0.00    | 5,000       | 0.00     | 5,000       | 0.00    |
| MINE INSPECTION                |         | 0   | 0.00    | 20,000      | 0.00    | 20,000      | 0.00     | 20,000      | 0.00    |
| TOBACCO CONTROL SPECIAL        |         | 0   | 0.00    | 1,000       | 0.00    | 1,000       | 0.00     | 1,000       | 0.00    |
| TOTAL - TRF                    |         | 0   | 0.00    | 3,000,000   | 0.00    | 3,000,000   | 0.00     | 3,000,000   | 0.00    |
| TOTAL                          |         | 0   | 0.00    | 3,000,000   | 0.00    | 3,000,000   | 0.00     | 3,000,000   | 0.00    |
| GRAND TOTAL                    |         | \$0 | 0.00    | \$3,000,000 | 0.00    | \$3,000,000 | 0.00     | \$3,000,000 | 0.00    |

# **DECISION ITEM DETAIL**

| Budget Unit             | FY 2023 | FY 2023 | FY 2024     | FY 2024 | FY 2025     | FY 2025  | FY 2025     | FY 2025 |
|-------------------------|---------|---------|-------------|---------|-------------|----------|-------------|---------|
| Decision Item           | ACTUAL  | ACTUAL  | BUDGET      | BUDGET  | DEPT REQ    | DEPT REQ | GOV REC     | GOV REC |
| Budget Object Class     | DOLLAR  | FTE     | DOLLAR      | FTE     | DOLLAR      | FTE      | DOLLAR      | FTE     |
| BIENNIAL TO GR TRANSFER |         |         |             |         |             |          |             |         |
| CORE                    |         |         |             |         |             |          |             |         |
| TRANSFERS OUT           | 0       | 0.00    | 3,000,000   | 0.00    | 3,000,000   | 0.00     | 3,000,000   | 0.00    |
| TOTAL - TRF             | 0       | 0.00    | 3,000,000   | 0.00    | 3,000,000   | 0.00     | 3,000,000   | 0.00    |
| GRAND TOTAL             | \$0     | 0.00    | \$3,000,000 | 0.00    | \$3,000,000 | 0.00     | \$3,000,000 | 0.00    |
| GENERAL REVENUE         | \$0     | 0.00    | \$0         | 0.00    | \$0         | 0.00     | \$0         | 0.00    |
| FEDERAL FUNDS           | \$0     | 0.00    | \$0         | 0.00    | \$0         | 0.00     | \$0         | 0.00    |
| OTHER FUNDS             | \$0     | 0.00    | \$3,000,000 | 0.00    | \$3,000,000 | 0.00     | \$3,000,000 | 0.00    |



| Department: State                        |                     |                      |                      |                 | Budget Unit                | 27470C               |                  |                       |             |
|--|---------------------|----------------------|----------------------|-----------------|----------------------------|----------------------|------------------|-----------------------|-------------|
| Division: State Pu                       | ublic School Tra    | nsfer                |                      |                 |                            |                      |                  |                       |             |
| Core                                     |                     |                      |                      |                 | HB Section                 | 12.225               |                  |                       |             |
| I. CORE FINANC                           | IAL SUMMARY         |                      |                      |                 |                            |                      |                  |                       |             |
|  | FY                  | 2025 Budg            | et Request           |                 |                            | FY 2025              | Governor's       | Recommend             | ation       |
|  | GR                  | Federal              | Other                | Total           |                            | GR                   | Federal          | Other                 | Total       |
| °S .                                     | 0                   | 0                    | 0                    | 0               | PS –                       | 0                    | 0                | 0                     | 0           |
| EE                                       | 0                   | 0                    | 0                    | 0               | EE                         | 0                    | 0                | 0                     | 0           |
| PSD                                      | 0                   | 0                    | 0                    | 0               | PSD                        | 0                    | 0                | 0                     | 0           |
| TRF                                      | 0                   | 0                    | 5,000,000            | 5,000,000       | TRF                        | 0                    | 0                | 5,000,000             | 5,000,000   |
| Fotal                                    | 0                   | 0                    | 5,000,000            | 5,000,000       | Total                      | 0                    | 0                | 5,000,000             | 5,000,000   |
| TE                                       | 0.00                | 0.00                 | 0.00                 | 0.00            | FTE                        | 0.00                 | 0.00             | 0.00                  | 0.00        |
| Fat Frimma                               |                     | 0                    | 0                    |                 | Fat Fringe                 |                      | 0                |                       |             |
| E <b>st. Fringe</b><br>Note: Fringes bud | 0                   | 0<br>VIII E ovoort f | 0<br>or cortain frin | 0               | Est. Fringe                | 0<br>budgeted in Hou | 0<br>Dill 5 over | 0                     | 0           |
| oudgeted directly t                      |                     |                      |                      |                 | -                          | ctly to MoDOT, F     |                  | •                     | -           |
|  |                     | ay Fali Ol, al       | iu conservau         | 011.            | budgeted unet              |                      | iigiiway Fali    |                       | i valion.   |
| Other Funds:                             | Abandoned Fund      | (0863)               |                      |                 | Other Funds:               | Abandoned Fu         | nd (0863)        |                       |             |
| 2. CORE DESCRII                          |                     |                      |                      |                 |                            |                      |                  |                       |             |
|  |                     |                      |                      |                 |                            |                      |                  |                       |             |
| Pursuant to Sect                         | ion 470.020, RSN    | lo, an amou          | nt equal to fiv      | e percent of th | e annual amount transferre | ed to the Genera     | l Revenue Fu     | und from the <i>l</i> | Abandoned F |
| Account, shall be                        | e transferred to th | e State Publ         | ic School Fun        | ıd.             |                            |                      |                  |                       |             |
|  |                     |                      |                      |                 |                            |                      |                  |                       |             |
|  |                     |                      |                      |                 |                            |                      |                  |                       |             |
|  |                     |                      |                      |                 |                            |                      |                  |                       |             |
|  |                     |                      |                      |                 |                            |                      |                  |                       |             |
|  |                     |                      |                      |                 |                            |                      |                  |                       |             |
|  |                     |                      |                      |                 |                            |                      |                  |                       |             |
| 3. PROGRAM LIS                           | TING (list progr    | ams include          | ed in this cor       | re funding)     |                            |                      |                  |                       |             |
|  |                     |                      |                      |                 |                            |                      |                  |                       |             |
|  |                     |                      |                      |                 |                            |                      |                  |                       |             |
|  |                     |                      |                      |                 |                            |                      |                  |                       |             |
|  |                     |                      |                      |                 |                            |                      |                  |                       |             |

| <b>1 FY 202</b><br><b>I Actua</b><br>00 3,000,0<br>0 | Actual                               | FY 2024<br>Current Yr.  | HB Section1   | 2.225   |   |   |
|--|--------------------------------------|---|---|---|---|---|
| Actua           00         3,000,0                   | Actual                               | FY 2024   | HB Section 1  |   |   |   |
| Actua           00         3,000,0                   | Actual                               |   |   | Actual Exper  |   |   |
| Actua           00         3,000,0                   | Actual                               |   |   | Actual Exper  |   |   |
|  |                                      | Sufferit II.  |   |   | nditures (All Funds)  |   |
| 0  | 0 3,000,000                          | 5,000,000   |   |   |   |   |
| 0  | 0 0                                  | 0   | 3,000,000   |   | 2,73 <u>6,</u> 208  |   |
| 0  | 0 0                                  | 0   |   |   |   | 2,591,283   |
| 00 3,000,0   | 00 3,000,000                         | 5,000,000   | 2,500,000   | 2,284,477   | /   |   |
| 77 2,736,2   | 08 2,591,283                         | N/A   | 2,000,000   |   |   |   |
|  |                                      |   |   |   |   |   |
| · · · ·  | <u> </u>                             |   | 1,500,000   |   |   |   |
|  |                                      |   |   |   |   |   |
| 0  | 0 0                                  | N/A   | 1,000,000   |   |   |   |
| 0  | 0 0                                  | N/A   |   |   |   |   |
| 23 263,7   | 92 408,717                           | N/A   | 500,000   |   |   |   |
|  |                                      |   | 0   | FY 2021   | FY 2022   | FY 2023   |
| 4<br>5<br>5  | 477 2,736,20<br>523 263,79<br>0<br>0 | 477         2,736,208         2,591,283           523         263,792         408,717           0         0         0           0         0         0           523         263,792         408,717           0         0         0           523         263,792         408,717 | 477         2,736,208         2,591,283         N/A           523         263,792         408,717         N/A           0         0         0         N/A           0         0         0         N/A           523         263,792         408,717         N/A           0         0         0         N/A           523         263,792         408,717         N/A | 477       2,736,208       2,591,283       N/A         523       263,792       408,717       N/A         0       0       0       N/A         0       0       0       N/A         1,500,000       1,500,000       1,500,000         523       263,792       408,717       N/A         523       263,792       408,717       N/A         0       0       0       N/A         523       263,792       408,717       N/A         0       0       0       0 | 477       2,736,208       2,591,283       N/A         523       263,792       408,717       N/A         0       0       0       N/A         1,500,000       1,500,000       1,500,000         1,500,000       0       1,000,000         0       0       0       N/A         0       0       0       N/A         523       263,792       408,717       N/A         523       263,792       408,717       N/A         0       EX 2021       0 | 477       2,736,208       2,591,283       N/A         523       263,792       408,717       N/A         0       0       0       N/A         1,500,000       1,500,000       1,500,000         1,500,000       1,000,000       1,000,000         523       263,792       408,717       N/A         0       0       N/A       500,000         1,500,000       1,000,000       1,000,000         0       0       N/A         523       263,792       408,717       N/A         0 |

### STATE

STATE PUBLIC SCHOOL TRANSFER

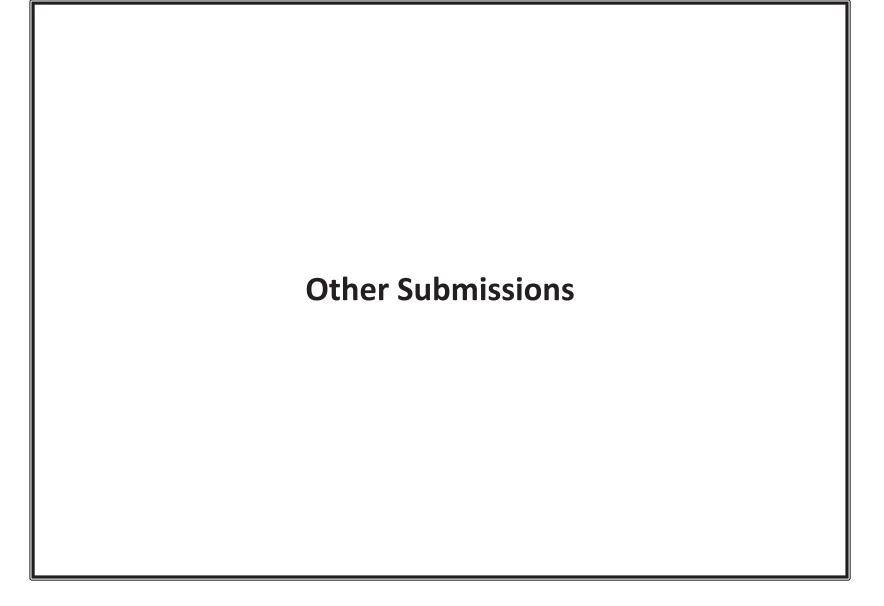
#### 5. CORE RECONCILIATION DETAIL

| Budget<br>Class         GR         Federal         Other         Total         I           TAFP AFTER VETOES         TRF         0.00         0         0         5,000,000         5,000,000           Total         0.00         0         0         5,000,000         5,000,000 |  |  |  |  |  |  |  |  |
|--|--|--|--|--|--|--|--|--|
| TRF         0.00         0         5,000,000         5,000,000   |  |  |  |  |  |  |  |  |
|  |  |  |  |  |  |  |  |  |
| Total         0.00         0         5,000,000         5,000,000   |  |  |  |  |  |  |  |  |
|  |  |  |  |  |  |  |  |  |
| DEPARTMENT CORE REQUEST  |  |  |  |  |  |  |  |  |
| TRF 0.00 0 0 5,000,000 5,000,000   |  |  |  |  |  |  |  |  |
| Total         0.00         0         5,000,000         5,000,000   |  |  |  |  |  |  |  |  |
| GOVERNOR'S RECOMMENDED CORE  |  |  |  |  |  |  |  |  |
| TRF 0.00 0 0 5,000,000 5,000,000   |  |  |  |  |  |  |  |  |
| Total         0.00         0         5,000,000         5,000,000   |  |  |  |  |  |  |  |  |

|                              |             |         |             |         |             | DEC      | ISION ITEM  | SUMMAR  |
|------------------------------|-------------|---------|-------------|---------|-------------|----------|-------------|---------|
| Budget Unit                  |             |         |             |         |             |          |             |         |
| Decision Item                | FY 2023     | FY 2023 | FY 2024     | FY 2024 | FY 2025     | FY 2025  | FY 2025     | FY 2025 |
| Budget Object Summary        | ACTUAL      | ACTUAL  | BUDGET      | BUDGET  | DEPT REQ    | DEPT REQ | GOV REC     | GOV REC |
| Fund                         | DOLLAR      | FTE     | DOLLAR      | FTE     | DOLLAR      | FTE      | DOLLAR      | FTE     |
| STATE PUBLIC SCHOOL TRANSFER |             |         |             |         |             |          |             |         |
| CORE                         |             |         |             |         |             |          |             |         |
| FUND TRANSFERS               |             |         |             |         |             |          |             |         |
| ABANDONED FUND ACCOUNT       | 2,591,283   | 0.00    | 5,000,000   | 0.00    | 5,000,000   | 0.00     | 5,000,000   | 0.00    |
| TOTAL - TRF                  | 2,591,283   | 0.00    | 5,000,000   | 0.00    | 5,000,000   | 0.00     | 5,000,000   | 0.00    |
| TOTAL                        | 2,591,283   | 0.00    | 5,000,000   | 0.00    | 5,000,000   | 0.00     | 5,000,000   | 0.00    |
| GRAND TOTAL                  | \$2,591,283 | 0.00    | \$5,000,000 | 0.00    | \$5,000,000 | 0.00     | \$5,000,000 | 0.00    |

# **DECISION ITEM DETAIL**

| Budget Unit<br>Decision Item | FY 2023<br>ACTUAL | FY 2023<br>ACTUAL | FY 2024<br>BUDGET | FY 2024<br>BUDGET | FY 2025<br>DEPT REQ | FY 2025<br>DEPT REQ | FY 2025<br>GOV REC | FY 2025<br>GOV REC |  |
|------------------------------|-------------------|-------------------|-------------------|-------------------|---------------------|---------------------|--------------------|--------------------|--|
| Budget Object Class          | DOLLAR            | FTE               | DOLLAR            | FTE               | DOLLAR              | FTE                 | DOLLAR             | FTE                |  |
| STATE PUBLIC SCHOOL TRANSFER |                   |                   |                   |                   |                     |                     |                    |                    |  |
| CORE                         |                   |                   |                   |                   |                     |                     |                    |                    |  |
| TRANSFERS OUT                | 2,591,283         | 0.00              | 5,000,000         | 0.00              | 5,000,000           | 0.00                | 5,000,000          | 0.00               |  |
| TOTAL - TRF                  | 2,591,283         | 0.00              | 5,000,000         | 0.00              | 5,000,000           | 0.00                | 5,000,000          | 0.00               |  |
| GRAND TOTAL                  | \$2,591,283       | 0.00              | \$5,000,000       | 0.00              | \$5,000,000         | 0.00                | \$5,000,000        | 0.00               |  |
| GENERAL REVENUE              | \$0               | 0.00              | \$0               | 0.00              | \$0                 | 0.00                | \$0                | 0.00               |  |
| FEDERAL FUNDS                | \$0               | 0.00              | \$0               | 0.00              | \$0                 | 0.00                | \$0                | 0.00               |  |
| OTHER FUNDS                  | \$2,591,283       | 0.00              | \$5,000,000       | 0.00              | \$5,000,000         | 0.00                | \$5,000,000        | 0.00               |  |



| DEPAR  | MENT   | State Treasurer's Office |      |              |                         |             |               |           |
|--------|--------|--------------------------|------|--------------|-------------------------|-------------|---------------|-----------|
|        |        |                          |      |              |                         | AMOUNT      | FLEX          | BILITY    |
| цв     | Annion | APPROP NAME              | EUND | FUND<br>TYPE | FLEX TYPE               | FY 25       | FY 24<br>TAFP | FY 25     |
| HB     | Approp |                          | FUND |              |                         | Requested   |               | Requested |
| 12.185 |        | STATE TREASURER PS-0164  | 0164 |              | FLEX BETWEEN PS AND E&E | \$2,395,825 | 100%          | 100%      |
| 12.185 | 0845   | STATE TREASURER E&E-0164 | 0164 | OTHER        | FLEX BETWEEN PS AND E&E | \$706,202   | 100%          | 100%      |
| 12.185 | 3011   | MESAP PS-0278            | 0278 | OTHER        | FLEX BETWEEN PS AND E&E | \$221,611   | 100%          | 100%      |
| 12.185 | 3014   | MESAP EE-0278            | 0278 | OTHER        | FLEX BETWEEN PS AND E&E | \$809,025   | 100%          | 100%      |
| 12.185 | 0843   | STATE TREASURER PS-0515  | 0515 | OTHER        | FLEX BETWEEN PS AND E&E | \$15,340    | 100%          | 100%      |
| 12.185 | 2212   | STATE TREASURER E&E-0515 | 0515 | OTHER        | FLEX BETWEEN PS AND E&E | \$100,000   | 100%          | 100%      |
| 12.185 | 0870   | STATE TREASURER PS-0863  | 0863 | OTHER        | FLEX BETWEEN PS AND E&E | \$880,050   | 100%          | 100%      |
| 12.185 | 0872   | STATE TREASURER E&E-0863 | 0863 | OTHER        | FLEX BETWEEN PS AND E&E | \$123,600   | 100%          | 100%      |
|        |        |                          |      |              |                         |             |               |           |
|        |        |                          |      |              |                         |             |               |           |
|        |        |                          |      |              |                         |             |               |           |
|        |        |                          |      |              |                         |             |               |           |

# STATE OF MISSOURI FUND FINANCIAL SUMMARY

DEPARTMENT:State Treasurer's OfficeFUND NAME:State Treasurer's Office General Operating FundFUND NUMBER:0164

|  |                                | Federal Fund                  | . –                           |                                       |                                  |  |  |
|--|--------------------------------|-------------------------------|-------------------------------|---------------------------------------|----------------------------------|--|--|
| X Statutory <u>30.605, RSMo</u>  |                                | Administratively Create       | ed                            | Subject To Biennial S                 | Sweep                            |  |  |
| Constitutional   | X                              | Interest Deposited To I       | Fund                          | X Subject to Other Sweeps (see Notes) |                                  |  |  |
| FUND OPERATIONS  | FY 2023<br>ADJUSTED<br>APPROP  | FY 2023<br>ACTUAL<br>SPENDING | FY 2024<br>ADJUSTED<br>APPROP | FY 2025<br>REQUESTED                  | FY 2025<br>GOVERNOR<br>RECOMMEND |  |  |
| BEGINNING CASH BALANCE<br>RECEIPTS:  | 2,860,362                      | 2,860,362                     | 2,460,958                     | 2,378,953                             | 2,378,953                        |  |  |
| REVENUE (Cash Basis: July 1 - June 30)<br>TRANSFERS IN                     | 3,043,871<br>0                 | 3,043,871<br>0                | 4,675,262<br>0                | 5,017,148<br>0                        | 5,017,148<br>0                   |  |  |
| TOTAL RECEIPTS   | 3,043,871                      | 3,043,871                     | 4,675,262                     | 5,017,148                             | 5,017,148                        |  |  |
| TOTAL RESOURCES AVAILABLE  | 5,904,233                      | 5,904,233                     | 7,136,220                     | 7,396,101                             | 7,396,101                        |  |  |
| APPROPRIATIONS (INCLUDES REAPPROF<br>OPERATING APPROPS<br>TRANSFER APPROPS | PS):<br>3,216,659<br>1,103,890 | 2,437,029<br>1,006,246        | 3,376,776<br>1,380,491        | 3,376,776<br>1,380,491                | 0                                |  |  |
| CAPITAL IMPROVEMENTS APPROPS   | 1,105,890                      | 1,000,240                     | 1,360,491                     | 1,360,491                             | 0                                |  |  |
| TOTAL APPROPRIATIONS   | 4,320,549                      | 3,443,275                     | 4,757,267                     | 4,757,267                             | 0                                |  |  |
| BUDGET BALANCE   | 1,583,684                      | 2,460,958                     | 2,378,953                     | 2,638,834                             | 7,396,101                        |  |  |
| UNEXPENDED APPROPRIATION *<br>OTHER ADJUSTMENTS<br>ENDING CASH BALANCE     | 877,274<br>0<br>2,460,958      | 0<br>0<br>2,460,958           | 0<br>0<br>2,378,953           | 0<br>0<br>2,638,834                   | 0<br>0<br>7,396,101              |  |  |
| FUND OBLIGATIONS   |                                |                               |                               |                                       |                                  |  |  |
| ENDING CASH BALANCE<br>OTHER OBLIGATIONS                                   | 2,460,958                      | 2,460,958                     | 2,378,953                     | 2,638,834                             | 7,396,101                        |  |  |
| OUTSTANDING PROJECTS   | 0                              | 0                             | 0                             | 0                                     | 0                                |  |  |
| CASH FLOW NEEDS  | 0                              | 0                             | 0                             | 0                                     | 0                                |  |  |
| TOTAL OTHER OBLIGATIONS  | 0                              | 0                             | 0                             | 0                                     | 0                                |  |  |
| UNOBLIGATED CASH BALANCE   | 2,460,958                      | 2,460,958                     | 2,378,953                     | 2,638,834                             | 7,396,101                        |  |  |
|  |                                |                               |                               |                                       | 141                              |  |  |

DEPARTMENT:State Treasurer's OfficeFUND NAME:State Treasurer's Office General Operating FundFUND NUMBER:0164

**REVENUE SOURCE:** The source of revenue for this fund is the retainage of interest earnings as authorized by Section 30.605, RSMo.

**FUND PURPOSE:** This fund is used for the general operations of the Office of the State Treasurer excluding the Unclaimed Property Division (separately funded through the Abandoned Fund 0863). The salaries and fringe benefits for employees performing investment, cash management and administrative

**EXPLANATION OF UNEXPENDED APPROPRIATION AMOUNT:** The Treasurer's Office strives to keep unexpended appropriations low however, the current unexpended appropriation is needed to maintain the option to pay directly for banking services. Directly paying for banking services is something that has not been done yet.

**EXPLANATION OF OTHER ADJUSTMENTS:** This fund has no other adjustments

**EXPLANATION OF OUTSTANDING PROJECTS:** The State Treasurer's Office has several in-house systems that require routine maintenance from inhouse staff. These systems are sufficiently aged that updating of the systems and the source code are necessary to keep them functioning properly. The State Treasurer's Office plans to update these systems as resources and funding are available with both in-house and external programming staff.

**EXPLANATION OF CASH FLOW NEEDS:** Because interest receipts can fluctuate greatly month-to-month based on the state's overall cash flow, the State Treasurer's Office manages the cash flow needs of this fund by striving to maintain a fund cash balance of half a fiscal year's budgeted expenditures. This is accomplished by reviewing the interest retainage calculations on a monthly basis and adjusting them as needed.

**OTHER NOTES:** Notwithstanding the provisions of Section 33.080, RSMo moneys in the State Treasurer's general operations fund shall not lapse to the general revenue fund at the end of the biennium unless and only to the extent to which the amount in the fund exceeds the annual appropriations from the fund for the current fiscal year.

| DEPARTMENT: State Treasurer's Office<br>FUND NAME: Abandoned Fund<br>FUND NUMBER: 0863   |  |  |   |   |                                  |  |
|--|--|--|---|---|----------------------------------|--|
| FOND NOMBER. 0003  | Г  | Federal Fund                                 |   |   |                                  |  |
| X Statutory Chapter 447, RSMo  | -  | Administratively Create                      | be  | Subject To Biennial S                         | Sween                            |  |
| Constitutional   | _  |  |   |   |                                  |  |
| FUND OPERATIONS  | FY 2023<br>ADJUSTED<br>APPROP                        | FY 2023<br>ACTUAL<br>SPENDING                | FY 2024<br>ADJUSTED<br>APPROP                 | FY 2025<br>REQUESTED                          | FY 2025<br>GOVERNOR<br>RECOMMEND |  |
| BEGINNING CASH BALANCE   | 39,352,919   | 39,352,919                                   | 62,114,644                                    | 32,330,689                                    | 32,330,689                       |  |
| RECEIPTS:<br>REVENUE (Cash Basis: July 1 - June 30)<br>TRANSFERS IN  | 147,080,983<br>0                                     | 147,080,983<br>0                             | 144,400,275<br>0                              | 144,400,275<br>0                              | 144,400,275                      |  |
| TOTAL RECEIPTS   | 147,080,983  | 147,080,983                                  | 144,400,275                                   | 144,400,275                                   | 144,400,275                      |  |
| TOTAL RESOURCES AVAILABLE  | 186,433,902  | 186,433,902                                  | 206,514,919                                   | 176,730,964                                   | 176,730,964                      |  |
| APPROPRIATIONS (INCLUDES REAPPROF<br>OPERATING APPROPS<br>TRANSFER APPROPS<br>CAPITAL IMPROVEMENTS APPROPS<br>TOTAL APPROPRIATIONS | PS):<br>60,332,561<br>71,532,683<br>0<br>131,865,244 | 54,656,406<br>69,662,852<br>0<br>124,319,258 | 60,373,657<br>113,810,573<br>0<br>174,184,230 | 58,880,050<br>113,810,573<br>0<br>172,690,623 | 0<br>0<br>0<br>0                 |  |
| BUDGET BALANCE   | 54,568,658   | 62,114,644                                   | 32,330,689                                    | 4,040,341                                     | 176,730,964                      |  |
| UNEXPENDED APPROPRIATION *<br>OTHER ADJUSTMENTS<br>ENDING CASH BALANCE   | 7,545,986<br>0<br>62,114,644                         | 0<br>0<br>62,114,644                         | 0<br>0<br>32,330,689                          | 0<br>0<br>4,040,341                           | 0<br>0<br>176,730,964            |  |
| FUND OBLIGATIONS   |  |  |   |   |                                  |  |
| ENDING CASH BALANCE<br>OTHER OBLIGATIONS   | 62,114,644   | 62,114,644                                   | 32,330,689                                    | 4,040,341                                     | 176,730,964                      |  |
| OUTSTANDING PROJECTS   | 0  | 0  | 0   | 0   | 0                                |  |
| CASH FLOW NEEDS  | 0  | 0  | 0   | 0   | 0                                |  |
| TOTAL OTHER OBLIGATIONS  | 0  | 0  | 0   | 0   | 0                                |  |
| UNOBLIGATED CASH BALANCE   | 62,114,644   | 62,114,644                                   | 32,330,689                                    | 4,040,341                                     | <b>176,730,964</b><br>143        |  |

DEPARTMENT: State Treasurer's Office FUND NAME: Abandoned Fund FUND NUMBER: 0863

**REVENUE SOURCE:** The source of revenue for this fund is abandoned property remitted to the State Treasurer's Office by the holder.

**FUND PURPOSE:** This fund contains amounts remitted by holders to the state as Unclaimed Property. The fund is used to pay owner claims, and also enables the State Treasurer's Office (STO) to fulfill its advertising requirements for unclaimed property. The STO must mail notices, advertise in newspapers and utilize outreach programs (i.e. radio, television, internet website, booths at public events and other proactive activities) in an attempt to locate owners. The STO must conduct an auction of items received that need to be liquidated and pay out claims to the rightful owners of the unclaimed property. The fund pays for salaries and fringe benefits of the Unclaimed Property Division staff and related expense and equipment costs effective FY2006.

**EXPLANATION OF UNEXPENDED APPROPRIATION AMOUNT:** Unexpended personal service dollars are the result of occasional staff turnover resulting in the division not being fully staffed for the entire fiscal year. Unexpended advertising and auction dollars are the result of cost savings achieved by competitive bidding.

**EXPLANATION OF OTHER ADJUSTMENTS:** This fund has no other adjustments.

**EXPLANATION OF OUTSTANDING PROJECTS:** This fund has no outstanding projects.

**EXPLANATION OF CASH FLOW NEEDS:** The Abandoned Fund's cash flow needs are to ensure sufficient cash balances to pay claims for unclaimed property. The State Treasurer's Office does possess appropriation authority to transfer funds from the General Revenue Fund should the cash balance in the Abandoned Fund become insufficient to pay claims.

**OTHER NOTES:** At any time when the balance of the account exceeds one-twelfth of the previous fiscal year's total disbursement from the abandoned property fund, the Treasurer may, and at least once every fiscal year shall, transfer to the general revenue of the State of Missouri the balance of the abandoned fund account which exceeds one-twelfth of the previous fiscal year's total disbursement from the abandoned property fund, and notwithstanding the provisions of Section 33.080,

DEPARTMENT: State Treasurer's Office

| FUND NAME: MO Empowerment Schol<br>FUND NUMBER: 0278                | arship                        |                               |                                     |                       |                                  |
|---|-------------------------------|-------------------------------|-------------------------------------|-----------------------|----------------------------------|
| TOND NOMBER. 0270   | Г                             | Federal Fund                  |                                     |                       |                                  |
| X Statutory 135.716 RSMo  |                               | Administratively Create       | ed                                  | Subject To Biennial S | Sweep                            |
| Constitutional  | Interest Deposited To Fund    |                               | Subject to Other Sweeps (see Notes) |                       |                                  |
| FUND OPERATIONS   | FY 2023<br>ADJUSTED<br>APPROP | FY 2023<br>ACTUAL<br>SPENDING | FY 2024<br>ADJUSTED<br>APPROP       | FY 2025<br>REQUESTED  | FY 2025<br>GOVERNOR<br>RECOMMEND |
| BEGINNING CASH BALANCE  | 958,875                       | 958,875                       | 852,246                             | 712,116               | 712,116                          |
| RECEIPTS:<br>REVENUE (Cash Basis: July 1 - June 30)<br>TRANSFERS IN | 439,122<br>0                  | 439,122<br>0                  | 1,021,318<br>0                      | 1,032,364<br>0        | 1,032,364<br>0                   |
| TOTAL RECEIPTS  | 439,122                       | 439,122                       | 1,021,318                           | 1,032,364             | 1,032,364                        |
| TOTAL RESOURCES AVAILABLE   | 1,397,997                     | 1,397,997                     | 1,873,565                           | 1,744,480             | 1,744,480                        |
| APPROPRIATIONS (INCLUDES REAPPROP                                   | PS):                          |                               |                                     |                       |                                  |
| OPERATING APPROPS   | 1,020,290                     | 490,236                       | 1,030,636                           | 1,030,636             | 0                                |
| TRANSFER APPROPS  | 167,057                       | 55,515                        | 130,813                             | 130,813               | 0                                |
| CAPITAL IMPROVEMENTS APPROPS  | 0                             | 0                             | 0                                   | 0                     | 0                                |
| TOTAL APPROPRIATIONS  | 1,187,347                     | 545,751                       | 1,161,449                           | 1,161,449             | 0                                |
| BUDGET BALANCE  | 210,650                       | 852,246                       | 712,116                             | 583,031               | 1,744,480                        |
| UNEXPENDED APPROPRIATION *  | 641,596                       | 0                             | 0                                   | 0                     | 0                                |
| OTHER ADJUSTMENTS   | 0                             | 0                             | 0                                   | 0                     | 0                                |
| ENDING CASH BALANCE   | 852,246                       | 852,246                       | 712,116                             | 583,031               | 1,744,480                        |
| FUND OBLIGATIONS  |                               |                               |                                     |                       |                                  |
| ENDING CASH BALANCE<br>OTHER OBLIGATIONS                            | 852,246                       | 852,246                       | 712,116                             | 583,031               | 1,744,480                        |
| OUTSTANDING PROJECTS  | 0                             | 0                             | 0                                   | 0                     | 0                                |
| CASH FLOW NEEDS   | 0                             | 0                             | 0                                   | 0                     | 0                                |
| TOTAL OTHER OBLIGATIONS   | 0                             | 0                             | 0                                   | 0                     | 0                                |
| UNOBLIGATED CASH BALANCE  | 852,246                       | 852,246                       | 712,116                             | 583,031               | 1,744,480                        |
|   |                               |                               |                                     |                       | 145                              |

DEPARTMENT:State Treasurer's OfficeFUND NAME:MO Empowerment ScholarshipFUND NUMBER:0278

**REVENUE SOURCE:** Moneys collected as a part of the Missouri Empowerment Scholarship Accounts Program.

**FUND PURPOSE**: The Missouri Empowerment Scholarship Accounts Fund was created with the passage of HB 349 and SB 86; this bill creates the "Missouri Empowerment Scholarship Accounts Program" and specifies that any taxpayer may claim a tax credit, not to exceed 50% of the taxpayer's state tax liability, for any qualifying contribution to an educational assistance organization. 2% of total qualifying contributions received by each educational assistance organization per calendar year shall be deposited in the MESAP Fund to be used by the State Treasurer for marketing and administrative expenses

**EXPLANATION OF UNEXPENDED APPROPRIATION AMOUNT:** Program is still new and is in the process of growing and expanding. FY23 was the first year that program funds were in use.

**EXPLANATION OF OTHER ADJUSTMENTS: N/A** 

EXPLANATION OF OUTSTANDING PROJECTS: N/A

EXPLANATION OF CASH FLOW NEEDS: N/A

OTHER NOTES: N/A

| DEPARTMENT:State Treasurer's OfficeFUND NAME:Central Check MailFUND NUMBER:0515                            |                               |                               |                               |                                       |                                  |
|--|-------------------------------|-------------------------------|-------------------------------|---------------------------------------|----------------------------------|
|  | Γ                             | Federal Fund                  |                               |                                       |                                  |
| X Statutory 30.245, RSMo   |                               | Administratively Create       | ed                            | Subject To Biennial S                 | weep                             |
| Constitutional   |                               |                               | F                             | X Subject to Other Sweeps (see Notes) |                                  |
| FUND OPERATIONS  | FY 2023<br>ADJUSTED<br>APPROP | FY 2023<br>ACTUAL<br>SPENDING | FY 2024<br>ADJUSTED<br>APPROP | FY 2025<br>REQUESTED                  | FY 2025<br>GOVERNOR<br>RECOMMEND |
| BEGINNING CASH BALANCE   | 11,274                        | 11,274                        | 10,970                        | 11,157                                | 11,157                           |
| RECEIPTS:  | 11,214                        | 11,274                        | 10,070                        | 11,107                                | 11,107                           |
| REVENUE (Cash Basis: July 1 - June 30)   | 73,400                        | 73,400                        | 127,000                       | 129,000                               | 129,000                          |
| TRANSFERS IN   | 0                             | 0                             | 0                             | 0                                     | 0                                |
| TOTAL RECEIPTS   | 73,400                        | 73,400                        | 127,000                       | 129,000                               | 129,000                          |
| TOTAL RESOURCES AVAILABLE  | 84,674                        | 84,674                        | 137,970                       | 140,157                               | 140,157                          |
| APPROPRIATIONS (INCLUDES REAPPROP<br>OPERATING APPROPS<br>TRANSFER APPROPS<br>CAPITAL IMPROVEMENTS APPROPS | 114,624<br>6,348<br>0         | 62,678<br>11,026<br>0         | 115,340<br>11,473<br>0        | 115,340<br>11,473<br>0                | 0<br>0<br>0                      |
| TOTAL APPROPRIATIONS   | 120,972                       | 73,704                        | 126,813                       | 126,813                               | 0                                |
| BUDGET BALANCE   | (36,298)                      | 10,970                        | 11,157                        | 13,344                                | 140,157                          |
| UNEXPENDED APPROPRIATION *   | 47,268                        | 0                             | 0                             | 0                                     | 0                                |
| OTHER ADJUSTMENTS  | 0                             | 0                             | 0                             | 0                                     | 0                                |
| ENDING CASH BALANCE  | 10,970                        | 10,970                        | 11,157                        | 13,344                                | 140,157                          |
| FUND OBLIGATIONS   |                               |                               |                               |                                       |                                  |
| ENDING CASH BALANCE<br>OTHER OBLIGATIONS   | 10,970                        | 10,970                        | 11,157                        | 13,344                                | 140,157                          |
| OUTSTANDING PROJECTS   | 0                             | 0                             | 0                             | 0                                     | 0                                |
| CASH FLOW NEEDS  | 0                             | 0                             | 0                             | 0                                     | 0                                |
| TOTAL OTHER OBLIGATIONS  | 0                             | 0                             | 0                             | 0                                     | 0                                |
| UNOBLIGATED CASH BALANCE   | 10,970                        | 10,970                        | 11,157                        | 13,344                                | 140,157                          |

DEPARTMENT: State Treasurer's Office FUND NAME: Central Check Mail FUND NUMBER: 0515

**REVENUE SOURCE:** The source of revenue for this fund is interagency billings to the agencies utilizing the central check mailing service. Agencies are billed based on the number of payments they process through the service.

**FUND PURPOSE:** This fund is used for the central disbursement of checks for other agencies. The fund also assists in increasing efficiency and reduces costs statewide.

**EXPLANATION OF UNEXPENDED APPROPRIATION AMOUNT:** Actual expenditures are based on the level of usage by state agencies. That usage is out of the control of the State Treasurer's Office, and the fund has lapsed a portion of its expense and equipment appropriation in recent years.

**EXPLANATION OF OTHER ADJUSTMENTS:** This fund has no other adjustments.

**EXPLANATION OF OUTSTANDING PROJECTS:** This fund has no outstanding projects.

**EXPLANATION OF CASH FLOW NEEDS:** The fund needs a sufficient cash balance at any given time to purchase postage when needed, pay necessary repairs on the mail handling equipment, and cover half of the salary and fringe benefits of the staff person assigned to the central check mailing service. Billing has been shifted from quarterly to monthly to assist in better matching cash inflows to outflows.

**OTHER NOTES:** Any unencumbered balance in excess of fifty thousand dollars remaining at the end of each fiscal year shall revert to the general revenue fund.

DEPARTMENT: State Treasurer's Office

| TOTAL RECEIPTS         1,591         1,591         8,000         9,000  | FUND NAME: Treasurer's Information F | und                        |                          |          |                                       |          |
|---|--------------------------------------|----------------------------|--------------------------|----------|---------------------------------------|----------|
| X         Statutory<br>Constitutional         30.610 RSMo         Administratively Created<br>Interest Deposited To Fund         Subject To Biennial Sweep<br>Subject to Other Sweeps (see Notes)           FV 2023<br>FUND OPERATIONS         FY 2023<br>ADJUSTED<br>ADJUSTED         FY 2023<br>ACTUAL<br>ADJUSTED         FY 2024<br>ADJUSTED         FY 2025<br>ACTUAL<br>ADJUSTED         FY 2025<br>ACTUAL<br>ADJUSTED         FY 2025<br>REQUESTED         FY 2025<br>GOVERNOR<br>RECOMMEND           BEGINNING CASH BALANCE         4,001         2,859         10,859         10,859         10,859         10,859         10,859         10,859         10,859         10,859         10,859         10,859         10,859         10,859         2,859         2,859         2,859         2,859         2,859         10,859         10,859         10,859         10,859         10,859         10,859         10,859         10,859         10,859         10,859         10,859 </th <th>FUND NUMBER: 0255</th> <th></th> <th>-</th> <th></th> <th></th> <th></th> | FUND NUMBER: 0255                    |                            | -                        |          |                                       |          |
| Constitutional         Interest Deposited To Fund         X         Subject to Other Sweeps (see Notes)           FY 2023<br>ADJUSTED         FY 2023<br>ACTUAL         FY 2023<br>ADJUSTED         FY 2023<br>ACTUAL         FY 2024<br>ADJUSTED         FY 2025<br>REQUESTED         FY 2025<br>RECOMMEND           BEGINNING CASH BALANCE         4,001         2,859         2,859         2,859         2,859           REVENUE (Cash Basis: July 1 - June 30)         1,591         1,591         8,000         8,000         8,000           TOTAL RECEIPTS         1,591         1,591         8,000         8,000         8,000         8,000           TOTAL RESOURCES AVAILABLE         5,592         5,592         10,859         10,859         10,859         10,859           APPROPS         0         0         0         0         0         0         0           OPERATIONS (INCLUDES REAPPROPS):         0         0         0         0         0         0           OPERATIONS (INCLUDES REAPPROPS):         0         <  |                                      |                            | Federal Fund             | _        | _                                     |          |
| FY 2023         FY 2023         FY 2024         FY 2025         FY 2025         GOVERNOR           FUND OPERATIONS         APPROP         SPENDING         APPROP         REQUESTED         GOVERNOR           BEGINNING CASH BALANCE         4,001         4,001         2,859         10,859  | X Statutory 30.610 RSMo              |                            | Administratively Created | d        | Subject To Biennial S                 | Sweep    |
| ADJUSTED<br>FUND OPERATIONS         ADJUSTED<br>APPROP         ACTUAL<br>SPENDING         ADJUSTED<br>APPROP         ADJUSTED<br>REQUESTED         GOVERNOR<br>RECOMMEND           BEGINNING CASH BALANCE         4,001         4,001         2,859         10,859  | Constitutional                       | Interest Deposited To Fund |                          | und      | X Subject to Other Sweeps (see Notes) |          |
| BEGINNING CASH BALANCE         4,001         4,001         2,859         10,859         10   |                                      | ADJUSTED                   | ACTUAL                   | ADJUSTED |                                       | GOVERNOR |
| RECEIPTS:         REVENUE (Cash Basis; July 1 - June 30)         1,591         1,591         8,000         8,000         8,000           TOTAL RECEIPTS         1,591         1,591         1,591         8,000         8,000         8,000           TOTAL RECEIPTS         1,591         1,591         1,591         8,000         8,000         8,000           TOTAL RESOURCES AVAILABLE         5,592         5,592         10,859         10,859         10,859           APPROPRIATIONS (INCLUDES REAPPROPS):         0         0         0         0         0           OPERATING APPROPS         0         0         0         0         0         0           TRANSFER APPROPS         0         0         0         0         0         0         0           CAPITAL IMPROVEMENTS APPROPS         0  |                                      |                            |                          |          |                                       |          |
| REVENUE (Cash Basis: July 1 - June 30)         1,591         1,591         8,000         8,000         8,000           TRANSFERS IN         0 <t< td=""><td></td><td>4,001</td><td>4,001</td><td>2,009</td><td>2,009</td><td>2,009</td></t<>  |                                      | 4,001                      | 4,001                    | 2,009    | 2,009                                 | 2,009    |
| TRANSFERS IN         0 <t< td=""><td></td><td>1.591</td><td>1.591</td><td>8.000</td><td>8.000</td><td>8.000</td></t<>   |                                      | 1.591                      | 1.591                    | 8.000    | 8.000                                 | 8.000    |
| TOTAL RESOURCES AVAILABLE         5,592         5,592         10,859         10,859         10,859           APPROPRIATIONS (INCLUDES REAPPROPS):         OPERATING APPROPS         0   |                                      |                            |                          |          |                                       | 0        |
| APPROPRIATIONS (INCLUDES REAPPROPS):           OPERATING APPROPS         8,000         2,733         8,000         8,000         0 <td< td=""><td>TOTAL RECEIPTS</td><td>1,591</td><td>1,591</td><td>8,000</td><td>8,000</td><td>8,000</td></td<>   | TOTAL RECEIPTS                       | 1,591                      | 1,591                    | 8,000    | 8,000                                 | 8,000    |
| OPERATING APPROPS         8,000         2,733         8,000         8,000         0           TRANSFER APPROPS         0  | TOTAL RESOURCES AVAILABLE            | 5,592                      | 5,592                    | 10,859   | 10,859                                | 10,859   |
| OPERATING APPROPS         8,000         2,733         8,000         8,000         0           TRANSFER APPROPS         0  |                                      |                            |                          |          |                                       |          |
| TRANSFER APPROPS         0  |                                      |                            | 2 733                    | 8 000    | 8 000                                 | 0        |
| CAPITAL IMPROVEMENTS APPROPS         0  |                                      |                            | ,                        |          |                                       | 0        |
| TOTAL APPROPRIATIONS         8,000         2,733         8,000         8,000            |                                      | -                          |                          | 0        | •                                     | 0        |
| UNEXPENDED APPROPRIATION *         5,267         0 <th< td=""><td>TOTAL APPROPRIATIONS</td><td>8,000</td><td>2,733</td><td>8,000</td><td>8,000</td><td>0</td></th<>   | TOTAL APPROPRIATIONS                 | 8,000                      | 2,733                    | 8,000    | 8,000                                 | 0        |
| OTHER ADJUSTMENTS         0   | BUDGET BALANCE                       | (2,408)                    | 2,859                    | 2,859    | 2,859                                 | 10,859   |
| ENDING CASH BALANCE         2,859         2,859         2,859         2,859         10,859           FUND OBLIGATIONS         ENDING CASH BALANCE         2,859         2,859         2,859         2,859         10,859           ENDING CASH BALANCE         2,859         2,859         2,859         2,859         2,859         10,859           OTHER OBLIGATIONS         0   | UNEXPENDED APPROPRIATION *           | 5,267                      | 0                        | 0        | 0                                     | 0        |
| FUND OBLIGATIONS           ENDING CASH BALANCE         2,859         2,859         2,859         2,859         10,859           OTHER OBLIGATIONS         0         0         0         0         0         0           OUTSTANDING PROJECTS         0  | OTHER ADJUSTMENTS                    |                            |                          | 0        | ÷                                     | 0        |
| ENDING CASH BALANCE         2,859         2,859         2,859         2,859         10,859           OTHER OBLIGATIONS         0  | ENDING CASH BALANCE                  | 2,859                      | 2,859                    | 2,859    | 2,859                                 | 10,859   |
| OTHER OBLIGATIONS         0   | FUND OBLIGATIONS                     |                            |                          |          |                                       |          |
| OUTSTANDING PROJECTS         0  |                                      | 2,859                      | 2,859                    | 2,859    | 2,859                                 | 10,859   |
| CASH FLOW NEEDS         0   |                                      | 2                          | 2                        | 2        | 2                                     | -        |
| TOTAL OTHER OBLIGATIONS         0   |                                      |                            |                          | -        |                                       | 0        |
| UNOBLIGATED CASH BALANCE 2,859 2,859 2,859 2,859 10,859   |                                      | ÷                          |                          | -        | ÷                                     | 0        |
|   |                                      |                            | <b>`</b>                 | ő        |                                       |          |
|   | UNUBLIGATED CASH BALANCE             | 2,859                      | 2,859                    | 2,859    | 2,859                                 | 10,859   |

DEPARTMENT:State Treasurer's OfficeFUND NAME:Treasurer's Information FundFUND NUMBER:0255

REVENUE SOURCE: The source of revenue for this fund are recovery costs remitted by those requesting information from the State Treasurer's Office

**FUND PURPOSE:** This fund covers the significant amount of staff time, printing and postage in preparing and disseminating information and educational materials on all the programs of the Office of the State Treasurer.

**EXPLANATION OF UNEXPENDED APPROPRIATION AMOUNT:** The State Treasurer's Information Fund is a revolving fund that allows for the office to cover costs associated with preparing and disseminating information for programs the office operate. Material unexpended appropriations are usually due to receipts from cost recovery not reaching the appropriation amount.

**EXPLANATION OF OTHER ADJUSTMENTS:** This fund has no other adjustments.

**EXPLANATION OF OUTSTANDING PROJECTS:** Projects are continually coming in as public record requests and other information based opportunities arise.

**EXPLANATION OF CASH FLOW NEEDS:** Receipts can fluctuate month-to-month based on the number of information requests received by the State Treasurer's Office.

**OTHER NOTES:** An unencumbered balance in the Treasurer's Information fund at the end of the fiscal year, not exceeding twenty-five thousand dollars, shall be exempt from the provisions of Section 33.080, RSMo relating to the transfer of unexpended fund balances to the general revenue fund.

| DEPARTMENT:  | State Treasurer's Office                 |
|--------------|--|
| FUND NAME:   | Pansy Johnson-Travis Memorial State Fund |
| FUND NUMBER: | 0963                                     |

|  | F   | Federal Fund                  |                               | ٦  |                                  |  |
|--|---|-------------------------------|-------------------------------|--|----------------------------------|--|
| X         Statutory         253.380, RSMo  | Administratively Created X Interest Deposited To Fund |                               |                               | Subject To Biennial Sweep<br>Subject to Other Sweeps (see Notes) |                                  |  |
| Constitutional   |   |                               |                               |  |                                  |  |
| FUND OPERATIONS  | FY 2023<br>ADJUSTED<br>APPROP                         | FY 2023<br>ACTUAL<br>SPENDING | FY 2024<br>ADJUSTED<br>APPROP | FY 2025<br>REQUESTED   | FY 2025<br>GOVERNOR<br>RECOMMEND |  |
| BEGINNING CASH BALANCE   | 890,080   | 890,080                       | 911,978                       | 938,034  | 938,034                          |  |
| RECEIPTS:  |   |                               |                               |  |                                  |  |
| REVENUE (Cash Basis: July 1 - June 30)   | 21,898  | 21,898                        | 26,056                        | 26,707   | 26,707                           |  |
| TRANSFERS IN   | 0   | 0                             | 0                             | 0  | 0                                |  |
| TOTAL RECEIPTS   | 21,898  | 21,898                        | 26,056                        | 26,707   | 26,707                           |  |
| TOTAL RESOURCES AVAILABLE  | 911,978   | 911,978                       | 938,034                       | 964,742  | 964,742                          |  |
| APPROPRIATIONS (INCLUDES REAPPROF<br>OPERATING APPROPS<br>TRANSFER APPROPS<br>CAPITAL IMPROVEMENTS APPROPS | ⊃S):<br>0<br>0<br>0                                   | 0<br>0<br>0                   | 0<br>0<br>0                   | 0<br>0<br>0  | 0<br>0<br>0                      |  |
| TOTAL APPROPRIATIONS   | 0   | 0                             | 0                             | 0  | 0                                |  |
| BUDGET BALANCE   | 911,978   | 911,978                       | 938,034                       | 964,742  | 964,742                          |  |
| UNEXPENDED APPROPRIATION *<br>OTHER ADJUSTMENTS<br>ENDING CASH BALANCE                                     | 0<br>0<br>911,978                                     | 0<br>0<br>911,978             | 0<br>0<br>938,034             | 0<br>0<br>964,742  | 0<br>0<br>964,742                |  |
| FUND OBLIGATIONS   |   |                               |                               |  |                                  |  |
| ENDING CASH BALANCE<br>OTHER OBLIGATIONS   | 911,978   | 911,978                       | 938,034                       | 964,742  | 964,742                          |  |
| OUTSTANDING PROJECTS   | 0   | 0                             | 0                             | 0  | 0                                |  |
| CASH FLOW NEEDS  | 0   | 0                             | 0                             | 0  | 0                                |  |
| TOTAL OTHER OBLIGATIONS  | 0   | 0                             | 0                             | 0  | 0                                |  |
| UNOBLIGATED CASH BALANCE   | 911,978   | 911,978                       | 938,034                       | 964,742  | 964,742                          |  |
|  |   |                               |                               |  | 151                              |  |

DEPARTMENT:State Treasurer's OfficeFUND NAME:Pansy Johnson-Travis Memorial State FundFUND NUMBER:0963

**REVENUE SOURCE:** The source of revenue for this fund is interest received on the state's investments and dividends on stocks gifted to the state by Pansy Johnson-Travis.

**FUND PURPOSE:** This fund accounts for all moneys given to the state by Ms. Pansy Johnson-Travis or for the benefit of the Pansy Johnson-Travis Memorial State Gardens.

**EXPLANATION OF UNEXPENDED APPROPRIATION AMOUNT:** This fund has no appropriation authority as state statutes do not authorize expenditure from the fund until eighty-five years have passed from the first receipt into the fund.

**EXPLANATION OF OTHER ADJUSTMENTS:** This fund has no other adjustments.

**EXPLANATION OF OUTSTANDING PROJECTS:** This fund has no outstanding projects.

**EXPLANATION OF CASH FLOW NEEDS:** This fund currently has no cash flow needs as Section 253.380, RSMo indicates no funds may be spent until eighty-five years have passed from the first receipt into the fund.

OTHER NOTES:

