
THE MISSOURI BUDGET FISCAL YEAR 2026



Mike Kehoe Governor

STATE CAPITOL

201 W. CAPITOL AVENUE, ROOM 216

JEFFERSON CITY, MISSOURI 65101



(573) 751-3222 WWW.GOVERNOR.MO.GOV

TO THE GENERAL ASSEMBLY AND THE PEOPLE OF MISSOURI:

It is the honor of our lifetime for Claudia and me to serve as Missouri's First Lady and Governor. As we have traveled across this great state, we met with countless hardworking Missourians—parents, small business owners, teachers, law enforcement officers, farmers, and others—who shared their hopes for their families and communities. They care about safer streets, a quality education for their kids, access to affordable child care, and economic opportunities that allow them to secure a better future for themselves and their loved ones.

January 28, 2025

Our crime plan – Safer Missouri – includes increased funding for law enforcement recruitment and retention efforts, as well as grant funding to ensure our men and women in blue have the equipment and training they need to keep our streets safe. We will bolster regional anti-crime task forces and partner with the federal government to enforce immigration laws in an effort to secure our state and stop the plight of human and fentanyl trafficking in Missouri communities. We will improve school safety. And, we are asking the General Assembly to increase oversight and accountability of the St. Louis Metropolitan Police Department. No more should our nation's promising youth have their lives stolen due to lawlessness in our state's largest metropolitan area. It's one thing for elected officials to say they support law enforcement and strengthening public safety, but I hope you will join me showing we support law enforcement and the businesses investing in our state and creating jobs with real action.

This year, we will prioritize improvements and expansions in early childhood programs helping ensure that we are meeting the demands of both Missouri families and our workforce. Our budget priorities include a historic \$200 million funding increase of the K-12 Foundation Formula — the largest year-over-year increase since the formula was established over 20 years ago, fully funds school transportation, and includes a historic \$50 million investment to expand school choice across Missouri.

Additionally, our budget will support the families by improving health care access and outcomes. We will fund much-needed and well-earned pay increases for our state team members. We will support Missouri's agriculture producers. And finally, we are committed to developing a comprehensive, sustainable plan to eliminate Missouri's income tax once and for all.

By working together, we can pair smart policies with our promise of limited government to unleash freedom for all and safeguard the next generation's future. I firmly believe that these are the essential priorities to secure an even safer, stronger, and more prosperous Missouri.

Let's get to work,

chael Kelol

Mike Kehoe Governor

Table of Contents

Governor's Letter of Budget Transmittal

Budget & Legislative Priorities	
Securing Missouri's Future	1
Budget Summary	
Economic Outlook	19
Total State Budget Pie Chart	22
Total State Budget Bar Chart	23
Total FTE Bar Chart	24
General Revenue Collections and Estimates	25
General Revenue Summary	26
Net Revenue Collections – Fiscal Years 2020-2026	27
Budget Summary	28
FTE Summary	32
Operating Budgets	
Department of Elementary and Secondary Education	
Summary	36
Division of Financial and Administrative Services	38
Public School Aid	39
Division of Learning Services	40
Board Operated Schools	41
Missouri Charter Public School Commission	42
Missouri Commission for the Deaf and Hard of Hearing	43
Missouri Assistive Technology Council	44
Department of Higher Education and Workforce Development	
Summary	45
Higher Education Coordination	46
Proprietary School Regulation	47
Midwest Higher Education Commission	48
Federal Education Programs	49

Financial Aid	50
Workforce Development	51
Higher Education Initiatives	52
Community Colleges	53
Technical Colleges	54
Four-Year Colleges & Universities	55
University Of Missouri - Related Programs	56
Department of Revenue	
Summary	57
Administration Division	58
Taxation Division	59
Motor Vehicle and Driver Licensing Division	60
Legal Services Division	61
Highway Collections	62
State Tax Commission	63
Distributions	64
State Lottery Commission	65
Department of Transportation	
Summary	66
Highway Administration	68
Fringe Benefits	69
Fleet, Facilities, and Information Systems	70
System Management	71
Highway Construction	72
Multimodal Operations and Programs	73
Office of Administration	
Summary	74
Commissioner's Office	76
Division of Accounting	77
Division of Budget and Planning	78
Information Technology Services Division	79
Division of Personnel	80
Division of Purchasing	81

Division of Facilities Management, Design and Construction	82
Division of General Services	83
Assigned Programs	84
Debt and Related Obligations	85
Administrative Disbursements	86
Fringe Benefits	
Summary	87
Missouri State Employees' Retirement System Contributions	88
OASDHI Contributions	89
Teacher Retirement Contributions	90
Deferred Compensation	91
Disbursement for Unemployment Benefits	92
Missouri Consolidated Health Care Plan	93
Workers' Compensation	94
Other Employer Disbursements	95
Department of Agriculture	
Summary	96
Office Of The Director	97
Agriculture Business Development Division	
Division of Animal Health	99
Division of Grain Inspection and Warehousing	
Division of Plant Industries	101
Division of Weights, Measures and Consumer Protection	102
Missouri State Fair	103
State Milk Board	104
Department of Natural Resources	
Summary	105
Department Operations	106
Environmental Programs	107
Missouri Geological Survey	108
Missouri State Parks	109
Historic Preservation	110
Energy	111

Agency-Wide Implementation	112
Energy Improvement and Energy Resources Authority	113
Department of Conservation	
Summary	114
Conservation Programs	115
Department of Economic Development	
Summary	116
Regional Engagement	
Business and Community Solutions	
Missouri One Start	
Missouri Division of Tourism	
Strategy and Performance	
Affordable Housing	
Administrative Support	
Department of Commerce and Insurance	
Summary	
Administration and Insurance Operations	
Health Insurance Counseling	
Division of Credit Unions	
Division of Finance	
Professional Registration Division	129
Manufactured Housing Program	130
Utility Regulation	131
Department of Labor and Industrial Relations	
Summary	132
Department Administration	133
Labor and Industrial Relations Commission	134
Labor Standards	135
Worker's Compensation	136
Employment Security	
State Board of Mediation	
Missouri Commission on Human Rights	139

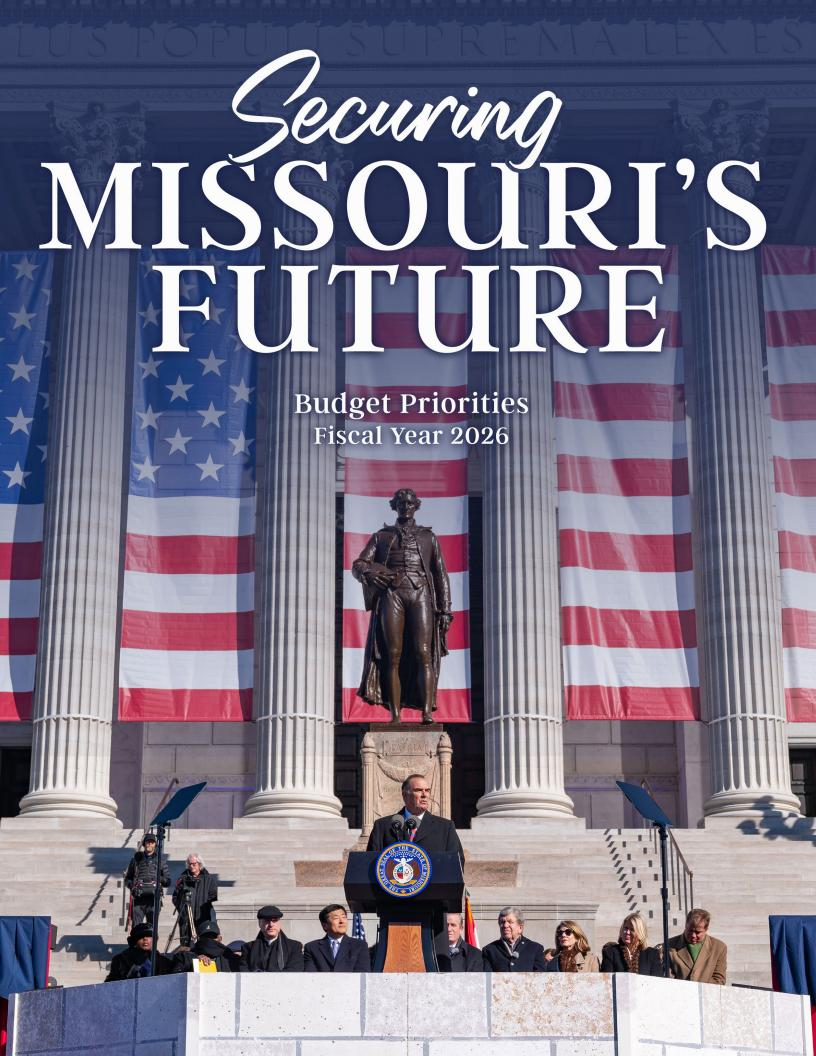
Department of Public Safety

Summary	140
Director's Office	142
Capitol Police	143
State Highway Patrol	144
Division of Alcohol and Tobacco Control	145
Division of Fire Safety	146
Missouri Veterans' Commission	147
Missouri Gaming Commission	148
Adjutant General and State Emergency Management Agency	149
Missouri National Guard	
Summary	150
Missouri National Guard	151
Department of Corrections	
Summary	152
Office of the Director	153
Division of Human Services	154
Division of Adult Institutions	155
Division of Offender Rehabilitative Services	156
Division of Probation and Parole	157
Department of Mental Health	
Summary	158
Office of the Director	160
Division of Behavioral Health-Alcohol and Drug Abuse	161
Division of Behavioral Health-Comprehensive Psychiatric Services	162
Division of Developmental Disabilities	163
Department of Health and Senior Services	
Summary	164
Health Administration	166
Division of Community and Public Health	167
State Public Health Laboratory	168
Division of Senior and Disability Services	169

Division of Regulation and Licensure	170
Division of Cannabis Regulation	171
Department of Social Services	
Summary	172
Office of the Director	175
Family Support Division	176
Children's Division	178
Division of Youth Services	179
MO HealthNet Division	180
Elected Officials	
Summary	181
Governor	182
Lieutenant Governor	183
Secretary of State	184
State Auditor	185
State Treasurer	186
Attorney General	187
Judiciary	
Summary	188
Supreme Court	189
Office of State Courts Administrator	190
Courts of Appeal	191
Circuit Courts	192
Treatment Courts	193
Commission on Retirement, Removal, and Discipline of Judges	194
Appellate Judicial Commission	195
Office of the State Public Defender	
Summary	196
Defender Services	
Federal Grants	198
Legal Defense and Defender Fund	199
Homicide/Conflict of Interest Cases	200

General Assembly

Summary	201
Senate	202
House of Representatives	203
Interstate Organizations	204
Committee on Legislative Research	205
Interim Committees of the General Assembly	206
Statewide Real Estate	
Summary	207
Statewide Real Estate	208
Supplemental - Operating	
Summary	209
Supplemental Appropriations	210
Capital Improvements	
Summary	245
American Rescue Plan Act	
Summary	247



STATE CAPITOL 201 W. CAPITOL AVENUE, ROOM 216 JEFFERSON CITY, MISSOURI 65101



(573) 751-3222 WWW.GOVERNOR.MO.GOV

STATE OF MISSOURI

January 28, 2025

TO THE GENERAL ASSEMBLY AND THE PEOPLE OF MISSOURI:

It is the honor of our lifetime for Claudia and me to serve as Missouri's First Lady and Governor. As we have traveled across this great state, we met with countless hardworking Missourians—parents, small business owners, teachers, law enforcement officers, farmers, and others—who shared their hopes for their families and communities. They care about safer streets, a quality education for their kids, access to affordable child care, and economic opportunities that allow them to secure a better future for themselves and their loved ones.

Our crime plan - Safer Missouri - includes increased funding for law enforcement recruitment and retention efforts, as well as grant funding to ensure our men and women in blue have the equipment and training they need to keep our streets safe. We will bolster regional anti-crime task forces and partner with the federal government to enforce immigration laws in an effort to secure our state and stop the plight of human and fentanyl trafficking in Missouri communities. We will improve school safety. And, we are asking the General Assembly to increase oversight and accountability of the St. Louis Metropolitan Police Department. No more should our nation's promising youth have their lives stolen due to lawlessness in our state's largest metropolitan area. It's one thing for elected officials to say they support law enforcement and strengthening public safety, but I hope you will join me showing we support law enforcement and the businesses investing in our state and creating jobs with real action.

This year, we will prioritize improvements and expansions in early childhood programs helping ensure that we are meeting the demands of both Missouri families and our workforce. Our budget priorities include a historic \$200 million funding increase of the K-12 Foundation Formula – the largest year-over-year increase since the formula was established over 20 years ago, fully funds school transportation, and includes a historic \$50 million investment to expand school choice across Missouri.

Additionally, our budget will support the families by improving health care access and outcomes. We will fund much-needed and well-earned pay increases for our state team members. We will support Missouri's agriculture producers. And finally, we are committed to developing a comprehensive, sustainable plan to eliminate Missouri's income tax once and for all.

By working together, we can pair smart policies with our promise of limited government to unleash freedom for all and safeguard the next generation's future. I firmly believe that these are the essential priorities to secure an even safer, stronger, and more prosperous Missouri.

Let's get to work, Tucked Kloc

Mike Kehoe

Governor

Table & Contents

4 **PUBLIC SAFETY** 8 **ECONOMIC DEVELOPMENT** 10 **AGRICULTURE** 12 **EDUCATION** 14 HEALTHCARE & MENTAL HEALTH 16 **VETERANS & MILITARY SERVICES** 17 **GOVERNMENT**

IMPROVEMENTS





PUBLIC SAFETY

Securing Missouri's future begins with public safety. This is Governor Keboe's top priority because security is not just a goal—it is the foundation of opportunity, stability, and progress. Governor Keboe is committed to equipping law enforcement with the tools, training, and resources they need to succeed. By focusing on both enforcement and prevention, Missouri will empower the brave men and women in the uniform while empowering every Missourian to live, work, and thrive without fear.

New Crime Lab in Highway Patrol Troop E S12.8M

Funding to construct a new 20,000 square foot crime lab in Cape Girardeau.

Grants to Blue Shield Police Departments for Training and Equipment

\$10M

A new grant program to support the training and equipment needs of the newly established Blue Shield Program, which recognizes local governments' commitment to public safety within their communities.

Fentanyl Testing of School Wastewater S4M

Funding for the testing of school wastewater to identify and address high-use areas of fentanyl for law enforcement.

Support for the Missouri Sheriffs' Retirement System \$2.5M

Contribution to the Missouri Sheriffs' Retirement System following the Missouri Supreme Court's ruling in Fowler v. Missouri Sheriffs' Retirement System to ensure the fund remains solvent.

Support for Victims of Crime

\$25M

State funding to support a loss of federal funding for community-based victim assistance programs and services.



Scholarships for Law Enforcement Academy SIM

Funding to deploy 200 more trained law enforcement officers on the street, a fifty percent increase in funding.

Operation Relentless Pursuit \$1,250,000

Grants to support one deputy sheriff in each of the nine Highway Patrol Troops across the state to coordinate with local law enforcement to take the over 17,000 dangerous individuals with active felony arrest warrants off our streets.

Re-Entry 2030 Initiative \$500,000

Support for Re-Entry 2030, which assists justice-involved individuals with securing employment upon release with the goal of reducing recidivism.





t)ay ()ne Actions:

GOVERNOR KEHOE UNVEILS SAFER **MISSOURI INITIATIVE**

"By standing with the brave officers who protect us every day and implementing strategic, forwardthinking measures, we are working to make Missouri a safer place to live, work and raise a family," said Governor Kehoe. "In the coming weeks, months, and years, my administration will be relentless in our pursuit to make Missouri a place where it's easier to be a cop than a criminal."



As his first official act in office, Governor Mike Kehoe took decisive action to prioritize public safety by signing six executive orders and officially launching his comprehensive Safer Missouri public safety initiative.

Developed in close collaboration with law enforcement partners and representatives across all levels of law enforcement within the state, the Safer Missouri plan sets the stage for immediate and impactful action. The measures introduced represent the first steps in his comprehensive, multi-phase plan that focuses on reducing crime, supporting law enforcement, and fostering community partnerships to achieve lasting change.

Exercising his constitutional authority, Governor Kehoe enacted the following measures:

Executive Order 25-02 – Operation Relentless Pursuit

Executive Order 25-03 – Blue Shield Program

Executive Order 25-04 – Immigration Enforcement

Executive Order 25-05 – Immigration Status Data Collection

Executive Order 25-06 - MSHP Pay Grid Adjustment

Executive Order 25-07 - Parole Board Rule Refinements

ECONOMIC DEVELOPMENT

Governor Keboe is committed to driving Missouri's economy forward by investing in initiatives that create jobs, enhance infrastructure, and provide critical support to families and businesses. By addressing critical needs such as rural roads, child care access, and career technical training, these budget priorities foster innovation, strengthen communities, and ensure that Missouri remains a competitive and thriving state for all.



Child Care for Low Income Families \$161.5M

Funding for the Child Care Subsidy Program, continuing current eligibility levels for families, aligning the payment structure for child care providers with private payors, and strengthening the child care providers that serve this population. This administration is committed to ensuring timely payments to child care providers.

Improvements to Rural Roads

S60M

Keeping our commitment to improve rural roads in our communities.

FIFA World Cup

\$40.5M

Ensuring that Missouri puts its best foot forward while on the world stage as it hosts the 2026 FIFA World Cup.

Career Centers

\$20M

\$15M in one-time funding to support capital and equipment needs for career centers across the state. An additional \$5M to support the ongoing operations of career centers.

Child Care Innovation Grants

\$10M

Support for child care partnerships between employers, community partners, and child care programs to expand access to child care.

Postsecondary Career Advising

\$1M

An additional \$1M to support dedicated college and career advisors in high schools across the state who will connect students to high-demand career paths and training programs.

AGRICULTURE

Missouri's agriculture industry is the backbone of our economy, feeding and clothing not just our state, but the world. To ensure the continued growth and resilience of this vital sector, Governor Keboe is committed to investing in critical infrastructure, modernizing facilities, and supporting animal bealth initiatives.



Bonding for State Fair Facilities

\$4.2M

\$55M in bonding for new livestock facilities to maximize the potential of the new arena in attracting large events to the Missouri State Fair with funds to be paid back over time by a portion of the revenues generated by these facilities.

Missouri Meat and Poultry Inspection Program **Team Expansion**

\$330.871

Increasing Missouri's inspection and production capacity in the meat and poultry industry. The expansion will aid in minimizing production inspection delays.

Animal Health Disease Control Specialist \$105,822

Additional support for the prevention of and response to animal disease events in Missouri like Highly Pathogenic Avian Influenza and African Swine Fever.

Growing Missouri: AGRICÚLTURE STATS AT A GLANCE

- Economic Contribution: \$93.7 Billion Ag Industry
- Missouri agriculture employs nearly 460,000 people
- · Missouri agriculture canvasses 27 million acres of farmland
- Missouri is home to 87.887 farms
- Missouri's National Rankings:


Soybeans – 7th Farms – 2nd

Goats – 2nd Hogs - 7th

Broiler Chickens – 7th Beef Cows – 3rd

Rice – 4th Hav - 8thCotton – 4th Corn – 9th

Turkeys – 5th Horses & Ponies – 10th



Whether it is a four-year college or career technical education, schools that teach children not what to think—but how to think—are the key to long-term self-reliance. Governor Keboe's administration is prioritizing investments in education at all levels, from early childhood to higher education, to support students, teachers, and schools. The Governor believes that significant increases in the funding of our state's education system will ensure every student has the opportunity to achieve their fullest potential and prepare Missouri's future workforce for success.

K-12 Education

\$4.0B

State funding to support K-12 public school districts and charter schools. This includes \$200 million in new funding to support the foundation formula. This is the largest single-year increase since the current formula was established in 2005.

School Transportation

\$376.6M

Supports the state's full reimbursement of transportation costs to school districts, including \$15M in new funding.

State Funding for the Empowerment Scholarship Account Program **\$50M**

Previously only funded through tax credits, this investment will ensure more Missouri families have access to education options that best meet the needs of their children.

Teacher Baseline Salaries

\$33.4M

Funding to ensure all teachers are paid at least the statutory minimum, as included in SB 727 (2024).

Small Schools Grant

\$30M

Support for small schools, as provided for in SB 727 (2024), including \$15M in new funding. These grants support approximately 200 school districts across the state.

Increase for Higher Education Institutions

S16.8M

A 1.5% increase for all four-year public universities, community colleges, and State Technical College of Missouri.

Capital Improvements to Charter Schools S7M

Funding for the state revolving loan fund supporting charter school capital improvement needs, including \$5M in additional funding.

Fast Track Scholarships

\$6.7M

Expanding scholarships for working adults returning to school for programs in high demand fields, including \$2M in additional funding.

HEALTHCARE 8 MENTALHEALTH

From increasing funding for behavioral health facilities and crisis hotlines to providing critical services for children with disabilities and complex medical needs, these investments reflect a comprehensive approach to improving the health and resilience of all Missourians. Governor Kehoe is dedicated to expanding support for individuals with developmental and behavioral health needs, strengthening crisis intervention programs, and ensuring resources are available for Missouri's most vulnerable populations.



Treatment and Support for Developmental Disabilities S149M

Providing MO HealthNet waiver services for 3,700 new individuals with developmental disabilities in need of residential services and in-home support to eliminate current and future waitlists.

Behavioral Health Residential and In-Home Support Needs \$71.6M

Providing MO HealthNet behavioral health services for an additional 2,102 adults and 6,734 children in need of residential services and in-home support.

First Steps

\$17.9M

Continued support to children ages birth to three with disabilities or delays. Services include assistive technology, therapy, counseling, and medical services.

Alternatives to Abortion

\$4M

A greater than 50% increase to current funding to support services, counseling, and adoption assistance for pregnant women across the state.

988 Suicide and Crisis Lifeline

\$3.9M

Continued operations of the state suicide and crisis lifeline. The 988 hotline provides critical support to Missourians facing crises.

Community Behavioral Health Liaisons

\$3.75M

An additional 30 community behavioral health liaisons, which assist law enforcement in connecting individuals to the appropriate legal and mental health systems and services.

Behavioral Health Crisis Centers

S₂M

Ongoing operations for 5 new behavioral health crisis centers, providing critical alternatives to emergency rooms and freeing law enforcement to focus on community needs.

Prescribed Pediatric Extended Care

\$115,504

Implementing a program supporting childcare for children with complex medical needs, as established in SB 1111 (2024).

HEALTHCARE & MENTAL HEALTH | 15



Missouri's veterans have dedicated their lives to serving our country, and Governor Keboe is committed to bonoring their sacrifices by ensuring they have access to the resources and support they need. This budget prioritizes investments in programs that enhance veterans' healthcare, expand career opportunities, and provide critical assistance for mental health and housing. By focusing on initiatives that empower veterans to thrive in their communities, we reaffirm our commitment to those who have served and their families.

Support for Veterans Homes S10M

Funding to support quality care for our veterans.

Nurse Call Systems in State Veterans Homes S7.3M

Replacement for outdated nurse call systems in state veterans homes.

Electronic Health Records System for State Veterans Homes S1.43M

Investing in a cloud-based electronic health records system for state veterans homes that contains emergency backup server coverage.



Governor Keboe believes that delivering effective and efficient services to Missourians requires a strong foundation in state operations, His administration is focused on modernizing government infrastructure, enhancing the state workforce, and improving service delivery. These efforts reflect a commitment to making state government responsive, reliable, and better equipped to meet the needs of Missouri's citizens.

Investments in the State Workforce S129.9M

Funding to support a one percent salary increase for every two years of service, up to ten percent for all state employees. State employees working in 24/7 facilities that already have this time of service pay plan will get a one percent cost of living adjustment.

Customer Service Enhancements for Family Support Division \$6.3M

Various enhancements to the information technology infrastructure of the Family Support Division to ensure individuals receive assistance as timely as possible and applications are processed as quickly as possible.

State Child Abuse and Neglect Hotline \$719.995

Additional support for the state child abuse and neglect hotline to reduce average call handling times and improve customer service.

"So, building on the strong foundation built by the work of those before me, I will never forget where I came from. And, together, we will secure Missouri's future for the generations to come."



THE MISSOURI BUDGET Fiscal Year 2026

REVIEW OF FISCAL YEAR 2024 REVENUE

In Fiscal Year 2024, net general revenue collections grew by 1.5 percent over the previous year, as the economic expansion continued to moderate. The increase in net general revenue was primarily driven by strong growth in sales tax collections.

Fiscal Year 2025 revenues are forecasted to decline by 0.6 percent. Fiscal Year 2026 revenues are forecasted to increase by 1.6 percent.

THE ECONOMIC OUTLOOK

U.S. Economic Position

National growth moderated as the labor market loosened and wage growth began to slow. While inflation has slowed down, interest rates are still elevated, crimping investment. Consumption remained a bright spot in the economy even as consumer and business confidence remained weak.

The national unemployment rate hit a cyclical low of 3.4 percent in early 2023. By November

2024, the national unemployment rate had steadily increased to 4.2 percent. The unemployment rate is expected to continue slowly increasing during 2025.

With mortgage interest rates remaining high and affordability continuing to deteriorate, the housing sector had another rough year in 2024. Through November 2024, single-family starts were down (4.3) percent. While housing prices were down (2.5) percent compared to last year. The inventory of homes bounced between seven and nine months during 2024, finishing at a nine-month supply as of November 2024.

Wage growth remained extremely strong even as the labor market cooled through the year. This has helped bolster consumer spending despite waning savings and elevated interest rates. Consumer spending is expected to slow through 2025.

The stock market saw outstanding growth during 2024, up 23.3 percent December 2024 compared to December 2023. Inflation slowed to 2.7% by November 2024. Oil prices remained steady in 2024, despite geopolitical tension in the middle east.

Economic Projections

Increase by Calendar Year							
	<u>2024</u>	<u>2025</u>	<u>2026</u>				
<u>us</u>							
Real GDP	2.8%	2.1%	2.1%				
Employment	1.6%	0.9%	0.3%				
Unemployment Rate	4.0%	4.3%	4.5%				
Personal Income	5.8%	4.9%	5.0%				
Consumer Expenditures	3.9%	3.8%	4.5%				
Consumer Prices	2.9%	2.2%	2.4%				
<u>MO</u>							
Employment	2.5%	0.9%	0.3%				
Personal Income	5.1%	4.7%	4.8%				

The outlook over the next two years calls for a continued slowdown in growth during 2025, but steady growth in 2026. During the next two years, employment growth is expected to slow while the unemployment rate is forecasted to increase as the labor market continues to cool. Consumption is also expected to slow slightly during 2025 before picking up again in 2026.

The Federal Reserve slashed interest rates at the beginning of 2020 to combat the pandemic-induced recession. The Federal Reserve began tapering assets in the fall of 2021 and began raising interest rates in the spring of 2022 to combat high inflation. The Federal Reserve began cutting rates in 2024 as inflation slowed. Forecasts anticipate two additional rate cuts in 2025 before the Federal Reserve pauses.

There are multiple risks to this outlook. Geopolitical conflicts in the Middle East and Ukraine could have a powerful impact on oil and food prices. Potential tariffs risk elevating inflation. In addition, 2025 marks the expiration of the Tax Cut and Jobs Act (TCJA 2018). Tax reform will once again be at the forefront of national policy.

Missouri Economic Position

Missouri's economy also saw moderating growth during 2024. In November, employment had increased by 2.7 percent for the year. Missouri's unemployment rate reached a cyclical low of 2.3 percent in mid-2022. Through November 2024, the unemployment rate had inched up to 3.7 percent as higher wages continued to entice more people to enter the labor force. A slowdown in labor market growth is expected to occur during 2025 and 2026.

Personal income remained strong during 2024, with average growth of 4.5 percent during the first three quarters. During the same period, wages and salaries grew by 4.9 percent.

Missouri's economy is expected to follow the national economy trend through 2026. However, economic growth over the next year will depend on inflation, commodity price fluctuations, as well as consumer and business confidence.

REVENUE PROJECTIONS FOR FISCAL YEARS 2025 AND 2026

Revenue forecasting is challenging under the best of circumstances but forecasting through the past four years has been especially challenging. In addition to the typical forecasting uncertainty, the forecast for the next two years will be significantly impacted by potential federal tax policy, inflation and the Federal Reserve's reactions, geopolitical risks, and continued shifts in consumer behavior.

The Missouri individual income tax rate is being reduced from 4.8% to 4.7% effective January 1, 2025. In addition, a significant amount of social security and public pension income became tax exempt on January 1, 2024. These tax reductions will allow Missourians to keep more of their hard earned income and have been done in a responsible way that will allow Missouri's Budget to continue to deliver the essential services that Missourians want and need. Fiscal Year 2025 net general revenue is forecasted to decline by 0.6%.

The forecast for Fiscal Year 2026 reflects continued economic growth, but no additional reduction to the Missouri Individual Income Tax rate. Governor Kehoe's Fiscal Year 2026 budget is based on a forecasted growth of 1.6 percent compared to the revised Fiscal Year 2025 estimate.

REVENUE LIMITATION AMENDMENT

Article X of the Missouri Constitution establishes a revenue and spending limit on state government. The limit is 5.6 percent of Missouri personal income, based on the relationship between personal income and total state revenues when the limit was established and approved by voters in November 1980. Calculations made pursuant to Article X of the Missouri Constitution show that total state revenues for Fiscal Year 2023 were below the total state revenue limit by \$4.3 billion.

The Office of Administration projects that total

state revenues will not exceed the total state revenue limit in Fiscal Years 2025 or 2026. These preliminary calculations are subject to change as actual state revenue collections become known and as the federal government revises its estimates of Missouri personal income. These projections could change if legislation is approved to increase taxes without a vote of the people. Pursuant to Article X of the Missouri Constitution, revenue approved by the voters is not subject to the revenue and spending limit.

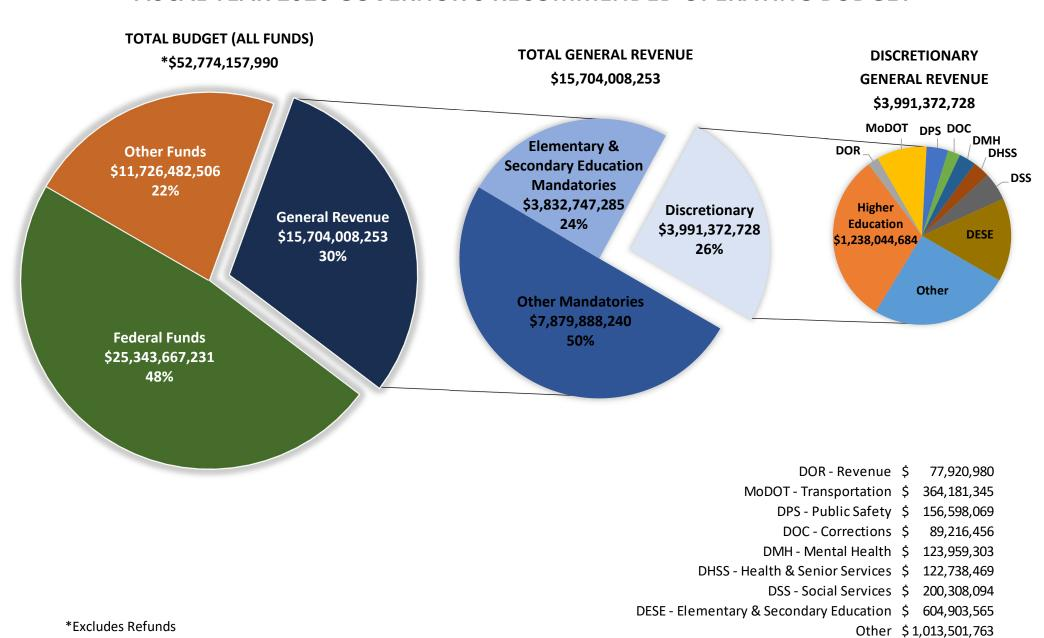
In addition, Article X, Section 18(e) of the Missouri Constitution states the General Assembly shall not increase taxes or fees in any fiscal year, without voter approval, that in total produce net new annual revenues greater than \$50 million, adjusted annually by the percentage change in the personal income of Missouri for the second previous year, or one percent of total state revenues for the second fiscal year prior to the General Assembly's action, whichever is less.

"Net new annual revenues" is defined as the net increase in annual revenues produced by the total of all tax or fee increases by the General Assembly in a fiscal year, less refunds and less all contemporaneously occurring tax or fee reductions in that same fiscal year.

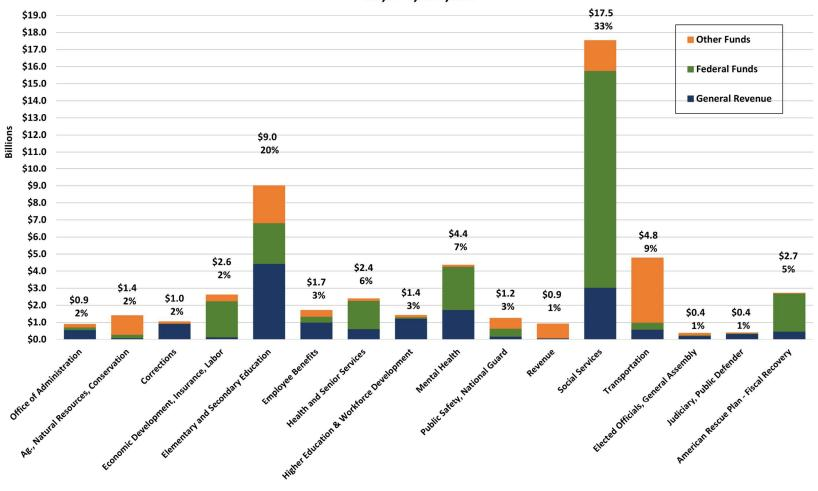
For Fiscal Year 2024, the calculations are \$164.2 million for the personal income amount and \$144.4 million for the one percent of total state revenues amount. Legislative actions in the 2024 regular session resulted in a decrease of \$127.1 million in state revenues when the provisions are fully implemented.

For Fiscal Year 2025, the calculations are \$179.3 million for the personal income amount and \$150.5 million for the one percent of total state revenues amount.

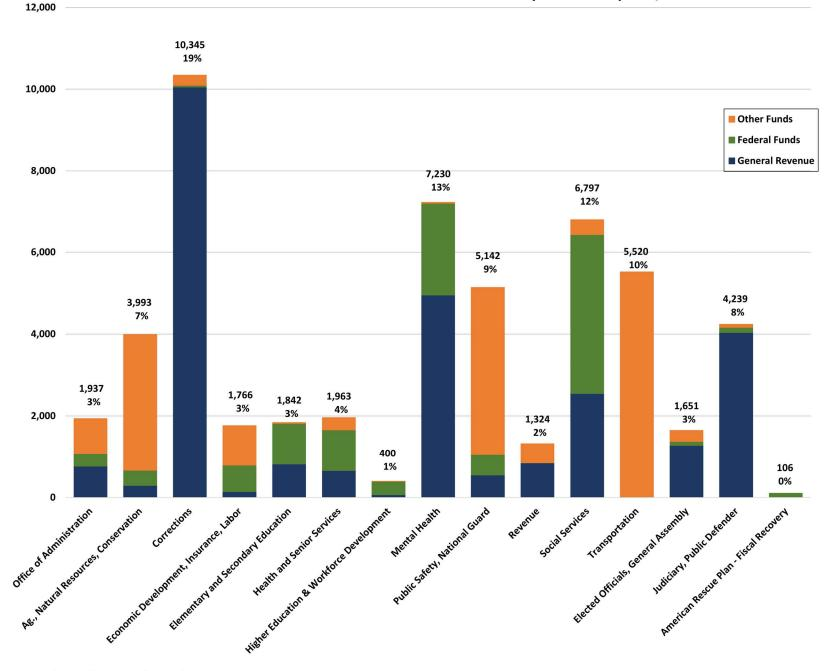
FISCAL YEAR 2026 GOVERNOR'S RECOMMENDED OPERATING BUDGET



FISCAL YEAR 2026 GOVERNOR'S RECOMMENDED OPERATING BUDGET (ALL FUNDS) - *52,774,157,990



FISCAL YEAR 2026 GOVERNOR'S RECOMMENDED FTE (ALL FUNDS) - 54,255



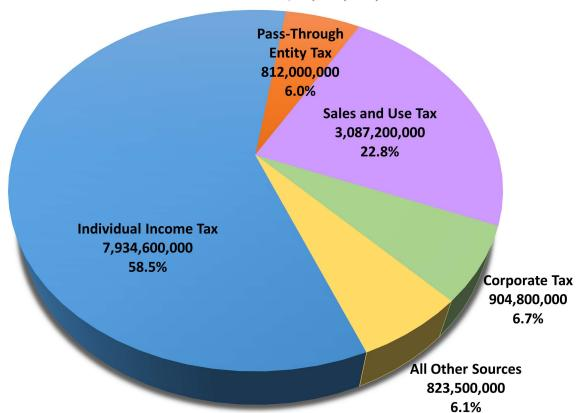
^{*}FTE refers to full time equivalent employees

GENERAL REVENUE COLLECTIONS AND ESTIMATES

		Actual	Revenue		Revenue	
		Collections	Estimate		Estimate	
Collections		FY 2024	<u>FY 2025</u>		<u>FY 2026</u>	
Individual Income Tax	\$	9,048,940,276 \$	9,091,600,000	\$	9,249,400,000	
Pass-Through Entity Tax		746,421,200	868,100,000		910,000,000	
Sales and Use Tax		3,184,104,292	3,067,900,000		3,166,100,000	
Corporate Income/Franchise Tax		1,050,710,284	1,073,200,000		1,099,300,000	
County Foreign Insurance Tax		393,823,826	409,400,000		418,200,000	
Liquor Tax		38,561,047	39,500,000		40,100,000	
Beer Tax		6,860,660	7,000,000		7,100,000	
Interest on Deposits and Investments		353,301,824	289,800,000		214,000,000	
Federal Reimbursements		13,824,400	16,800,000		19,000,000	
All Other Sources		232,385,010	271,800,000		269,600,000	
Total General Revenue Collections		15,068,932,819	15,135,100,000		15,392,800,000	
Refunds		(1,639,811,894)	(1,786,600,000)		(1,830,700,000)	
Net General Revenue Collections	\$	13,429,120,925 \$	13,348,500,000	\$	13,562,100,000	
Net Growth Rate			-0.6%		1.6%	

FISCAL YEAR 2026 REVENUE ESTIMATE

Net General Revenue - \$13,562,100,000



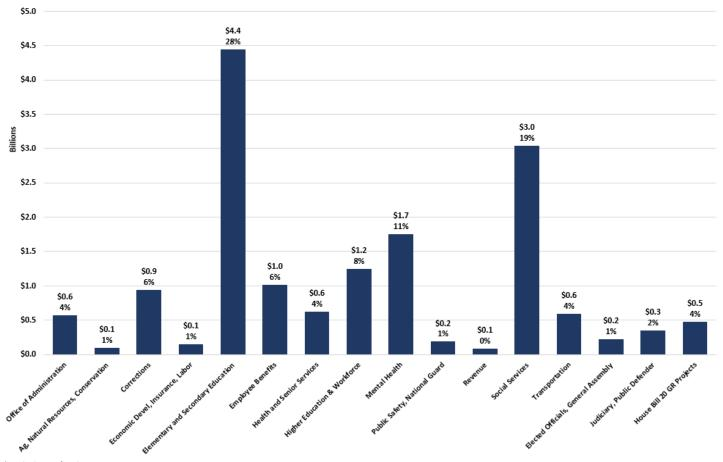
GENERAL REVENUE SUMMARY

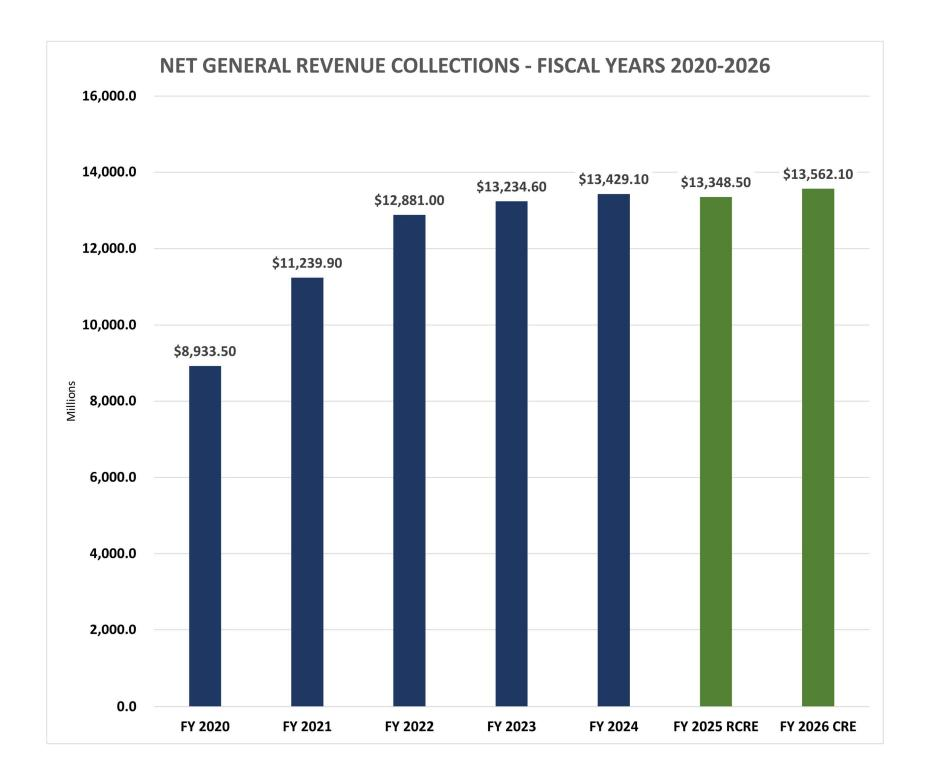
RESOURCES		FY 2024	FY 2025	FY 2026
Beginning Balance	\$	5,139,797,644	\$ 3,563,008,503	\$ 2,554,339,066
Previous Year's Lapse ¹		625,865,768	1,239,174,911	800,000,000
Revenue Collections		15,068,932,819	15,135,100,000	15,392,800,000
Refunds		(1,639,811,894)	(1,786,600,000)	(1,830,700,000)
Collection Additions		0	0	0
Transfers to Fund		171,103,924	192,768,192	245,889,714
Total Resources Available	\$	19,365,888,261	\$ 18,343,451,606	\$ 17,162,328,780
<u>OBLIGATIONS</u>				
Operating Appropriations	\$	15,221,017,356	\$ 14,948,248,625	\$ 15,704,008,253
Capital Appropriations		454,333,546	127,955,989	275,812,310
Capital Reappropriations		15,687,059	289,130,600	364,973,924
Supplemental		111,841,797	423,777,326	100,000,000
Confirmed Lapse	_	0	0	0
Total Obligations	\$	15,802,879,758	\$ 15,789,112,540	\$ 16,444,794,487
One-time project adjustments ²		0	0	(716,052,683)
Ending Balance	\$	3,563,008,503	\$ 2,554,339,066	\$ 1,433,586,976

NOTES TO GENERAL REVENUE SUMMARY

- (1) Unexpended appropriations are counted as a resource in the next fiscal year to avoid premature commitment of uncertain resources until actual lapses are known. This includes reserves authorized by Section 33.290, RSMo.
- (2) The one-time project adjustments are necessary to prevent double-counting one-time obligations against Total Resources Available.

FISCAL YEAR 2026 GOVERNOR'S RECOMMENDED OPERATING BUDGET (GENERAL REVENUE) - *\$15,704,008,253





House		FY 2024	FY 2025	FY 2026 Governor's		
Bill	Department	Expenditures	Appropriations	Recommendation		
1	Public Debt					
•	General Revenue	0	0	0		
	Federal Funds	0	0	0		
	Other Funds	0	0	0		
	Total	0	0	0		
2	Elementary and Secondary Education	0.000.054.040	0.000.000.004	4 407 050 050		
	General Revenue	3,908,854,218	3,992,986,991	4,437,650,850		
	Federal Funds	2,450,258,638	2,400,192,506	2,386,438,786		
	Other Funds Total	2,094,908,976	2,342,399,716	2,185,763,846		
	Total	8,454,021,832	8,735,579,213	9,009,853,482		
3	Higher Ed and Workforce Development					
3	General Revenue	1,120,400,438	1,280,038,294	1,238,044,684		
	Federal Funds	78,838,760	57,355,661	71,183,824		
	Other Funds	99,573,265	106,875,879	106,590,628		
	Total	1,298,812,462	1,444,269,834	1,415,819,136		
	Payanua					
4	Revenue General Revenue	70,727,525	75,718,764	77,920,980		
	Federal Funds	1,730,678	4,283,115	4,296,930		
	Other Funds	551,834,312	829,823,308	836,334,650		
	Total	624,292,515	909,825,187	918,552,560		
4	<u>Transportation</u>					
	General Revenue	229,023,010	580,596,245	589,731,345		
	Federal Funds	105,699,795	452,482,788	407,905,410		
	Other Funds	2,895,889,018	3,667,848,455	3,776,557,456		
	Total	3,230,611,822	4,700,927,488	4,774,194,211		
5	Office of Administration					
	General Revenue	1,733,493,855	586,133,170	457,198,456		
	Federal Funds	67,578,466	126,619,758	127,071,718		
	Other Funds	65,185,438	160,866,753	167,545,694		
	Total	1,866,257,759	873,619,681	751,815,868		
5	Employee Benefits					
•	General Revenue	850,929,796	945,990,839	1,010,583,670		
	Federal Funds	270,333,958	329,865,345	340,697,369		
	Other Funds	257,050,182	347,900,989	357,291,944		
	Total	1,378,313,937	1,623,757,173	1,708,572,983		
6	<u>Agriculture</u>					
	General Revenue	15,851,939	28,214,225	15,518,763		
	Federal Funds	5,015,782	11,531,641	16,737,683		
	Other Funds	22,710,673	30,724,637	31,458,496		
	Total	43,578,395	70,470,503	63,714,942		

				FY 2026
House		FY 2024	FY 2025	Governor's
Bill	Department	Expenditures	Appropriations	Recommendation
6	Natural Resources			_
	General Revenue	62,385,008	80,695,261	70,351,844
	Federal Funds	61,211,527	200,224,720	189,710,618
	Other Funds	463,278,442	690,107,184	838,949,291
	Total	586,874,978	971,027,165	1,099,011,753
6	Conservation			
	General Revenue	0	0	0
	Federal Funds	0	0	0
	Other Funds	214,235,628	214,789,816	240,926,315
	Total	214,235,628	214,789,816	240,926,315
7	Economic Development			
	General Revenue	152,377,910	153,264,274	136,238,328
	Federal Funds	88,305,365	2,019,995,155	1,995,992,502
	Other Funds	22,630,542	40,661,137	40,698,432
	Total	263,313,816	2,213,920,566	2,172,929,262
7	Commerce and Insurance			
	General Revenue	6,166,973	6,250,258	2,326,406
	Federal Funds	1,535,150	1,650,000	1,650,000
	Other Funds	60,132,071	72,934,848	79,643,826
	Total	67,834,194	80,835,106	83,620,232
7	Labor and Industrial Relations			
	General Revenue	2,163,482	3,505,108	5,099,313
	Federal Funds	38,858,966	120,006,418	108,150,024
	Other Funds	226,313,194	258,228,887	248,706,379
	Total	267,335,642	381,740,413	361,955,716
8	Public Safety			
	General Revenue	108,652,189	135,621,084	170,837,346
	Federal Funds	263,843,570	566,234,737	431,011,431
	Other Funds	461,458,759	565,324,147	590,251,787
	Total	833,954,518	1,267,179,968	1,192,100,564
8	National Guard			
	General Revenue	8,533,897	12,137,570	9,753,957
	Federal Funds	28,156,720	37,380,301	38,242,275
	Other Funds	3,089,630	6,500,629	7,384,711
	Total	39,780,247	56,018,500	55,380,943
9	Corrections			
	General Revenue	821,387,275	884,958,245	935,433,081
	Federal Funds	2,064,851	5,983,591	6,002,071
	Other Funds	58,665,599	80,744,349	93,452,518
	Total	882,117,725	971,686,185	1,034,887,670

				FY 2026
House		FY 2024	FY 2025	Governor's
Bill	Department	Expenditures	Appropriations	Recommendation
10	Mental Health			
	General Revenue	1,402,824,628	1,585,697,119	1,744,871,975
	Federal Funds	2,208,246,329	2,368,501,071	2,531,056,091
	Other Funds	38,225,158	85,077,937	82,660,987
	Total	3,649,296,116	4,039,276,127	4,358,589,053
10	Health and Senior Services			
	General Revenue	513,474,271	597,179,177	617,217,605
	Federal Funds	1,395,400,247	1,798,671,112	1,657,643,559
	Other Funds	36,031,273	88,570,875	108,304,126
	Total	1,944,905,790	2,484,421,164	2,383,165,290
11	Social Saminos			
- 11	Social Services General Revenue	2,465,484,947	2 770 120 002	2 040 052 765
			2,778,130,983	3,040,953,765
	Federal Funds	8,914,848,828	10,733,406,065	12,717,497,609
	Other Funds Total	2,529,484,925	1,735,404,309	1,764,321,701
	Total	13,909,818,700	15,246,941,357	17,522,773,075
12	Elected Officials			
	General Revenue	113,638,574	149,464,031	171,140,878
	Federal Funds	20,290,914	56,033,195	41,110,053
	Other Funds	74,391,657	105,473,760	105,890,814
	Total	208,321,145	310,970,986	318,141,745
12	<u>Judiciary</u>			
	General Revenue	250,440,289	261,531,737	277,476,704
	Federal Funds	4,167,466	17,656,465	16,567,929
	Other Funds	14,502,945	18,047,961	18,405,518
	Total	269,110,700	297,236,163	312,450,151
12	Public Defender			
	General Revenue	61,088,132	62,584,900	64,870,641
	Federal Funds	306,695	1,125,000	2,435,988
	Other Funds	6,399,718	12,654,038	20,456,938
	Total	67,794,544	76,363,938	87,763,567
40	Oursel Assembly			
12	General Assembly General Revenue	42.460.040	47 OOE EOO	40 600 202
	Federal Funds	43,460,848	47,285,590	48,688,392
		0	0	0
	Other Funds	68,448	394,280	395,400
	Total	43,529,296	47,679,870	49,083,792
13	Real Estate			
	General Revenue	92,646,622	101,161,943	106,930,238
	Federal Funds	20,438,638	26,211,947	26,851,068
	Other Funds	12,053,168	12,311,106	12,516,352
	Total	125,138,428	139,684,996	146,297,658

House		FY 2024 FY 2025						
Bill	Department	Expenditures	Appropriations	Governor's Recommendation				
14	Operating Supplemental	Exponditures	Арргорпинопо	Rodominondation				
	General Revenue		423,777,326					
	Federal Funds		1,497,661,923					
	Other Funds		197,731,920					
	Total	-	2,119,171,169					
20	American Rescue Plan Act							
	General Revenue	105,936,861	599,102,817	475,169,032				
	Federal Funds	702,152,525	2,698,286,806	2,225,414,293				
	Other Funds	222,192	12,067,808	11,974,697				
	Total	808,311,578	3,309,457,431	2,712,558,022				
	Total Operating Budget							
	General Revenue	14,139,942,687	15,372,025,951	15,704,008,253				
	Federal Funds	16,729,283,868	25,531,359,320	25,343,667,231				
	Other Funds	10,208,335,213	11,683,464,728	11,726,482,506				
	Total	41,077,561,768	52,586,849,999	52,774,157,990				
	Capital Improvements - One-Time							
	Projects*							
	General Revenue	421,886,850	127,955,989	275,812,310				
	Federal Funds	109,625,906	168,028,247	206,585,589				
	Other Funds	100,230,693	406,395,250	472,111,749				
	Total	631,743,449	702,379,486	954,509,648				
	Grand Total							
	General Revenue	14,561,829,537	15,499,981,940	15,979,820,563				
	Federal Funds	16,838,909,774	25,699,387,567	25,550,252,820				
	Other Funds	10,308,565,906	12,089,859,978	12,198,594,255				
	Total	41,709,305,217	53,289,229,485	53,728,667,638				

^{*} Reappropriations are recognized in the budget in the first year they are appropriated. Expenditures from reappropriations are recognized in the year in which the expenditure occurred.

				FY 2026
House		FY 2024	FY 2025	Governor's
Bill	Department	Budgeted	Budget	Recommendation
1	Public Debt			
	General Revenue	0.00	0.00	0.00
	Federal Funds	0.00	0.00	0.00
	Other Funds	0.00	0.00	0.00
	Total	0.00	0.00	0.00
2	Elementary and Secondary Education			
	General Revenue	819.39	818.39	818.39
	Federal Funds	958.86	999.36	998.86
	Other Funds	24.75	24.75	24.75
	Total	1,803.00	1,842.50	1,842.00
3	Higher Ed and Workforce Development			
	General Revenue	57.53	57.53	67.53
	Federal Funds	335.97	325.97	325.97
	Other Funds	6.00	6.00	6.00
	Total	399.50	389.50	399.50
4	Revenue			
•	General Revenue	841.02	841.02	841.02
	Federal Funds	4.74	4.74	4.74
	Other Funds	463.29	463.29	478.29
	Total	1,309.05	1,309.05	1,324.05
4	<u>Transportation</u>			
•	General Revenue	0.00	0.00	0.00
	Federal Funds	18.29	18.29	18.29
	Other Funds	5,345.58	5,384.58	5,501.58
	Total	5,363.87	5,402.87	5,519.87
5	Office of Administration			
•	General Revenue	696.10	706.10	763.10
	Federal Funds	315.89	314.89	314.89
	Other Funds	858.47	852.47	859.47
	Total	1,870.46	1,873.46	1,937.46
6	<u>Agriculture</u>			
Ū	General Revenue	95.10	96.77	100.27
	Federal Funds	48.26	49.26	50.76
	Other Funds	333.73	333.73	335.73
	Total	477.09	479.76	486.76
6	Natural Resources			
3	General Revenue	132.25	190.20	191.20
	Federal Funds	355.36	325.41	322.91
	Other Funds	1,226.04	1,198.04	1,200.54
	Total	1,713.65	1,713.65	1,714.65
		,	, - , -	,

House Bill	Department	FY 2024 Budgeted	FY 2025 Budget	FY 2026 Governor's Recommendation
6	Conservation	<u> </u>		
•	General Revenue	0.00	0.00	0.00
	Federal Funds	0.00	0.00	0.00
	Other Funds	1,822.51	1,791.81	1,791.81
	Total	1,822.51	1,791.81	1,791.81
7	Economic Development			
	General Revenue	99.60	99.60	104.60
	Federal Funds	35.18	58.18	52.18
	Other Funds	44.38	44.38	44.38
	Total	179.16	202.16	201.16
7	Commerce and Insurance	40.00	40.00	
	General Revenue	16.00	16.00	16.00
	Federal Funds	0.00	0.00	0.00
	Other Funds	745.22	744.22	760.22
	Total	761.22	760.22	776.22
7	Labor and Industrial Relations	00.00	00.00	00.00
	General Revenue	22.22	22.22	22.22
	Federal Funds	591.05	591.05	591.05
	Other Funds	175.36	175.36	175.36
	Total	788.63	788.63	788.63
8	Public Safety	444.04	444.04	400.04
	General Revenue	441.21	444.21	466.21
	Federal Funds	115.46	115.46	115.46
	Other Funds	4,033.13	4,043.13	4,047.13
	Total	4,589.80	4,602.80	4,628.80
8	National Guard	04.04	04.04	04.04
	General Revenue	81.61 384.12	81.61	81.61
	Federal Funds Other Funds	45.32	386.12	386.12 45.32
	Total	511.05	45.32 513.05	513.05
9	Corrections			
9	General Revenue	10,047.85	10,047.85	10,049.85
	Federal Funds	43.00	43.00	43.00
	Other Funds	251.88	251.88	251.88
	Total	10,342.73	10,342.73	10,344.73
10	Mental Health			
- •	General Revenue	4,947.57	4,947.57	4,952.07
	Federal Funds	2,251.38	2,256.38	2,256.88
	Other Funds	20.50	21.50	21.50
	Total	7,219.45	7,225.45	7,230.45

House Bill	Department	FY 2024 Budgeted	FY 2025 Budget	FY 2026 Governor's Recommendation
10	Health and Senior Services	•	<u> </u>	
	General Revenue	642.93	656.43	656.93
	Federal Funds	991.81	1,000.81	1,003.31
	Other Funds	297.51	302.01	303.01
	Total	1,932.25	1,959.25	1,963.25
11	Social Services			
	General Revenue	2,489.57	2,491.42	2,548.48
	Federal Funds	3,888.64	3,845.29	3,882.23
	Other Funds	365.84	365.84	365.84
	Total	6,744.05	6,702.55	6,796.55
12	Elected Officials			
	General Revenue	597.08	591.08	591.08
	Federal Funds	100.38	95.38	95.38
	Other Funds	282.56	273.56	273.56
	Total	980.02	960.02	960.02
12	Judiciary			
	General Revenue	3,308.30	3,318.30	3,347.30
	Federal Funds	127.25	122.25	122.25
	Other Funds	72.50	72.50	72.50
	Total	3,508.05	3,513.05	3,542.05
12	Public Defender			
	General Revenue	694.13	694.13	694.13
	Federal Funds	0.00	0.00	1.00
	Other Funds	2.00	2.00	2.00
	Total	696.13	696.13	697.13
12	General Assembly			
	General Revenue	689.92	689.92	689.92
	Federal Funds	0.00	0.00	0.00
	Other Funds	1.25	1.25	1.25
	Total	691.17	691.17	691.17
14	Operating Supplemental			
	General Revenue		2.25	
	Federal Funds		0.00	
	Other Funds	<u> </u>	2.00	
	Total		4.25	
20	American Rescue Plan Act			
	General Revenue	0.00	0.00	0.00
	Federal Funds	151.00	151.00	106.00
	Other Funds	0.00	0.00	0.00
	Total	151.00	151.00	106.00

House Bill	Department	FY 2024 Budgeted	FY 2025 Budget	FY 2026 Governor's Recommendation
	Total Operating Budget			
	General Revenue	26,719.38	26,812.60	27,001.91
	Federal Funds	10,565.64	10,551.84	10,585.28
	Other Funds	16,417.82	16,399.62	16,562.12
	Total	53,702.84	53,764.06	54,149.31
	Grand Total			
	General Revenue	26,719.38	26,812.60	27,001.91
	Federal Funds	10,716.64	10,702.84	10,691.28
	Other Funds	16,417.82	16,399.62	16,562.12
	Total	53,853.84	53,915.06	54,255.31

Department of Elementary and Secondary Education Appropriation Bill No. 02

_...

					FY 2026 Governor			
			FY 2025 FINAL		Recommended		Difference	% Change
	General Revenue	\$	3,992,986,991	\$	4,437,650,850	\$	444,663,859	11.1%
Dudget	Federal		2,400,192,506		2,386,438,786		(13,753,720)	(0.6%)
<u>Budget</u>	Other		2,342,399,716		2,185,763,846	\$	(156,635,870)	(6.7%)
	Total	\$	8,735,579,213	\$	9,009,853,482	\$	274,274,269	3.1%
	General Revenue		818.39		818.39		0.00	0.0%
FTE	Federal		999.36		998.86		(0.50)	(0.1%)
FIE	Other		24.75		24.75		0.00	0.0%
	Total	_	1,842.50	_	1,842.00	_	(0.50)	0.0%

Does not include \$280,910,018 recommended in Appropriation Bill 14 (2025). See the Supplemental section of the Missouri budget for details regarding the Department of Elementary and Secondary Education supplemental appropriations.

For more detailed budget information, see the Department Requests with Governor's Recommendations at oa.mo.gov/budget-information/2026-budget-information.

Fiscal Year 2026 recommendations include funds for the following items:

- 1. \$715,005,406 for New Decision Items from the Fiscal Year 2025 appropriation level, including \$464,232,416 general revenue.
 - \$200,000,000 for the foundation formula.
 - \$150,000,000 for the foundation formula to replace other funds.
 - \$85,189,996 federal funds for full authorization payments for the childcare subsidy program.
 - \$54,760,946 federal funds for the child care subsidy program.
 - \$26,786,892 federal funds for distributions to the Special Education Program under IDEA Part B grants.
 - \$21,512,625 federal funds for prospective payments to providers in the child care subsidy program.
 - \$20,792,763 for Early Childhood Special Education programs.
 - \$20,000,000 for career centers. This includes \$15,000,000 in one-time funding to support capital and equipment upgrades and \$5,000,000 in ongoing core funding.
 - \$17,943,229 for the First Steps program, including \$16,625,143 general revenue.
 - \$15,532,183 federal funds for vocational rehabilitation.
 - \$15,208,835 to fully fund school districts' transportation costs for students.
 - \$15,000,000 for the Small Schools Grant Program, pursuant to SB 727 (2024).
 - \$14,705,004 for the High Need Fund.
 - \$10,000,000 federal funds for childcare innovation grants.
 - \$7,000,000 transferred to the Charter School Revolving Capital Improvement Fund to support charter school capital improvements.
 - \$6,700,000 federal funds for the Comprehensive Literacy State Development program.
 - \$6,097,126 federal funds for effective instruction programming under Title II.
 - \$4,680,494 for pay plan, including \$1,855,437 general revenue.
 - \$3,344,106 federal funds for disability determination services.
 - \$3,059,962 for performance based assessments, including \$700,000 general revenue.
 - \$3,000,000 federal funds for the Missouri School for the Severely Disabled.
 - \$2,701,460 federal funds for vocational education distribution to schools under Perkins V.
 - \$1,849,907 federal funds for a statewide longitudinal data system.
 - \$1,599,174 for childcare quality initiatives.
 - \bullet \$1,553,523 federal funds for a dult education and literacy.
 - \$1,272,760 federal funds for Independent Living Centers.
 - \$1,000,000 for career advisement.
 - \$1,000,000 for the Star Academy program.
 - \$700,000 federal funds for early childhood educator scholarships
 - \$639,278 federal funds for the Early Childhood Comprehensive System.
 - \$500,000 federal funds for the Innovative Assessment Demonstration Authority grant.
 - \$345,234 for pay plan to support federal and other funds.
 - \$263,934 federal funds for language acquisition programming under Title III.
 - \$200,000 Assistive Technology Trust Fund for assistive devices for dementia patients and their families.
 - \bullet \$65,975 federal funds for the Missouri Healthy Schools program.

Fiscal Year 2026 recommendations include reductions from the Fiscal Year 2025 core appropriation levels for the following items:

- 1. (\$387,332,878) and (0.50) staff core reduction from the Fiscal Year 2025 appropriation level, including (\$11,775,000) general revenue.
 - (\$150,000,000) for Foundation Formula Other Funds.
 - (\$149,331,531) for Child Care Discretionary.
 - (\$49,561,122) for Child Care Subsidy Discretionary.
 - (\$10,751,886) for ESSER II.
 - (\$6,000,000) for St. Louis Police Foundation Childcare Program.
 - (\$5,199,824) for Child Care Subsidy Children's Division Discretionary.
 - (\$5,100,000) for Imagination Library.
 - (\$2,525,000) for Grow Your Own.
 - (\$2,500,000) for Reading Literacy Program (St. Louis).
 - (\$2,000,000) for Workforce Diploma.
 - (\$1,300,000) for Skills Evaluation Tool.
 - (\$1,160,156) for CRRSA.
 - (\$986,867) for Home Visiting.
 - (\$525,000) for Character Education Initiatives.
 - (\$350,000) for Feminine Hygiene Products.
 - (\$41,492) and (0.50) staff for Office Of Childhood Administration.

Fiscal Year 2026 recommendations include \$53,398,259 in one-time reductions, including \$7,793,557 general revenue.

Division of Financial and Administrative Services	ı	FY 2024 EXPENDITURE	FY 2025 APPROPRIATION	FY 2026 REQUEST	i	FY 2026 GOVERNOR RECOMMENDS
Financial and Administrative Services	\$	6,084,053	\$ 6,036,871	\$ 6,036,871	\$	6,332,777
School District Bond Program		423,619	492,000	492,000		492,000
Federal Grants and Donations		4,010,401	6,050,642	6,050,642		6,050,683
Early Grade Reading Assessments		388,000	400,000	400,000		400,000
Educator Recruitment and Retention		17,403,881	33,421,374	39,197,008		33,421,374
Skills and Competency Programs		1,574,323	3,110,999	1,911,000		611,000
Elementary and Secondary School Emergency Relief		734,369,500	741,158,128	714,246,086		714,249,886
School Nutrition Services		355,822,067	379,081,549	353,176,846		353,180,410
TOTAL	\$	1,120,075,845	\$ 1,169,751,563	\$ 1,121,510,453	\$	1,114,738,130
General Revenue Fund		25,889,389	42,221,478	47,997,112		41,095,729
Federal Fund		1,093,200,418	1,125,838,086	1,073,021,341		1,073,150,401
Other Fund		986,038	1,691,999	492,000		492,000
Total Full-time Equivalent Employees		0.00	0.00	0.00		0.00

Public School Aid	FY 2024 EXPENDITURE	FY 2025 APPROPRIATION	FY 2026 REQUEST	FY 2026 GOVERNOR RECOMMENDS
Foundation - Formula	\$ 3,607,083,176	\$ 3,785,430,822	\$ 4,282,736,000	\$ 3,985,430,822
Foundation - Small Schools Program	15,000,000	15,000,000	30,000,000	30,000,000
Foundation - Transportation	347,297,933	361,366,614	376,575,449	376,575,449
Foundation - Career Education	50,070,590	52,070,590	52,070,590	52,070,590
Teacher Career Ladder	32,444,790	69,325,050	69,325,050	69,325,050
Expanded Pre-Kindergarten	733,830	81,915,431	81,915,431	81,915,431
School District Trust Fund	1,273,740,000	1,306,961,000	1,306,961,000	1,306,961,000
Virtual Education	273,872	589,778	589,778	589,778
Critical Needs	575,401	1,000,000	1,000,000	1,000,000
Grow Your Own	2,182,760	2,525,000	2,525,000	0
STEM Awareness Program	269,175	370,000	370,000	370,000
Computer Science Education Transfer	436,500	450,000	450,000	450,000
Other Public School Aid	1,985,279	5,209,743	5,409,743	3,811,361
TOTAL	\$ 5,332,093,305	\$ 5,682,214,028	\$ 6,209,928,041	\$ 5,908,499,481
General Revenue Fund	3,332,976,751	3,451,097,099	3,978,811,112	3,829,907,552
Federal Fund	249,000	2,000,000	2,000,000	2,000,000
Other Fund	1,998,867,554	2,229,116,929	2,229,116,929	2,076,591,929
Total Full-time Equivalent Employees	0.00	0.00	0.00	0.00

	FY 2024 EXPENDITURE				FY 2026 REQUEST			
Division Of Learning Services								
Excellence in Education Fund	\$	1,930,223	\$	3,250,164	\$	3,250,164	\$	3,285,311
Dyslexia Programs		582,019		600,020		600,020		600,020
Title I Academic Standards and Assessments		262,763,846		279,251,695		279,251,695		279,251,695
Homeless and Comprehensive School Health		4,692,355		12,107,773		12,107,773		12,107,773
Stephen M. Ferman Memorial for Gifted Education		9,027		9,027		9,027		9,027
Scholars and Fine Arts Academies		824,500		850,000		850,000		850,000
School Safety Grants		48,345,138		0		0		0
Community Enrichment Programs		9,502,385		15,919,336		9,319,336		9,320,384
Career and Technical Center Expansion		24,509,895		0		0		0
Career Technology - Maintenance and Repair		5,335,000		5,500,000		5,500,000		5,500,000
Career Centers		0		0		0		20,000,000
Performance Based Assessment		14,698,553		18,023,505		21,083,467		21,083,467
Pathways for Instructionally Embedded Assessment		87,105		767,585		767,585		767,585
Title II Improve Teacher Quality		34,616,190		28,903,291		35,000,417		35,000,417
Title V, Part B - Rural and Low-Income Schools		2,933,193		3,225,567		3,225,567		3,225,567
Title III, Part A - Language Acquisition		5,363,443		4,627,860		4,891,794		4,891,794
Title IV, Part A - Student Support/Academic Enrichment		19,322,962		24,840,341		24,840,341		24,840,341
Character Education Initiatives		436,500		525,000		525,000		0
School Turnaround Act		472,876		975,000		975,000		975,000
Teacher Of The Year		22,234		40,000		40,000		40,000
Project Extended Impact		866,678		3,316,380		3,316,380		3,316,380
Early Childhood Special Education		218,374,095		216,881,267		237,674,030		237,674,030
Parents as Teachers		29,111,229		29,117,175		29,117,175		29,117,175
Home Visiting		9,978,565		15,049,875		14,063,008		14,063,008
Literacy Development Programs		10,411,871		18,950,431		35,807,874		17,906,874
Early Child Comprenhensive System		195,757		255,600		894,878		894,878
School Age Afterschool Program		18,076,264		21,927,583		21,927,583		21,927,583
Child Care Quality Initiatives		21,348,901		43,636,610		45,235,784		55,235,784
Child Care Subsidy and Initiatives		538,663,204		409,099,363		344,957,828		366,470,453
Office Of Childhood Administration		10,456,613		15,508,805		15,467,313		15,993,996
Vocational Rehabilitation		127,812,298		119,506,461		139,655,510		141,930,456
Career Education		43,708,997		45,575,639		49,830,622		47,830,622
Special Education		372,757,726		354,308,774		379,095,666		393,450,670
Missouri Healthy Schools		283,148		283,148		349,123		349,123
Comprehensive School Health		91,257		100,000		100,000		100,000
Missouri Project Aware		1,141,511		1,706,933		1,706,933		1,706,933
Missouri Holocaust Education and Awareness Commission		102,328		122,000		122,000		122,000
Care To Learn		2,425,000		5,000,000		2,500,000		2,500,000
Teacher Recruitment and Retention		800,000		800,000		4,398,000		800,000
Missouri Propane Gas Association		0		1,000,000		0		0
Division of Learning Services		12,247,559		14,985,968		16,835,875		17,338,046
Career Education		0		5,500,000		6,000,000		4,000,000
Star Academy		0		0		0		1,000,000
Early Childhood Coordination		11,227,830		17,319,713		17,319,713		18,019,713
First Steps		70,492,131		69,712,710		88,627,643		87,655,939
Tutoring and Civic Education		640,500		850,000		500,000		500,000
TOTAL	\$	1,937,660,906	\$	1,809,930,599	\$	1,857,740,124	\$	1,901,652,044
General Revenue Fund		499,299,309		446,403,673		624,522,389		505,376,227
Federal Fund		1,349,324,038		1,263,088,384		1,135,979,193		1,299,002,128
Other Fund		89,037,559		100,438,542		97,238,542		97,273,689
Total Full-time Equivalent Employees		0.00		0.00		0.00		0.00

Board Operated Schools	E	FY 2024 XPENDITURE	Δ	FY 2025 APPROPRIATION	FY 2026 REQUEST	FY 2026 GOVERNOR ECOMMENDS
Board Operated Schools	\$	58,245,464	\$	61,719,655	\$ 64,719,655	\$ 66,017,463
School For Deaf Trust Fund		1,350		49,500	49,500	49,500
School For Blind Trust Fund		33,135		1,500,000	1,500,000	1,500,000
Handicapped Children's Trust Fund		0		200,000	200,000	200,000
TOTAL	\$	58,279,949	\$	63,469,155	\$ 66,469,155	\$ 67,766,963
General Revenue Fund		49,880,440		51,911,745	51,911,745	53,199,732
Federal Fund		6,923,024		7,931,555	10,931,555	10,941,376
Other Fund		1,476,485		3,625,855	3,625,855	3,625,855
Total Full-time Equivalent Employees		0.00		0.00	0.00	0.00

Charter Public School Commission	EX	FY 2024 (PENDITURE	AI	FY 2025 PPROPRIATION	FY 2026 REQUEST	FY 2026 GOVERNOR ECOMMENDS
Missouri Charter Public School Commission	\$	2,012,793	\$	3,860,036	\$ 3,860,036	\$ 3,885,131
Charter Public School Revolving Trf		0		0	0	7,000,000
TOTAL	\$	2,012,793	\$	3,860,036	\$ 3,860,036	\$ 10,885,131
General Revenue Fund		0		0	0	7,000,000
Federal Fund		0		500,000	500,000	500,000
Other Fund		2,012,793		3,360,036	3,360,036	3,385,131
Total Full-time Equivalent Employees		0.00		0.00	0.00	0.00

Commission for the Deaf and Hard of Hearing	FY 2024 PENDITURE	АР	FY 2025 PROPRIATION	FY 2026 REQUEST	FY 2026 GOVERNOR COMMENDS
Missouri Commission for the Deaf and Hard of Hearing	\$ 915,261	\$	1,767,076	\$ 1,467,076	\$ 1,486,118
TOTAL	\$ 915,261	\$	1,767,076	\$ 1,467,076	\$ 1,486,118
General Revenue Fund	808,329		1,352,996	1,052,996	1,071,610
Other Fund	106,931		414,080	414,080	414,508
Total Full-time Equivalent Employees	0.00		0.00	0.00	0.00

Missouri Assistive Technology Council	E)	FY 2024 (PENDITURE	AF	FY 2025 PPROPRIATION	FY 2026 REQUEST	FY 2026 GOVERNOR COMMENDS
Missouri Assistive Technology Council	\$	2,983,773	\$	4,586,756	\$ 4,786,756	\$ 4,825,615
TOTAL	\$	2,983,773	\$	4,586,756	\$ 4,786,756	\$ 4,825,615
Federal Fund		562,158		834,481	834,481	844,881
Other Fund		2,421,615		3,752,275	3,952,275	3,980,734
Total Full-time Equivalent Employees		0.00		0.00	0.00	0.00

Department of Higher Education and Workforce Development Appropriation Bill No. 03

			FY 2026 Governor			
		 FY 2025 FINAL	 Recommended	_	Difference	% Change
	General Revenue	\$ 1,280,038,294	\$ 1,238,044,684	\$	(41,993,610)	(3.3%)
Dudget	Federal	57,355,661	71,183,824		13,828,163	24.1%
<u>Budget</u>	Other	106,875,879	106,590,628	\$	(285,251)	(0.3%)
	Total	\$ 1,444,269,834	\$ 1,415,819,136	\$	(28,450,698)	(2.0%)
	General Revenue	57.53	67.53		10.00	17.4%
FTE	Federal	325.97	325.97		0.00	0.0%
FIE	Other	6.00	6.00		0.00	0.0%
	Total	389.50	399.50	_	10.00	2.6%

Does not include \$4,800,000 recommended in Appropriation Bill 14 (2025). See the Supplemental section of the Missouri budget for details regarding the Department of Higher Education and Workforce Development supplemental appropriations.

For more detailed budget information, see the Department Requests with Governor's Recommendations at oa.mo.gov/budget-planning/budget-information/2026-budget-information.

Fiscal Year 2026 recommendations include funds for the following items:

- 1. \$37,021,456 and 10.00 staff for New Decision Items from the Fiscal Year 2025 appropriation level, including \$20,478,544 general revenue.
 - \$11,404,335 federal funds to expand workforce training grants.
 - \$7,521,119 for a core increase to the University of Missouri.
 - \$5,123,828 federal funds to support workforce programs.
 - \$2,675,840 for core increases allocated among community colleges.
 - \$2,000,000 to support the Fast Track Workforce Incentive Grant program.
 - \$1,698,496 for a core increase to Missouri State University.
 - \$999,926 for a core increase to the University of Central Missouri.
 - \$828,992 for a core increase to Southeast Missouri State University.
 - \$752,756 for a core increase to Truman State University.
 - \$714,249 for pay plan to support federal and other funds.
 - \$563,499 for a core increase to Northwest Missouri State University.
 - \bullet \$500,000 and ten staff for the Re-Entry 2030 Initiative to reduce recidivism.
 - \$469,067 for a core increase to Missouri Southern State University.
 - \$401,975 for a core increase to Missouri Western State University.
 - \$350,839 for a core increase to Lincoln University.
 - \$233,540 for pay plan, including \$218,791 general revenue.
 - \$189,246 for a core increase to Lincoln University for the purpose of funding the federal match requirement in the areas of agriculture extension and/or research.
 - \$189,024 for a core increase to Harris-Stowe State University.
 - \$139,923 for a core increase to State Technical College of Missouri.
 - \$113,000 to support the Public Service Officer Survivor Grant Program.
 - \$86,200 for cost of living salary adjustments for the State Historical Society.
 - \$65,602 for commercial driver license compliance.

Fiscal Year 2026 recommendations include the following core reallocations:

• \$7,057 from Workforce Development Administration to the Midwest Higher Education Compact.

Fiscal Year 2026 recommendations include \$63,172,154 in one-time reductions, including \$60,172,154 general revenue.

Higher Education Coordination	E)	FY 2024 (PENDITURE	A	FY 2025 PPROPRIATION	FY 2026 REQUEST	FY 2026 GOVERNOR ECOMMENDS
Higher Education Coordination	\$	3,710,244	\$	4,584,672	\$ 4,584,672	\$ 5,881,570
Student Journey Mapping		97,000		0	0	0
MO Excels Workforce Initiative		38,327,840		54,401,005	33,000,000	0
TOTAL	\$	42,135,084	\$	58,985,677	\$ 37,584,672	\$ 5,881,570
General Revenue Fund		3,705,344		58,919,905	37,518,900	5,815,309
Federal Fund		38,327,840		0	0	0
Other Fund		101,900		65,772	65,772	66,261
Total Full-time Equivalent Employees		0.00		0.00	0.00	0.00

Proprietary School Regulation	FY 2024 PENDITURE	API	FY 2025 PROPRIATION	FY 2026 REQUEST	FY 2026 OVERNOR COMMENDS
Proprietary School Bond	\$ 21,270	\$	200,000	\$ 200,000	\$ 200,000
Proprietary School Regulation	198,908		521,729	3,663,002	601,694
TOTAL	\$ 220,177	\$	721,729	\$ 3,863,002	\$ 801,694
General Revenue Fund	0		10,208	3,151,481	75,913
Other Fund	220,177		711,521	711,521	725,781
Total Full-time Equivalent Employees	0.00		0.00	0.00	0.00

Midwest Higher Education Commission	EX	FY 2024 PENDITURE	APF	FY 2025 PROPRIATION	FY 2026 REQUEST	G	FY 2026 OVERNOR COMMENDS
Midwestern Higher Education Compact	\$	115,000	\$	115,000	\$ 115,000	\$	122,057
TOTAL	\$	115,000	\$	115,000	\$ 115,000	\$	122,057
General Revenue Fund		115,000		115,000	115,000		122,057
Total Full-time Equivalent Employees		0.00		0.00	0.00		0.00

Federal Education Programs	FY 2024 PENDITURE	АР	FY 2025 PROPRIATION	FY 2026 REQUEST	FY 2026 GOVERNOR ECOMMENDS
Federal Grants & Donations	\$ 281,072	\$	500,000	\$ 500,000	\$ 500,000
Other Grants & Donations	47,709		1,000,000	1,000,000	1,000,000
TOTAL	\$ 328,780	\$	1,500,000	\$ 1,500,000	\$ 1,500,000
Federal Fund	281,072		500,000	500,000	500,000
Other Fund	47,709		1,000,000	1,000,000	1,000,000
Total Full-time Equivalent Employees	0.00		0.00	0.00	0.00

Financial Aid	E	FY 2024 EXPENDITURE	FY 2025 APPROPRIATION	FY 2026 REQUEST	F	FY 2026 GOVERNOR RECOMMENDS
Administration	\$	515,909	\$ 587,427	\$ 587,427	\$	626,132
Academic Scholarship Program		16,885,620	27,576,666	27,576,666		27,576,666
Access Missouri Financial Assistance Program		68,701,952	75,421,052	75,421,052		75,421,052
A+ Schools Scholarship Program		46,938,356	60,313,326	60,313,326		60,313,326
Fast-Track Workforce Incentive Grant Program		2,735,400	4,700,000	10,000,000		6,700,000
Advanced Placement Grants		2,500	100,000	100,000		100,000
Public Service Survivor Grant Program		141,968	160,500	273,500		273,500
Returning Heroes		0	0	1,386,596		0
Veteran's Survivors Grant Program		309,943	495,000	495,000		495,000
Minority and Underrepresented Environmental Literacy Program		35,855	36,964	36,964		36,964
Dual Credit/Dual Enrollment Scholarship Program		4,074,000	7,000,000	7,000,000		7,000,000
Nursing Simulation		212,956	0	0		0
Missouri Student Loan Program		0	640,001	640,001		640,001
TOTAL	\$	140,554,459	\$ 177,030,936	\$ 183,830,532	\$	179,182,641
General Revenue Fund		133,969,959	169,240,935	176,040,531		171,392,640
Other Fund		6,584,500	7,790,001	7,790,001		7,790,001
Total Full-time Equivalent Employees		0.00	0.00	0.00		0.00

Workforce Development	E	FY 2024 EXPENDITURE		FY 2025 APPROPRIATION	FY 2026 REQUEST		F	FY 2026 GOVERNOR RECOMMENDS
Missouri Economic Research and Information Center	\$	1,308,028	\$	4,568,216	\$	4,648,399	\$	4,658,982
Workforce Development		12,479,651		16,413,913		23,437,741		21,537,741
Workforce Autism		242,500		250,000		250,000		250,000
Workforce Programs		35,240,961		43,970,772		51,375,107		51,375,107
Future In Action		96,991		0		0		0
TOTAL	\$	49,368,131	\$	65,202,901	\$	79,711,247	\$	77,821,830
General Revenue Fund		8,138,286		7,347,240		8,027,423		6,138,006
Federal Fund		40,229,848		56,855,661		70,683,824		70,683,824
Other Fund		999,997		1,000,000		1,000,000		1,000,000
Total Full-time Equivalent Employees		0.00		0.00		0.00		0.00

Higher Education Initiatives	E)	FY 2024 (PENDITURE	FY 2025 APPROPRIATION	FY 2026 REQUEST	FY 2026 GOVERNOR ECOMMENDS
Missouri University of Science and Technology Project Lead the Way	\$	242,500	\$ 250,000	\$ 250,000	\$ 250,000
Precision Health and Agricultural Sciences		1,972,696	2,300,000	2,300,000	0
Ranken Tech College		0	2,861,649	0	0
Deferred Maintenace and Repair		0	0	27,123,204	0
Ag Leadership Program		0	1,000,000	0	0
TOTAL	\$	2,215,196	\$ 6,411,649	\$ 29,673,204	\$ 250,000
General Revenue Fund		2,215,196	6,411,649	29,673,204	250,000
Total Full-time Equivalent Employees		0.00	0.00	0.00	0.00

Community Colleges	E	FY 2024 EXPENDITURE	FY 2025 APPROPRIATION	FY 2026 REQUEST		FY 2026 GOVERNOR ECOMMENDS
Crowder College	\$	8,246,206	\$ 8,756,281	\$ 9,019,423	\$	8,887,852
East Central College		5,500,312	5,840,538	6,015,968		5,928,253
Jefferson College		8,905,796	9,456,670	9,739,986		9,598,328
Metropolitan Community College		32,225,501	34,218,831	35,245,178		34,732,004
Mineral Area College		6,351,793	6,744,687	6,946,804		6,845,745
Moberly Area Community College		9,255,805	9,828,329	10,125,035		9,976,682
North Central Missouri College		3,717,673	3,947,633	4,066,326		4,006,979
Ozarks Tech Community College		21,742,277	23,087,160	23,784,539		23,435,849
St Charles County Community College		13,028,675	13,834,572	14,251,403		14,042,987
St Louis Community College		43,728,974	46,433,859	47,818,133		47,125,996
State Fair Community College		8,682,878	9,219,964	9,496,577		9,358,270
Three Rivers College		6,612,052	7,021,045	7,231,884		7,126,464
TOTAL	\$	167,997,942	\$ 178,389,569	\$ 183,741,256	\$	181,065,409
General Revenue Fund		157,822,651	167,899,578	173,251,265		170,575,418
Other Fund		10,175,291	10,489,991	10,489,991		10,489,991
Total Full-time Equivalent Employees		0.00	0.00	0.00		0.00

Technical Colleges	E	FY 2024 (PENDITURE	АР	FY 2025 PROPRIATION	FY 2026 REQUEST	FY 2026 GOVERNOR ECOMMENDS
State Technical College Of Missouri	\$	8,784,797	\$	9,328,187	\$ 9,608,033	\$ 9,468,110
TOTAL	\$	8,784,797	\$	9,328,187	\$ 9,608,033	\$ 9,468,110
General Revenue Fund		8,264,667		8,791,970	9,071,816	8,931,893
Other Fund		520,130		536,217	536,217	536,217
Total Full-time Equivalent Employees		0.00		0.00	0.00	0.00

Four-Year Colleges & Universities	E	FY 2024 XPENDITURE	FY 2025 APPROPRIATION	ATION REQUEST		F	FY 2026 GOVERNOR RECOMMENDS
University of Central Missouri	\$	62,778,484	\$ 66,661,690	\$	68,661,541	\$	67,661,616
Truman State University		47,260,412	50,183,736		51,689,248		50,936,492
Missouri Southern State University		29,449,478	31,271,095		32,209,228		31,740,162
Missouri Western State University		25,237,222	26,798,288		27,602,237		27,200,263
Harris-Stowe State University		12,352,492	13,101,563		13,479,610		13,290,587
University of Missouri		473,890,289	503,127,886		518,170,123		510,649,005
Lincoln Univ Mental Hlth Trning		0	100,000		0		0
Lincoln Univ Ag Coaches		0	150,000		0		0
Northwest Missouri State University		35,378,236	37,566,580		38,693,577		38,130,079
Southeast Missouri State University		52,046,707	55,266,091		56,924,074		56,095,083
Missouri State University		106,636,928	113,742,527		116,630,018		114,931,523
Lincoln University		32,157,891	36,005,618		37,085,787		36,545,703
TOTAL	\$	877,188,139	\$ 933,975,074	\$	961,145,443	\$	947,180,513
General Revenue Fund		796,476,983	850,617,697		877,938,066		863,973,136
Other Fund		80,711,156	83,357,377		83,207,377		83,207,377
Total Full-time Equivalent Employees		0.00	0.00		0.00		0.00

University Of Missouri - Related Programs	FY 2024 EXPENDITURE		FY 2025 APPROPRIATION		FY 2026 REQUEST		FY 2026 GOVERNOR ECOMMENDS
University of Missouri-St. Louis International Collaboration	\$	2,328,000	\$	2,400,000	\$	2,400,000	\$ 2,400,000
Missouri Telehealth Network		1,879,511		1,937,640		1,937,640	1,937,640
Missouri Kidney Program		1,697,500		1,750,000		1,750,000	1,750,000
State Historical Society		3,787,339		4,596,472		5,090,628	4,682,672
Spinal Cord Injury Research		29,854		1,500,000		1,500,000	1,500,000
State Seminary Income on Investments		182,551		275,000		275,000	275,000
Univ Of MO Ag Coaches		0		150,000		0	0
TOTAL	\$	9,904,755	\$	12,609,112	\$	12,953,268	\$ 12,545,312
General Revenue Fund		9,692,350		10,684,112		11,178,268	10,770,312
Other Fund		212,405		1,925,000		1,775,000	1,775,000
Total Full-time Equivalent Employees		0.00		0.00		0.00	0.00

Department of Revenue Appropriation Bill No. 04

		_	W 0005 FINAL	_	FY 2026 Governor	D:#	0/ 0 l	
			Y 2025 FINAL	<u>R</u>	ecommended	 Difference	% Change	
	General Revenue	\$	75,718,764	\$	77,920,980	\$ 2,202,216	2.9%	
Dudget	Federal		4,283,115		4,296,930	13,815	0.3%	
<u>Budget</u>	Other		829,823,308		836,334,650	\$ 6,511,342	0.8%	
	Total	\$	909,825,187	\$	918,552,560	\$ 8,727,373	1.0%	
	General Revenue		841.02		841.02	0.00	0.0%	
CTC	Federal		4.74		4.74	0.00	0.0%	
<u>FTE</u>	Other		463.29		478.29	15.00	3.2%	
	Total		1,309.05		1,324.05	 15.00	1.1%	

Does not include \$5,825,262 recommended in Appropriation Bill 14 (2025). See the Supplemental section of the Missouri budget for details regarding the Department of Revenue's supplemental appropriations.

For more detailed budget information, see the Department Requests with Governor's Recommendations at oa.mo.gov/budget-planning/budget-information/2026-budget-information.

Fiscal Year 2026 recommendations include funds for the following items:

- 1. \$9,125,473 and 15.00 staff for New Decision Items from the Fiscal Year 2025 appropriation level, including \$2,502,216 general revenue.
 - \$3,229,508 for pay plan, including \$2,000,138 general revenue.
 - \$3,000,000 Lottery Enterprise Fund for increased vendor related costs.
 - \$1,744,899 Motor Vehicle Administration Technology Fund and 14 staff for temporary sales tax collection and integrated motor vehicle and driver's license system training.
 - \$657,718 for postage rate increases, including \$407,786 general revenue.
 - \$299,126 State Highways and Transportation Department Fund for the Motor Vehicle Financial Responsibility Enforcement and Compliance Program, established in SB 398 (2023).
 - \$99,930 State Highways and Transportation Department Fund and one staff for third-party commercial driver's license site expansions.
 - \$47,692 for assessment maintenance costs and expenses due to increased statewide parcel count.
 - \$46,600 for increased costs to the Systematic Alien Verification for Entitlements Program.

Fiscal Year 2026 recommendations include \$398,100 in one-time reductions, including \$300,000 general revenue.

Administration Division	E)	FY 2024 KPENDITURE	Δ	FY 2025 APPROPRIATION	FY 2026 REQUEST		FY 2026 GOVERNOR ECOMMENDS
Administration Division	\$	4,348,598	\$	7,161,075	\$ 7,552,473	\$	7,673,407
Postage		3,473,264		3,963,377	4,371,163		4,371,163
Port Aim Zones		0		2,091,155	2,091,155		2,091,155
Time Zone Distributions		0		1,000,000	1,000,000		1,000,000
TOTAL	\$	7,821,862	\$	14,215,607	\$ 15,014,791	\$	15,135,725
General Revenue Fund		5,295,695		6,034,408	6,833,592		6,949,501
Federal Fund		1,547,644		3,542,152	3,542,152		3,545,493
Other Fund		978,524		4,639,047	4,639,047		4,640,731
Total Full-time Equivalent Employees		0.00		0.00	0.00		0.00

Taxation Division	E	FY 2024 XPENDITURE	Α	FY 2025 PPROPRIATION	FY 2026 REQUEST	FY 2026 GOVERNOR ECOMMENDS
Taxation Division	\$	26,050,857	\$	28,468,743	\$ 28,193,743	\$ 29,328,924
Integrated Tax System		7,452,262		7,650,000	7,650,000	7,650,000
TOTAL	\$	33,503,119	\$	36,118,743	\$ 35,843,743	\$ 36,978,924
General Revenue Fund		32,701,371		34,991,359	34,716,359	35,813,072
Other Fund		801,748		1,127,384	1,127,384	1,165,852
Total Full-time Equivalent Employees		0.00		0.00	0.00	0.00

Motor Vehicle and Driver Licensing Division	E	FY 2024 (PENDITURE	A	FY 2025 PPROPRIATION	FY 2026 REQUEST	FY 2026 GOVERNOR COMMENDS
Motor Vehicle and Driver Licensing Division	\$	1,194,287	\$	1,697,897	\$ 1,672,897	\$ 1,701,060
TOTAL	\$	1,194,287	\$	1,697,897	\$ 1,672,897	\$ 1,701,060
General Revenue Fund		846,458		900,753	875,753	893,996
Federal Fund		0		257,315	257,315	257,350
Other Fund		347,829		539,829	539,829	549,714
Total Full-time Equivalent Employees		0.00		0.00	0.00	0.00

Legal Services Division	EX	FY 2024 PENDITURE	AF	FY 2025 PPROPRIATION	FY 2026 REQUEST	FY 2026 GOVERNOR COMMENDS
Legal Services Division	\$	3,176,675	\$	3,872,974	\$ 3,892,576	\$ 3,970,648
TOTAL	\$	3,176,675	\$	3,872,974	\$ 3,892,576	\$ 3,970,648
General Revenue Fund		2,442,732		2,729,153	2,748,755	2,780,844
Federal Fund		183,034		483,648	483,648	494,087
Other Fund		550,909		660,173	660,173	695,717
Total Full-time Equivalent Employees		0.00		0.00	0.00	0.00

Highway Collections	E	FY 2024 KPENDITURE	АР	FY 2025 PROPRIATION	FY 2026 REQUEST	FY 2026 GOVERNOR ECOMMENDS
Highway Collections	\$	28,907,297	\$	33,224,291	\$ 36,105,678	\$ 36,586,696
TOTAL	\$	28,907,297	\$	33,224,291	\$ 36,105,678	\$ 36,586,696
General Revenue Fund		11,239,403		12,341,864	12,388,464	12,874,296
Other Fund		17,667,894		20,882,427	23,717,214	23,712,400
Total Full-time Equivalent Employees		0.00		0.00	0.00	0.00

State Tax Commission	EX	FY 2024 (PENDITURE	АР	FY 2025 PROPRIATION	FY 2026 REQUEST	FY 2026 GOVERNOR ECOMMENDS
State Tax Commission	\$	2,751,102	\$	2,913,236	\$ 2,913,236	\$ 3,053,588
TOTAL	\$	2,751,102	\$	2,913,236	\$ 2,913,236	\$ 3,053,588
General Revenue Fund		2,751,102		2,913,236	2,913,236	3,053,588
Total Full-time Equivalent Employees		0.00		0.00	0.00	0.00

Distributions	E	FY 2024 XPENDITURE	FY 2025 APPROPRIATION	FY 2026 REQUEST	F	FY 2026 GOVERNOR RECOMMENDS
Prosecting Attorneys and Collection Agency Fees	\$	1,021,319	\$ 2,900,000	\$ 2,900,000	\$	2,900,000
County Lien Filing Fees		36,244	200,000	200,000		200,000
Assessment Maintenance		11,181,301	11,267,191	11,314,883		11,314,883
Appropriated Tax Credits		194,000	500,000	200,000		200,000
Motor Fuel Tax Distribution		276,983,763	536,000,000	536,000,000		536,000,000
Emblem Use Fee Distribution		16,857	34,100	34,100		34,100
County Stock Ins Tax Distribtn		135,700	135,700	135,700		135,700
Offset Debts With Tax Credits		145,103	300,000	300,000		300,000
Income Tax Check Off Transfer		160,692	471,000	471,000		471,000
Highway Fund Transfer		2,559,549	0	0		0
TOTAL	\$	292,434,527	\$ 551,807,991	\$ 551,555,683	\$	551,555,683
General Revenue Fund		15,450,764	15,807,991	15,555,683		15,555,683
Other Fund		276,983,763	536,000,000	536,000,000		536,000,000
Total Full-time Equivalent Employees		0.00	0.00	0.00		0.00

State Lottery Commission	E	FY 2024 XPENDITURE	Α	FY 2025 PPROPRIATION	FY 2026 REQUEST		FY 2026 GOVERNOR ECOMMENDS
Lottery Commission - Operating	\$	62,418,005	\$	65,696,455	\$ 67,296,455	\$	69,292,243
Lottery Commission - Prizes		192,085,641		200,277,993	200,277,993		200,277,993
TOTAL	\$	254,503,646	\$	265,974,448	\$ 267,574,448	\$	269,570,236
Other Fund		254,503,646		265,974,448	267,574,448		269,570,236
Total Full-time Equivalent Employees		0.00		0.00	0.00		0.00

Department of Transportation Appropriation Bill No. 04

_..

					FY 2026 Governor			
			FY 2025 FINAL	AL Recommended			Difference	% Change
	General Revenue	\$	580,596,245	\$	589,731,345	\$	9,135,100	1.6%
Dudget	Federal		452,482,788		407,905,410		(44,577,378)	(9.9%)
Budget	Other		3,667,848,455		3,776,557,456	\$	108,709,001	3.0%
	Total	\$	4,700,927,488	\$	4,774,194,211	\$	73,266,723	1.6%
	General Revenue		0.00		0.00		0.00	-
CTC	Federal		18.29		18.29		0.00	0.0%
FTE	Other		5,384.58		5,501.58		117.00	2.2%
	Total	_	5,402.87	_	5,519.87	_	117.00	2.2%

For more detailed budget information, see the Department Requests with Governor's Recommendations at oa.mo.gov/budget-planning/budget-information/2026-budget-information.

Fiscal Year 2026 recommendations include funds for the following items:

- 1. \$649,559,358 and 117.00 staff for New Decision Items from the Fiscal Year 2025 appropriation level, including \$307,741,192 general revenue.
 - \$150,000,000 to utilize prior year unspent funds for right of way acquisition and utility improvements in Butler County along U.S. Highway 67 from County Road 352 south to the Arkansas state line, including \$60,000,000 general revenue.
 - \$127,280,490 State Road Fund and 117 staff for commission-approved increases.
 - \$100,000,000 to utilize prior year unspent funds for maintenance and repair of low-volume roads.
 - \$49,000,000 to utilize prior year unspent funding for railroad grade crossing safety projects.
 - \$40,000,000 Budget Stabilization Fund to utilize prior year unspent funds for Interstate 70 service road access improvements in Warren County.
 - \$38,000,000 Budget Stabilization Fund to utilize prior year unspent funds for the construction of passing lanes on US Highway 65 between Buffalo and Warsaw.
 - \$20,000,000 to utilize prior year unspent funds for the planning, design, and construction of an interchange and road improvements on Interstate 49 and US Highway 58 in Cass County.
 - \$19,702,749 to utilize prior year unspent funding for an Interstate 44 environmental impact assessment.
 - \$17,000,000 for planning, design, and construction of a road in Platte County.
 - \$12,200,000 federal funds for capital improvements at the Jefferson City Regional Airport and Rosecrans Memorial Airport in St. Joseph.
 - \$11,716,661 to utilize prior year unspent funds for maintenance, repairs, and upgrades of the Interstate 55 Outer Service Road connection in Jefferson County.
 - \$10,550,000 to utilize prior year unspent funds for airport capital improvements at the Rosecrans Memorial Airport in St. Joseph and Cape Girardeau Airport passenger terminal.
 - \$10,000,000 federal funds to utilize prior year unspent funding for railroad grade crossing safety projects.
 - \$9,500,000 Budget Stabilization to utilize prior year unspent funds for the design, grading and site work for a new air national guard hangar and relocation of fueling facilities at the Rosecrans Memorial Airport.
 - \$6,700,000 Budget Stabilization Fund to utilize prior year unspent funds for Jefferson County port capital improvements.
 - \$4,700,000 to utilize prior year unspent funds for the planning, design, and construction of an intersection and road improvements on US Highway 65 and Missouri Route B in Pettis County.
 - \$4,200,000 to utilize prior year unspent funds for improvements to US Highway 63 in Columbia.
 - \$4,000,000 to utilize prior year unspent funds for Pemiscot County port capital improvements.
 - \$3,400,000 Budget Stabilization Fund to utilize prior year unspent funds for repairs and upgrades to LeCompte Road in Springfield.
 - \$3,221,782 to support passenger rail service between Kansas City and St. Louis.
 - \$3,000,000 Budget Stabilization Fund to utilize prior year unspent funds for non-profit organizations to develop and implement an integrated transit planning system and services for seniors, veterans, and the disabled.
 - \$1,300,000 to utilize prior year unspent funds for airport capital improvements at the Kirksville Regional Airport.
 - \$1,000,000 to utilize prior year unspent funds for an engineering study and maintenance on the Highway BB bridge over Interstate 35 in Cameron.
 - \$1,000,000 to utilize prior year unspent funds for a passenger rail station at De Soto.
 - \$500,000 federal funds for public transit bus purchases.
 - \$500,000 Budget Stabilization Fund to utilize prior year unspent funds for capital improvements at the Southeast Missouri Port.
 - \$400,000 federal funds for commercial motor vehicle safety grants.
 - \$350,000 to utilize prior year unspent funds for the planning, design, and construction of an additional turn lane for the Kirbyville School District.
 - \$200,000 State Transportation Fund for assistance to public ports.
 - \bullet \$137,676 federal and other funds for a market-based compensation pay plan.

Fiscal Year 2026 recommendations include reductions from the Fiscal Year 2025 core appropriation levels for the following items:

- 1. (\$55,169,872) core reduction from the Fiscal Year 2025 appropriation level, including (\$9,568,092) general revenue.
 - (\$18,839,878) for Bridge Repair Program.
 - (\$15,128,467) for Rural Formula Transit Grants.
 - (\$14,641,362) for Transportation Cost-Share Program.
 - (\$5,000,000) for Transit Funds for State.
 - (\$1,287,105) for Federal Aviation Assistance.
 - (\$273,060) for Airport Capital Improvements.

Fiscal Year 2026 recommendations include \$521,122,763 in one-time reductions, including \$289,038,000 general revenue.

Highway Administration	E	FY 2024 XPENDITURE	A	FY 2025 FY 2026 APPROPRIATION REQUEST		FY 2026 GOVERNOR RECOMMENDS	
Administration	\$	24,575,414	\$	30,637,633	\$	32,107,638	\$ 31,511,766
TOTAL	\$	24,575,414	\$	30,637,633	\$	32,107,638	\$ 31,511,766
General Revenue Fund		0		1		1	1
Federal Fund		5,000		5,000		5,000	5,000
Other Fund		24,570,414		30,632,632		32,102,637	31,506,765
Total Full-time Equivalent Employees		0.00		0.00		0.00	0.00

Fringe Benefits	E	FY 2024 EXPENDITURE	Al	FY 2025 PPROPRIATION	FY 2026 REQUEST	FY 2026 GOVERNOR ECOMMENDS
Fringe Benefits	\$	229,888,459	\$	275,964,753	\$ 295,444,387	\$ 284,786,930
TOTAL	\$	229,888,459	\$	275,964,753	\$ 295,444,387	\$ 284,786,930
Federal Fund		658,896		946,098	1,023,350	967,671
Other Fund		229,229,564		275,018,655	294,421,037	283,819,259
Total Full-time Equivalent Employees		0.00		0.00	0.00	0.00

Fleet, Facilities, and Information Systems	E	FY 2024 EXPENDITURE	AI	FY 2025 PPROPRIATION	FY 2026 REQUEST	R	FY 2026 GOVERNOR RECOMMENDS
Fleet, Facilities, and Information Systems	\$	110,247,659	\$	123,199,906	\$ 138,812,955	\$	132,812,955
TOTAL	\$	110,247,659	\$	123,199,906	\$ 138,812,955	\$	132,812,955
Other Fund		110,247,659		123,199,906	138,812,955		132,812,955
Total Full-time Equivalent Employees		0.00		0.00	0.00		0.00

System Management	E	FY 2024 EXPENDITURE	A	FY 2025 FY 2026 APPROPRIATION REQUEST		FY 2026 GOVERNOR RECOMMENDS	
System Management	\$	451,493,455	\$	604,762,311	\$	663,980,696	\$ 654,357,056
TOTAL	\$	451,493,455	\$	604,762,311	\$	663,980,696	\$ 654,357,056
General Revenue Fund		0		100,000,000		100,000,000	100,000,000
Federal Fund		25,443,876		31,364,279		31,913,580	31,795,943
Other Fund		426,049,579		473,398,032		532,067,116	522,561,113
Total Full-time Equivalent Employees		0.00		0.00		0.00	0.00

Highway Construction	ı	FY 2024 EXPENDITURE		FY 2025 APPROPRIATION	FY 2026 REQUEST	ı	FY 2026 GOVERNOR RECOMMENDS
Construction	\$	2,212,583,635	\$	3,093,630,560	\$ 3,153,026,079	\$	3,151,882,880
Bridge Repair Program		18,203,706		18,839,878	0		0
Bonding for Bridges		45,244,525		45,550,000	45,550,000		45,550,000
Transportation Cost-Share Program		16,097,479		89,062,041	74,420,679		74,420,679
I-49 & Us 58		0		20,000,000	20,000,000		20,000,000
Platte County Road Replacement		0		0	0		17,000,000
Lecompt Rd Industry Upgrd		0		3,400,000	3,400,000		3,400,000
TOTAL	\$	2,292,129,345	\$	3,270,482,479	\$ 3,296,396,758	\$	3,312,253,559
General Revenue Fund		187,160,261		369,862,041	364,986,419		381,986,419
Federal Fund		10,758,523		159,400,000	149,053,670		149,053,670
Other Fund		2,094,210,561		2,741,220,438	2,782,356,669		2,781,213,470
Total Full-time Equivalent Employees		0.00		0.00	0.00		0.00

Multimodal Operations and Programs	E	FY 2024 EXPENDITURE	FY 2025 APPROPRIATION	FY 2026 REQUEST	F	FY 2026 GOVERNOR RECOMMENDS
Multimodal Operations	\$	14,058,183	\$ 16,953,937	\$ 17,230,301	\$	12,035,089
Capital Improvements - Sec 5310 (16)		3,744,434	14,300,000	14,300,000		14,300,000
Rural Formula Transit Grants		29,591,818	59,328,467	44,200,000		44,200,000
Cap Grants-Sec 5309 (Sec 3)		305,857	1,000,000	1,000,000		1,000,000
Planning Grants-Sec 5303 (8)		295,869	1,500,000	1,500,000		1,500,000
Federal Transit Programs		8,964,065	13,900,000	13,900,000		13,900,000
Aid for Transportation of Elderly, Disabled, and Low-Income Citizens		4,888,234	5,000,000	5,000,000		5,000,000
State Safety Oversight Program		379,118	632,453	632,453		632,453
State Passenger Rail Assistance and Station Improvements		14,525,000	16,035,000	23,737,314		19,256,782
Railroad Grade Crossing Safety		3,856,223	52,000,000	52,000,000		52,000,000
State Aid for Airports/Federal Aviation Assistance		23,004,620	108,987,105	107,700,000		107,700,000
State Aid to Port Authorities		13,033,214	42,843,340	46,750,574		23,820,577
Federal Rail, Port, and Freight Assistance Program		1,727,012	36,000,000	36,000,000		36,000,000
Freight Enhancement		1,017,970	4,250,000	4,250,000		4,250,000
Airport Capital Improvements		2,885,875	23,150,104	22,877,044		22,877,044
TOTAL	\$	122,277,491	\$ 395,880,406	\$ 391,077,686	\$	358,471,945
General Revenue Fund		41,862,749	110,734,203	122,225,457		107,744,925
Federal Fund		68,833,500	260,767,411	244,013,123		226,083,126
Other Fund		11,581,242	24,378,792	24,839,106		24,643,894
Total Full-time Equivalent Employees		0.00	0.00	0.00		0.00

		<u>_</u> F	Y 2025 FINAL	R	FY 2026 Governor ecommended	_	Difference	% Change
	General Revenue	\$	586,133,170	\$	457,198,456	\$	(128,934,714)	(22.0%)
Budget	Federal		126,619,758		127,071,718		451,960	0.4%
Buuget	Other		160,866,753		167,545,694	\$	6,678,941	4.2%
	Total	\$	873,619,681	\$	751,815,868	\$	(121,803,813)	(13.9%)
	General Revenue		706.10		763.10		57.00	8.1%
FTE	Federal		314.89		314.89		0.00	0.0%
FIE	Other		852.47		859.47	_	7.00	0.8%
	Total		1,873.46		1,937.46		64.00	3.4%

Does not include \$22,772,284 recommended in Appropriation Bill 14 (2025). See the Supplemental section of the Missouri budget for details regarding the Office of Administration supplemental appropriations.

For more detailed budget information, see the Department Requests with Governor's Recommendations at oa.mo.gov/budget-planning/budget-information/2026-budget-information.

Fiscal Year 2026 recommendations include funds for the following items:

- 1. \$127,716,143 and 23.00 staff for New Decision Items from the Fiscal Year 2025 appropriation level, including \$117,938,342 general revenue.
 - \$30,000,000 This item requests a transfer from GR to the Budget Stabilization Fund.
 - \$27,839,095 and six staff for agency-supported maintenance of systems associated with digital government transformation.
 - \$17,500,000 for planning and logistics related to the 2026 World Cup.
 - \$17,200,000 for the acquisition of a new state office building in the St. Louis region in order to consolidate state properties.
 - \$6,000,000 for maintaining the ShareMo program which captures citizens' feedback on their experiences with state services for enhanced process improvements.
 - \bullet \$5,135,997 for pay plan, including \$3,974,685 general revenue.
 - \$4,200,000 for debt service on Missouri State Fair project bonds.
 - \$3,331,900 for a new Department of Elementary and Secondary Education foundation formula calculation system.
 - \$3,000,000 for interest payments on federal grant monies.
 - \$2,500,000 Funding for the Missouri Sheriffs' Retirement System.
 - \$2,474,506 Professional Registration Fees Fund for maintaining the new Department of Commerce and Insurance professional e-licensing software system.
 - \$2,013,744 other funds for development of a new system for tracking financial and project data for the State Revolving Fund loan and grant programs.
 - \$1,427,739 Missouri Veterans' Homes Fund for implementing a modern electronic health records software.
 - \$1,400,000 and four staff for enhancement of State of Missouri data security capabilities.
 - \$1,200,000 Guaranty Agency Operating Fund for upgrades to the Department of Higher Education and Workforce Development system used to administer state student financial aid.
 - \$1,145,600 federal and other funds and one staff for a Children's Trust Fund In Lieu of Services home visiting program.
 - \$410,000 This item includes funding for five staff necessary for ongoing support of the Missouri Vital Enterprise Resource System after implementation.
 - \$372,162 for supporting the America 250 MO Commission.
 - \$354,900 Missouri Veterans' Homes Fund for a new software to ensure Missouri Veterans' Homes residents' safety.
 - \$100,000 to restore funding to the Division of Accounting.
 - \$45,500 for access to state and national economic data used to build and implement a constitutionally balanced budget.
 - \$35,000 This item requests funding for a salary increase for the State Budget Director.
 - \$30,000 for reimbursements to counties for expenses related to the prosecution of crimes occurring within institutions under the supervision and management of the Department of Corrections.
 - \$0 and one staff for Missouri Public Entity Risk Management Fund.
 - \$0 and three staff for a statewide warehouse.
 - \$0 and three staff for a multi-agency laboratory campus.

Fiscal Year 2026 recommendations include reductions from the Fiscal Year 2025 core appropriation levels for the following items:

- 1. (\$2,942,825) and (2.00) staff core reduction from the Fiscal Year 2025 appropriation level, including (\$2,942,525) general revenue.
 - (\$2,663,450) for Rewards & Recognition.
 - (\$206,000) for Employee Referral Program.
 - (\$61,825) for Bpb Debt Service.
 - (\$6,150) for Fulton State Hosp Bond Transfr.
 - (\$5,100) for Missouri Historical Society Building Debt Service.
 - (\$300) for L/P Debt Payments.
 - \bullet \$0 and (1.00) staff for America 250 Mo Commission.
 - \$0 and (1.00) staff for Missouri Public Entity Risk Management.

- Fiscal Year 2026 recommendations include the following core reallocations:

 \$910,000 other funds from Information Technology Services counted appropriations to non-counted appropriations to align spending.

 \$57,524 Federal Surplus Property Fund from General Services counted appropriations to non-count appropriations to

 - \$950, pack Federal Surplus Property Fund from Board of Public Buildings debt service non-counted appropriations to align spending.

Fiscal Year 2026 recommendations include \$245,299,997 in one-time reductions, including \$243,619,961 general revenue.

Fiscal Year 2026 recommendations include the following transfers:

- (\$310,570) transferred to Real Estate for state-owned space needs.
- 43 staff transferred from ARPA to the Information Technology Services Division.

Commissioner's Office	EX	FY 2024 EXPENDITURE		FY 2025 PPROPRIATION	FY 2026 REQUEST	FY 2026 GOVERNOR RECOMMENDS	
Office of Equal Opportunity	\$	426,291	\$	514,431	\$ 514,431	\$	527,562
Judicial Electronic Monitoring Pilot		3,897,018		4,000,000	4,000,000		4,000,000
Prescription Drug Monitoring		907,936		1,455,110	1,455,110		1,466,815
America 250 Mo Commission		0		437,162	0		372,162
Commissioner's Office		1,044,408		1,213,198	1,213,198		1,282,140
TOTAL	\$	6,275,653	\$	7,619,901	\$ 7,182,739	\$	7,648,679
General Revenue Fund		6,275,653		7,619,901	7,182,739		7,648,679
Total Full-time Equivalent Employees		0.00		0.00	0.00		0.00

Accounting	E	FY 2024 (PENDITURE	AF	FY 2025 PPROPRIATION	FY 2026 REQUEST	FY 2026 GOVERNOR ECOMMENDS
Accounting	\$	5,501,800	\$	16,818,910	\$ 16,780,441	\$ 17,760,238
TOTAL	\$	5,501,800	\$	16,818,910	\$ 16,780,441	\$ 17,760,238
General Revenue Fund		5,501,800		16,818,910	16,780,441	17,760,238
Total Full-time Equivalent Employees		0.00		0.00	0.00	0.00

Budget and Planning	EX	FY 2024 PENDITURE	AF	FY 2025 PPROPRIATION	FY 2026 REQUEST	FY 2026 GOVERNOR ECOMMENDS
Budget and Planning	\$	2,306,774	\$	2,392,102	\$ 2,465,063	\$ 2,645,359
Census Preparation		7,294		27,461	0	0
TOTAL	\$	2,314,068	\$	2,419,563	\$ 2,465,063	\$ 2,645,359
General Revenue Fund		2,314,068		2,419,563	2,465,063	2,645,359
Total Full-time Equivalent Employees		0.00		0.00	0.00	0.00

Information Services	E	FY 2024 EXPENDITURE	Al	FY 2025 PPROPRIATION	FY 2026 REQUEST	FY 2026 GOVERNOR ECOMMENDS
ITSD Consolidation	\$	240,516,390	\$	398,341,497	\$ 417,771,959	\$ 439,647,063
eProcurement		4,805,007		5,000,000	5,000,000	5,000,000
TOTAL	\$	245,321,397	\$	403,341,497	\$ 422,771,959	\$ 444,647,063
General Revenue Fund		143,101,865		183,179,694	204,468,219	217,801,336
Federal Fund		50,802,513		115,377,341	114,727,341	115,483,210
Other Fund		51,417,019		104,784,462	103,576,399	111,362,517
Total Full-time Equivalent Employees		0.00		0.00	0.00	0.00

Personnel	EX	FY 2024 EXPENDITURE		FY 2025 APPROPRIATION	FY 2026 REQUEST	FY 2026 GOVERNOR RECOMMENDS		
Personnel	\$	6,189,810	\$	7,650,739	\$ 7,620,739	\$	7,850,420	
Employee Suggestion Award		16,117		20,000	20,000		20,190	
Rewards & Recognition		2,982,487		6,663,450	6,663,450		4,000,000	
Employee Referral Program		18,000		406,000	406,000		202,000	
Center for Operational Excellence		484,140		3,651,591	681,591		713,443	
Analytical Data For Hiring		164,091		2,200,000	2,200,000		2,200,000	
TOTAL	\$	9,854,645	\$	20,591,780	\$ 17,591,780	\$	14,986,053	
General Revenue Fund		9,850,733		20,591,780	17,591,780		14,986,053	
Federal Fund		3,662		0	0		0	
Other Fund		250		0	0		0	
Total Full-time Equivalent Employees		0.00		0.00	0.00		0.00	

Purchasing	EX	FY 2024 (PENDITURE	AF	FY 2025 PPROPRIATION	FY 2026 REQUEST	FY 2026 GOVERNOR ECOMMENDS
Purchasing	\$	2,529,024	\$	3,007,449	\$ 3,007,449	\$ 3,170,681
TOTAL	\$	2,529,024	\$	3,007,449	\$ 3,007,449	\$ 3,170,681
General Revenue Fund		2,505,053		2,979,622	2,979,622	3,140,237
Federal Fund		11,463		13,839	13,839	15,140
Other Fund		12,509		13,988	13,988	15,304
Total Full-time Equivalent Employees		0.00		0.00	0.00	0.00

Facilities Management	FY 2024 PENDITURE	AF	FY 2025 PPROPRIATION	FY 2026 REQUEST	F	FY 2026 GOVERNOR RECOMMENDS
State Capitol Commission Fund	\$ 0	\$	25,000	\$ 25,000	\$	25,000
Asset Management	626,453		0	0		0
TOTAL	\$ 626,453	\$	25,000	\$ 25,000	\$	25,000
General Revenue Fund	626,453		0	0		0
Other Fund	0		25,000	25,000		25,000
Total Full-time Equivalent Employees	0.00		0.00	0.00		0.00

General Services	E	FY 2024 EXPENDITURE		FY 2025 APPROPRIATION	FY 2026 REQUEST	FY 2026 GOVERNOR RECOMMENDS		
General Services	\$	1,345,670	\$	1,433,886	\$ 1,433,886	\$	1,494,242	
State Legal Expense Fund		17,402,074		33,607,565	33,607,565		33,607,565	
Surplus Property		857,035		1,768,627	1,711,103		1,752,409	
Fixed Price Vehicle Program		194,347		1,495,994	1,495,994		1,495,994	
Surplus Property Sale Proceed		1,687		299,894	299,894		299,894	
TOTAL	\$	19,800,811	\$	38,605,966	\$ 38,548,442	\$	38,650,104	
General Revenue Fund		15,606,882		20,058,886	20,058,886		20,119,242	
Other Fund		4,193,930		18,547,080	18,489,556		18,530,862	
Total Full-time Equivalent Employees		0.00		0.00	0.00		0.00	

Assigned Programs	FY 2024 EXPENDITURE		Α	FY 2025 APPROPRIATION	FY 2026 REQUEST	FY 2026 GOVERNOR RECOMMEND		
Administrative Hearing Commission	\$	1,096,487	\$	1,624,465	\$ 1,624,465	\$	1,694,269	
Office of Child Advocate		462,669		609,895	605,565		641,545	
Children's Trust Fund		13,852,047		9,236,667	9,236,667		10,410,245	
Governor's Council on Disability		231,995		255,959	255,959		272,684	
Missouri Ethics Commission		1,456,125		1,825,194	1,825,194		1,900,901	
TOTAL	\$	17,099,323	\$	13,552,180	\$ 13,547,850	\$	14,919,644	
General Revenue Fund		5,200,029		6,222,034	6,217,704		6,397,607	
Federal Fund		9,117,204		2,176,605	2,176,605		3,253,368	
Other Fund		2,782,089		5,153,541	5,153,541		5,268,669	
Total Full-time Equivalent Employees		0.00		0.00	0.00		0.00	

Debt & Related Obligations	FY 2024 EXPENDITUR		FY 2025 APPROPRIATION	FY 2026 REQUEST	FY 2026 GOVERNOR ECOMMENDS
Board of Public Buildings Debt Service	\$	64,277,605	\$ 64,303,111	\$ 64,242,246	\$ 64,242,246
Lease/Purchase Debt Service		2,401,719	2,408,657	2,408,357	19,608,357
Missouri Historical Society Building Debt Service		2,302,944	2,297,269	2,292,169	2,292,169
Fifa		50,000,000	17,500,000	0	17,500,000
Fifa-Cap Improv		90,122	0	0	0
Debt Management		5,645	83,300	83,300	83,300
Convention and Sports Complex Projects		6,833,333	5,000,000	5,000,000	5,000,000
Fulton State Hospital Bonding		8,597,708	8,702,500	8,696,350	8,696,350
Oa I70 Transfer		1,400,000,000	0	0	0
Missouri Sheriff's Association Retirement		2,500,000	2,500,000	0	2,500,000
I-44 Improvement Transfer		0	213,750,000	0	0
State Fair Bond Debt Service		0	0	0	4,200,000
TOTAL	\$	1,537,009,077	\$ 316,544,837	\$ 82,722,422	\$ 124,122,422
General Revenue Fund		1,530,800,998	310,330,780	76,507,705	117,907,705
Other Fund		6,208,079	6,214,057	6,214,717	6,214,717
Total Full-time Equivalent Employees		0.00	0.00	0.00	0.00

Administrative Disbursements	E	FY 2024 XPENDITURE	FY 2025 APPROPRIATION	FY 2026 REQUEST	F	FY 2026 GOVERNOR RECOMMENDS
Cash Management Improvement Act	\$	5,106,986	\$ 2,440,000	\$ 5,440,000	\$	5,440,000
Budget Reserve Interest		1,215	6,000,000	6,000,000		6,000,000
Budget Reserve Required Transfer		5,899,936	31,858,625	31,858,625		31,858,625
Other Fund Corrections		631,289	800,000	800,000		800,000
Statewide Dues		130,200	222,000	222,000		222,000
Flood Control Lands Grant		2,292,783	1,800,000	1,800,000		1,800,000
National Forest Reserve Grant		4,557,927	6,500,000	6,500,000		6,500,000
County Prosecution Reimbursements		30,000	30,000	60,000		60,000
Regional Planning Commissions		543,200	560,000	560,000		560,000
Elected Officials Transition		0	150,000	0		0
Non-Entitlement Muni Dist		731,972	731,973	0		0
Budget Stabilization Transfer		0	0	0		30,000,000
TOTAL	\$	19,925,508	\$ 51,092,598	\$ 53,240,625	\$	83,240,625
General Revenue Fund		11,710,322	15,912,000	18,792,000		48,792,000
Federal Fund		7,643,624	9,051,973	8,320,000		8,320,000
Other Fund		571,562	26,128,625	26,128,625		26,128,625
Total Full-time Equivalent Employees		0.00	0.00	0.00		0.00
iolai ruii-liine Equivalent Employees		0.00	0.00	0.00		0.00

Employee Benefits Appropriation Bill No. 05

		<u>.</u>	FY 2025 FINAL	FY 2026 Governor Recommended	_	Difference	% Change
	General Revenue	\$	945,990,839	\$ 1,010,583,670	\$	64,592,831	6.8%
Dudget	Federal		329,865,345	340,697,369		10,832,024	3.3%
Budget	Other		347,900,989	357,291,944	\$	9,390,955	2.7%
	Total	\$	1,623,757,173	\$ 1,708,572,983	\$	84,815,810	5.2%
	General Revenue		0.00	0.00		0.00	-
CTC	Federal		0.00	0.00		0.00	-
<u>FTE</u>	Other		0.00	0.00		0.00	-
	Total		0.00	0.00	_	0.00	-

For detailed budget information, see the Department Request with Governor's Recommendations at oa.mo.gov/budget-planning/budget-information/2026-budget-information.

Fiscal Year 2026 recommendations include funds for the following items:

- 1. \$84,835,810 for New Decision Items from the Fiscal Year 2025 appropriation level, including \$64,612,831 general revenue.
 - \$27,348,000 for Missouri State Employee Retirement System Contributions due to new personal service statewide, including \$25,202,000 general revenue.
 - \$26,863,513 to continue the state's share of the state employee health care benefit plan, including \$16,926,831 general revenue. This increase keeps state employee health insurance premiums flat.
 - \$13,683,297 for Missouri State Employee Retirement System actuarially recommended retirement benefit contribution rate increases, including \$11,389,000 general revenue.
 - \$12,181,000 for Old Age and Survivors Disability and Health Insurance contributions due to new personal service statewide, including \$6,335,000 general revenue.
 - \$4,760,000 to continue the state's payments for Worker's Compensation benefits.

Fiscal Year 2026 recommendations include reductions from the Fiscal Year 2025 core appropriation levels for the following items:

• (\$20,000) for Teacher Retirement Contributions.

Missouri State Employees' Retirement System	E	FY 2024 EXPENDITURE	ļ	FY 2025 APPROPRIATION	FY 2026 REQUEST	FY 2026 GOVERNOR ECOMMENDS
Missouri State Employees' Retirement System Contributions	\$	623,584,675	\$	776,863,876	\$ 790,547,173	\$ 817,895,173
TOTAL	\$	623,584,675	\$	776,863,876	\$ 790,547,173	\$ 817,895,173
General Revenue Fund		390,232,064		454,785,000	466,174,000	491,376,000
Federal Fund		123,516,398		147,863,703	150,158,000	152,304,000
Other Fund		109,836,214		174,215,173	174,215,173	174,215,173
Total Full-time Equivalent Employees		0.00		0.00	0.00	0.00

OASDHI Contributions	E	FY 2024 XPENDITURE	Α	FY 2025 PPROPRIATION	FY 2026 N REQUEST		FY 2026 GOVERNOR ECOMMENDS
OASDHI Contributions	\$	187,685,886	\$	222,565,199	\$	222,565,199	\$ 234,746,199
Highway Patrol OASDHI Contributions		9,362,961		11,951,231		11,951,231	11,951,231
TOTAL	\$	197,048,846	\$	234,516,430	\$	234,516,430	\$ 246,697,430
General Revenue Fund		101,864,617		110,995,910		110,995,910	117,330,910
Federal Fund		33,642,262		46,885,600		46,885,600	47,317,600
Other Fund		61,541,968		76,634,920		76,634,920	82,048,920
Total Full-time Equivalent Employees		0.00		0.00		0.00	0.00

Teacher Retirement Contributions	_	-Y 2024 ENDITURE	АР	FY 2025 PROPRIATION	FY 2026 REQUEST	G	FY 2026 OVERNOR COMMENDS
Teacher Retirement Contributions	\$	35,105	\$	60,000	\$ 60,000	\$	40,000
TOTAL	\$	35,105	\$	60,000	\$ 60,000	\$	40,000
General Revenue Fund		35,105		60,000	60,000		40,000
Total Full-time Equivalent Employees		0.00		0.00	0.00		0.00

Deferred Compensation	E	FY 2024 EXPENDITURE	FY 2025 APPROPRIATION	FY 2026 REQUEST	FY 2026 GOVERNOR ECOMMENDS
Deferred Compensation	\$	28,859,976	\$ 34,526,991	\$ 34,526,991	\$ 34,526,991
Highway Patrol Deferred Compensation		0	273,009	273,009	273,009
TOTAL	\$	28,859,976	\$ 34,800,000	\$ 34,800,000	\$ 34,800,000
General Revenue Fund		14,300,864	15,678,528	15,678,528	15,678,528
Federal Fund		5,241,771	6,316,575	6,316,575	6,316,575
Other Fund		9,317,340	12,804,897	12,804,897	12,804,897
Total Full-time Equivalent Employees		0.00	0.00	0.00	0.00

Unemployment Benefits	E	FY 2024 EXPENDITURE	,	FY 2025 APPROPRIATION	FY 2026 REQUEST	FY 2026 GOVERNOR ECOMMENDS
Unemployment Benefits	\$	1,070,137	\$	4,830,053	\$ 4,830,053	\$ 4,830,053
Highway Patrol Unemployment Benefits		4,544		100,000	100,000	100,000
TOTAL	\$	1,074,680	\$	4,930,053	\$ 4,930,053	\$ 4,930,053
General Revenue Fund		586,472		2,430,053	2,430,053	2,430,053
Federal Fund		245,015		784,000	784,000	784,000
Other Fund		243,193		1,716,000	1,716,000	1,716,000
Total Full-time Equivalent Employees		0.00		0.00	0.00	0.00

Missouri Consolidated Health Care Plan	E	FY 2024 EXPENDITURE	AI	FY 2025 PPROPRIATION	FY 2026 REQUEST	FY 2026 GOVERNOR ECOMMENDS
Missouri Consolidated Health Care Plan Contributions	\$	485,406,725	\$	527,203,040	\$ 550,450,021	\$ 554,066,553
TOTAL	\$	485,406,725	\$	527,203,040	\$ 550,450,021	\$ 554,066,553
General Revenue Fund		305,857,151		321,882,574	336,530,610	338,809,405
Federal Fund		107,688,512		128,015,467	133,172,859	133,975,194
Other Fund		71,861,062		77,304,999	80,746,552	81,281,954
Total Full-time Equivalent Employees		0.00		0.00	0.00	0.00

Worker's Compensation	E	FY 2024 XPENDITURE	Δ	FY 2025 APPROPRIATION	FY 2026 REQUEST	FY 2026 GOVERNOR ECOMMENDS
Workers' Compensation	\$	37,395,237	\$	38,947,773	\$ 40,147,773	\$ 43,707,773
Workers' Compensation/Second Injury Fund Tax		1,767,058		2,500,000	2,500,000	2,500,000
TOTAL	\$	39,162,295	\$	41,447,773	\$ 42,647,773	\$ 46,207,773
General Revenue Fund		38,053,524		40,122,773	41,322,773	44,882,773
Other Fund		1,108,771		1,325,000	1,325,000	1,325,000
Total Full-time Equivalent Employees		0.00		0.00	0.00	0.00

Other Employer Disbursements	EX	FY 2024 (PENDITURE	,	FY 2025 APPROPRIATION	FY 2026 REQUEST	FY 2026 GOVERNOR ECOMMENDS
Voluntary Life Insurance	\$	3,141,635	\$	3,900,000	\$ 3,900,000	\$ 3,900,000
Cafeteria Plan Transfer		0		1	1	1
HR Contingency Transfer		0		36,000	36,000	36,000
TOTAL	\$	3,141,635	\$	3,936,001	\$ 3,936,001	\$ 3,936,001
General Revenue Fund		0		36,001	36,001	36,001
Other Fund		3,141,635		3,900,000	3,900,000	3,900,000
Total Full-time Equivalent Employees		0.00		0.00	0.00	0.00

Department of Agriculture Appropriation Bill No. 06

		_		_	FY 2026 Governor			
	FY 20		Y 2025 FINAL	25 FINAL Recommended			Difference	% Change
	General Revenue	\$	28,214,225	\$	15,518,763	\$	(12,695,462)	(45.0%)
Dudget	Federal		11,531,641		16,737,683		5,206,042	45.1%
<u>Budget</u>	Other		30,724,637		31,458,496	\$	733,859	2.4%
	Total	\$	70,470,503	\$	63,714,942	\$	(6,755,561)	(9.6%)
	General Revenue		96.77		100.27		3.50	3.6%
CTC	Federal		49.26		50.76		1.50	3.0%
<u>FTE</u>	Other		333.73		335.73		2.00	0.6%
	Total		479.76		486.76		7.00	1.5%

Does not include \$6,105,158 recommended in Appropriation Bill 14 (2025). See the Supplemental section of the Missouri budget for details regarding the Department of Agriculture supplemental appropriations.

For more detailed budget information, see the Department Requests with Governor's Recommendations at oa.mo.gov/budget-planning/budget-information/2026-budget-information.

Fiscal Year 2026 recommendations include funds for the following items:

- 1. \$10,372,699 and 7.00 staff for New Decision Items from the Fiscal Year 2025 appropriation level, including \$2,107,798 general revenue.
 - \$6,105,158 federal funds for administration of supply chain equipment and infrastructure grants to ensure a resilient food system infrastructure.
 - \$900,540 federal funds for the expansion federal programs related to Chronic Wasting Disease and swine health in the Animal Health Division.
 - \$850,358 for pay plan, including \$303,885 general revenue.
 - \$800,000 for educational, leadership, and strategic partnership opportunities that promote Missouri agricultural education.
 - \$374,840 for pay plan to support federal and other funds.
 - \$330,871 and four staff for consumer protection compliance through the Meat and Poultry Protection Program, including \$203,991 general revenue.
 - \$300,000 State Fair Fee Fund for state fairground operations and maintenance.
 - \$275,850 Petroleum Inspection Fund to replace scale inspection vehicles.
 - \$185,000 for the Meat and Poultry Protection Program.
 - \$105,822 and one staff for control and management of infectious animal disease outbreaks.
 - \$75,000 for the Grain Regulatory Services Program.
 - \bullet \$59,260 for core restoration to the Meat and Poultry Protection Program.
 - \$10,000 federal and other funds for a salary increase for the Director of Agriculture.
 - \$0 and two staff for state fairground maintenance to support the new arena and campsites.

Fiscal Year 2026 recommendations include \$17,128,260 in one-time reductions, including \$14,803,260 general revenue.

Office Of The Director	EX	FY 2024 (PENDITURE	AF	FY 2025 PPROPRIATION	FY 2026 REQUEST	FY 2026 GOVERNOR ECOMMENDS
Office of the Director	\$	5,544,793	\$	8,697,282	\$ 15,000,405	\$ 14,920,141
TOTAL	\$	5,544,793	\$	8,697,282	\$ 15,000,405	\$ 14,920,141
General Revenue Fund		2,973,938		3,237,322	3,435,287	3,239,955
Federal Fund		1,081,246		3,698,772	9,803,930	9,827,088
Other Fund		1,489,609		1,761,188	1,761,188	1,853,098
Total Full-time Equivalent Employees		0.00		0.00	0.00	0.00

Agri Business Development Div	EX	FY 2024 PENDITURE	AF	FY 2025 PPROPRIATION	FY 2026 REQUEST	FY 2026 GOVERNOR COMMENDS
Agriculture Business Development Division	\$	7,204,119	\$	20,582,202	\$ 6,088,202	\$ 7,006,486
TOTAL	\$	7,204,119	\$	20,582,202	\$ 6,088,202	\$ 7,006,486
General Revenue Fund		3,382,103		14,776,080	282,080	1,165,650
Federal Fund		430,387		737,611	737,611	738,398
Other Fund		3,391,629		5,068,511	5,068,511	5,102,438
Total Full-time Equivalent Employees		0.00		0.00	0.00	0.00

Animal Health	EX	FY 2024 (PENDITURE	AF	FY 2025 PPROPRIATION	FY 2026 REQUEST	FY 2026 GOVERNOR ECOMMENDS
Division of Animal Health	\$	9,347,955	\$	12,199,945	\$ 12,082,373	\$ 12,667,253
TOTAL	\$	9,347,955	\$	12,199,945	\$ 12,082,373	\$ 12,667,253
General Revenue Fund		6,313,139		6,590,494	7,547,018	7,330,815
Federal Fund		1,837,761		3,144,629	2,395,533	3,172,049
Other Fund		1,197,056		2,464,822	2,139,822	2,164,389
Total Full-time Equivalent Employees		0.00		0.00	0.00	0.00

Grain Inspection & Warehousing	EX	FY 2024 (PENDITURE	Al	FY 2025 PPROPRIATION	FY 2026 REQUEST	FY 2026 GOVERNOR COMMENDS
Division of Grain Inspection and Warehousing	\$	3,677,000	\$	5,069,579	\$ 5,144,579	\$ 5,311,156
TOTAL	\$	3,677,000	\$	5,069,579	\$ 5,144,579	\$ 5,311,156
General Revenue Fund		820,046		941,099	1,016,099	1,177,616
Federal Fund		5,017		81,864	81,864	82,321
Other Fund		2,851,937		4,046,616	4,046,616	4,051,219
Total Full-time Equivalent Employees		0.00		0.00	0.00	0.00

Plant Industries	EX	FY 2024 PENDITURE	АР	FY 2025 PROPRIATION	FY 2026 REQUEST	FY 2026 GOVERNOR COMMENDS
Division of Plant Industries	\$	4,969,519	\$	7,914,325	\$ 6,914,325	\$ 7,098,702
TOTAL	\$	4,969,519	\$	7,914,325	\$ 6,914,325	\$ 7,098,702
Federal Fund		1,614,422		3,710,285	2,710,285	2,756,736
Other Fund		3,355,097		4,204,040	4,204,040	4,341,966
Total Full-time Equivalent Employees		0.00		0.00	0.00	0.00

Weights Measures & Consmr Prot	E	FY 2024 XPENDITURE	AF	FY 2025 PPROPRIATION	FY 2026 REQUEST	FY 2026 GOVERNOR COMMENDS
Weights, Measures and Consumer Protection Programs	\$	4,576,760	\$	5,574,025	\$ 5,849,875	\$ 6,044,013
Land Survey Program		968,703		1,628,755	1,628,755	1,687,408
TOTAL	\$	5,545,463	\$	7,202,780	\$ 7,478,630	\$ 7,731,421
General Revenue Fund		1,267,751		1,307,306	1,307,306	1,448,526
Federal Fund		46,949		158,480	158,480	161,091
Other Fund		4,230,762		5,736,994	6,012,844	6,121,804
Total Full-time Equivalent Employees		0.00		0.00	0.00	0.00

Missouri State Fair	EX	FY 2024 PENDITURE	АР	FY 2025 PROPRIATION	FY 2026 REQUEST	FY 2026 GOVERNOR COMMENDS
Missouri State Fair	\$	6,423,064	\$	6,856,061	\$ 7,156,061	\$ 7,245,748
TOTAL	\$	6,423,064	\$	6,856,061	\$ 7,156,061	\$ 7,245,748
General Revenue Fund		906,159		977,418	977,418	1,014,189
Other Fund		5,516,906		5,878,643	6,178,643	6,231,559
Total Full-time Equivalent Employees		0.00		0.00	0.00	0.00

State Milk Board	FY 2024 PENDITURE	AF	FY 2025 PPROPRIATION	FY 2026 REQUEST	FY 2026 GOVERNOR ECOMMENDS
State Milk Board	\$ 803,482	\$	1,698,329	\$ 1,698,329	\$ 1,734,035
Dairy Ind Revitalization	63,000		250,000	0	0
TOTAL	\$ 866,482	\$	1,948,329	\$ 1,698,329	\$ 1,734,035
General Revenue Fund	188,804		384,506	134,506	142,012
Other Fund	677,678		1,563,823	1,563,823	1,592,023
Total Full-time Equivalent Employees	0.00		0.00	0.00	0.00

Department of Natural Resources Appropriation Bill No. 06

					FY 2026 Governor			
	FY 2025 FINAL			_	Recommended	_	Difference	% Change
	General Revenue	\$	80,695,261	\$	70,351,844	\$	(10,343,417)	(12.8%)
Dudget	Federal		200,224,720		189,710,618		(10,514,102)	(5.3%)
<u>Budget</u>	Other		690,107,184		838,949,291	\$	148,842,107	21.6%
	Total	\$	971,027,165	\$	1,099,011,753	\$	127,984,588	13.2%
	General Revenue		190.20		191.20		1.00	0.5%
FTE	Federal		325.41		322.91		(2.50)	(0.8%)
FIE	Other		1,198.04		1,200.54		2.50	0.2%
	Total	_	1,713.65	_	1,714.65		1.00	0.1%

Does not include \$144,865,833 recommended in Appropriation Bill 14 (2025). See the Supplemental section of the Missouri budget for details regarding the Department of Natural Resources supplemental appropriations.

For more detailed budget information, see the Department Requests with Governor's Recommendations at oa.mo.gov/budget-planning/budget-information/2026-budget-information.

Fiscal Year 2026 recommendations include funds for the following items:

- 1. \$155,173,378 and 4.00 staff for New Decision Items from the Fiscal Year 2025 appropriation level, including \$4,582,565 general revenue.
 - \$144,865,833 Water and Wastewater Loan Revolving Fund for low-interest loans and grants to communities for improvements to drinking water infrastructure.
 - \$4,823,840 for pay plan, including \$807,238 general revenue.
 - \$1,907,216 for the Lower Missouri River Flood Risk and Resiliency Feasibility Study.
 - \$1,070,186 to pay the state's obligation for the Superfund cleanup of contaminated sites.
 - \$745,676 State Park Earnings Fund to replace and update radio equipment for park rangers.
 - \$540,000 State Park Earnings Fund for maintenance and security of the Rock Island corridor.
 - \$466,113 to support the critical minerals framework.
 - \$232,370 Anhydrous Ammonia Fund and three staff to implement and enforce agricultural anhydrous ammonia regulations.
 - \$174,653 for pay plan to support federal and other funds.
 - \$169,114 Safe Drinking Water Fund for testing and monitoring for Per and Polyfluoroalkyl contaminants in public drinking water systems.
 - \$151,845 and one staff for coordination of projects and studies associated with the Missouri River.
 - \$26,532 for a salary increase for the Director of Natural Resources, including \$5,314 general revenue.

Fiscal Year 2026 recommendations include reductions from the Fiscal Year 2025 core appropriation levels for the following items:

- 1. (\$11,338,369) and (3.00) staff core reduction from the Fiscal Year 2025 appropriation level, including (\$150,000) general revenue.
 - (\$10,384,342) for Division of Energy Services.
 - (\$750,000) for Hazardous Sites.
 - (\$150,000) for State Parks.
 - (\$54,027) for Division of Energy.
 - \$0 and (3.00) staff for Air Pollution Control Pgrm.

Fiscal Year 2026 recommendations include \$15,850,421 in one-time reductions, including \$14,775,982 general revenue.

Department Operations	EX	FY 2024 (PENDITURE	AF	FY 2025 PPROPRIATION	FY 2026 REQUEST	FY 2026 GOVERNOR COMMENDS
Department Operations	\$	4,922,660	\$	5,812,999	\$ 5,878,749	\$ 6,376,901
TOTAL	\$	4,922,660	\$	5,812,999	\$ 5,878,749	\$ 6,376,901
General Revenue Fund		844,425		1,019,589	1,026,341	1,246,883
Federal Fund		555,496		661,118	676,196	716,366
Other Fund		3,522,739		4,132,292	4,176,212	4,413,652
Total Full-time Equivalent Employees		0.00		0.00	0.00	0.00

Environmental Programs	E	FY 2024 EXPENDITURE	,	FY 2025 APPROPRIATION		FY 2026 REQUEST		FY 2026 GOVERNOR RECOMMENDS
Environmental Quality	\$	42,169,041	\$	53,338,387	\$	53,431,153	\$	55,953,907
Environmental Financial Support		384,266,862		604,505,290		1,078,332,543		748,732,927
Environmental Restoration		1,154,567		4,400,000		4,400,000		4,400,000
Strategic Mining		0		5,000,000		0		0
TOTAL	\$	427,590,469	\$	667,243,677	\$	1,136,163,696	\$	809,086,834
General Revenue Fund		13,881,403		26,645,325		21,739,529		22,288,251
Federal Fund		20,786,403		51,524,766		50,609,688		51,219,907
Other Fund		392,922,664		589,073,586		1,063,814,479		735,578,676
Total Full-time Equivalent Employees		0.00		0.00		0.00		0.00

Geological Survey Operations	E)	FY 2024 KPENDITURE	AI	FY 2025 PPROPRIATION	FY 2026 REQUEST	FY 2026 GOVERNOR ECOMMENDS
Missouri Geological Survey	\$	50,969,672	\$	73,454,087	\$ 66,954,648	\$ 69,842,236
TOTAL	\$	50,969,672	\$	73,454,087	\$ 66,954,648	\$ 69,842,236
General Revenue Fund		43,416,411		45,140,479	38,740,479	41,368,452
Federal Fund		4,502,260		23,706,085	23,671,860	23,789,070
Other Fund		3,051,002		4,607,523	4,542,309	4,684,714
Total Full-time Equivalent Employees		0.00		0.00	0.00	0.00

Parks	E	FY 2024 XPENDITURE	Al	FY 2025 PPROPRIATION	FY 2026 REQUEST	FY 2026 GOVERNOR ECOMMENDS
Missouri State Parks Operation	\$	51,092,471	\$	59,149,558	\$ 58,714,558	\$ 60,918,285
TOTAL	\$	51,092,471	\$	59,149,558	\$ 58,714,558	\$ 60,918,285
General Revenue Fund		278,759		333,794	333,794	268,712
Federal Fund		5,663,174		8,579,498	8,579,498	8,581,749
Other Fund		45,150,538		50,236,266	49,801,266	52,067,824
Total Full-time Equivalent Employees		0.00		0.00	0.00	0.00

Historic Preservation	EX	FY 2024 PENDITURE	AF	FY 2025 PPROPRIATION	FY 2026 REQUEST	FY 2026 GOVERNOR COMMENDS
Historic Preservation	\$	2,718,017	\$	7,226,273	\$ 4,826,273	\$ 4,866,062
TOTAL	\$	2,718,017	\$	7,226,273	\$ 4,826,273	\$ 4,866,062
General Revenue Fund		1,853,767		4,338,640	1,938,640	1,949,596
Federal Fund		522,108		1,114,308	1,114,308	1,131,115
Other Fund		342,142		1,773,325	1,773,325	1,785,351
Total Full-time Equivalent Employees		0.00		0.00	0.00	0.00

Energy Division	E	FY 2024 EXPENDITURE		FY 2025 APPROPRIATION	FY 2026 REQUEST	FY 2026 GOVERNOR ECOMMENDS
Division of Energy	\$	2,020,290	\$	3,989,185	\$ 3,928,406	\$ 4,037,314
Division of Energy Services		27,861,415		123,086,708	112,702,366	112,702,366
Wood Energy Tax Credits		1,982,009		3,000,000	3,000,000	3,000,000
TOTAL	\$	31,863,714	\$	130,075,893	\$ 119,630,772	\$ 119,739,680
General Revenue Fund		2,110,244		3,217,434	3,210,682	3,229,950
Federal Fund		29,182,086		114,638,945	104,200,576	104,272,411
Other Fund		571,384		12,219,514	12,219,514	12,237,319
Total Full-time Equivalent Employees		0.00		0.00	0.00	0.00

Agency-Wide Implementation	E)	FY 2024 XPENDITURE	Al	FY 2025 PPROPRIATION	FY 2026 REQUEST	FY 2026 GOVERNOR ECOMMENDS
Natural Resources Revolving Services Fund	\$	2,193,651	\$	3,021,835	\$ 3,021,835	\$ 3,021,835
Sales Tax Reimbursement to General Revenue		11,425		31,000	31,000	31,000
Petroleum Storage Tank Insurance Fund Board		1,738,845		2,411,467	2,411,467	2,424,562
Petroleum Storage Tank Insurance Fund Claims		11,803,720		20,000,000	20,000,000	20,000,000
Petroleum Related Activities		1,323,105		1,370,143	1,370,143	1,433,696
TOTAL	\$	17,070,745	\$	26,834,445	\$ 26,834,445	\$ 26,911,093
Other Fund		17,070,745		26,834,445	26,834,445	26,911,093
Total Full-time Equivalent Employees		0.00		0.00	0.00	0.00

Energy Improvement and Energy Resources Authority	EX	FY 2024 PENDITURE	АР	FY 2025 PROPRIATION	FY 2026 REQUEST	FY 2026 GOVERNOR COMMENDS
Energy Improvement and Energy Resources Authority	\$	647,228	\$	1,230,233	\$ 1,230,233	\$ 1,270,662
TOTAL	\$	647,228	\$	1,230,233	\$ 1,230,233	\$ 1,270,662
Other Fund		647,228		1,230,233	1,230,233	1,270,662
Total Full-time Equivalent Employees		0.00		0.00	0.00	0.00

Department of Conservation Appropriation Bill No. 06

FY 2026 Governor FY 2025 FINAL Recommended % Change Difference General Revenue 0 0 \$ Federal 0 0 **Budget** 214,789,816 Other 240,926,315 26,136,499 12.2% Total 214,789,816 240,926,315 26,136,499 12.2% General Revenue 0.00 0.00 Federal 0.00 0.00 FTE 0.00 Other 1,791.81 1,791.81 0.0% 1,791.81 1,791.81 0.00 0.0% Total

For more detailed budget information, see the Department Budget Requests with Governor's Recommendations at oa.mo.gov/budget-planning/budget-information/2026-budget-information.

Fiscal Year 2026 recommendations include funds for the following items:

- 1. \$26,136,500 for New Decision Items from the Fiscal Year 2025 appropriation level.
 - \$26,136,500 Conservation Commission Fund for Commission-approved increases.

Fiscal Year 2026 recommendations include reductions from the Fiscal Year 2025 core appropriation levels for the following items:

• (\$1) for Vehicle Checkpoints.

Conservation Programs	FY 2024 EXPENDITURE		ļ	FY 2025 APPROPRIATION	FY 2026 REQUEST	FY 2026 GOVERNOR ECOMMENDS
Habitat Management	\$	41,303,253	\$	46,740,302	\$ 54,391,240	\$ 54,148,240
Fish and Wildlife Management		35,949,145		43,740,906	49,988,281	49,557,781
Recreational Management		21,979,914		21,067,443	23,672,274	23,672,274
Education and Communication		23,197,957		21,130,487	24,438,363	24,341,363
Conservation Business Services		64,663,456		62,168,058	65,280,864	65,151,864
Staff Development and Benefits		27,141,903		19,942,619	24,264,793	24,054,793
Vehicle Checkpoints		0		1	0	0
TOTAL	\$	214,235,628	\$	214,789,816	\$ 242,035,815	\$ 240,926,315
Other Fund		214,235,628		214,789,816	242,035,815	240,926,315
Total Full-time Equivalent Employees		0.00		0.00	0.00	0.00

Department of Economic Development Appropriation Bill No. 07

					FY 2026 Governor			
			FY 2025 FINAL		Recommended		Difference	% Change
	General Revenue	\$	153,264,274	\$	136,238,328	\$	(17,025,946)	(11.1%)
Dudget	Federal		2,019,995,155		1,995,992,502		(24,002,653)	(1.2%)
<u>Budget</u>	Other		40,661,137		40,698,432	\$	37,295	0.1%
	Total	\$	2,213,920,566	\$	2,172,929,262	\$	(40,991,304)	(1.9%)
	General Revenue		99.60		104.60		5.00	5.0%
CTC	Federal		58.18		52.18		(6.00)	(10.3%)
FTE	Other		44.38		44.38		0.00	0.0%
	Total	_	202.16	_	201.16	_	(1.00)	(0.5%)

Does not include \$204,185 recommended in Appropriation Bill 14 (2025). See the Supplemental section of the Missouri budget for details regarding the Department of Economic Development supplemental appropriations.

For more detailed budget information, see the Department Requests with Governor's Recommendations at oa.mo.gov/budget-planning/budget-information/2026-budget-information.

Fiscal Year 2026 recommendations include funds for the following items:

- 1. \$16,896,063 and 5.00 staff for New Decision Items from the Fiscal Year 2025 appropriation level, including \$16,794,054 general revenue.
 - \$10,000,000 to engage stakeholders in the semiconductor industry.
 - \$3,000,000 for sponsorship, marketing, or other activities related to the 2026 World Cup.
 - \$1,450,000 for the Missouri Main Street Program.
 - \$1,000,000 for tourism programs.
 - \$500,000 for the Route 66 Centennial Commission.
 - \$430,526 for pay plan, including \$328,517 general revenue.
 - \$355,000 and five staff for the Regional Engagement Division.
 - \$160,537 for pay plan to support federal and other funds.

Fiscal Year 2026 recommendations include reductions from the Fiscal Year 2025 core appropriation levels for the following items:

- 1. (\$24,437,636) and (6.00) staff core reduction from the Fiscal Year 2025 appropriation level, including (\$500,000) general revenue.
 - (\$11,723,526) for CDBG Federal Stimulus Program.
 - (\$6,110,705) for Missouri Community Service Commission ARPA.
 - (\$4,130,000) for Emergency Solutions Program.
 - (\$1,009,494) and (1.00) staff for Statewide Planning ARPA-EDA.
 - (\$548,757) for National Security Crossroads Federal Grant.
 - (\$500,000) for Tourism Infrastructure.
 - (\$415,154) and (5.00) staff for Regional Engagement Division.

Fiscal Year 2026 recommendations include \$33,449,731 in one-time reductions, including \$33,320,000 general revenue.

Regional Engagement	E	FY 2024 (PENDITURE	АР	FY 2025 PROPRIATION	FY 2026 REQUEST	~	FY 2026 GOVERNOR COMMENDS
Regional Engagement Division	\$	2,816,059	\$	3,972,482	\$ 3,912,328	\$	3,978,054
International Trade and Investment Offices		1,449,800		1,500,000	1,500,000		1,500,000
Business Recruitment and Marketing		3,500,000		3,500,000	3,500,000		3,500,000
TOTAL	\$	7,765,859	\$	8,972,482	\$ 8,912,328	\$	8,978,054
General Revenue Fund		2,110,183		2,517,486	2,872,486		2,937,363
Federal Fund		231,436		478,046	62,892		63,521
Other Fund		5,424,241		5,976,950	5,976,950		5,977,170
Total Full-time Equivalent Employees		0.00		0.00	0.00		0.00

Business & Community Solutions	E	FY 2024 XPENDITURE	FY 2025 APPROPRIATION	FY 2026 REQUEST	FY 2026 GOVERNOR RECOMMENDS
Business and Community Solutions Division	\$	5,997,046	\$ 11,098,701	\$ 8,125,302	\$ 7,401,494
KC Current Soccer Campus		3,000,000	7,500,000	0	0
M&R Springfield Ballpark		4,000,000	3,500,000	0	0
Cortex		2,970,685	0	0	0
Demo-Minerals Batteries		15,520,000	0	0	0
MO Tech Startup Incubators		3,104,000	1,350,000	0	0
State Small Business Credit Initiative		0	67,986,480	67,986,480	67,986,480
Missouri Technology Investment		21,606,750	8,500,000	8,500,000	8,500,000
Creating Helpful Incentives to Produce Semiconductors (CHIPS) Program		0	10,000,000	10,000,000	10,000,000
Community Development Block Grant Program		53,748,927	135,123,396	123,399,870	123,399,870
Community Development and Assistance		39,499,346	80,654,583	74,543,878	74,558,285
Northeast Missouri Regional Planning Commission		0	1,000,000	1,000,000	1,000,000
TOTAL	\$	149,446,753	\$ 326,713,160	\$ 293,555,530	\$ 292,846,129
General Revenue Fund		85,255,834	98,325,062	83,001,663	82,242,259
Federal Fund		62,956,096	227,881,233	210,047,002	210,087,575
Other Fund		1,234,823	506,865	506,865	516,295
Total Full-time Equivalent Employees		0.00	0.00	0.00	0.00

Missouri One Start	E	FY 2024 XPENDITURE	,	FY 2025 APPROPRIATION	FY 2026 REQUEST	FY 2026 GOVERNOR ECOMMENDS
Missouri One Start	\$	787,043	\$	901,608	\$ 901,608	\$ 947,819
Missouri One Start Job Development Program		14,663,330		15,116,835	15,116,835	15,116,835
Missouri One Start Community College Training		11,786,057		27,000,000	27,000,000	27,000,000
Upskill Credential Training Program		0		3,000,000	6,000,000	0
TOTAL	\$	27,236,430	\$	46,018,443	\$ 49,018,443	\$ 43,064,654
General Revenue Fund		15,450,373		19,018,443	22,018,443	16,064,654
Other Fund		11,786,057		27,000,000	27,000,000	27,000,000
Total Full-time Equivalent Employees		0.00		0.00	0.00	0.00

Missouri Division of Tourism	FY 2024 EXPENDITURE		FY 2025 APPROPRIATION		FY 2026 REQUEST		FY 2026 GOVERNOR ECOMMENDS
Meet in Missouri	\$	970,000	\$ 1,000,000	\$	1,000,000	\$	1,000,000
Route 66 Festival		970,000	2,000,000		1,000,000		1,500,000
Wellston Loop Community Center		0	100,000		0		0
MO Women In Trades		0	70,000		0		0
World Cup Marketing		0	0		3,000,000		3,000,000
Tourism Commission		23,569,230	24,943,928		24,943,928		26,086,855
TOTAL	\$	25,509,230	\$ 28,113,928	\$	29,943,928	\$	31,586,855
General Revenue Fund		24,672,150	28,089,428		29,919,428		31,562,355
Federal Fund		837,080	0		0		0
Other Fund		0	24,500		24,500		24,500
Total Full-time Equivalent Employees		0.00	0.00		0.00		0.00

Strategy And Performance	E	FY 2024 (PENDITURE	Δ	FY 2025 APPROPRIATION	FY 2026 REQUEST	ı	FY 2026 GOVERNOR RECOMMENDS
Strategy and Performance	\$	3,288,360	\$	4,428,177	\$ 1,536,211	\$	1,465,435
Office of Broadband Development		20,171,986		1,785,789,982	1,785,660,251		1,785,682,321
Military Advocate		910,423		1,492,331	943,574		948,848
TOTAL	\$	24,370,769	\$	1,791,710,490	\$ 1,788,140,036	\$	1,788,096,604
General Revenue Fund		3,810,689		4,148,146	2,265,674		2,195,426
Federal Fund		20,479,084		1,787,442,380	1,785,754,398		1,785,776,468
Other Fund		80,997		119,964	119,964		124,710
Total Full-time Equivalent Employees		0.00		0.00	0.00		0.00

Affordable Housing	EX	FY 2024 (PENDITURE	AF	FY 2025 PPROPRIATION	FY 2026 REQUEST	FY 2026 GOVERNOR COMMENDS
Missouri Housing Development Commission	\$	7,388,627	\$	10,630,000	\$ 6,500,000	\$ 6,500,000
TOTAL	\$	7,388,627	\$	10,630,000	\$ 6,500,000	\$ 6,500,000
Federal Fund		3,773,786		4,130,000	0	0
Other Fund		3,614,841		6,500,000	6,500,000	6,500,000
Total Full-time Equivalent Employees		0.00		0.00	0.00	0.00

Administrative Support	E	FY 2024 KPENDITURE	AF	FY 2025 PPROPRIATION	FY 2026 REQUEST	FY 2026 GOVERNOR ECOMMENDS
Administrative Services	\$	1,596,148	\$	1,762,063	\$ 1,762,063	\$ 1,856,966
Riverside Amphitheater		20,000,000		0	0	0
TOTAL	\$	21,596,148	\$	1,762,063	\$ 1,762,063	\$ 1,856,966
General Revenue Fund		21,078,681		1,165,709	1,165,709	1,236,271
Federal Fund		27,883		63,496	63,496	64,938
Other Fund		489,583		532,858	532,858	555,757
Total Full-time Equivalent Employees		0.00		0.00	0.00	0.00

Department of Commerce and Insurance Appropriation Bill No. 07

		<u>_F</u> `	Y 2025 FINAL	R	FY 2026 Governor ecommended	 Difference	% Change
	General Revenue	\$	6,250,258	\$	2,326,406	\$ (3,923,852)	(62.8%)
Dudget	Federal		1,650,000		1,650,000	0	0.0%
<u>Budget</u>	Other		72,934,848		79,643,826	\$ 6,708,978	9.2%
	Total	\$	80,835,106	\$	83,620,232	\$ 2,785,126	3.4%
	General Revenue		16.00		16.00	0.00	0.0%
FTE	Federal		0.00		0.00	0.00	-
FIE	Other		744.22		760.22	 16.00	2.1%
	Total		760.22		776.22	 16.00	2.1%

For more detailed budget information, see the Department Requests with Governor's Recommendations at oa.mo.gov/budget-planning/budget-information/2026-budget-information.

Fiscal Year 2026 recommendations include funds for the following items:

- 1. \$7,785,126 and 16.00 staff for New Decision Items from the Fiscal Year 2025 appropriation level, including \$1,076,148 general revenue.
 - \$3,807,301 for pay plan, including \$76,148 general revenue.
 - \$1,488,053 Public Service Commission Fund and 16 staff for the PowerMO program to secure Missouri's future energy needs.
 - \$1,485,613 Public Service Commission Fund to analyze and resolve rate cases in a timely manner.
 - \$1,000,000 for increasing the number of nursing graduates and alleviate the shortage of nurses.
 - \$4,159 other funds for a salary increase for the Director of the Department of Commerce and Insurance.

Fiscal Year 2026 recommendations include \$5,000,000 in one-time reductions.

Administration and Insurance Operations	E	FY 2024 XPENDITURE	Α	FY 2025 PPROPRIATION	FY 2026 REQUEST	FY 2026 GOVERNOR ECOMMENDS
Administration	\$	256,016	\$	296,616	\$ 296,616	\$ 313,837
Insurance Operations		16,021,510		16,807,839	16,807,839	17,853,541
TOTAL	\$	16,277,526	\$	17,104,455	\$ 17,104,455	\$ 18,167,378
General Revenue Fund		9,700		10,001	10,001	10,001
Other Fund		16,267,826		17,094,454	17,094,454	18,157,377
Total Full-time Equivalent Employees		0.00		0.00	0.00	0.00

Health Insurance Counseling	EX	FY 2024 PENDITURE	АР	FY 2025 PROPRIATION	FY 2026 REQUEST	FY 2026 GOVERNOR COMMENDS
Health Insurance Counseling	\$	1,735,150	\$	1,850,000	\$ 1,850,000	\$ 1,850,000
TOTAL	\$	1,735,150	\$	1,850,000	\$ 1,850,000	\$ 1,850,000
Federal Fund		1,535,150		1,650,000	1,650,000	1,650,000
Other Fund		200,000		200,000	200,000	200,000
Total Full-time Equivalent Employees		0.00		0.00	0.00	0.00

Division Of Credit Unions	EX	FY 2024 PENDITURE	АР	FY 2025 PROPRIATION	FY 2026 REQUEST	FY 2026 GOVERNOR COMMENDS
Division of Credit Unions	\$	1,453,231	\$	1,640,219	\$ 1,640,219	\$ 1,737,704
TOTAL	\$	1,453,231	\$	1,640,219	\$ 1,640,219	\$ 1,737,704
Other Fund		1,453,231		1,640,219	1,640,219	1,737,704
Total Full-time Equivalent Employees		0.00		0.00	0.00	0.00

Division Of Finance	EX	FY 2024 PENDITURE	AF	FY 2025 PPROPRIATION	FY 2026 REQUEST	FY 2026 GOVERNOR ECOMMENDS
Division of Finance	\$	9,965,506	\$	11,232,773	\$ 11,232,773	\$ 11,977,861
TOTAL	\$	9,965,506	\$	11,232,773	\$ 11,232,773	\$ 11,977,861
Other Fund		9,965,506		11,232,773	11,232,773	11,977,861
Total Full-time Equivalent Employees		0.00		0.00	0.00	0.00

Professional Registration	E	FY 2024 XPENDITURE	FY 2025 APPROPRIATION	FY 2026 REQUEST	FY 2026 GOVERNOR ECOMMENDS
Administration	\$	5,453,658	\$ 6,894,652	\$ 6,894,652	\$ 7,185,337
State Board Of Accountancy		469,949	642,892	642,892	660,933
State Board for Architects, Professional Engineers, Land Surveyor		650,663	795,072	795,072	818,546
State Board of Chiropractic Examiners		50,500	132,475	132,475	132,475
Missouri Dental Board		357,631	706,388	706,388	727,395
State Board of Embalmers and Funeral Directors		105,685	165,342	165,342	165,342
State Board of Registration for the Healing Arts		2,781,164	3,238,217	3,238,217	3,356,816
State Board of Nursing		8,202,328	10,222,795	5,222,795	6,327,696
State Board of Optometry		3,026	35,419	35,419	35,419
State Board of Pharmacy		2,114,987	2,935,476	2,935,476	3,033,189
State Board of Podiatric Medicine		9,994	13,773	13,773	13,773
Missouri Real Estate Commission		1,196,806	1,509,992	1,509,992	1,577,323
Missouri Veterinary Medical Board		45,239	109,494	109,494	109,494
State Board of Cosmetology and Barber Examiners		300,339	316,673	316,673	316,673
TOTAL	\$	21,741,968	\$ 27,718,660	\$ 22,718,660	\$ 24,460,411
General Revenue Fund		5,000,000	5,000,000	0	1,000,000
Other Fund		16,741,968	22,718,660	22,718,660	23,460,411
Total Full-time Equivalent Employees		0.00	0.00	0.00	0.00

Manufactured Housing Program	FY 2024 PENDITURE	АР	FY 2025 PROPRIATION	FY 2026 REQUEST	FY 2026 GOVERNOR COMMENDS
Manufactured Housing Program	\$ 456,464	\$	1,086,758	\$ 1,086,758	\$ 1,113,241
TOTAL	\$ 456,464	\$	1,086,758	\$ 1,086,758	\$ 1,113,241
Other Fund	456,464		1,086,758	1,086,758	1,113,241
Total Full-time Equivalent Employees	0.00		0.00	0.00	0.00

Utility Regulation	E	FY 2024 XPENDITURE	Α	FY 2025 PPROPRIATION	FY 2026 REQUEST	FY 2026 GOVERNOR ECOMMENDS
Office of Public Counsel	\$	1,157,273	\$	1,240,257	\$ 1,240,257	\$ 1,316,405
Public Service Commission		15,047,077		18,961,984	20,447,597	22,997,232
TOTAL	\$	16,204,350	\$	20,202,241	\$ 21,687,854	\$ 24,313,637
General Revenue Fund		1,157,273		1,240,257	1,240,257	1,316,405
Other Fund		15,047,077		18,961,984	20,447,597	22,997,232
Total Full-time Equivalent Employees		0.00		0.00	0.00	0.00

Department of Labor and Industrial Relations Appropriation Bill No. 07

					FY 2026 Governor			
		F	Y 2025 FINAL	R	ecommended		Difference	% Change
	General Revenue	\$	3,505,108	\$	5,099,313	\$	1,594,205	45.5%
Dudget	Federal		120,006,418		108,150,024		(11,856,394)	(9.9%)
<u>Budget</u>	Other		258,228,887		248,706,379	\$	(9,522,508)	(3.7%)
	Total	\$	381,740,413	\$	361,955,716	\$	(19,784,697)	(5.2%)
	General Revenue		22.22		22.22		0.00	0.0%
ETE	Federal		591.05		591.05		0.00	0.0%
FTE	Other		175.36		175.36	0.00		0.0%
	Total		788.63		788.63	_	0.00	0.0%

For more detailed budget information, see the Department Requests with the Governor's Recommendations at oa.mo.gov/budget-planning/budget-information/2026-budget-information.

Fiscal Year 2026 recommendations include funds for the following items:

- 1. \$2,415,303 for New Decision Items from the Fiscal Year 2025 appropriation level, including \$1,794,205 general revenue.
 - \$1,719,619 for pay plan to support federal and other funds.
 - \$645,684 for pay plan, including \$74,586 general revenue.
 - \$50,000 Workers' Compensation Fund to align Administrative Law Judges' salaries with those of an associate circuit judge.
 - \$0 For a salary increase for the Department of Labor and Industrial Relations Director.

Fiscal Year 2026 recommendations include reductions from the Fiscal Year 2025 core appropriation levels for the following items:

- 1. (\$22,200,000) core reduction from the Fiscal Year 2025 appropriation level, including (\$200,000) general revenue.
 - (\$12,000,000) for Administration-Employment Security.
 - (\$10,000,000) for Second Injury Fund Benefits.
 - (\$200,000) for Line Of Duty Compensation Transfer.

Department Administration	EX	FY 2024 (PENDITURE	AF	FY 2025 PPROPRIATION	FY 2026 REQUEST	FY 2026 GOVERNOR ECOMMENDS
Department Administration	\$	9,864,330	\$	17,014,795	\$ 17,014,795	\$ 17,526,796
TOTAL	\$	9,864,330	\$	17,014,795	\$ 17,014,795	\$ 17,526,796
General Revenue Fund		740,784		894,544	894,544	1,406,545
Federal Fund		6,333,439		13,265,748	13,134,481	13,134,481
Other Fund		2,790,107		2,854,503	2,985,770	2,985,770
Total Full-time Equivalent Employees		0.00		0.00	0.00	0.00

Labor & Industrial Commission	FY 2024 PENDITURE	АР	FY 2025 PROPRIATION	FY 2026 REQUEST	FY 2026 GOVERNOR COMMENDS
Labor and Industrial Relations Commission	\$ 977,926	\$	1,252,115	\$ 1,252,115	\$ 1,325,477
TOTAL	\$ 977,926	\$	1,252,115	\$ 1,252,115	\$ 1,325,477
General Revenue Fund	13,027		18,270	18,270	19,159
Federal Fund	476,359		662,818	666,818	707,567
Other Fund	488,539		571,027	567,027	598,751
Total Full-time Equivalent Employees	0.00		0.00	0.00	0.00

Labor Standards	E	FY 2024 KPENDITURE	Al	FY 2025 PPROPRIATION	FY 2026 REQUEST	FY 2026 GOVERNOR COMMENDS
Administration	\$	601,709	\$	898,263	\$ 898,263	\$ 938,874
On-Site Safety and Health Program		902,001		1,355,380	1,355,380	1,402,692
Mine Safety and Health Training Program		498,581		778,153	778,153	794,927
TOTAL	\$	2,002,290	\$	3,031,796	\$ 3,031,796	\$ 3,136,493
General Revenue Fund		531,452		687,590	687,590	780,534
Federal Fund		980,743		1,670,758	1,670,758	1,677,563
Other Fund		490,094		673,448	673,448	678,396
Total Full-time Equivalent Employees		0.00		0.00	0.00	0.00

Workers' Compensation	E	FY 2024 XPENDITURE	Δ	FY 2025 APPROPRIATION	FY 2026 REQUEST	FY 2026 GOVERNOR ECOMMENDS
Administration	\$	9,230,713	\$	11,860,157	\$ 11,660,157	\$ 11,956,846
Second Injury Fund Benefits		62,512,140		85,060,833	75,060,833	75,060,833
Tort Victims' Compensation Payments		149,350,000		150,000,000	150,000,000	150,000,000
TOTAL	\$	221,092,853	\$	246,920,990	\$ 236,720,990	\$ 237,017,679
General Revenue Fund		149,979		600,000	400,000	400,000
Other Fund		220,942,874		246,320,990	236,320,990	236,617,679
Total Full-time Equivalent Employees		0.00		0.00	0.00	0.00

Employment Security	FY 2024 EXPENDITURE	FY 2025 APPROPRIATION	FY 2026 REQUEST	FY 2026 GOVERNOR ECOMMENDS
Administration	\$ 30,363,945	\$ 93,400,127	\$ 81,400,127	\$ 82,747,057
Special Employment Security Fund	1,601,579	7,220,491	7,220,491	7,232,082
War on Terror Unemployment Compensation Program	0	40,000	40,000	40,000
Employment and Training Payments	294,189	11,000,000	11,000,000	11,000,000
TOTAL	\$ 32,259,713	\$ 111,660,618	\$ 99,660,618	\$ 101,019,139
General Revenue Fund	0	405,714	405,714	1,524,052
Federal Fund	30,658,134	103,450,985	91,450,985	91,674,304
Other Fund	1,601,579	7,803,919	7,803,919	7,820,783
Total Full-time Equivalent Employees	0.00	0.00	0.00	0.00

State Board Of Mediation	_	FY 2024 ENDITURE	API	FY 2025 PROPRIATION	FY 2026 REQUEST	G	FY 2026 OVERNOR COMMENDS
State Board Of Mediation	\$	36,693	\$	130,931	\$ 130,931	\$	133,348
TOTAL	\$	36,693	\$	130,931	\$ 130,931	\$	133,348
General Revenue Fund		36,693		130,931	130,931		133,348
Total Full-time Equivalent Employees		0.00		0.00	0.00		0.00

Commission On Human Rights	FY 2024 EXPENDITURE		FY 2025 APPROPRIATION		FY 2026 REQUEST		FY 2026 GOVERNOR ECOMMENDS
Missouri Commission on Human Rights	\$	1,054,827	\$	1,668,868	\$	1,668,868	\$ 1,736,484
Martin Luther King Jr. State Celebration Commission		47,010		60,300		60,300	60,300
TOTAL	\$	1,101,837	\$	1,729,168	\$	1,729,168	\$ 1,796,784
General Revenue Fund		691,547		768,059		768,059	835,675
Federal Fund		410,291		956,109		956,109	956,109
Other Fund		0		5,000		5,000	5,000
Total Full-time Equivalent Employees		0.00		0.00		0.00	0.00

Department of Public Safety Appropriation Bill No. 08

		_1	FY 2025 FINAL		FY 2026 Governor Recommended	Difference	% Change
	General Revenue	\$	135,621,084	\$	170,837,346	\$ 35,216,262	26.0%
Budget	Federal		566,234,737		431,011,431	(135,223,306)	(23.9%)
<u> buuget</u>	Other		565,324,147		590,251,787	\$ 24,927,640	4.4%
	Total	\$	1,267,179,968	\$	1,192,100,564	\$ (75,079,404)	(5.9%)
	General Revenue		444.21		466.21	22.00	5.0%
FTE	Federal		115.46		115.46	0.00	0.0%
FIE	Other		4,043.13		4,047.13	4.00	0.1%
	Total		4,602.80	_	4,628.80	26.00	0.6%

Does not include \$1,149,079 recommended in Appropriation Bill 14 (2025). See the Supplemental section of the Missouri budget for details regarding the Department of Public Safety supplemental appropriations.

For more detailed budget information, see the Department Requests with Governor's Recommendations at oa.mo.gov/budget-planning/budget-information/2026-budget-information

Fiscal Year 2026 recommendations include funds for the following items:

- 1. \$85,710,895 and 26.00 staff for New Decision Items from the Fiscal Year 2025 appropriation level, including \$55,105,174 general revenue.
 - \$20,000,000 for security and other expenses for the 2026 World Cup.
 - \$14,274,343 Compulsive Gaming Prevention Fund to address compulsive gambling.
 - \$10,070,000 and one staff for the Blue Shield law enforcement grant program.
 - \$10,000,000 to support the operations of state veterans' homes.
 - \$8,899,493 for pay plan, including \$1,177,272 general revenue.
 - \$3,411,744 for Missouri State Highway Patrol firearm replacements, including \$635,734 general revenue.
 - \$2,928,378 for pay plan to support federal and other funds.
 - \$2,000,000 Opioid Addiction Treatment and Recovery Fund for statewide testing of school wastewater for fentanyl and other substances.
 - \$2,000,000 for the World War I Memorial in Kansas City.
 - \$1,500,000 for human remains DNA testing.
 - \$1,500,000 for a transitional housing assistance program for unhoused veterans.
 - \$1,250,000 for regional anti-crime task forces.
 - \$1,110,000 for Missouri State Highway Patrol cloud-based cybersecurity enhancements, including \$275,000 general revenue.
 - \$1,000,000 for scholarships for individuals to attend law enforcement academies.
 - \$750,000 and nine staff for the Missouri Information Analysis Center program.
 - \$660,500 for equipment replacement at crime laboratories, including \$390,000 general revenue.
 - \$655,482 Gaming Commission Fund and three staff for sports wagering enforcement.
 - \$561,600 to increase Highway Patrol uniform allowances, including \$42,300 general revenue.
 - \$500,000 Opioid Addiction Treatment and Recovery Fund for critical incident stress management training for first responders.
 - \$500,000 for advanced training for members of Missouri Task Force 1.
 - \bullet \$500,000 for equipment for Missouri Task Force 1.
 - \$303,726 to replace one armored tactical vehicle, including \$121,490 general revenue.
 - $\bullet \$300,\!000 \ State \ Highways \ and \ Transportation \ Department \ Fund \ for \ the \ Public \ Order \ Unit's \ equipment \ and \ training \ costs.$
 - \$250,000 for law enforcement immigration training.
 - \$246,000 Department of Public Safety Federal Fund for the replacement of one patrol boat.
 - \$215,000 to support the Narcotics Control Assistance program and multi-jurisdictional task forces.
 - \$200,000 World War I Memorial Trust Fund for the World War I Memorial in Kansas City.
 - \$98,629 Boiler and Pressure Vessel Safety Fund and one staff for the boiler inspection program.
 - \$26,000 Department of Public Safety Federal Fund for the National Forensic Sciences Improvement Act Program.
 - \$0 and 12 staff for the Disaster Medical Assistance Team.

Fiscal Year 2026 recommendations include reductions from the Fiscal Year 2025 core appropriation levels for the following items:

- 1. (\$135,372,875) core reduction from the Fiscal Year 2025 appropriation level, including (\$1,575,122) general revenue.
 - (\$130,948,800) for Disaster Relief Grant Funding.
 - (\$3,148,953) for Veterans Homes.
 - (\$700,000) for Crime Victim Notification.
 - (\$555,122) for Economic Distress Zone Transfer.
 - (\$20,000) for Firefighter Training Program.

Fiscal Year 2026 recommendations include \$27,417,424 in one-time reductions, including \$18,313,790 general revenue.

Fiscal Year 2026 recommendations include the following transfers:

•\$2,000,000 Opioid Addiction Treatment and Recovery Fund transferred from the Department of Health and Senior Services for testing of school wastewater for fentanyl.

:Administration	FY 2024 EXPENDITURE		FY 2025 APPROPRIATION		FY 2026 REQUEST	F	FY 2026 GOVERNOR ECOMMENDS
Director - Admin	\$	30,670,406	\$ 43,625,393	\$	39,825,393	\$	40,228,155
Drug Task Forces		0	3,924,800		3,174,800		3,179,558
Le Academy Scholarships		0	2,000,000		2,000,000		3,000,000
School Safety Apps		0	1,900,000		1,900,000		1,900,000
Local Government Safety Planning		0	1,539,700		1,539,700		1,539,700
Water Safety Program		0	300,000		300,000		300,000
988 Public Safety Fund Transfer		0	555,122		555,122		555,122
Economic Distress Zone Transfer		0	555,122		0		0
Crit Incdnt Stress Management		0	500,000		0		500,000
Dps Legal Expense Fund Trf		0	1		1		1
TOTAL	\$	30,670,406	\$ 54,900,138	\$	49,295,016	\$	51,202,536
General Revenue Fund		9,073,646	15,811,671		10,706,549		11,947,214
Federal Fund		19,367,820	36,825,796		36,825,796		36,954,109
Other Fund		2,228,940	2,262,671		1,762,671		2,301,213
Total Full-time Equivalent Employees		0.00	0.00		0.00		0.00

Capitol Police	E	FY 2024 (PENDITURE	AF	FY 2025 PPROPRIATION	FY 2026 REQUEST	FY 2026 GOVERNOR ECOMMENDS
Capitol Police	\$	2,334,899	\$	2,798,226	\$ 2,798,226	\$ 2,910,016
TOTAL	\$	2,334,899	\$	2,798,226	\$ 2,798,226	\$ 2,910,016
General Revenue Fund		2,334,899		2,798,226	2,798,226	2,910,016
Total Full-time Equivalent Employees		0.00		0.00	0.00	0.00

State Highway Patrol	E	FY 2024 EXPENDITURE		FY 2025 APPROPRIATION		FY 2026 REQUEST		FY 2026 GOVERNOR RECOMMENDS
Administration	\$	11,462,377	\$	16,135,628	\$	16,135,628	\$	16,621,084
Enforcement		159,857,329		190,257,431		188,076,450		195,127,330
Fringe Benefits		122,514,131		148,771,398		148,771,398		150,750,411
Crime Laboratory		12,645,019		16,578,748		16,578,748		17,650,887
Law Enforcement Academy		3,205,985		3,263,101		3,263,101		3,323,832
Vehicle and Driver Safety		13,789,577		16,642,391		16,642,391		17,249,626
Technical Services		60,455,891		64,250,100		64,173,036		65,975,012
MSHP - Mental Health		0		250,000		0		0
TOTAL	\$	383,930,308	\$	456,148,797	\$	453,640,752	\$	466,698,182
General Revenue Fund		44,143,734		54,982,757		54,868,217		57,711,456
Federal Fund		17,176,079		31,847,843		30,156,257		30,947,751
Other Fund		322,610,495		369,318,197		368,616,278		378,038,975
Total Full-time Equivalent Employees		0.00		0.00		0.00		0.00

Liquor Control	EX	FY 2024 PENDITURE	АР	FY 2025 PROPRIATION	FY 2026 REQUEST	FY 2026 GOVERNOR COMMENDS
Division of Alcohol and Tobacco Control	\$	2,875,302	\$	3,632,799	\$ 3,632,799	\$ 3,765,295
TOTAL	\$	2,875,302	\$	3,632,799	\$ 3,632,799	\$ 3,765,295
Federal Fund		400,936		921,816	921,816	945,338
Other Fund		2,474,366		2,710,983	2,710,983	2,819,957
Total Full-time Equivalent Employees		0.00		0.00	0.00	0.00

Fire Safety	E)	FY 2024 EXPENDITURE		FY 2025 APPROPRIATION		FY 2026 REQUEST		FY 2026 GOVERNOR RECOMMENDS	
Firefighter Training Program	\$	1,029,251	\$	1,370,000	\$	1,350,000	\$	1,350,000	
Administration		11,052,361		11,133,407		5,283,407		5,583,482	
TOTAL	\$	12,081,612	\$	12,503,407	\$	6,633,407	\$	6,933,482	
General Revenue Fund		10,863,523		5,395,658		4,275,658		4,442,297	
Federal Fund		99,255		600,000		600,000		600,000	
Other Fund		1,118,835		6,507,749		1,757,749		1,891,185	
Total Full-time Equivalent Employees		0.00		0.00		0.00		0.00	

Missouri Veterans' Commission	E	FY 2024 EXPENDITURE	ļ	FY 2025 APPROPRIATION	FY 2026 REQUEST	FY 2026 GOVERNOR ECOMMENDS
Administration and Service to Veterans	\$	7,775,211	\$	11,315,427	\$ 9,582,427	\$ 11,330,317
Veterans' Service Officer Program		1,586,130		1,600,397	1,600,397	1,600,397
Veterans' Homes		110,096,696		151,982,598	200,521,254	163,140,820
World War I Memorial		7,150,000		8,150,000	150,000	2,350,000
TOTAL	\$	126,608,037	\$	173,048,422	\$ 211,854,078	\$ 178,421,534
General Revenue Fund		26,949,485		28,655,434	64,715,328	35,175,057
Federal Fund		4,544,800		12,300,000	9,151,047	9,151,047
Other Fund		95,113,752		132,092,988	137,987,703	134,095,430
Total Full-time Equivalent Employees		0.00		0.00	0.00	0.00

Missouri Gaming Commission	E	FY 2024 KPENDITURE	AF	FY 2025 PPROPRIATION	FY 2026 REQUEST	FY 2026 GOVERNOR ECOMMENDS
Missouri Gaming Commission	\$	27,662,613	\$	35,516,159	\$ 35,516,159	\$ 50,888,569
TOTAL	\$	27,662,613	\$	35,516,159	\$ 35,516,159	\$ 50,888,569
Other Fund		27,662,613		35,516,159	35,516,159	50,888,569
Total Full-time Equivalent Employees		0.00		0.00	0.00	0.00

SEMA	E	FY 2024 EXPENDITURE	FY 2025 APPROPRIATION	FY 2026 REQUEST	FY 2026 GOVERNOR ECOMMENDS
Administration	\$	6,281,389	\$ 9,989,461	\$ 9,691,267	\$ 9,958,814
Taskforce 1		533,500	1,344,250	225,000	1,225,000
Missouri Emergency Response Commission		720,652	1,345,000	1,345,000	1,345,000
Merc Distributions		0	0	1,000,000	0
Disaster Relief Grant Funding		214,609,979	476,721,654	345,663,919	344,715,554
TOTAL	\$	222,145,520	\$ 489,400,365	\$ 357,925,186	\$ 357,244,368
General Revenue Fund		9,078,952	19,207,864	19,088,614	18,404,709
Federal Fund		212,215,527	469,105,861	337,749,932	337,753,019
Other Fund		851,041	1,086,640	1,086,640	1,086,640
Total Full-time Equivalent Employees		0.00	0.00	0.00	0.00

Missouri National Guard Appropriation Bill No. 08

					FY 2026 Governor			
		F'	Y 2025 FINAL	R	ecommended		Difference	% Change
	General Revenue	\$	12,137,570	\$	9,753,957	\$	(2,383,613)	(19.6%)
Dudmat	Federal		37,380,301		38,242,275		861,974	2.3%
<u>Budget</u>	Other		6,500,629		7,384,711	\$	884,082	13.6%
	Total	\$	56,018,500	\$	55,380,943	\$	(637,557)	(1.1%)
	General Revenue		81.61		81.61		0.00	0.0%
CTC	Federal		386.12		386.12		0.00	0.0%
FTE	Other		45.32		45.32		0.00	0.0%
	Total		513.05		513.05	_	0.00	0.0%

For more detailed budget information, see the Department Requests with Governor's Recommendations at oa.mo.gov/budget-planning/budget-information/2026-budget-information.

Fiscal Year 2026 recommendations include funds for the following items:

- 1. \$2,362,443 for New Decision Items from the Fiscal Year 2025 appropriation level, including \$616,387 general revenue.
 - \$1,112,055 for pay plan, including \$165,999 general revenue.
 - \$800,000 National Guard Trust Fund for the Funeral Honors Program.
 - \$258,546 for software upgrades to radios utilizing the Missouri Statewide Interoperability Network.
 - \$150,000 for increased State Active Duty funding.
 - \$41,842 for a salary increase for the Adjutant General.

Fiscal Year 2026 recommendations include \$3,000,000 in one-time reductions.

Missouri National Guard	E	FY 2024 XPENDITURE	,	FY 2025 APPROPRIATION	FY 2026 REQUEST	FY 2026 GOVERNOR ECOMMENDS
Missouri National Guard Trust Fund Program	\$	5,460,798	\$	9,327,188	\$ 9,127,188	\$ 9,200,283
Veterans Recognition Program		212,238		333,578	333,578	343,546
Field Support		3,337,756		3,933,794	3,933,794	3,985,908
Contract Services		29,015,725		38,242,939	38,655,066	39,385,089
Office of Air Search and Rescue		14,668		65,743	65,743	65,743
Adjutant General Administration		1,739,062		2,115,258	2,635,258	2,400,374
Governor Deployment		0		2,000,000	0	0
TOTAL	\$	39,780,247	\$	56,018,500	\$ 54,750,627	\$ 55,380,943
General Revenue Fund		8,533,897		12,137,570	10,716,116	9,753,957
Federal Fund		28,156,720		37,380,301	37,533,882	38,242,275
Other Fund		3,089,630		6,500,629	6,500,629	7,384,711
Total Full-time Equivalent Employees		0.00		0.00	0.00	0.00

Department of Corrections Appropriation Bill No. 09

		F	Y 2025 FINAL	<u>.</u>	FY 2026 Governor Recommended	 Difference	% Change
	General Revenue	\$	884,958,245	\$	935,433,081	\$ 50,474,836	5.7%
Budget	Federal		5,983,591		6,002,071	18,480	0.3%
<u> Duuyet</u>	Other		80,744,349		93,452,518	\$ 12,708,169	15.7%
	Total	\$	971,686,185	\$	1,034,887,670	\$ 63,201,485	6.5%
	General Revenue		10,047.85		10,049.85	2.00	0.0%
FTE	Federal		43.00		43.00	0.00	0.0%
FIE	Other		251.88	_	251.88	 0.00	0.0%
	Total		10,342.73	_	10,344.73	 2.00	0.0%

Does not include \$32,749,699 recommended in Appropriation Bill 14 (2025). See the Supplemental section of the Missouri budget for details regarding the Department of Corrections supplemental appropriations.

For more detailed budget information, see the Department Requests with Governor's Recommendations at oa.mo.gov/budget-information/2026-budget-information.

Fiscal Year 2026 recommendations include funds for the following items:

- 1. \$63,201,485 and 2.00 staff for New Decision Items from the Fiscal Year 2025 appropriation level, including \$50,474,836 general revenue.
 - \$20,638,985 for offender healthcare contract funding.
 - \$8,676,511 for a pay differential for staff working in maximum security institutions, including \$8,601,631 general revenue.
 - \$8,000,000 for offender communication contract funding.
 - \$6.978.542 for pay plan, including \$6.833.859 general revenue.
 - \$6,000,000 Working Capital Revolving Fund for Missouri Vocational Enterprises (MVE) to purchase raw materials, provide offender wages, and procure machinery and equipment for MVE projects.
 - \$3,900,000 Opioid Addiction Treatment and Recovery Fund for expansion of the Medication Assisted Treatment program.
 - \$3,675,360 for a pay differential for staff working in restrictive housing units.
 - \$3,442,876 for the substance use and recovery contract funding, including \$1,535,790 general revenue.
 - \$816,000 for electronic monitoring for offenders on work release or out-counted for healthcare or court appearances.
 - \$700,000 Inmate Revolving Fund for implementation of a low-risk offender supervision program.
 - \$270,175 for increased costs of testing supplies for the toxicology lab.
 - \$103,036 and two staff for reimbursable contract monitoring.

Fiscal Year 2026 recommendations include the following core reallocations:

- 795,587 and 14 staff reallocated from the Office of the Director to the Division of Adult Institutions to reorganize the investigations unit.
- \$445,384 and eight staff reallocated to consolidate reentry services, including \$77,138 and two staff reallocated from the Division of Probation and Parole, \$308,760 and five staff reallocated from the Office of the Director, and \$59,486 and one staff reallocated from the Division of Adult Institutions to the Division of Offender Rehabilitative Services.
- \$198,000 reallocated from the Division of Probation and Parole to the Office of the Director to align budget authority with anticipated expenditures.
- \$119,630 and two staff reallocated from the Division of Probation and Parole to the Division of Adult Institutions to consolidate human resource services.
- \$111,063 and two staff reallocated from the Division of Offender Rehabilitative Services to the Office of the Director to consolidate legal support.
- \$50,624 and one staff reallocated from the Division of Human Services to the Division of Adult Institutions to realign staffing.

Office of the Director	E	FY 2024 XPENDITURE	A	FY 2025 PPROPRIATION	FY 2026 REQUEST	FY 2026 GOVERNOR ECOMMENDS
Office of the Director	\$	16,191,878	\$	6,509,943	\$ 6,566,324	\$ 6,723,277
Office of Professional Standards		2,797,717		4,087,357	3,235,692	3,290,216
Federal and Other Programs		2,011,778		5,987,567	5,987,567	6,006,047
Restitution Payments		62,600		73,000	73,000	73,000
Population Growth Pool		493,159		1,485,134	1,485,134	1,485,134
Improving Community Treatment Services		5,664,474		6,000,000	6,000,000	6,000,000
Kansas City Reentry Program		157,535		178,000	178,000	178,000
Reentry, Rehabilitation, and Recidivism Initiatives		3,128,355		6,781,301	6,781,301	6,781,301
Hootselle Settlement		1,732,650		1,732,650	1,732,650	1,732,650
TOTAL	\$	32,240,145	\$	32,834,952	\$ 32,039,668	\$ 32,269,625
General Revenue Fund		29,320,763		24,957,102	24,161,818	24,372,433
Federal Fund		2,064,851		5,983,591	5,983,591	6,002,071
Other Fund		854,531		1,894,259	1,894,259	1,895,121
Total Full-time Equivalent Employees		0.00		0.00	0.00	0.00

Human Services	E	FY 2024 XPENDITURE	,	FY 2025 APPROPRIATION	FY 2026 REQUEST	FY 2026 GOVERNOR ECOMMENDS
General Services	\$	723,537	\$	744,318	\$ 744,318	\$ 744,318
Fuel And Utilities		26,881,365		28,306,972	28,306,972	28,306,972
Telecommunications		2,189,154		1,860,529	1,860,529	1,860,529
Food Purchases		44,621,450		47,913,244	47,913,244	47,935,157
Human Services (Staff)		13,026,388		15,194,389	15,143,765	15,398,315
Staff Training		2,157,817		1,897,825	1,897,825	1,897,825
Employee Health And Safety		533,440		584,752	584,752	584,752
Overtime		12,197,421		13,635,800	13,635,800	13,678,795
Feminine Hygiene		240,000		240,000	240,000	240,000
Costs In Criminal Cases		49,221,492		55,627,544	55,627,544	55,627,544
TOTAL	\$	151,792,064	\$	166,005,373	\$ 165,954,749	\$ 166,274,207
General Revenue Fund		151,792,064		164,459,050	164,408,426	164,726,676
Other Fund		0		1,546,323	1,546,323	1,547,531
Total Full-time Equivalent Employees		0.00		0.00	0.00	0.00

Adult Institutions	E	FY 2024 EXPENDITURE	FY 2025 APPROPRIATION	FY 2026 REQUEST	F	FY 2026 GOVERNOR RECOMMENDS
Central Office	\$	3,522,567	\$ 4,000,572	\$ 4,349,746	\$	4,415,262
Wage and Discharge Costs		3,778,979	4,480,415	4,480,415		4,480,415
Institutional E&E Pool		31,345,439	30,529,462	30,529,462		31,345,462
Jefferson City Correctional Center		19,865,898	24,369,805	24,411,375		26,235,893
Women's Eastern Reception, Diagnostic and Correctional Center		15,445,480	16,746,846	16,791,808		17,162,105
Ozark Correctional Center		8,798,750	8,806,026	8,918,878		9,083,578
Moberly Correctional Center		15,671,440	18,568,652	18,610,222		19,055,330
Algoa Correctional Center		12,838,718	13,486,926	13,573,458		13,873,988
Missouri Eastern Correctional Center		13,795,022	15,380,423	15,421,993		15,758,223
Chillicothe Correctional Center		19,539,440	20,510,128	19,232,339		19,569,859
Boonville Correctional Center		10,132,392	11,998,922	13,300,762		13,581,011
Farmington Correctional Center		26,307,283	27,038,040	27,124,572		27,620,493
Potosi Correctional Center		14,578,570	15,973,486	16,015,056		17,301,540
Fulton Reception and Diagnostic Center		17,112,386	18,016,170	18,159,409		19,558,985
Tipton Correctional Center		11,118,538	13,012,232	12,982,017		13,288,453
Western Reception, Diagnostic and Correctional Center		20,952,059	23,071,539	23,113,110		24,695,598
Maryville Treatment Center		9,148,552	9,210,736	9,255,698		9,464,728
Crossroads Correctional Center		15,611,940	20,011,052	20,052,623		21,716,390
Northeast Correctional Center		15,808,525	23,735,392	23,776,963		24,181,417
Eastern Reception, Diagnostic and Correctional Center		23,371,001	27,639,929	27,321,804		29,563,888
South Central Correctional Center		20,438,792	20,093,697	20,180,230		21,829,524
Southeast Correctional Center		15,408,819	18,805,310	18,846,881		20,335,802
Offender Comm Monitoring		0	0	0		8,000,000
Canteen Operations		21,451,745	29,813,446	29,813,446		29,813,446
TOTAL	\$	366,042,332	\$ 415,299,206	\$ 416,262,267	\$	441,931,390
General Revenue Fund		340,126,065	378,701,276	379,664,337		405,217,754
Other Fund		25,916,267	36,597,930	36,597,930		36,713,636
Total Full-time Equivalent Employees		0.00	0.00	0.00		0.00

Offender Rehabilitive Services	E	FY 2024 EXPENDITURE	FY 2025 APPROPRIATION	FY 2026 REQUEST	FY 2026 GOVERNOR ECOMMENDS
Offender Rehabilitative Services (Staff)	\$	2,025,674	\$ 2,301,109	\$ 2,979,506	\$ 3,046,694
Medical Services		179,737,365	186,558,238	211,097,223	211,097,223
Substance Use and Recovery Services		10,012,532	10,248,936	12,889,999	12,911,824
Drug Testing - Toxicology		407,203	517,155	787,330	787,330
Education Services		8,784,091	11,737,262	12,241,329	12,372,080
Vocational Enterprises		24,236,485	26,584,672	32,584,672	32,667,339
TOTAL	\$	225,203,350	\$ 237,947,372	\$ 272,580,059	\$ 272,882,490
General Revenue Fund		200,623,423	205,722,700	230,455,387	228,768,065
Other Fund		24,579,927	32,224,672	42,124,672	44,114,425
Total Full-time Equivalent Employees		0.00	0.00	0.00	0.00

Probation and Parole	E	FY 2024 EXPENDITURE	FY 2025 APPROPRIATION	FY 2026 REQUEST	FY 2026 GOVERNOR ECOMMENDS
Probation and Parole (Staff)	\$	84,647,189	\$ 95,166,053	\$ 94,968,053	\$ 96,287,200
St. Louis Community Release Center		4,781,496	5,212,627	5,027,660	5,090,392
Kansas City Community Release Center		3,750,717	5,321,059	4,946,900	5,011,499
Community Supervision Centers		6,782,659	6,727,896	6,966,996	7,063,862
Parole Board Operations		2,080,239	2,463,682	2,463,682	2,534,388
Community-Based Programs		4,797,533	4,707,965	5,531,223	5,542,617
TOTAL	\$	106,839,833	\$ 119,599,282	\$ 119,904,514	\$ 121,529,958
General Revenue Fund		99,524,960	111,118,117	110,723,349	112,348,153
Other Fund		7,314,873	8,481,165	9,181,165	9,181,805
Total Full-time Equivalent Employees		0.00	0.00	0.00	0.00

Department of Mental Health Appropriation Bill No. 10

_...

		_1	FY 2025 FINAL		FY 2026 Governor Recommended	Difference	% Change
	General Revenue	\$	1,585,697,119	\$	1,744,871,975	\$ 159,174,856	10.0%
Budget	Federal		2,368,501,071		2,531,056,091	162,555,020	6.9%
<u>Budget</u>	Other		85,077,937	_	82,660,987	\$ (2,416,950)	(2.8%)
	Total	\$	4,039,276,127	\$	4,358,589,053	\$ 319,312,926	7.9%
	General Revenue		4,947.57		4,952.07	4.50	0.1%
CTC	Federal		2,256.38		2,256.88	0.50	0.0%
<u>FTE</u>	Other		21.50		21.50	0.00	0.0%
	Total		7,225.45		7,230.45	5.00	0.1%

Does not include \$276,459,197 recommended in Appropriation Bill 14 (2025). See the Supplemental section of the Missouri budget for details regarding the Department of Mental Health supplemental appropriations.

For more detailed budget information, see the Department Requests with Governor's Recommendations at oa.mo.gov/budget-planning/budget-information/2026-budget-information.

Fiscal Year 2026 recommendations include funds for the following items:

- 1. \$456,090,901 and 11.00 staff for New Decision Items from the Fiscal Year 2025 appropriation level, including \$180,174,856 general revenue.
 - \$285,836,014 for anticipated utilization increases, including \$101,791,585 general revenue. This amount includes \$57,802,793 to eliminate the Division of Developmental Disabilities waitlist.
 - \$28,294,946 for Division of Developmental Disabilities community programs, including \$10,000,000 general revenue.
 - \$26,979,316 federal funds for contracted workers.
 - \$26,396,829 to address the change in the Medicaid federal participation percentage, including \$26,282,294 general revenue.
 - \$17,488,120 to increase the reimbursement rate paid to Certified Community Behavioral Health Organizations, including \$7,058,154 general revenue.
 - \$14,285,714 for psychiatric services and case management for individuals in skilled nursing facilities, including \$5,000,000 general revenue.
 - \$9,179,994 for pay plan, including \$7,205,020 general revenue.
 - \$8,000,000 Opioid Addiction Treatment and Recovery Fund for the statewide distribution of opioid antagonists.
 - \$7,250,000 for community-based placements, including \$5,950,000 general revenue.
 - \$4,234,595 for an Electroencephalogram (EEG) combined Transcranial Magnetic Stimulation (eTMS) program, including \$2,117,297 general revenue.
 - \$3,857,560 for the 988 Crisis Hotline.
 - \$3,377,429 for increased medication costs.
 - \$2,832,760 federal funds for anticipated utilization increases in the Children's Health Insurance Program-eligible Home and Community-Based Services program.
 - \$2,500,000 Opioid Addiction Treatment and Recovery Fund for housing liaisons.
 - \$2,424,675 federal funds for community behavioral health liaisons to assist misdemeanor defendants.
 - \$2,046,279 for operating costs of new behavioral health crisis centers, including \$723,196 general revenue.
 - \$2,000,000 to reimburse hospitals for the cost of boarding individuals who qualify for Division of Developmental Disabilities services.
 - \$1,654,650 federal funds and five staff for employee support services.
 - \$1,350,000 for diagnostic services at autism centers in Rolla and Springfield.
 - \$1,113,000 Opioid Addiction Treatment and Recovery Fund to continue support of an opioid overdose reduction initiative in St. Louis City and County.
 - \$900,000 to pay statutorily mandated attorney fees and other court costs for involuntary civil detention proceedings.
 - \$856,000 Opioid Addiction Treatment and Recovery Fund for community grants to local governments impacted by the opioid epidemic.
 - \$846,304 and two staff for additional Missouri Children with Developmental Disability Waiver slots, including \$309,025 general revenue.
 - \$700,000 for contracted legal representation services.
 - \$657,000 to reimburse St. Genevieve County and Vernon County detention centers for housing offenders awaiting admission to state-operated facilities
 - \$565,292 for increased food, health care, and janitorial costs at state-operated facilities.
 - \$266,840 and one staff to expand the Division of Developmental Disabilities Psychiatric Stabilization Service pilot program, including \$133,420 general revenue.
 - \$197,584 and three staff for forensic mobile teams.

Fiscal Year 2026 recommendations include reductions from the Fiscal Year 2025 core appropriation levels for the following items:

- 1. (\$56,491,936) and (5.00) staff core reduction from the Fiscal Year 2025 appropriation level, including (\$2,500,000) general revenue.
 - (\$20,351,693) for Community Programs.

- (\$9,666,816) for Substance Use Disorder Treatment Services.
- (\$8,149,241) for Mental Health Community Program.
- (\$5,799,121) for CCBHO mental health programs.
- (\$4,234,595) for ETMS PTSD Pilot.
- (\$2,398,901) for Substance Use Disorder Prevention and Education Services.
- (\$1,654,650) and (5.00) staff for Employee Support Resources.
- (\$1,260,239) for CCBHO Youth Community Programs.
- (\$953,312) for 988 Cooperative Grant.
- (\$882,000) for Youth Community Program.
- (\$304,007) for Northwest Community Services.
- \bullet (\$287,693) for CCBHO Substance Use Disorder Programs.
- (\$275,397) for Bellefontaine Habilitation Center.
- (\$160,169) for Higginsville Habilitation Center.
- (\$114,102) for Southwest Community Services.

Fiscal Year 2026 recommendations include \$80,286,039 and 1.00 staff in one-time reductions, including \$18,500,000 general revenue.

Office of the Director	E	FY 2024 KPENDITURE	AI	FY 2025 PPROPRIATION	FY 2026 REQUEST	FY 2026 GOVERNOR ECOMMENDS
Office of the Director	\$	51,077,721	\$	42,019,502	\$ 42,429,153	\$ 43,090,731
TOTAL	\$	51,077,721	\$	42,019,502	\$ 42,429,153	\$ 43,090,731
General Revenue Fund		12,463,480		13,193,149	15,547,800	14,450,564
Federal Fund		33,080,282		19,719,888	17,774,888	19,527,820
Other Fund		5,533,959		9,106,465	9,106,465	9,112,347
Total Full-time Equivalent Employees		0.00		0.00	0.00	0.00

Division of Behavioral Health-Alcohol and Drug Abuse	E	FY 2024 EXPENDITURE	A	FY 2025 PPROPRIATION	FY 2026 REQUEST	FY 2026 GOVERNOR ECOMMENDS
Division of Behavioral Health-Alcohol and Drug Abuse	\$	205,027,598	\$	253,560,154	\$ 247,912,095	\$ 245,182,155
TOTAL	\$	205,027,598	\$	253,560,154	\$ 247,912,095	\$ 245,182,155
General Revenue Fund		48,741,476		56,761,076	55,234,594	55,403,832
Federal Fund		130,962,890		151,172,139	143,127,192	142,586,113
Other Fund		25,323,232		45,626,939	49,550,309	47,192,210
Total Full-time Equivalent Employees		0.00		0.00	0.00	0.00

Division of Behavioral Health-Comprehensive Psychiatric Services	FY 2024 EXPENDITURE	,	FY 2025 APPROPRIATION	FY 2026 REQUEST	ı	FY 2026 GOVERNOR RECOMMENDS
Division of Behavioral Health-Comprehensive Psychiatric Services	\$ 1,064,196,384	\$	1,171,698,652	\$ 1,214,735,956	\$	1,257,811,971
TOTAL	\$ 1,064,196,384	\$	1,171,698,652	\$ 1,214,735,956	\$	1,257,811,971
General Revenue Fund	472,736,404		579,435,046	601,936,140		625,100,821
Federal Fund	588,055,367		577,240,143	593,110,723		616,675,790
Other Fund	3,404,614		15,023,463	19,689,093		16,035,360
Total Full-time Equivalent Employees	0.00		0.00	0.00		0.00

Division of Developmental Disabilities	ı	FY 2024 EXPENDITURE	,	FY 2025 APPROPRIATION	FY 2026 REQUEST	ı	FY 2026 GOVERNOR RECOMMENDS
Division of Developmental Disabilities	\$	2,328,994,413	\$	2,571,997,819	\$ 2,886,794,386	\$	2,812,504,196
TOTAL	\$	2,328,994,413	\$	2,571,997,819	\$ 2,886,794,386	\$	2,812,504,196
General Revenue Fund		868,883,268		936,307,848	1,011,783,670		1,049,916,758
Federal Fund		1,456,147,790		1,620,368,901	1,864,689,646		1,752,266,368
Other Fund		3,963,354		15,321,070	10,321,070		10,321,070
Total Full-time Equivalent Employees		0.00		0.00	0.00		0.00

Department of Health and Senior Services Appropriation Bill No. 10

					FY 2026 Governor			
		FY 2025 FINAL			Recommended	_	Difference	% Change
	General Revenue	\$	597,179,177	\$	617,217,605	\$	20,038,428	3.4%
Budget	Federal		1,798,671,112		1,657,643,559		(141,027,553)	(7.8%)
<u> buuyet</u>	Other	_	88,570,875	_	108,304,126	\$	19,733,251	22.3%
	Total	\$	2,484,421,164	\$	2,383,165,290	\$	(101,255,874)	(4.1%)
	General Revenue		656.43		656.93		0.50	0.1%
FTE	Federal		1,000.81		1,003.31		2.50	0.2%
FIE	Other		302.01		303.01		1.00	0.3%
	Total		1,959.25		1,963.25		4.00	0.2%

Does not include \$125,645,016 recommended in Appropriation Bill 14 (2025). See the Supplemental section of the Missouri budget for details regarding the Department of Health and Senior Services supplemental appropriations.

For more detailed budget information, see the Department Requests with Governor's Recommendations at oa.mo.gov/budget-planning/budget-information/2026-budget-information.

Fiscal Year 2026 recommendations include funds for the following items:

- 1. \$163,261,320 and 8.00 staff for New Decision Items from the Fiscal Year 2025 appropriation level, including \$31,205,327 general revenue.
 - \$97,732,262 federal funds for the Medicaid Home and Community-Based Services Program.
 - \$20,794,885 Health Reinvestment Fund for grants for substance use disorder, treatment, and education,
 - \$14,092,522 to address the change in the Medicaid federal participation percentage
 - \$10,618,433 for transfer to the Senior Services Growth and Development Program Fund to support Area Agencies on Aging.
 - \$4,610,976 for pay plan, including \$2,336,349 general revenue.
 - \$4,000,000 federal funds for distributions to Area Agencies on Aging.
 - \$2,687,866 for the Children's Health Insurance Immunization program, including \$949,972 general revenue.
 - \$1,917,574 for pay plan to support federal and other funds.
 - \$1,700,000 Opioid Addiction Treatment and Recovery Fund to replace the Bureau of Narcotics and Dangerous Drugs' registration database.
 - \$823,518 federal funds and four staff for public health data modernization initiatives, laboratory detection expansion, public health infrastructure, wastewater surveillance, electronic case reporting, and health information systems.
 - \$711,896 federal funds for local public health agency health education incentives related to lead mining superfund sites.
 - \$649,081 federal funds for preventative health and health services.
 - \$643,712 Missouri Public Health Services Fund and one staff for onsite wastewater program inspections and newborn screenings.
 - \$545,028 for the Extended Women's Health Services Program.
 - \$469,070 for preventative maintenance of state-owned ventilators.
 - \$365,000 to support Central Office Medical Review Unit level of care application processing, including \$118,627 general revenue.
 - \$238,505 federal funds and two staff to administer the Summer Food Service Program and the Child and Adult Care Food Program.
 - \$115,504 and one staff to implement provisions of SB 1111 (2024) relating to prescribed pediatric extended care facilities, including \$57,752 general revenue
 - \$100,000 federal funds to enhance Legionella investigations at hospitals, long-term care facilities, and lodging facilities.
 - \$100,000 Justice for Survivors Telehealth Network Fund for sexual assault nurse examiner training.
 - \$100,000 to comply with SB 710 (2022) provisions requiring the Department of Health and Senior Services to register and regulate supplemental health care service agencies.
 - \$99,145 federal funds for public health emergency preparedness.
 - \$76,343 federal funds to reclassify positions withing the Bureau of Data Modernization and Interoperability.
 - \$70,000 federal funds for sexual risk avoidance education.

Fiscal Year 2026 recommendations include reductions from the Fiscal Year 2025 core appropriation levels for the following items:

- 1. (\$250,054,716) and (4.00) staff core reduction from the Fiscal Year 2025 appropriation level, including (\$1,707,751) general revenue.
 - (\$211,478,116) and (4.00) staff for COVID-19 Response and ARPA Initiatives.
 - (\$10,270,842) for Area Agency on Aging Contracts.
 - (\$8,791,823) for HCBS Enhanced FMAP.
 - (\$7,981,869) for Consumer Directed Services.
 - (\$5,902,900) for Medicaid Home & Community Based Services.
 - \bullet (\$2,020,516) for Division of Senior & Disability Services.
 - (\$1,150,000) for Core Public Health Functions.
 - (\$1,105,395) for Adult Protective Services and Non-Medicaid Eligible Programs.
 - (\$500,000) for Rural Health and Primary Care Initiatives.
 - (\$500,000) for Division of Regulation & Licensure.
 - \bullet (\$323,255) for Community Disease Control and Prevention.
 - (\$30,000) for Division of Administration.

- Fiscal Year 2026 recommendations include the following core reallocations:

 •\$1,020,524 Missouri Veterans' Health and Care Fund reallocated from the Division of Cannabis Regulation to the Division of Administration to align with actual duties.

 •\$62,228 Veterans, Health, and Community Reinvestment Fund and one staff reallocated from the Division of Cannabis Regulation to the Division of Community and Public Health to support substance use disorder programs.

 •\$56,287 reallocated from the Division of Senior and Disability Services to the Division of Community and Public Health to support the Office of Emergency Coordination.

Fiscal Year 2026 recommendations include \$12,462,478 in one-time reductions, including \$9,459,148 general revenue.

Fiscal Year 2026 recommendations include the following transfers:

• (\$2,000,000) Opioid Addiction Treatment and Recovery Fund transferred to the Department of Public Safety for testing of school wastewater for fentanyl.

Health Administration	EX	FY 2024 (PENDITURE	AF	FY 2025 PPROPRIATION	FY 2026 REQUEST	FY 2026 GOVERNOR ECOMMENDS
Health Administration	\$	6,955,298	\$	14,639,719	\$ 15,754,817	\$ 16,049,331
TOTAL	\$	6,955,298	\$	14,639,719	\$ 15,754,817	\$ 16,049,331
General Revenue Fund		1,041,791		1,616,916	1,728,477	1,728,054
Federal Fund		4,777,068		9,133,696	9,146,709	9,434,942
Other Fund		1,136,440		3,889,107	4,879,631	4,886,335
Total Full-time Equivalent Employees		0.00		0.00	0.00	0.00

Division of Community and Public Health	E	FY 2024 EXPENDITURE	A	FY 2025 PPROPRIATION	FY 2026 REQUEST	FY 2026 GOVERNOR ECOMMENDS
Division of Community and Public Health	\$	449,737,459	\$	961,829,642	\$ 754,756,428	\$ 755,340,110
TOTAL	\$	449,737,459	\$	961,829,642	\$ 754,756,428	\$ 755,340,110
General Revenue Fund		36,194,695		49,636,615	52,203,094	52,371,942
Federal Fund		404,829,846		883,316,435	674,114,514	676,248,763
Other Fund		8,712,918		28,876,592	28,438,820	26,719,405
Total Full-time Equivalent Employees		0.00		0.00	0.00	0.00

State Public Health Laboratory	E)	FY 2024 KPENDITURE	Al	FY 2025 PPROPRIATION	FY 2026 REQUEST	FY 2026 GOVERNOR ECOMMENDS
State Public Health Laboratory	\$	14,066,581	\$	18,147,882	\$ 18,143,621	\$ 19,047,241
TOTAL	\$	14,066,581	\$	18,147,882	\$ 18,143,621	\$ 19,047,241
General Revenue Fund		3,063,947		3,445,956	3,445,956	3,748,860
Federal Fund		2,791,009		3,560,218	3,560,218	3,560,218
Other Fund		8,211,625		11,141,708	11,137,447	11,738,163
Total Full-time Equivalent Employees		0.00		0.00	0.00	0.00

Division of Senior and Disability Services	FY 2024 EXPENDITURE	Δ	FY 2025 PPROPRIATION	FY 2026 REQUEST	FY 2026 GOVERNOR RECOMMENDS
Division of Senior and Disability Services	\$ 1,433,585,947	\$	1,413,797,939	\$ 1,526,955,906	\$ 1,495,061,439
TOTAL	\$ 1,433,585,947	\$	1,413,797,939	\$ 1,526,955,906	\$ 1,495,061,439
General Revenue Fund	461,768,639		525,635,149	535,295,278	541,780,354
Federal Fund	970,512,948		885,918,856	989,416,694	951,037,151
Other Fund	1,304,360		2,243,934	2,243,934	2,243,934
Total Full-time Equivalent Employees	0.00		0.00	0.00	0.00

Division of Regulation and Licensure	E	FY 2024 KPENDITURE	AF	FY 2025 PPROPRIATION	FY 2026 REQUEST	FY 2026 GOVERNOR ECOMMENDS
Division of Regulation and Licensure	\$	26,951,358	\$	42,853,506	\$ 41,069,000	\$ 44,292,386
TOTAL	\$	26,951,358	\$	42,853,506	\$ 41,069,000	\$ 44,292,386
General Revenue Fund		11,405,200		16,844,541	16,715,296	17,588,395
Federal Fund		12,489,376		16,741,907	16,786,646	17,362,485
Other Fund		3,056,782		9,267,058	7,567,058	9,341,506
Total Full-time Equivalent Employees		0.00		0.00	0.00	0.00

Division of Cannabis Regulation	E)	FY 2024 KPENDITURE	AF	FY 2025 PPROPRIATION	FY 2026 REQUEST	FY 2026 GOVERNOR ECOMMENDS
Division of Cannabis Regulation	\$	13,609,148	\$	33,152,476	\$ 32,069,724	\$ 53,374,783
TOTAL	\$	13,609,148	\$	33,152,476	\$ 32,069,724	\$ 53,374,783
Other Fund		13,609,148		33,152,476	32,069,724	53,374,783
Total Full-time Equivalent Employees		0.00		0.00	0.00	0.00

Department of Social Services Appropriation Bill No. 11

					FY 2026 Governor				
		_	FY 2025 FINAL	_	Recommended	_	Difference	% Change	
	General Revenue	\$	2,778,130,983	\$	3,040,953,765	\$	262,822,782	9.5%	ó
Budget	Federal		10,733,406,065		12,717,497,609		1,984,091,544	18.5%	ó
buugei	Other		1,735,404,309		1,764,321,701	\$	28,917,392	1.7%	ó
	Total	\$	15,246,941,357	\$	17,522,773,075	\$	2,275,831,718	14.9%	ó
	General Revenue		2,491.42		2,548.48		57.06	2.3%	6
FTE	Federal		3,845.29		3,882.23		36.94	1.0%	ó
FIE	Other		365.84		365.84		0.00	0.0%	ó
	Total	_	6,702.55	_	6,796.55	_	94.00	1.4%	6

Does not include \$1,139,895,408 recommended in Appropriation Bill 14 (2025). See the Supplemental section of the Missouri budget for details regarding the Department of Social Services supplemental appropriations.

For more detailed budget information, see the Department Requests with Governor's Recommendations at oa.mo.gov/budget-planning/budget-information/2026-budget-information.

Fiscal Year 2026 recommendations include funds for the following items:

- 1. \$3,014,369,290 and 94.00 staff for New Decision Items from the Fiscal Year 2025 appropriation level, including \$761,378,739 general revenue.
 - \$1,820,452,190 for the additional costs of existing MO HealthNet programs, including \$206,465,792 general revenue.
 - \$336,261,647 for the Managed Care program.
 - \$317,727,993 for an actuarially required rate adjustment for managed care plans, including \$67,543,608 general revenue.
 - \$78,966,876 for increases in the pharmacy program due to new specialty drugs, therapies, utilization, and inflation, including \$21,069,408 general revenue.
 - \$59,849,177 to address the change in the Medicaid federal participation percentage, including \$46,101,465 general revenue.
 - \$51,500,000 federal funds to distribute Summer Electronic Benefit Transfer Program benefits to eligible recipients.
 - \$32,188,953 federal and other funds for increased utilization of the Missouri Medicaid Access to Physician Services (MO MAPS) program.
 - \$30,973,162 federal funds to continue and complete current projects for the Medicaid Management Information System (MMIS).
 - \$30,000,000 for phase three of the Missouri Eligibility Determination and Enrollment System project, including \$3,000,000 general revenue.
 - \$28,726,230 for increases in Medicare Part A and Part B premiums, including \$9,515,432 general revenue.
 - \$25,000,000 for the Victims of Crime Act Program.
 - \$22,836,684 for increases in the pharmacy program due to new non-specialty drugs, therapies, utilization, and inflation, including \$6,093,131 general revenue.
 - \$20,789,847 to increase hospital outpatient simplified fee schedule rates for parity with Medicare rates, including \$4,506,251 general revenue.
 - \$16,758,322 for pay plan, including \$6,670,368 general revenue.
 - \$15,241,060 for MMIS data security, post-adjudication review of claims, and additional MMIS dashboard interfaces, including \$3,360,265 general revenue.
 - \$11,768,003 for Missouri Eligibility Determination and Enrollment System ongoing maintenance, operations, and system upgrades, including \$577,416 general revenue.
 - \$10,869,672 for Primary Care Health Home (PCHH) care team expansion, including \$1,905,372 general revenue.
 - \$10,266,179 for continued operational costs related to the MMIS, including \$2,355,807 general revenue.
 - $\bullet \$9,\!000,\!000 \ for \ the \ MMIS \ prior \ authorization \ module \ solution \ project, \ including \ \$900,\!000 \ general \ revenue.$
 - \$6,408,228 to provide adoption subsidy payments and guardian subsidy payments for children in the care and custody of the Children's Division, including \$3,099,623 general revenue
 - \$6,238,062 for the Missouri Medicaid Audit and Compliance Provider Enrollment System, including \$623,806 general revenue.
 - \$5,613,700 federal funds to implement provisions of the federal Family First Prevention Services Act.
 - \$5,545,236 for Applied Behavioral Analysis services at Certified Community Behavioral Health Organizations, including \$1,371,726 general revenue.
 - \$5,000,000 federal funds to provide reduced and free tuition assistance to adult learners in approved job training courses in Kansas City.
 - \$4,350,000 for process improvement contracts, including \$1,540,500 general revenue.
 - \$4,000,000 for MMIS updates mandated by a federal interoperability rule published by the Centers for Medicare and Medicaid Services, including \$400,000 general revenue.
 - \$4,000,000 for a security risk assessment of the MMIS, including \$2,000,000 general revenue.
 - \$4,000,000 federal funds for the Alternatives to Abortion Program.
 - \$3,500,000 federal funds for a program designed to help students from underrepresented communities transition from high school to software development careers in less than a year.
 - \$3,267,012 Blind Pension Fund for a 10.75 percent Blind Pension rate increase.
 - $\bullet \$3,\!118,\!841 \ \text{for nursing facility value-based payments, including } \$1,\!081,\!926 \ \text{general revenue}.$
 - \$3,101,841 for an actuarially required rate adjustment for the non-emergency medical transportation contract, including \$1,096,253 general revenue.
 - \$3,000,000 federal funds for establishment of an adult high school in or around Jackson County.

- \$2,982,720 for a project management office to manage the MMIS pharmacy and prior authorization solutions projects, including \$298,272 general revenue.
- \$2,787,721 federal funds for Missouri Medicaid Audit and Compliance detection of Medicaid provider and participant fraud and abuse.
- \$2,778,726 and 55 staff for the Supplemental Nutrition Assistance Program, including \$1,194,853 general revenue.
- \$2,500,000 for upgrades and automation of the income maintenance provider portal, including \$250,000 general revenue.
- \$2,265,000 for updates to the income maintenance customer portal, including \$973,950 general revenue.
- \$2,000,000 for supplemental education programs, job development and training, and community service programs for under-resourced individuals in St. Louis City.
- \$1,500,000 for the income maintenance call center auto interactive voice response system, including \$645,000 general revenue.
- \$1,293,678 and 20 staff to increase the Division of Youth Services caseload capacity, including \$1,112,562 general revenue.
- \$1,200,000 federal funds for business enterprise programs for the blind.
- \$1,000,000 for completion of the transition to Diagnosis Related Group and Value-Based Payment methodologies for inpatient hospital provider reimbursement, including \$500,000 general revenue.
- \$900,782 federal funds for collaboration and information sharing to ensure the safety of abused and neglected children.
- \$719,995 and ten staff to support the Child Abuse and Neglect Hotline Unit.
- \$478,971 and six staff for Children's Division case management, including \$334,511 general revenue.
- \$413,709 for an actuarially required rate adjustment for Program for All-Inclusive Care for the Elderly (PACE), including \$146,213 general revenue.
- \$395,447 for an actuarially required rate adjustment for hospice, including \$139,759 general revenue.
- \$308,000 for stipends to employees pursuing a bachelor's degree in social work, including \$77,000 general revenue.
- \$252,567 and three staff to improve Children's Division staff training, including \$173,769 general revenue.
- \$250,000 for foster care portal software that connects caseworkers and foster families with churches and volunteers.
- \$23,059 for pay plan to support federal and other funds.

Fiscal Year 2026 recommendations include reductions from the Fiscal Year 2025 core appropriation levels for the following items:

- 1. (\$257,271,730) core reduction from the Fiscal Year 2025 appropriation level, including (\$60,240,996) general revenue.
 - (\$118,617,862) for Managed Care.
 - (\$47,202,681) for Pharmacy.
 - (\$34,998,972) for Premium Payments.
 - (\$13,115,237) for Certified Community Behavioral Health Organizations.
 - (\$10,379,395) for Managed Care Specialty Plan.
 - (\$8,000,890) for Rehabilitation and Specialty Services.
 - (\$5,051,266) for Physician Related Services.
 - (\$3,916,919) for Children's Health Insurance Program.
 - (\$2,400,943) for Domestic Violence.
 - (\$2,039,426) for Nursing Facilities.
 - (\$1,898,669) for Food Distribution Programs.
 - (\$1,515,163) for Adoption Subsidy Payments.
 - (\$1,000,000) for Annie Malone.
 - (\$906,406) for Children's Administration.
 - (\$788,980) for Assist Victims Of Sexual Assault.
 - (\$707,365) for Ground Emergency Medical Transportation.
 - (\$662,427) for Child Welfare Information System Replacement.
 - (\$661,701) for Hospital Care.
 - (\$500,000) for Save Our Sons Program.
 - (\$389,859) for Non-Emergency Medical Transportation.
 - (\$307,938) for Youth Treatment Programs.
 - (\$305,992) for Foster Care.
 - (\$302,864) for Guardianship Subsidy Payments.
 - (\$266,730) for Nursing Facilities Value Based Payments.
 - (\$242,023) for Foster Care Main.
 - (\$192,448) for Show-Me Healthy Babies.
 - (\$190,340) for Home Health.
 - (\$182,502) for Missouri Rx Plan.
 - (\$146,570) for Health Homes.
 - (\$92,260) for Long Term Support Payments.
 - (\$83,548) for Dental.
 - (\$75,312) for Program of All-Inclusive Care for the Elderly.
 - (\$61,461) for Complex Rehabilitation Technology Products.
 - (\$57,934) for Children's Division Staff Training-Special Investigations.
 - (\$9,647) for Children with Medically Complex Conditions.

Fiscal Year 2026 recommendations include the following core reallocations:
• \$334,412 and six staff reallocated from the Children's Division to the State Technical Assistance Team for critical event review staff.

Fiscal Year 2026 recommendations include \$481,265,842 in one-time reductions, including \$438,314,961 general revenue.

Office Of Director/Administrative Services	E	FY 2024 XPENDITURE	FY 2025 APPROPRIATION	FY 2026 REQUEST	FY 2026 GOVERNOR ECOMMENDS
Office Of Director	\$	377,699	\$ 403,733	\$ 403,733	\$ 426,251
Federal Grants and Donations		0	2,033,999	2,033,999	2,033,999
Human Resources Center		603,495	632,714	632,714	681,581
Missouri Medicaid Audit and Compliance		4,539,092	6,083,234	6,083,234	6,331,716
Recovery Audit and Compliance		0	1,200,000	1,200,000	1,200,000
Systems Management		5,571,630	12,162,279	7,000,000	13,238,062
Finance and Administrative Services		4,804,937	6,833,129	6,833,129	7,078,328
Revenue Maximization		0	1,000,000	1,000,000	1,000,000
Neglected and Delinquent Children		4,634,773	4,855,926	4,740,113	5,036,359
Legal Services Division		6,246,049	7,055,677	7,049,223	7,401,151
Legal Services		8,440,201	13,331,043	13,331,043	13,538,586
State Technical Assistance Team		1,759,654	1,835,777	2,170,189	2,263,280
Compliance Services Unit		0	739,490	739,490	783,326
TOTAL	\$	36,977,530	\$ 58,167,001	\$ 53,216,867	\$ 61,012,639
General Revenue Fund		20,757,742	23,460,868	22,859,762	24,345,803
Federal Fund		14,284,067	30,574,723	26,225,695	32,479,994
Other Fund		1,935,721	4,131,410	4,131,410	4,186,842
Total Full-time Equivalent Employees		0.00	0.00	0.00	0.00

	FY 2024 EXPENDITURE	FY 2025 APPROPRIATION	FY 2026 REQUEST	FY 2026 GOVERNOR RECOMMENDS
Family Support Division	ф. 00.000.0=	Φ 0.007.555	. 7.07.07	ф. 405.004.15
Family Support Administration	\$ 62,206,651	\$ 64,307,526	\$ 74,671,322	\$ 105,084,490
Income Maintenance Field Staff and Operations Public Acute Care Hospital	123,684,039 1,216,344	121,143,350 2,000,000	134,523,255 2,000,000	137,554,574 2,000,000
Snap	2,618,024	2,000,000	2,000,000	2,000,000
Family Support Staff Training	212,783	214,293	214,293	214,293
Community Partnerships	8,024,362	8,236,127	8,236,127	8,236,127
Missouri Mentoring Partnership and Adolescent Program	1,917,555	2,043,700	2,043,700	2,043,700
Food Nutrition Education and Outreach	12,862,854	14,343,755	14,343,755	14,343,755
West Central Mo Community	1,212,500	1,884,922	0	0
Work Assistance Programs	37,578,306 33,410,065	48,634,884 41,942,300	47,334,884 40,942,300	51,834,884 39,942,300
Temporary Assistance for Needy Families (TANF) Youth Build Works Program	800,749	750,000	40,942,300	39,942,300
Higher Aspirations	100,000	100,000	0	0
Porter House Kc	124,046	0	0	0
Hope Missions	250,000	250,000	0	0
Save Our Streets	958,045	1,500,000	0	0
Morningstar Life Center	485,000	500,000	0	0
Riverview West Florissant	0	250,000	0	0
Better Family Life Alternatives To Abortion	7,916,248	1,000,000 8,658,561	0 8,658,561	12,658,561
Healthy Marriage and Fatherhood Initiative	2,076,907	2,500,000	2,500,000	2,500,000
Adult Supplementation	7,812	10,872	10,872	10,872
Supplemental Nursing Care	22,134,499	25,420,885	25,420,885	25,420,885
Blind Pension and Supplemental Aid to the Blind	31,602,309	40,513,564	43,780,576	43,780,576
Community Services Block Grant	20,858,469	23,637,000	23,637,000	23,637,000
Emergency Solutions Program	829,368	0	0	0
Food Distribution Programs	5,836,654	12,424,881	10,526,212	10,526,212
Energy Assistance Habitat for Humanity	85,924,171 242,500	101,619,871 500,000	101,619,871 250,000	101,619,871 250,000
Domestic Violence	10,997,535	15,205,162	12,804,219	12,804,219
Assistance for Victims of Sexual Assault and Emergency Shelter Grants	3,021,439	4,433,053	3,544,073	3,544,073
Blind Administration	4,731,020	5,866,556	5,866,556	6,095,898
Rehabilitation Services for the Blind	4,773,092	8,393,228	8,393,228	8,393,228
Business Enterprises	44,890,521	43,403,034	44,603,034	44,603,034
Child Support Field Staff and Operations	33,188,813	39,952,566	39,952,566	41,269,180
Refugees And Legal Immigrants	900,000	0	0	0
Child Support Distributions Victims of Crime Program	44,144,565 29,470,895	54,027,285 74,728,259	54,027,285 50,232,916	54,027,285 75,245,875
Eligibility Verification	21,399,217	15,016,653	15,016,653	15,016,653
Healthy Marriage and Fatherhood Initiative	669,033	1,500,000	500,000	500,000
I Pour Life	419,839	0	0	0
Southside Early Childhood	250,000	250,000	0	0
Guadalupe Center KC	0	0	0	5,000,000
Access Point	0	0	0	3,500,000
Comm Prog For Youth - Columbia	500,000	0	0	0
United Way Of Stl Megan Meier Foundation	3,274,912 250,000	350,000	0	0
Boys And Girls Club Of Hrtland	745,994	2,000,000	0	0
Kanbes Markets	100,000	100,000	0	0
I Am King Foundation	50,000	50,000	0	0
Chris Harris Foundation	100,000	100,000	0	0
Walls And Beyond	236,278	0	0	0
Giving Hope & Help	50,000	50,000	0	0
Synergy Housing Project	440,235	0	0	0
Stl Soc For Blind & Vis Imprd The Village	291,000 100,000	654,273 500,000	0	0
Alphabet Academy Facility Kc	62,000	0	0	0
Dbl-Up Food Bucks-HrtInd Prog	0	2,000,000	0	0
Family Support Administration	0	13,193,328	64,673,328	64,692,020
Youth Enrich Cntr-Vernon Cnty	0	750,000	0	0
Mattie Rhodes Center	0	500,000	0	0
Life Unlimited Acc Housng Proj	0	5,000,000	0	0
Alphapointe	0	500,000	0	0
Parent Court-Clay County Office of Workforce and Community Initiatives	0	50,000 2,965,530	0 2,965,530	3 172 406
Family Connects Pilot Program	0	1,000,000	2,965,530	3,172,406
Jeff Franklin Comm Ezmo Transp	0	30,000	0	0
······································		21,300		

Family Support Division	E	FY 2024 EXPENDITURE	FY 2025 APPROPRIATION	FY 2026 REQUEST	FY 2026 GOVERNOR RECOMMENDS
Ntnl Soc Of Black Engineers		0	150,000	0	0
The Korey Johnson Foundation		0	150,000	0	0
Lyriks Institution		0	100,000	0	0
Artstech		0	1,000,000	0	0
Out Of School Enrichment		0	7,265,000	7,265,000	7,265,000
St Paul Saturdays		0	126,000	0	0
Generate Health		0	1,000,000	0	0
Saving Our Children		0	1,000,000	1,000,000	1,000,000
Project 360 Youth Services		0	1,000,000	0	0
Comm Asst Council Kc Bldg		0	500,000	0	0
Diamond Diva Empwrmnt Foundtn		0	100,000	0	0
Kathy J Winman Shelter		0	1,000,000	0	0
Diamond Diva Empowerment Fndtn		0	400,000	0	0
Community Service League Ejc		0	500,000	0	0
Pregnancy Resource Grants		0	2,000,000	0	0
Community Assistance Council		0	500,000	0	0
TOTAL	\$	670,146,649	\$ 833,746,418	\$ 851,558,001	\$ 927,786,971
General Revenue Fund		123,654,231	162,769,610	123,175,847	153,388,073
Federal Fund		508,947,715	623,478,488	677,616,822	723,457,429
Other Fund		37,544,703	47,498,320	50,765,332	50,941,469
Total Full-time Equivalent Employees		0.00	0.00	0.00	0.00

Children's Division	ı	FY 2024 EXPENDITURE	FY 2025 APPROPRIATION	FY 2026 REQUEST	FY 2026 GOVERNOR RECOMMENDS
Children's Administration	\$	7,556,520	\$ 8,268,706	\$ 7,362,300	\$ 7,698,542
Children's Field Staff and Operations		120,804,710	132,359,578	129,565,958	134,154,237
Children's Staff Training		1,035,192	2,302,844	2,244,910	2,244,910
Children's Treatment Services and Prevention Programs		23,817,568	30,268,295	30,268,295	30,275,868
Child Welfare Information System Replacement		803,180	8,000,000	7,337,573	7,337,573
Crisis Care		1,887,472	2,316,000	2,316,000	2,316,000
Family First Prevention Services Act		1,189,576	9,650,000	0	5,613,700
Prevention of Human Trafficking		524,956	1,032,893	1,032,893	1,037,062
Foster Care		106,978,177	122,851,147	121,901,147	121,901,147
Foster Parent Training		329,245	976,447	976,447	976,447
Family Resource Centers		21,575,578	23,300,955	22,275,955	22,275,955
Subsidized Adoption and Guardianship		160,739,161	162,844,134	169,252,362	169,252,362
Kc Child Advocacy Center		630,500	0	0	0
Kinship Navigator Ffpsa		394,652	0	0	0
Independent Living		2,771,408	3,499,916	3,499,916	3,499,916
Transitional Living		1,752,811	2,618,887	2,618,887	2,618,887
Child Assessment Centers		4,368,076	4,450,523	4,450,523	4,450,523
Residential Treatment		61,124,486	67,293,133	67,293,133	67,293,133
Foster Care Case Management Contracts		51,725,353	56,937,515	56,937,515	56,937,515
Title IV-E Contracts		44,935	325,000	325,000	325,000
Child Abuse and Neglect Grant		342,984	350,309	1,080,818	1,251,091
Foster Care Children's Account		5,192,221	8,000,000	8,000,000	8,000,000
Foster Care Youth Educational Assistance		1,683,183	1,688,848	1,688,848	1,688,848
Foster Care Outdoor Program		0	500,000	500,000	500,000
Kinship Care		0	55,000	0	0
Chld Trans From Fostr Cr Pilot		0	616,000	0	0
Capable Kids And Families		0	165,000	0	0
Court-Ordered Drug Testing		0	1,400,000	1,400,000	1,400,000
Family First Prevention Services Act		0	372,318	372,318	372,318
Live 2 Give Hope		0	250,000	0	0
TOTAL	\$	577,271,943	\$ 652,693,448	\$ 642,700,798	\$ 653,421,034
General Revenue Fund		288,735,229	316,689,304	318,968,104	321,663,625
Federal Fund		274,948,036	319,300,598	307,029,148	315,052,899
Other Fund		13,588,678	16,703,546	16,703,546	16,704,510
Total Full-time Equivalent Employees		0.00	0.00	0.00	0.00

Youth Services	E)	FY 2024 KPENDITURE	A	FY 2025 PPROPRIATION	FY 2026 REQUEST	FY 2026 GOVERNOR ECOMMENDS
Administrative Services	\$	2,258,784	\$	2,410,846	\$ 2,410,846	\$ 2,533,744
Youth Treatment Programs		50,372,167		59,328,719	59,328,719	61,799,954
Juvenile Court Diversion		3,870,204		3,979,486	3,979,486	3,979,486
TOTAL	\$	56,501,156	\$	65,719,051	\$ 65,719,051	\$ 68,313,184
General Revenue Fund		26,023,498		30,779,119	30,779,119	32,842,875
Federal Fund		24,919,017		26,454,200	26,454,200	26,923,041
Other Fund		5,558,641		8,485,732	8,485,732	8,547,268
Total Full-time Equivalent Employees		0.00		0.00	0.00	0.00

Medical Services	FY 2024 EXPENDITURE	,	FY 2025 APPROPRIATION	FY 2026 REQUEST	FY 2026 GOVERNOR RECOMMENDS
Administrative Services	\$ 156,862,411	\$	261,476,206	\$ 333,919,968	\$ 334,859,589
Pharmacy and PFRA	1,268,957,829		1,438,334,967	1,489,027,424	1,478,148,017
Certified Community Behavioral Health Organizations	73,936,576		111,758,324	228,360,849	215,635,590
Assisted Living Facility Rehabilitation	0		2	2	2
Cox-Branson Super Clinic	7,500,000		0	0	0
Phelps Health Emergency Room	0		5,000,000	0	0
Missouri Medicaid Access to Physician Services	0		16,364,087	48,553,040	48,553,040
Physician Related Services	569,306,821		580,752,954	609,839,042	592,145,068
Federal Reimbursement Allowance	1,247,040,870		1,647,148,617	1,655,188,051	1,655,188,051
Medicare Part D - Clawback	331,365,626		353,126,063	353,126,063	383,532,210
Children's Health Insurance Program	382,630,013		394,264,750	635,617,358	540,937,253
Missouri Rx Plan	1,946,972		2,584,839	2,402,337	2,402,337
Dental	10,666,283		13,433,418	15,775,420	15,418,588
Premium Payments	333,461,755		393,258,069	397,910,105	388,859,975
Nursing Facilities and NFRA	1,233,136,452		1,437,552,186	1,569,640,732	1,576,222,192
Home Health	3,150,207		4,146,393	3,982,036	3,982,036
Program of All-Inclusive Care for the Elderly	2,172,119		13,031,038	17,373,407	17,271,050
Rehabilitation and Specialty Services	330,468,090		335,144,966	402,850,164	407,701,925
Non-Emergency Medical Transportation	53,125,273		56,925,794	66,780,400	65,269,120
Managed Care and Specialty Plan	2,560,011,610		2,513,011,018	2,600,102,540	2,584,479,374
Hospital Care	568,170,835		652,718,968	686,452,081	665,469,381
Show-Me Healthy Babies	72,476,540		71,959,622	113,534,708	113,750,147
School District Claiming	105,311,373		140,106,606	140,106,606	140,106,606
Health Homes	21,016,343		29,740,742	33,178,937	41,257,539
Blind Pension Medical Benefits	23,658,147		23,462,082	25,670,478	25,108,287
Complex Rehabilitation Technology Products	12,902,105		14,543,030	15,446,592	14,543,030
Ground Emergency Medical Transportation	63,021,594		146,460,246	146,460,246	146,460,246
Federally Qualified Health Centers	8,863,652		9,095,022	9,095,022	9,095,022
Substance Abuse Prevention	2,379,194		5,700,000	5,700,000	5,700,000
Adult Expansion Group	3,112,447,570		2,916,829,430	3,674,330,878	4,340,143,572
Pediatric Pilot Program	1,135,160		0	0	0
Hospital And Clinic Projects	2,500,000		48,686,000	0	0
Hospital And Clinic Projects	7,100,000		0	0	0
Health Clinics	2,200,000		0	0	0
TOTAL	\$ 12,568,921,423	\$	13,636,615,439	\$ 15,280,424,486	\$ 15,812,239,247
General Revenue Fund	2,006,314,248		2,244,432,082	2,482,491,322	2,508,713,389
Federal Fund	8,091,749,993		9,733,598,056	11,131,128,059	11,619,584,246
Other Fund	2,470,857,182		1,658,585,301	1,666,805,105	1,683,941,612
Total Full-time Equivalent Employees	0.00		0.00	0.00	0.00

Elected Officials Appropriation Bill No. 12

EV 2020

					Governor			
		F	Y 2025 FINAL	R	ecommended	_	Difference	% Change
	General Revenue	\$	149,464,031	\$	171,140,878	\$	21,676,847	14.5%
Budget	Federal		56,033,195		41,110,053		(14,923,142)	(26.6%)
Budget	Other		105,473,760		105,890,813	\$	417,053	0.4%
	Total	\$	310,970,986	\$	318,141,744	\$	7,170,758	2.3%
	General Revenue		591.08		591.08		0.00	0.0%
FTF	Federal		95.38		95.38		0.00	0.0%
FTE	Other		273.56		273.56		0.00	0.0%
	Total		960.02	_	960.02	_	0.00	0.0%

For more detailed budget information, see the Department Requests with Governor's Recommendations at oa.mo.gov/budget-planning/budget-information/2026-budget-information.

Fiscal Year 2026 recommendations include funds for the following items:

- 1. \$57,649,505 for New Decision Items from the Fiscal Year 2025 appropriation level, including \$56,036,847 general revenue.
 - \$50,000,000 transferred to the Missouri Empowerment Scholarship Accounts Fund to support the Missouri Empowerment Scholarship Accounts Program within the State Treasurer's Office.
 - \$2,652,336 for pay plan, including \$1,720,028 general revenue.
 - \$2,000,000 for the Harry S. Truman Presidential Library and Museum.
 - \$1,045,400 for additional staffing in the Attorney General's Office to defend Missouri's Constitution, statutes, and state agencies.
 - \$752,200 for additional staffing in the Attorney General's Office to defend convictions and prosecute criminal matters.
 - \$540,400 Merchandising Practices Revolving Fund for additional staffing in the Attorney General's Office to enforce Missouri's consumer protection laws.
 - \$425,600 for additional staffing in the Attorney General's Office to aid the Solicitor General in defending the State in constitutional challenges.
 - \$86,400 Second Injury Fund for additional staffing in the Attorney General's Office to provide services for the Missouri State Treasurer in administering the Second Injury Fund.
 - \$71,400 for additional staffing in the Attorney General's Office to investigate and prosecute Medicaid fraud, including \$17,850 general revenue.
 - \$68,769 for pay plan to support federal and other funds.
 - \$7,000 for increased travel costs associated with Missouri Office of Prosecution Services' trainings.

Fiscal Year 2026 recommendations include reductions from the Fiscal Year 2025 core appropriation levels for the following items:

• (\$20,000) for Family Trust Company Fund.

Fiscal Year 2026 recommendations include \$50,410,000 in one-time reductions, including \$34,360,000 general revenue.

Fiscal Year 2026 recommendations include the following transfers:

• (\$48,747) transferred from MOPS to Attorney General Leased Real Estate.

Governor	EX	FY 2024 (PENDITURE	Α	FY 2025 PPROPRIATION	FY 2026 REQUEST	FY 2026 GOVERNOR ECOMMENDS
Governor's Office And Mansion	\$	3,064,496	\$	3,602,032	\$ 3,602,032	\$ 3,682,078
National Guard Emergency		1,770,223		4,000,001	4,000,001	4,000,001
Ag Disaster Trf		0		1	1	1
Special Audits		0		30,000	30,000	30,000
TOTAL	\$	4,834,719	\$	7,632,034	\$ 7,632,034	\$ 7,712,080
General Revenue Fund		4,834,719		7,462,746	7,462,746	7,541,100
Federal Fund		0		3,011	3,011	3,041
Other Fund		0		166,277	166,277	167,939
Total Full-time Equivalent Employees		0.00		0.00	0.00	0.00

Lieutenant Governor	E	FY 2024 XPENDITURE	AI	FY 2025 PPROPRIATION	FY 2026 REQUEST	FY 2026 GOVERNOR ECOMMENDS
Lieutenant Governor	\$	2,057,577	\$	871,978	\$ 871,978	\$ 2,900,811
Arts and Cultural Development		35,149,512		55,028,832	21,048,832	21,117,601
TOTAL	\$	37,207,089	\$	55,900,810	\$ 21,920,810	\$ 24,018,412
General Revenue Fund		36,294,364		39,445,466	20,715,466	22,813,068
Federal Fund		912,725		16,455,344	1,205,344	1,205,344
Total Full-time Equivalent Employees		0.00		0.00	0.00	0.00

Secretary of State	E	FY 2024 XPENDITURE	A	FY 2025 PPROPRIATION	FY 2026 REQUEST	FY 2026 GOVERNOR ECOMMENDS
Administration	\$	16,143,133	\$	22,796,703	\$ 21,976,703	\$ 22,563,967
Elections		13,777,407		39,434,496	26,704,496	26,704,496
Record Preservation Programs		274,890		475,000	475,000	475,000
Missouri Library Programs		13,790,524		14,988,251	16,264,251	14,988,251
TOTAL	\$	43,985,954	\$	77,694,450	\$ 65,420,450	\$ 64,731,714
General Revenue Fund		25,664,963		39,212,311	27,758,311	26,913,753
Federal Fund		13,005,109		27,557,278	27,557,278	27,604,343
Other Fund		5,315,881		10,924,861	10,104,861	10,213,618
Total Full-time Equivalent Employees		0.00		0.00	0.00	0.00

State Auditor	EX	FY 2024 (PENDITURE	AF	FY 2025 APPROPRIATION		FY 2026 REQUEST		FY 2026 GOVERNOR ECOMMENDS
State Auditor	\$	9,378,751	\$	13,489,530	\$	13,489,530	\$	14,042,480
TOTAL	\$	9,378,751	\$	13,489,530	\$	13,489,530	\$	14,042,480
General Revenue Fund		7,853,064		10,173,331		10,173,331		10,648,170
Federal Fund		1,255,998		2,126,733		2,126,733		2,186,262
Other Fund		269,689		1,189,466		1,189,466		1,208,048
Total Full-time Equivalent Employees		0.00		0.00		0.00		0.00

State Treasurer	E	FY 2024 XPENDITURE	FY 2025 APPROPRIATION	FY 2026 REQUEST	FY 2026 GOVERNOR ECOMMENDS
Administration	\$	5,023,488	\$ 9,112,622	\$ 7,112,622	\$ 57,274,799
Issuing Duplicate and Outlawed Checks		8,061,552	13,000,000	13,000,000	13,000,000
Abandoned Fund Account		68,251,971	85,500,000	85,500,000	85,500,000
TOTAL	\$	81,337,011	\$ 107,612,622	\$ 105,612,622	\$ 155,774,799
General Revenue Fund		21,076,891	32,500,000	30,500,000	80,500,000
Other Fund		60,260,120	75,112,622	75,112,622	75,274,799
Total Full-time Equivalent Employees		0.00	0.00	0.00	0.00

Attorney General	E	FY 2024 XPENDITURE	AF	FY 2025 PPROPRIATION			FY 2026 GOVERNOR ECOMMENDS
Administration	\$	28,190,205	\$	44,225,824	\$	46,247,224	\$ 47,424,276
Missouri Office of Prosecution Services		3,387,416		4,415,716		4,638,970	4,437,983
TOTAL	\$	31,577,621	\$	48,641,540	\$	50,886,194	\$ 51,862,259
General Revenue Fund		17,914,573		20,670,177		22,283,227	22,724,787
Federal Fund		5,117,082		9,890,829		9,944,379	10,111,063
Other Fund		8,545,966		18,080,534		18,658,588	19,026,409
Total Full-time Equivalent Employees		0.00		0.00		0.00	0.00

Judiciary Appropriation Bill No. 12

		F	Y 2025 FINAL	R	FY 2026 Governor ecommended	Difference	% Change
	General Revenue	\$	261,531,737	\$	277,476,704	\$ 15,944,967	6.1%
Dudget	Federal		17,656,465		16,567,929	(1,088,536)	(6.2%)
<u>Budget</u>	Other _		18,047,961		18,405,518	\$ 357,557	2.0%
	Total	\$	297,236,163	\$	312,450,151	\$ 15,213,988	5.1%
	General Revenue		3,318.30		3,347.30	29.00	0.9%
<u>FTE</u>	Federal		122.25		122.25	0.00	0.0%
	Other		72.50		72.50	 0.00	0.0%
	Total		3,513.05		3,542.05	 29.00	0.8%

For more detailed budget information, see the Department Requests with Governor's Recommendations at oa.mo.gov/budget-planning/budget-information/2026-budget-information.

Fiscal Year 2026 recommendations include funds for the following items:

- 1. \$18,992,715 and 29.00 staff for New Decision Items from the Fiscal Year 2025 appropriation level, including \$16,397,694 general revenue.
 - \$7,098,505 for pay plan, including \$6,680,353 general revenue.
 - \$3,805,036 for increased security software costs for the state's case management system.
 - \$2,989,111 for one-time equipment replacements at a datacenter in Jefferson City.
 - \$2,000,000 Statewide Court Automation Fund for ongoing maintenance and support of equipment at a datacenter in Jefferson City.
 - \$1,488,453 and 29 staff for supervision at the juvenile detention centers located in the 13th and 26th Judicial Circuits.
 - \$1,150,054 for pay plan for the members of the Judiciary.
 - \$176,869 Veterans, Health, and Community Reinvestment Fund for Amendment 3 (2022) expungement-related costs.
 - \$113,409 for pay plan for Judiciary staff statutory salary requirements
 - \$87,153 for pay plan for court reporter statutory salary requirements.
 - \$84,125 for pay plan to support federal and other funds.

Fiscal Year 2026 recommendations include \$3,778,727 in one-time reductions, including \$452,727 general revenue.

Supreme Court	EX	FY 2024 (PENDITURE	AF	FY 2025 PPROPRIATION	FY 2026 REQUEST	FY 2026 GOVERNOR COMMENDS
Judicial Proceedings and Review	\$	1,348,600	\$	1,371,032	\$ 1,475,981	\$ 1,395,803
TOTAL	\$	1,348,600	\$	1,371,032	\$ 1,475,981	\$ 1,395,803
General Revenue Fund		1,348,600		1,371,032	1,475,981	1,395,803
Total Full-time Equivalent Employees		0.00		0.00	0.00	0.00

Office of State Courts Administrator	E	FY 2024 EXPENDITURE		FY 2025 APPROPRIATION		FY 2026 REQUEST		FY 2026 GOVERNOR ECOMMENDS
State Courts Administrator	\$	18,654,672	\$	19,918,074	\$	27,816,217	\$	27,071,988
Court Improvement Projects		8,243,144		13,747,797		13,811,286		13,828,744
Statewide Court Automation		7,499,660		8,725,993		11,432,154		10,924,364
Judicial Training and Education Transfer		2,050,306		2,310,800		2,365,021		2,371,737
Judicial Proceedings and Review		5,315,867		5,814,261		9,621,764		6,069,929
Statewide Pretrial Services Pilot		0		1,743,975		2,831,210		1,753,793
TOTAL	\$	41,763,650	\$	52,260,900	\$	67,877,652	\$	62,020,555
General Revenue Fund		25,427,205		28,154,173		40,824,406		35,440,565
Federal Fund		3,763,852		9,501,275		9,556,043		9,594,240
Other Fund		12,572,593		14,605,452		17,497,203		16,985,750
Total Full-time Equivalent Employees		0.00		0.00		0.00		0.00

Courts of Appeal	E	FY 2024 (PENDITURE	AI	FY 2025 PPROPRIATION	FY 2026 REQUEST		FY 2026 GOVERNOR ECOMMENDS
Court of Appeals - Western District	\$	4,932,061	\$	5,034,445	\$ 5,204,629	\$	5,199,686
Court of Appeals - Eastern District		6,095,461		6,507,222	6,697,314		6,738,560
Court of Appeals - Southern District		3,202,698		3,520,751	3,613,070		3,674,820
TOTAL	\$	14,230,221	\$	15,062,418	\$ 15,515,013	\$	15,613,066
General Revenue Fund		14,230,221		15,062,418	15,515,013		15,613,066
Total Full-time Equivalent Employees		0.00		0.00	0.00		0.00

Circuit Courts	FY 2024 EXPENDITURE		ļ	FY 2025 APPROPRIATION	FY 2026 REQUEST	FY 2026 GOVERNOR RECOMMENDS		
Circuit Court Personnel	\$	135,660,373	\$	152,132,248	\$ 170,803,795	\$	155,527,493	
Circuit Court Judges and Commissioners		62,476,010		63,784,064	68,362,332		65,214,601	
CASA Programs		1,122,392		1,340,000	1,340,000		1,340,000	
Domestic Relations		152,436		300,000	300,000		300,000	
TOTAL	\$	199,411,210	\$	217,556,312	\$ 240,806,127	\$	222,382,094	
General Revenue Fund		197,077,245		206,208,613	230,455,938		214,238,637	
Federal Fund		403,613		8,155,190	7,145,747		6,973,689	
Other Fund		1,930,352		3,192,509	3,204,442		1,169,768	
Total Full-time Equivalent Employees		0.00		0.00	0.00		0.00	

Treatment Courts	E	FY 2024 XPENDITURE	AF	FY 2025 PPROPRIATION	FY 2026 REQUEST	FY 2026 GOVERNOR ECOMMENDS
Treatment Courts	\$	12,059,025	\$	10,581,024	\$ 10,602,905	\$ 10,604,212
TOTAL	\$	12,059,025	\$	10,581,024	\$ 10,602,905	\$ 10,604,212
General Revenue Fund		12,059,025		10,331,024	10,352,905	10,354,212
Other Fund		0		250,000	250,000	250,000
Total Full-time Equivalent Employees		0.00		0.00	0.00	0.00

Commission on Retirement, Removal, and Discipline of Judges	FY 2024 PENDITURE	A	FY 2025 PPROPRIATION	FY 2026 REQUEST	FY 2026 GOVERNOR RECOMMENDS	
Commission on Retirement, Removal, and Discipline of Judges	\$ 290,129	\$	396,611	\$ 399,604	\$	426,555
TOTAL	\$ 290,129	\$	396,611	\$ 399,604	\$	426,555
General Revenue Fund	290,129		396,611	399,604		426,555
Total Full-time Equivalent Employees	0.00		0.00	0.00		0.00

Appellate Judicial Commission	_	Y 2024 ENDITURE	AP	FY 2025 PROPRIATION	FY 2026 REQUEST	FY 2026 OVERNOR COMMENDS
Appellate Judicial Commission	\$	7,866	\$	7,866	\$ 7,866	\$ 7,866
TOTAL	\$	7,866	\$	7,866	\$ 7,866	\$ 7,866
General Revenue Fund		7,866		7,866	7,866	7,866
Total Full-time Equivalent Employees		0.00		0.00	0.00	0.00

State Public Defender Appropriation Bill No. 12

		F	/ 2025 FINAL	R	FY 2026 Governor ecommended	 Difference	% Change
	General Revenue	\$	62,584,900	\$	64,870,641	\$ 2,285,741	3.7%
Dudget	Federal		1,125,000		2,435,988	1,310,988	116.5%
Budget	Other		12,654,038		20,456,938	\$ 7,802,900	61.7%
	Total	\$	76,363,938	\$	87,763,567	\$ 11,399,629	14.9%
	General Revenue		694.13		694.13	0.00	0.0%
FTE	Federal		0.00		1.00	1.00	-
FIE	Other		2.00		2.00	0.00	0.0%
	Total		696.13		697.13	 1.00	0.1%

Does not include \$11,681,984 recommended in Appropriation Bill 14 (2025). See the Supplemental section of the Missouri Budget for details regarding the Office of the State Public Defender supplemental appropriations.

For more detailed budget information, see the Department Requests with Governor's Recommendations at oa.mo.gov/budget-planning/budget-information/2026-budget-information.

Fiscal Year 2026 recommendations include funds for the following items:

- 1. \$11,399,629 and 1.00 staff for New Decision Items from the Fiscal Year 2025 appropriation level, including \$2,285,741 general revenue.
 - \$7,787,576 Public Defender Reinvestment Fund for public defender services.
 - \$2,301,669 for pay plan, including \$2,285,741 general revenue.
 - \$1,310,384 federal funds and one staff for grant management and for grants, gifts, or other resources to support the expenses of the office.

Defender Services	E	FY 2024 XPENDITURE	AF	FY 2025 PPROPRIATION	FY 2026 REQUEST	FY 2026 GOVERNOR ECOMMENDS
Defender Services	\$	61,281,940	\$	66,947,175	\$ 71,670,524	\$ 77,020,492
TOTAL	\$	61,281,940	\$	66,947,175	\$ 71,670,524	\$ 77,020,492
General Revenue Fund		56,351,788		57,848,556	61,146,651	60,134,297
Other Fund		4,930,152		9,098,619	10,523,873	16,886,195
Total Full-time Equivalent Employees		0.00		0.00	0.00	0.00

Federal Grants	FY 2024 PENDITURE	АР	FY 2025 PROPRIATION	FY 2026 REQUEST	FY 2026 GOVERNOR COMMENDS
Federal Grants	\$ 306,695	\$	1,125,000	\$ 2,435,384	\$ 2,435,988
TOTAL	\$ 306,695	\$	1,125,000	\$ 2,435,384	\$ 2,435,988
Federal Fund	306,695		1,125,000	2,435,384	2,435,988
Total Full-time Equivalent Employees	0.00		0.00	1.00	1.00

Legal Defense and Defender Fund	EX	FY 2024 EXPENDITURE		FY 2025 PROPRIATION	FY 2026 REQUEST	FY 2026 GOVERNOR RECOMMENDS		
Legal Defense and Defender Fund	\$	1,469,565	\$	3,555,419	\$ 3,555,419	\$	3,570,743	
TOTAL	\$	1,469,565	\$	3,555,419	\$ 3,555,419	\$	3,570,743	
Other Fund		1,469,565		3,555,419	3,555,419		3,570,743	
Total Full-time Equivalent Employees		0.00		0.00	0.00		0.00	

Homicide/Conflict of Interest Cases	EX	FY 2024 EXPENDITURE		FY 2025 PPROPRIATION	FY 2026 REQUEST	FY 2026 GOVERNOR RECOMMENDS		
Homicide/Conflict of Interest Cases	\$	4,736,344	\$	4,736,344	\$ 4,736,344	\$	4,736,344	
TOTAL	\$	4,736,344	\$	4,736,344	\$ 4,736,344	\$	4,736,344	
General Revenue Fund		4,736,344		4,736,344	4,736,344		4,736,344	
Total Full-time Equivalent Employees		0.00		0.00	0.00		0.00	

General Assembly Appropriation Bill No. 12

FY 2026 Governor FY 2025 FINAL Recommended Difference % Change General Revenue 47,285,590 48,688,392 1,402,802 3.0% 0 0 Federal **Budget** Other 394,280 395,400 1,120 0.3% 47,679,870 49,083,792 1,403,922 Total 2.9% General Revenue 689.92 689.92 0.00 0.0% Federal 0.00 0.00 FTE Other 1.25 1.25 0.00 0.0% Total 691.17 691.17 0.00 0.0%

For more detailed budget information, see the Department Requests with Governor's Recommendations at oa.mo.gov/budget-planning/budget-information/2026-budget-information.

Fiscal Year 2026 recommendations include funds for the following items:

- 1. \$1,603,922 for New Decision Items from the Fiscal Year 2025 appropriation level, including \$1,602,802 general revenue.
 - \$1,603,922 for pay plan, including \$1,602,802 general revenue.

Fiscal Year 2026 recommendations include \$200,000 in one-time reductions.

Expenses Of The Senate	E	FY 2024 EXPENDITURE		FY 2025 APPROPRIATION	FY 2026 REQUEST	FY 2026 GOVERNOR ECOMMENDS
Salaries of Members	\$	1,331,630	\$	1,340,990	\$ 1,340,990	\$ 1,340,990
Mileage of Members		112,741		132,612	132,612	132,612
Per Diem of Members		278,635		314,151	314,151	314,151
Senate Contingent Expenses		12,747,708		13,926,255	13,926,255	14,571,104
Joint Contingent Expenses		74,474		225,358	225,358	225,358
TOTAL	\$	14,545,188	\$	15,939,366	\$ 15,939,366	\$ 16,584,215
General Revenue Fund		14,530,240		15,899,366	15,899,366	16,544,215
Other Fund		14,948		40,000	40,000	40,000
Total Full-time Equivalent Employees		0.00		0.00	0.00	0.00

Expenses Of The House Of Representatives	E	FY 2024 XPENDITURE	А	FY 2025 PPROPRIATION	FY 2026 REQUEST	FY 2026 GOVERNOR ECOMMENDS
Salaries of Members	\$	6,357,926	\$	6,407,686	\$ 6,407,686	\$ 6,410,282
Mileage of Members		573,141		652,569	652,569	652,569
Per Diem of Members		1,527,818		1,640,962	1,640,962	1,640,962
Representatives' Expense Vouchers		1,498,855		1,732,930	1,732,930	1,736,485
House Contingent Expenses		16,343,418		17,744,319	17,744,319	18,517,668
House of Representatives Revolving Fund		7,974		45,000	45,000	45,000
TOTAL	\$	26,309,133	\$	28,223,466	\$ 28,223,466	\$ 29,002,966
General Revenue Fund		26,301,158		28,178,466	28,178,466	28,957,966
Other Fund		7,974		45,000	45,000	45,000
Total Full-time Equivalent Employees		0.00		0.00	0.00	0.00

Missouri Commission On Interstate Cooperation	E)	FY 2024 KPENDITURE	AF	FY 2025 PPROPRIATION	FY 2026 REQUEST	FY 2026 GOVERNOR ECOMMENDS
Administration	\$	241,204	\$	494,631	\$ 294,631	\$ 294,631
TOTAL	\$	241,204	\$	494,631	\$ 294,631	\$ 294,631
General Revenue Fund		241,204		494,631	294,631	294,631
Total Full-time Equivalent Employees		0.00		0.00	0.00	0.00

Committee On Legislative Research	EX	FY 2024 PENDITURE	Al	FY 2025 PPROPRIATION	FY 2026 REQUEST	FY 2026 GOVERNOR COMMENDS
Administration	\$	565,358	\$	595,148	\$ 595,148	\$ 636,132
Statute Publication		45,526		309,280	309,280	310,400
Oversight Division		1,411,978		1,632,879	1,632,879	1,741,889
TOTAL	\$	2,022,862	\$	2,537,307	\$ 2,537,307	\$ 2,688,421
General Revenue Fund		1,977,336		2,228,027	2,228,027	2,378,021
Other Fund		45,526		309,280	309,280	310,400
Total Full-time Equivalent Employees		0.00		0.00	0.00	0.00

Interim Committees Of The General Assembly	FY 2024 PENDITURE	API	FY 2025 PROPRIATION	FY 2026 REQUEST	G	FY 2026 OVERNOR COMMENDS
Joint Committee on Administrative Rules	\$ 169,634	\$	181,835	\$ 181,835	\$	199,788
Joint Committee on Public Employee Retirement	153,957		209,580	209,580		214,907
Joint Committee on Education	87,319		93,685	93,685		98,864
TOTAL	\$ 410,910	\$	485,100	\$ 485,100	\$	513,559
General Revenue Fund	410,910		485,100	485,100		513,559
Total Full-time Equivalent Employees	0.00		0.00	0.00		0.00

Statewide Real Estate Appropriation Bill No. 13

		<u>F</u>	Y 2025 FINAL	R	FY 2026 Governor ecommended		Difference	% Change
	General Revenue	\$	101,161,943	\$	106,930,238	\$	5,768,295	5.7%
Budget	Federal		26,211,947		26,851,068		639,121	2.4%
Budget	Other		12,311,106		12,516,352	\$	205,246	1.7%
	Total	\$	139,684,996	\$	146,297,658	\$	6,612,662	4.7%
	General Revenue		0.00		0.00		0.00	-
FTE	Federal		0.00		0.00		0.00	-
FIE	Other		0.00		0.00		0.00	-
	Total		0.00		0.00	-	0.00	-

Does not include \$1,958,288 recommended in Appropriation Bill 14 (2025). See the Supplemental section of the Missouri Budget for details regarding Statewide Real Estate supplemental appropriations.

For more detailed budget information, see the Department Requests with Governor's Recommendations at oa.mo.gov/budget-planning/budget-information/2026-budget-information.

Fiscal Year 2026 recommendations include funds for the following items:

- 1. \$6,253,345 for New Decision Items from the Fiscal Year 2025 appropriation level, including \$5,457,725 general revenue.
 - \$1,522,638 for the operating costs of a new multi-agency laboratory campus.
 - \$1,236,000 for reconceptualization of Department of Mental Health space to maximize underutilized placement capacity.
 - \bullet \$1,007,988 for pay plan, including \$962,954 general revenue.
 - \$878,015 for operating costs for a new Division of Family Support call center, including \$377,546 general revenue.
 - \$387,662 for contribution rate increases to the Missouri State Employees' Retirement System, including \$335,064 general revenue.
 - \$378,558 for the state's share of the state employee healthcare benefit plan related to real estate administrative costs, including \$327,208 general revenue.
 - \$310,678 for the operating costs of the statewide warehouse.
 - \$306,136 for relocation of a Division of Youth Services day treatment center, including \$263,277 general revenue.
 - \$122,360 for the operating costs of the new garage and fleet management building.
 - \$103,310 State Highway and Transportation Department Fund for increased land and antenna leases for the Missouri State Highway Patrol.

Fiscal Year 2026 recommendations include the following transfers:

- \$48,747 Missouri Office of Prosecution Services Fund transferred from Missouri Office of Prosecutorial Services for Attorney General Leased space needs.
- \$310,570 transferred from Office of Administration Information Technology Services for state-owned space needs.

Statewide Leasing	E	FY 2024 EXPENDITURE	J	FY 2025 APPROPRIATION	FY 2026 REQUEST	F	FY 2026 GOVERNOR RECOMMENDS
Department of Elementary & Secondary Education	\$	10,067,166	\$	11,021,155	\$ 11,060,302	\$	11,171,353
Department of Higher Education & Workforce Development		2,075,959		2,933,333	2,955,610		2,959,201
Department of Revenue		3,853,718		3,876,485	4,004,325		4,012,925
Office of Administration		6,857,041		9,074,006	9,389,503		11,395,612
Department of Agriculture		1,121,828		1,241,917	1,255,484		1,258,167
Department of Natural Resources		4,010,459		4,588,066	4,618,956		4,625,755
Department of Economic Development		449,200		504,269	506,400		507,897
Department of Commerce & Insurance		2,470,335		2,688,365	2,703,446		2,707,870
Department of Labor and Industrial Relations		2,564,067		2,884,426	2,930,125		2,937,190
Department of Public Safety		5,623,275		3,814,650	3,836,456		3,918,132
Department of National Guard		299,040		1,540,788	1,541,437		1,541,828
Department of Corrections		8,685,357		9,611,817	9,625,285		9,632,192
Department of Mental Health		28,629,659		31,085,326	31,456,465		33,351,738
Department of Health		7,342,498		10,120,817	10,092,360		10,103,083
Department of Social Services		29,591,693		32,332,550	35,775,351		33,778,086
Elected Officials		5,852,427		6,540,897	6,523,348		6,538,604
Judiciary		2,989,561		3,073,608	3,077,207		3,079,084
General Assembly		2,655,143		2,752,521	2,770,531		2,778,941
TOTAL	\$	125,138,428	\$	139,684,996	\$ 144,122,591	\$	146,297,658
General Revenue Fund		92,646,622		101,161,943	102,108,796		106,930,238
Federal Fund		20,438,638		26,211,947	29,592,258		26,851,068
Other Fund		12,053,168		12,311,106	12,421,537		12,516,352
Total Full-time Equivalent Employees		0.00		0.00	0.00		0.00

The Governor's recommendations for Fiscal Year 2025 Supplemental Appropriations include \$423.8 million general revenue, \$1,497.7 million federal funds, and \$197.7 million other funds, for a total of \$2,119.2 million.

SUPPLEMENTAL RECOMMENDATIONS FISCAL YEAR 2025

	GENERAL REVENUE	FEDERAL FUNDS	OTHER FUNDS	TOTAL
Department of Elementary and Secondary Education	\$ 210,849,728	\$ 69,760,290	\$ 300,000	\$ 280,910,018
Department of Higher Education and Workforce Development	4,800,000	0	0	4,800,000
Department of Revenue	4,225,262	0	1,600,000	5,825,262
Office of Administration	21,667,384	200,000	904,900	22,772,284
Employee Benefits	12,332,100	0	0	12,332,100
Department of Agriculture	0	6,105,158	0	6,105,158
Department of Natural Resources	0	0	144,865,833	144,865,833
Department of Economic Development	204,185	0	0	204,185
Department of Public Safety	437,500	140,000	571,579	1,149,079
Department of Corrections	25,515,267	0	7,234,432	32,749,699
Department of Mental Health	78,353,152	197,250,045	856,000	276,459,197
Department of Health and Senior Services	1,921,429	112,041,603	11,681,984	125,645,016
Department of Social Services	59,813,236	1,064,005,252	16,076,920	1,139,895,408
Office of the State Public Defender	0	0	11,681,984	11,681,984
Statewide Real Estate Leasing Services	0	0	1,958,288	1,958,288
Office of Administration-Capital Improvements	3,658,083	48,159,575	0	51,817,658
TOTAL	\$ 423,777,326	\$ 1,497,661,923	\$ 197,731,920	\$ 2,119,171,169

Department of Elementary and Secondary Education Division of Financial and Administrative Services Refunds

ection 14.005		 RRENT QUEST	GOVERNOR RECOMMENDS
Program Specific			
Department of Elementary and Secondary Education Federal Stimulus Fund		\$ 250,000 \$	250,000
Department of Elementary and Secondary Ed Federal Emergency Relief Fund		50,000	50,000
Department of Higher Education and Workforce Development Stimulus Fund		40,000	40,000
Department of Elementary and Secondary Ed Federal Stimulus 2021 Fund		100,000	100,000
Child Care Stabilization Federal Emergency Relief 2021 Fund		1,000,000	1,000,000
Child Care Discretionary Federal Emergency Relief 2021 Fund		1,000,000	1,000,000
	Total	\$ 2,440,000 \$	2,440,000

The Governor recommends \$2,440,000 for refunds.

Department of Elementary and Secondary Education

Section 14.010		_	URRENT EQUEST	GOVERNOR RECOMMENDS	
Program Specific General Revenue Fund	Total	\$ \$	47,443,387 \$ 47,443,387 \$	<u>47,443,387</u> 47,443,387	

The Governor recommends \$47,443,387 for the foundation formula.

Department of Elementary and Secondary Education Division of Financial and Administrative Services Foundation Programs

Section 14.010		CURRENT REQUEST	GOVERNOR RECOMMENDS
Program Specific General Revenue Fund		\$ 15,000,000 \$	15,000,000
	Total	\$ 15,000,000 \$	15,000,000

The Governor recommends \$15,000,000 for the Small Schools Grant Program, pursuant to SB 727 (2024).

Department of Elementary and Secondary Education Division of Financial and Administrative Services Foundation Programs

Section 14.010		CURRENT REQUEST		GOVERNOR RECOMMENDS
Program Specific General Revenue Fund		\$	0 \$	95,000,000
	Total	\$	0 \$	95,000,000

The Governor recommends \$95,000,000 for the foundation formula due to anticipated shortfalls in the Lottery Proceeds Fund and Gaming Proceeds for Education Fund.

Department of Elementary and Secondary Education **State Board Operated Programs**

Missouri Schools for the Severely Disabled

Section 14.015			URRENT EQUEST	GOVERNOR RECOMMENDS
Program Specific Elementary and Secondary Education Federal and Other		¢	3,000,000 \$	3,000,000
Elementary and Secondary Education rederal and Other	Total	\$ —	3,000,000 \$	

The Governor recommends \$3,000,000 for the Missouri Schools for the Severely Disabled.

Department of Elementary and Secondary Education Division of Learning Services Performance Based Assessments

Section 14.020	CURRENT REQUEST			GOVERNOR RECOMMENDS	
Expense and Equipment					
General Revenue Fund		\$	700,000 \$	700,000	
Elementary and Secondary Education Federal and Other			2,059,962	2,059,962	
Lottery Proceeds Fund			300,000	300,000	
	Total	\$	3,059,962 \$	3,059,962	

The Governor recommends \$3,059,962 for performance based assessments.

Department of Elementary and Secondary Education **Division of Learning Services Perkins V Federal Spending Authority**

Section 14.025		_	URRENT EQUEST	GOVERNOR RECOMMENDS
Program Specific		φ	2 701 400 ¢	2 701 400
Elementary and Secondary Education Federal and Other		»	2,701,460 \$	2,701,460
	Total	\$	2,701,460 \$	2,701,460

The Governor recommends \$2,701,460 for vocational education programs.

Department of Elementary and Secondary Education Division of Learning Services Missouri Healthy Schools

Section 14.030		_	URRENT EQUEST	GOVERNOR RECOMMENDS
Program Specific Elementary and Secondary Education Federal and Other		\$	65,975 \$	65,975
,	Total	\$	65,975 \$	65,975

The Governor recommends \$65,975 for distribution of Missouri Healthy Schools program grants.

Department of Elementary and Secondary Education Division of Learning Services Comprehensive Literacy State Development

Section 14.035		_	URRENT EQUEST	GOVERNOR RECOMMENDS
Expense and Equipment Elementary and Secondary Education Federal and Other		\$	100,000 \$	100,000
Program Specific Elementary and Secondary Education Federal and Other	Total	\$ \$	5,700,000 \$ 5,800,000 \$	5,700,000 5,800,000

The Governor recommends \$5,800,000 for distribution of Comprehensive Literacy State Development grants.

Department of Elementary and Secondary Education Division of Learning Services Title II Federal Spending Authority

Section 14.040		 JRRENT QUEST	GOVERNOR RECOMMENDS
Program Specific			
Elementary and Secondary Education Federal and Other		\$ 6,097,126 \$	6,097,126
	Total	\$ 6,097,126 \$	6,097,126

The Governor recommends \$6,097,126 for distribution of Title II effective instruction funds.

Department of Elementary and Secondary Education Division of Learning Services Title III Federal Spending Authority

Section 14.045		 RRENT QUEST	GOVERNOR RECOMMENDS
Program Specific Elementary and Secondary Education Federal and Other	Total	\$ 263,934 \$ 263,934 \$	263,934 263,934

The Governor recommends \$263,934 for distribution of Title III language acquisition funds.

Department of Elementary and Secondary Education Office of Adult Learning and Rehabilitation Services Vocational Rehabilitation

Section 14.050			JRRENT EQUEST	GOVERNOR RECOMMENDS
Program Specific Vocational Rehabilitation Fund	Total	\$ \$	15,532,183 \$ 15,532,183 \$	

The Governor recommends \$15,532,183 for vocational rehabilitation services.

Department of Elementary and Secondary Education Office of Adult Learning and Rehabilitation Services Disability Determination Services

Section 14.055			CURRENT REQUEST	GOVERNOR RECOMMENDS
Program Specific		Φ.	0.044.400 (0.044.400
Vocational Rehabilitation Fund		Ф.	3,344,106 \$	3,344,106
	Total	\$	3,344,106 \$	3,344,106

The Governor recommends \$3,344,106 for disability determination services.

Department of Elementary and Secondary Education Division of Learning Services Adult Education and Literacy

Section 14.060		URRENT EQUEST	GOVERNOR RECOMMENDS
Program Specific Elementary and Secondary Education Federal and Other		\$ 1,553,523 \$	1,553,523
	Total	\$ 1,553,523 \$	1,553,523

The Governor recommends \$1,553,523 for distribution of adult education and literacy funds.

Department of Elementary and Secondary Education Division of Learning Services Special Education Grant IDEA

Section 14.065		 JRRENT EQUEST	GOVERNOR RECOMMENDS
Program Specific			
Elementary and Secondary Education Federal and Other		\$ 26,786,892 \$	26,786,892
	Total	\$ 26,786,892 \$	26,786,892

The Governor recommends \$26,786,892 for distribution of IDEA Part B Special Education Grants.

Department of Elementary and Secondary Education Division of Learning Services High Need Fund

Section 14.070		CURRENT REQUEST	GOVERNOR RECOMMENDS
Program Specific General Revenue Fund		\$	0 \$ 14,705,004
General Revenue Fund	Total	\$	0 \$ 14,705,004

The Governor recommends \$14,705,004 for reimbursement for education costs of high-need children.

Department of Elementary and Secondary Education Division of Learning Services Early Childhood Special Education

Section 14.075			CURRENT REQUEST	GOVERNOR RECOMMENDS
Program Specific General Revenue Fund		d	20,792,763 \$	20.702.762
General Revenue Fund		Φ.	20,792,763 Þ	20,792,763
	Total	\$	20,792,763 \$	20,792,763

The Governor recommends \$20,792,763 for the Early Childhood Special Education program.

Department of Elementary and Secondary Education Division of Learning Services Early Childhood Comprehensive System

Section 14.080		 RRENT QUEST	GOVERNOR RECOMMENDS
Program Specific			
Elementary and Secondary Education Federal and Other		\$ 595,278 \$	537,043
	Total	\$ 595,278 \$	537,043

The Governor recommends \$537,043 for the Early Childhood Comprehensive Systems program.

Department of Elementary and Secondary Education Division of Learning Services

T.E.A.C.H. Scholarships

	CURRENT REQUEST		VERNOR COMMENDS
Total	\$	<u> </u>	700,000 700,000
	Total	REQUEST \$	* \$ 0 \$

The Governor recommends \$700,000 for early childhood educator scholarships.

Department of Elementary and Secondary Education

Division of Learning Services

First Steps

Section 14.090			JRRENT EQUEST	GOVERNOR RECOMMENDS	
Program Specific General Revenue Fund		\$	16,625,143 \$	15,208,574	
Elementary and Secondary Education Federal and Other		·	1,318,086	1,318,086	
	Total	\$	17,943,229 \$	16,526,660	

The Governor recommends \$16,526,660 for the First Steps program.

Department of Elementary and Secondary Education

Division of Learning Services

Charter School Capital Improvement Transfer

Section 14.095		CURRENT REQUEST	_	OVERNOR ECOMMENDS
Appropriated Transfers Out State				
General Revenue Fund		\$	<u> </u>	2,000,000
	Total	\$	0 \$	2,000,000

The Governor recommends \$2,000,000 for transfer to the Charter School Revolving Capital Improvement Fund.

Department of Elementary and Secondary Education Division of Learning Services

Charter School Capital Improvement

Section 14.100		CURRENT REQUEST	 VERNOR COMMENDS
Program Specific Charter School Capital Improvement Revolving Fund	Total	\$ *	\$ 2,000,000

The Governor recommends \$2,000,000 for the Charter School Capital Improvements loan program.

Department of Higher Education and Workforce Development Access Missouri Scholarship Authority

Section 14.105		CURRENT REQUEST		OVERNOR ECOMMENDS
Appropriated Transfers Out State				
General Revenue Fund		\$	<u> </u>	4,800,000
	Total	\$	0 \$	4,800,000

The Governor recommends \$4,800,000 for transfer to the Access Missouri Scholarship Program.

Department of Higher Education and Workforce Development Higher Education Administration

Section 14.110		CURRENT REQUEST		GOVERNOR RECOMMENDS
Program Specific Access Missouri Financial Assistance Fund		\$	0 \$	6,000,000
	Total	\$	0 \$	6,000,000

The Governor recommends \$6,000,000 to provide Access Missouri Scholarship awards to eligible students.

Department of Higher Education and Workforce Development Higher Education Administration

Section 14.110		CURRENT REQUEST		GOVERNOR RECOMMENDS
Program Specific Access Missouri Financial Assistance Fund		\$	0 \$	200,000
Access Missouri i maridar Assistance i and	Total	\$		200,000

The Governor recommends \$200,000 to redistribute Access Missouri Scholarship awards to eligible students.

Department of Higher Education and Workforce Development Higher Education Administration

Section 14.115		CURRENT REQUEST		GOVERNOR RECOMMENDS	
Program Specific Fast Track Workforce Incentive Grant Fund		\$	3,000,000 \$	3,000,000	
	Total	\$	3,000,000 \$	3,000,000	

The Governor recommends \$3,000,000 to support the Fast Track Workforce Incentive Grant Program.

Department of Higher Education and Workforce Development Higher Education Institutions

Section 14.120		 RENT UEST	GOVERNOR RECOMMENDS
Program Specific			
Debt Offset Escrow Fund		\$ 2,000 \$	2,000
	Total	\$ 2,000 \$	2,000

The Governor recommends \$2,000 for State Technical College of Missouri to intercept tax refunds to offset debt owed to the institution.

Department of Higher Education and Workforce Development Higher Education Institutions

Section 14.125			CURRENT REQUEST	GOVERNOR RECOMMENDS
Program Specific				
Debt Offset Escrow Fund		\$.	100,000 \$	100,000
	Total	\$	100,000 \$	100,000

The Governor recommends \$100,000 for the University of Central Missouri to intercept tax refunds to offset debt owed to the university.

Department of Higher Education and Workforce Development Higher Education Institutions

Section 14.130		CURRENT REQUEST	GOVERNOR RECOMMENDS
Program Specific			
Debt Offset Escrow Fund		\$ 50,000 \$	50,000
	Total	\$ 50,000 \$	50,000

The Governor recommends \$50,000 for Missouri State University to intercept tax refunds to offset debt owed to the university.

Department of Revenue Administration Division General Revenue Refunds

Section 14.135		CURRENT REQUEST		SOVERNOR RECOMMENDS
Program Specific General Revenue Fund		\$	0 \$	69,600,000
Ocheral Neverlae Fana		Ψ	<u> </u>	09,000,000
	Total	\$	0 \$	69,600,000

The Governor recommends \$69,600,000 for increased refunds related to overpayments or erroneous payments.

Department of Revenue Parks Sales Tax Transfer

Section 14.140		 RENT UEST	GOVERNOR RECOMMENDS
Appropriated Transfers Out State Parks Sales Tax Fund		\$ 27,423_\$	27,423
	Total	\$ 27,423 \$	27,423

The Governor recommends \$27,423 for transfer to the General Revenue Fund due to increased sales tax collections and related costs.

Department of Revenue Soil and Water Sales Tax Transfer

Section 14.145			RRENT QUEST	GOVERNOR RECOMMENDS
Appropriated Transfers Out State		Φ.	27 422 6	27.422
Soil and Water Sales Tax Fund		\$	27,423 \$	27,423
	Total	\$	27,423 \$	27,423

The Governor recommends \$27,423 for transfer to the General Revenue Fund due to increased sales tax collections and related costs.

Department of Revenue Amendment 3 Transfer

Section 14.150		 JRRENT EQUEST	GOVERNOR RECOMMENDS	
Appropriated Transfers Out State General Revenue Fund		\$ 0 \$	4,225,262	
Motor Fuel Tax Fund		4,225,262	0	
	Total	\$ 4.225.262 \$	4.225.262	

The Governor recommends \$4,225,262 for transfer to the State Highways and Transportation Department Fund for collections costs that exceed the constitutional three percent limit.

Department of Revenue Mo Lottery Commission

Section 14.155		CURRENT REQUEST	GOVERNOR RECOMMENDS
Expense and Equipment			
Lottery Enterprise Fund		\$ 1,600,000 \$	1,600,000
	Total	\$ 1,600,000 \$	1,600,000

The Governor recommends \$1,600,000 for vendor costs associated with increased ticket sales.

Department of Revenue Mo Lottery Commission

Section 14.160			CURRENT REQUEST	GOVERNOR RECOMMENDS	
Appropriated Transfers Out State					
State Lottery Fund		\$_	1,600,000 \$	1,600,000	
	Total	\$	1,600,000 \$	1,600,000	

The Governor recommends \$1,600,000 for transfer to the Lottery Enterprise Fund for lottery vendor payments.

Office of Administration Information Technology Services Division Information Technology Consolidation

Section 14.165		CURRENT REQUEST	GOVERNO RECOMM	_
Expense and Equipment Missouri Veterans Homes Fund		\$	0 \$	354,900
Wissour Veterals Homes Fand	Total	\$		354,900

The Governor recommends \$354,900 for a new Veterans Commission software to ensure the safety of Missouri Veterans' Homes residents.

Office of Administration Division of Facilities Management, Design, and Construction Asset Management

Section 14.170		CURRENT REQUEST	_	OVERNOR ECOMMENDS
Expense and Equipment State Facility Maintenance and Operation Fund		\$	0 \$	1,958,288
State racility Maintenance and Operation rund	-	Ψ	—— ⁰	
	Total	\$	0 \$	1,958,288

The Governor recommends \$19,958,288 for increases to Missouri Highway Patrol land and antenna leases and for renovation of the Millbottom Office Building in Jefferson City.

Office of Administration General Services Surplus Property Transfers

Section 14.175		CURRENT REQUEST	GOVERNOR RECOMMENDS
Appropriated Transfers Out State Missouri State Surplus Property Clearing Fund		\$ 1,000,000 \$	3,000,000
	Total	\$ 1,000,000 \$	3,000,000

The Governor Recommends \$3,000,000 for transferring surplus property sales proceeds to the funds originally made to purchase the property sold.

Office of Administration General Services Rebillable Expenses

Section 14.180			IRRENT QUEST	GOVERNOR RECOMMENDS
Expense and Equipment Office of Administration Revolving Administrative Trust Fund		\$	1,770,000 \$	1,770,000
Office of Authinistration (Nevolving Authinistrative Trust Fund	Total	\$ <u> </u>	1,770,000 \$	

The Governor recommends \$1,770,000 for purchasing inventory and services which are rebilled to state agencies once utilized.

Office of Administration

Missouri Public Entity Risk Management

Section 14.185		CURI REQI		GOVERNOR RECOMMENDS
Personal Services Expenses Office of Administration Revolving Administrative Trust Fund	Total	\$ \$	44,000 \$ 44,000 \$	44,000

The Governor recommends \$44,000 for additional personal service authority.

Office of Administration Division of Accounting

St. Louis Property Consolidation

Section 14.190		CURRENT REQUEST	_	OVERNOR ECOMMENDS
Program Specific				
General Revenue Fund		\$	0 \$	17,200,000
	Total	\$	0 \$	17.200.000

The Governor recommends \$17,200,000 for acquisition of a new state office building in the St. Louis region in order to consolidate multiple state properties into one facility.

Office of Administration

Division of Accounting

Cash Management Improvement Act

Section 14.195		CURRENT REQUEST	GOVERNOR RECOMMENDS
Expense and Equipment			
General Revenue Fund		\$ 3,000,000 \$	4,437,384
	Total	\$ 3,000,000 \$	4,437,384

The Governor recommends \$4,437,384 for interest payments on federal grant monies.

Office of Administration

Transfers for Fund Corrections

Section 14.200		CURREN REQUES		OVERNOR ECOMMENDS
Appropriated Transfers Out State				
Department of Natural Resources Federal and Other		\$	0 \$	100,000
Department of Public Safety Federal			0	100,000
Federal Surplus Property Fund			0	350,000
Dental Board Fund			0	100,000
Missouri Office of Prosecution Services Fund			0	100,000
	Total	\$	0 \$	750,000

The Governor recommends \$750,000 for correcting prior year revenue transactions that were erroneously deposited into incorrect funds.

Office of Administration

Division of Accounting

Reimbursements to Counties for Criminal Prosecutions

Section 14.205		CURRENT REQUEST	GOVERNOR RECOMMENDS
Program Specific			
General Revenue Fund		\$ 30,000 \$	30,000
	Total	\$ 30.000 \$	30.000

The Governor recommends \$30,000 for reimbursing counties for expenses related to the prosecution of crimes occurring within institutions under the supervision and management of the Department of Corrections, pursuant to Sections 50.850 and 50.853, RSMo.

Office of Administration MCHCP Transfer

 Section 14.210
 CURRENT REQUEST
 GOVERNOR RECOMMENDS

 Appropriated Transfers Out State
 \$ 6,500,000 \$ 8,932,100

 General Revenue Fund
 \$ 6,500,000 \$ 8,932,100

 Total
 \$ 6,500,000 \$ 8,932,100

The Governor recommends \$8,932,100 for transfer to the Missouri Consolidated Health Care Plan Benefit Fund to pay state employee health benefits.

Office of Administration General Services

Workers' Compensation Benefits

Section 14.215		_	URRENT EQUEST	GOVERNOR RECOMMENDS
Expense and Equipment				
General Revenue Fund		\$	1,200,000 \$	3,400,000
	Total	\$	1,200,000 \$	3,400,000

The Governor recommends \$3,400,000 to pay state employee workers' compensation benefits.

Department of Agriculture

Office of Director

Resilient Food System Infrastructure Grants

Section 14.220		 JRRENT EQUEST	GOVERNOR RECOMMENDS	
Personal Services Expenses				
Department of Agriculture Federal and Other		\$ 195,559 \$	195,559	
Expense and Equipment				
Department of Agriculture Federal and Other		\$ 4,025 \$	4,025	
Program Specific				
Department of Agriculture Federal and Other		\$ 5,905,574 \$	5,905,574	
	Total	\$ 6,105,158 \$	6,105,158	

The Governor recommends \$6,105,158 for supply chain equipment and infrastructure grants to ensure a resilient food system infrastructure.

Department of Natural Resources
Division of Environmental Quality
Clean Water, Drinking Water State Revolving Loans

Section 14.225			CURRENT REQUEST	GOVERNOR RECOMMENDS	
Program Specific Water and Wastewater Loan Revolving Fund		\$	144,865,833 \$	144,865,833	
vacor and vacconator Loan Novolving Fand	Total	\$ _	144,865,833 \$		

The Governor recommends \$144,865,833 for low-interest loans and grants to communities for improvements to drinking water infrastructure.

Department of Economic Development

Business and Community Solutions

Downtown Revitalization Preservation Program GR Transfer

Section 14.230			RRENT QUEST	GOVERNOR RECOMMENDS
Appropriated Transfers Out State		•	004 450 \$	224.425
General Revenue Fund		\$	221,450 \$	204,185
	Total	\$	221,450 \$	204,185

The Governor recommends \$204,185 for transfer to the Downtown Revitalization Preservation Fund for current financing projects.

Department of Economic Development Business and Community Solutions

Downtown Revitalization Preservation Fund Spending Authority

Section 14.235			CURRENT REQUEST	GOVERNOR RECOMMENDS	
Program Specific Downtown Revitalization Preservation Fund		\$	221,450 \$	215,000	
Downtown Neviculization Preservation Fund	Total	\$ -	221,450 \$	215,000	

The Governor recommends \$215,000 for current financing projects.

Department of Public Safety Directors Office

CESF Federal Reimbursement

Section 14.240		_	URRENT EQUEST	GOVERNOR RECOMMENDS
Appropriated Transfers Out State		¢.	C 100 C	C 100
Coronavirus Emergency Supplemental Fund		\$	6,100 \$	6,100
	Total	\$	6,100 \$	6,100

The Governor recommends \$6,100 to reimburse the Department of Public Safety for Coronavirus Emergency Supplemental Fund federal overpayment returns in Fiscal Year 2025.

Department of Public Safety Directors Office Immigration Enforcement Training

Section 14.245		CURRENT GOVERNOR REQUEST RECOMMENDS		
Expense and Equipment General Revenue Fund	Total	\$ \$	0 \$ 250,000 0 \$ 250,000	

The Governor recommends \$250,000 for immigration enforcement training.

Department of Public Safety Directors Office National Forensic Sciences Grant

Section 14.250		CURRENT REQUEST	_	OVERNOR ECOMMENDS
Program Specific Department of Public Safety Federal		\$	0 \$	140,000
Department of Fublic Salety Federal		Ψ	<u>υ</u> Ψ _	140,000
	Total	\$	0 \$	140,000

The Governor recommends \$140,000 for the National Forensic Sciences Improvement Act Program.

Department of Public Safety Missouri State Highway Patrol Sports Wagering Enforcement

Section 14.255		CURRE REQUE		GOVERNOR RECOMMENDS
Expense and Equipment Gaming Commission Fund		\$	0 \$	910
-	Total	\$	0 \$	910

The Governor recommends \$910 for sports wagering enforcement.

Department of Public Safety Missouri State Highway Patrol Sports Wagering Enforcement

Section 14.260		CURRENT GOVERNOR REQUEST RECOMMENDS		
Expense and Equipment Gaming Commission Fund	Total	\$ \$	0 \$ 0 \$	27,906 27,906

The Governor recommends \$27,906 for sports wagering enforcement.

Department of Public Safety Missouri State Highway Patrol Missouri Information Analysis Center

Section 14.260		CURRENT REQUEST		GOVERNOR RECOMMENDS
Personal Services Expenses General Revenue Fund		\$	0 \$	187,500
	Total	\$	0 \$	187,500

The Governor recommends \$187,500 and 2.25 staff for the Missouri Information Analysis Center.

Department of Public Safety Missouri State Highway Patrol Sports Wagering Enforcement

Section 14.265		CURRENT REQUEST		VERNOR COMMENDS
Expense and Equipment Gaming Commission Fund		\$	0 \$	10,888
Canning Commission Fund	Total	\$	$\frac{0}{0}$ $^{\$}$ $\frac{1}{2}$	10,888

The Governor recommends \$10,888 for sports wagering enforcement.

Department of Public Safety Missouri State Highway Patrol Sports Wagering Enforcement

Section 14.270		CURRENT REQUEST		GOVERNOR RECOMMENDS
Expense and Equipment Gaming Commission Fund		\$	0 \$	97,814
-	Total	\$	0 \$	97,814

The Governor recommends \$97,814 for sports wagering enforcement.

Department of Public Safety Missouri State Highway Patrol Sports Wagering Enforcement

Section 14.275		CURRENT REQUEST		RNOR MMENDS
Expense and Equipment Gaming Commission Fund	Total	\$ \$	0 0 \$	40,945 40,945

The Governor recommends \$40,945 for sports wagering enforcement.

Department of Public Safety Missouri State Highway Patrol Sports Wagering Enforcement

Section 14.280		CURRENT REQUEST	GOVERN RECOMI	-
Expense and Equipment Gaming Commission Fund	Total	\$ \$	\$	4,359 4,359

The Governor recommends \$4,359 for sports wagering enforcement.

Department of Public Safety Missouri Veterans Commission Veterans' Reinvestment Fund Transfer

Section 14.285		CURRENT REQUEST	_	OVERNOR ECOMMENDS
Appropriated Transfers Out State Veterans Reinvestment Fund		\$	0 \$	11,681,984
veteraris iventivestifient i unu		Ψ	<u>υ</u> Ψ _	11,001,904
	Total	\$	0 \$	11,681,984

The Governor recommends \$11,681,984 for transfer to the Missouri Veterans' Homes Fund.

Department of Public Safety Missouri Gaming Commission Sports Wagering Enforcement

Section 14.290		CURREI REQUES		GOVERNOR RECOMMENDS
Personal Services Expenses Gaming Commission Fund		\$	0 \$	203,623
canning commission i and	Total	\$	0 \$	203,623

The Governor recommends \$203,623 and two staff for sports wagering enforcement.

Department of Public Safety Missouri Gaming Commission Sports Wagering Enforcement

Section 14.295		CURRENT REQUEST	_	OVERNOR ECOMMENDS
Personal Services Expenses				
Gaming Commission Fund		\$	0 \$	155,574
Expense and Equipment				
Gaming Commission Fund		\$	0 \$	29,560
	Total	\$	0 \$	185,134

The Governor recommends \$185,134 for sports wagering enforcement.

Department of Corrections
Division of Offender Rehabilitative Services
Healthcare Contract Increase

Section 14.300		-	CURRENT EQUEST	GOVERNOR RECOMMENDS
Expense and Equipment				
General Revenue Fund		\$	20,638,985 \$	20,638,985
	Total	\$	20,638,985 \$	20,638,985

The Governor recommends \$20,638,985 in additional funding to meet the increased cost of offender healthcare.

Department of Corrections Division of Offender Rehabilitative Services Substance Use Contract Increase

Section 14.305		 RRENT QUEST	GOVERNOR RECOMMENDS	
Expense and Equipment General Revenue Fund Opioid Addiction Treatment and Recovery Fund		\$ 2,274,550 \$	733,850 1,234,432	
Opiola Addiction Treatment and Necovery Fund	Total	\$ 2,274,550 \$		

The Governor recommends \$1,968,282 in additional funding to meet the contract renewal increase and utilization expansion.

Department of Corrections Division of Offender Rehabilitative Services Toxicology Increase

Section 14.310			RRENT QUEST	GOVERNOR RECOMMENDS
Expense and Equipment General Revenue Fund	Total	\$ \$	257,947 \$ 257,947	242,432 242,432

The Governor recommends \$242,432 to meet the increased cost of testing supplies in the toxicology lab.

Department of Corrections

Division of Offender Rehabilitative Services

Missouri Vocational Enterprises Spending Authority Increase

Section 14.315			CURRENT REQUEST	GOVERNOR RECOMMENDS
Expense and Equipment				
Working Capital Revolving Fund		\$_	6,000,000 \$	6,000,000
	Total	\$	6,000,000 \$	6,000,000

The Governor recommends \$6,000,000 Working Capital Revolving Fund authority increase to allow Missouri Vocational Enterprises (MVE) ability to purchase raw materials, provide offender wages, and procure machinery and equipment for MVE projects.

Department of Corrections
Division of Probation and Parole
Debt Offset Escrow Increase

Section 14.320		 IRRENT QUEST	GOVERNOR RECOMMENDS
Appropriated Transfers Out State Debt Offset Escrow Fund	Total	\$ 1,400,000 \$ 1,400,000 \$	1,400,000 1,400,000

The Governor recommends \$1,400,000 for additional transfer authority due to available fund balance.

Department of Corrections Offender Communication Monitoring

Section 14.325		CURRENT REQUEST	GOVERNOR RECOMMENDS
Expense and Equipment		•	ο Φ
General Revenue Fund		\$	0 \$ 3,900,000
	Total	\$	0 \$ 3,900,000

The Governor recommends \$3,900,000 in funding for an offender communication monitoring contract.

Department of Mental Health Department-Wide Overtime Compensation

Section 14.330		CURRENT REQUEST		GOVERNOR RECOMMENDS
Personal Services Expenses General Revenue Fund		\$	1 \$	29,031,479
	Total	\$	1 \$	29,031,479

The Governor recommends \$29,031,479 for increased overtime costs.

Department of Mental Health Office of the Director Legal Representation

Section 14.335		 RRENT QUEST	GOVERNOR RECOMMENDS
Expense and Equipment			
General Revenue Fund		\$ 700,000 \$	689,201
	Total	\$ 700,000 \$	689,201

The Governor recommends \$689,201 for contracted legal representation services.

Department of Mental Health Office of the Director Federal Stimulus Refunds

Section 14.340		 RENT UEST	GOVERNOR RECOMMENDS
Program Specific Department of Mental Health Federal Stimulus Fund		\$ 5,000 \$	5,000
	Total	\$ 5,000 \$	5,000

The Governor recommends \$5,000 for refunds.

Department of Mental Health Mental Health Trust Fund Transfer

Section 14.345		CURRENT REQUEST	GOVERNOR RECOMMENDS
Appropriated Transfers Out State			
Abandoned Fund Account		\$ 50,000 \$	50,000
	Total	\$ 50,000 \$	50,000

The Governor recommends \$50,000 for transfer to the Mental Health Trust Fund.

Department of Mental Health Intergovernmental Transfers

Section 14.350		CURRENT REQUEST	GOVERNOR RECOMMENDS
Appropriated Transfers Out State			
General Revenue Fund		\$ 54,794,044 \$	54,794,044
	Total	\$ 54.794.044 \$	54.794.044

The Governor recommends \$54,794,044 for an increase in Department of Mental Health intergovernmental transfers in Fiscal Year 2025.

Department of Mental Health Intergovernmental Transfers

Section 14.355		CURRENT REQUEST	GOVERNOR RECOMMENDS
Appropriated Transfers Out State Department of Mental Health Federal		\$ 60,542,828 \$	60,542,828
·	Total	\$ 60,542,828 \$	60,542,828

The Governor recommends \$60,542,828 for an increase in Department of Mental Health intergovernmental transfers in Fiscal Year 2025.

Department of Mental Health Division of Behavioral Health Opioid Community Grants

Section 14.360			RRENT QUEST	GOVERNOR RECOMMENDS
Program Specific Opioid Addiction Treatment and Recovery Fund	Total	\$ \$	856,000 \$ 856,000 \$	856,000 856,000

The Governor recommends \$856,000 for community grants to local governments impacted by the opioid epidemic.

Department of Mental Health Division of Behavioral Health Medication Costs

Section 14.365			CURRENT REQUEST	GOVERNOR RECOMMENDS
Program Specific				
General Revenue Fund		\$_	139,682 \$	139,682
	Total	\$	139,682 \$	139,682

The Governor recommends \$139,682 for increased medication costs.

Department of Mental Health Division of Behavioral Health Utilization Increase

Section 14.365		CURRENT REQUEST	GOVERNOR RECOMMENDS
Program Specific General Revenue Fund		\$ 2,996,592 \$	2,996,592
Department of Mental Health Federal		3,666,445	3,666,445
	Total	\$ 6,663,037 \$	6,663,037

The Governor recommends \$6,663,037 for utilization increases.

Department of Mental Health Division of Behavioral Health Civil Commitment Legal Fees

Section 14.370		CURRENT REQUEST	GOVERNOR RECOMMENDS
Expense and Equipment			
General Revenue Fund		\$ 800,000 \$	873,077
	Total	\$ \$00,000	873,077

The Governor recommends \$873,077 to reimburse attorney expenses and sheriffs' mileage cost concerning involuntary civil detention.

Department of Mental Health Division of Behavioral Health Utilization Increase

Section 14.375		 JRRENT EQUEST	GOVERNOR RECOMMENDS
Program Specific General Revenue Fund		\$ 9,900,000 \$	16,811,132
Department of Mental Health Federal		18,795,652	31,916,787
	Total	\$ 28,695,652 \$	48,727,919

The Governor recommends \$48,727,919 for utilization increases.

Department of Mental Health Division of Behavioral Health Medication Costs

Section 14.380			CURRENT REQUEST	GOVERNOR RECOMMENDS
Expense and Equipment				
General Revenue Fund		\$_	673,789 \$	325,550
	Total	\$	673,789 \$	325,550

The Governor recommends \$325,550 for increased medication costs.

Department of Mental Health Division of Behavioral Health Medical Care and Janitorial Services

Section 14.380			JRRENT QUEST	GOVERNOR RECOMMENDS
Expense and Equipment General Revenue Fund	Total	\$ —	250,065 \$ 250,065 \$	250,065 250,065

The Governor recommends \$250,065 for increased medical care and janitorial costs at state-operated facilities.

Department of Mental Health Division of Behavioral Health Medication Costs

Section 14.385		CURRENT REQUEST	GOVERNOR RECOMMENDS
Expense and Equipment			
General Revenue Fund		\$ 253,316 \$	139,639
	Total	\$ 253,316 \$	139,639

The Governor recommends \$139,639 for increased medication costs.

Department of Mental Health
Division of Behavioral Health
Medical Care and Janitorial Services

Section 14.385		CURRENT REQUEST	GOVERNOR RECOMMENDS
Expense and Equipment			
General Revenue Fund		\$ 512,908 \$	512,908
	Total	\$ 512,908 \$	512,908

The Governor recommends \$512,908 for increased medical care and janitorial costs at state-operated facilities.

Department of Mental Health Division of Behavioral Health Medication Costs

Section 14.390			CURRENT REQUEST	GOVERNOR RECOMMENDS
Expense and Equipment		•	000 040 Ф	400.004
General Revenue Fund		\$.	683,819 \$	438,991
	Total	\$	683,819 \$	438,991

The Governor recommends \$438,991 for increased medication costs.

Department of Mental Health
Division of Behavioral Health
Medical Care and Janitorial Services

Section 14.390		CURRENT REQUEST	GOVERNOR RECOMMENDS
Expense and Equipment			
General Revenue Fund		\$ 115,733 \$	115,733
	Total	\$ 115,733 \$	115,733

The Governor recommends \$115,733 for increased medical care and janitorial costs at state-operated facilities.

Department of Mental Health Division of Behavioral Health Medication Costs

Section 14.395		 IRRENT QUEST	GOVERNOR RECOMMENDS
Expense and Equipment General Revenue Fund		\$ 340,056 \$	167,081
	Total	\$ 340,056 \$	167,081

The Governor recommends \$167,081 for increased medication costs.

Department of Mental Health
Division of Behavioral Health
Medical Care and Janitorial Services

Section 14.395		CURRENT REQUEST	GOVERNOR RECOMMENDS
Expense and Equipment			
General Revenue Fund		\$ 176,177 \$	176,177
	Total	\$ 176,177 \$	176,177

The Governor recommends \$176,177 for increased medical care and janitorial costs at state-operated facilities.

Department of Mental Health
Division of Behavioral Health
Medical Care and Janitorial Services

Section 14.400			CURRENT REQUEST	GOVERNOR RECOMMENDS
Expense and Equipment General Revenue Fund		\$	103,802 \$	94,656
General Nevenue i unu		Ψ	Φ	94,030
	Total	\$	103,802 \$	94,656

The Governor recommends \$94,656 for increased medical care and janitorial costs at state-operated facilities.

Department of Mental Health
Division of Developmental Disabilities
Mental Health Interagency Payments Fund Authority

Section 14.405		_	CURRENT REQUEST	GOVERNOR RECOMMENDS
Program Specific				
Mental Health Interagency Payments Fund		\$	2,674,898 \$	2,674,898
	Total	\$	2,674,898 \$	2,674,898

The Governor recommends \$2,674,898 to increase authority to reimburse Division of Developmental Disabilities providers serving Children's Division patients.

Department of Mental Health
Division of Developmental Disabilities
Community Programs

Section 14.405		_	JRRENT EQUEST	GOVERNOR RECOMMENDS
Program Specific Department of Mental Health Federal	Total	\$ <u></u>	110,000,000 \$ 110,000,000 \$	110,000,000 110,000,000

The Governor recommends \$110,000,000 for Division of Developmental Disabilities community programs.

Department of Mental Health
Division of Developmental Disabilities
CHIP Authority

Section 14.405		CURRENT REQUEST	GOVERNOR RECOMMENDS
Program Specific Title XXI Children's Health Insurance Program Federal Fund		\$ 2,854,967 \$	2,854,967
· ·	Total	\$ 2,854,967 \$	2,854,967

The Governor recommends \$2,854,967 for anticipated Children's Heatlh Insurance Program-eligible home and Community-Based Services program utilization in Fiscal Year 2025.

Department of Mental Health
Division of Developmental Disabilities
Utilization Increase

11	EQUEST	RECOMMENDS
\$ _	48,811,846	25,566,951 48,811,846 74,378,797
		\$ 25,566,951 \$

The Governor recommends \$74,378,797 for utilization increases.

Department of Mental Health
Division of Developmental Disabilities
Medical Care and Janitorial Services

Section 14.410			CURRENT REQUEST	GOVERNOR RECOMMENDS
Expense and Equipment		Ф	15 C10 Ф	4.000
General Revenue Fund		\$_	15,610 \$	4,863
	Total	\$	15,610 \$	4,863

The Governor recommends \$4,863 for increased medical care and janitorial costs at state-operated facilities.

Department of Mental Health
Division of Developmental Disabilities
Medical Care and Janitorial Services

Section 14.415			CURRENT REQUEST	GOVERNOR RECOMMENDS
Expense and Equipment General Revenue Fund		\$	13,315 \$	9,458
Centeral Nevender and	Total	\$ -	13,315 \$	9,458

 $The \ Governor \ recommends \ \$9,458 \ for \ increased \ medical \ care \ and \ janitorial \ costs \ at \ state-operated \ facilities.$

Department of Mental Health
Division of Developmental Disabilities
Medical Care and Janitorial Services

Section 14.420		CURRENT REQUEST	GOVERNOR RECOMMENDS
Expense and Equipment General Revenue Fund		\$ 13,584 \$	9,917
	Total	\$ 13,584 \$	9,917

The Governor recommends \$9,917 for increased medical care and janitorial costs at state-operated facilities.

Department of Health and Senior Services Division of Community and Public Health CHIP Immunization Program

Section 14.425		 IRRENT QUEST	GOVERNOR RECOMMENDS	
Program Specific General Revenue Fund		\$ 741,851 \$	907,331	
Title XXI Children's Health Insurance Program Federal Fund		1,408,442	1,760,553	
	Total	\$ 2,150,293 \$	2,667,884	

The Governor recommends \$2,667,884 for the Children's Health Insurance Immunization program.

Department of Health and Senior Services
Division of Community and Public Health
Preventive Health and Health Services Block Grant

Section 14.430		CURRENT REQUEST		GOVERNOR RECOMMENDS	
Personal Services Expenses					
Department of Health and Senior Services Federal and Other Fund		\$	0 \$	34,920	
Expense and Equipment					
Department of Health and Senior Services Federal and Other Fund		\$	0 \$	111,223	
Program Specific					
Department of Health and Senior Services Federal and Other Fund		\$	0 \$	20,000	
	Total	\$	0 \$	166,143	

The Governor recommends \$166,143 for preventive health and health services.

Department of Health and Senior Services
Division of Community and Public Health
Preventive Health and Health Services Block Grant

Section 14.435		CURRENT REQUEST		VERNOR COMMENDS
Personal Services Expenses Department of Health and Senior Services Federal and Other Fund		\$	0 \$	59,008
Department of Florida and Senior Services Federal and Senior Fund	Total	\$	\$	59,008

The Governor recommends \$59,008 for preventive health and health services.

Department of Health and Senior Services Division of Community and Public Health Ventilator Maintenance

Section 14.440			RRENT QUEST	GOVERNOR RECOMMENDS	
Expense and Equipment General Revenue Fund	Total	\$ \$	288,400 \$ 288,400 \$	469,070 469,070	

The Governor recommends \$469,070 for preventive maintenance for state-owned ventilators.

Department of Health and Senior Services
Division of Community and Public Health
Preventive Health and Health Services Block Grant

Section 14.445		CURRENT REQUEST		GOVERNOR RECOMMENDS
Expense and Equipment Department of Health and Senior Services Federal and Other Fund		&	0 \$	225,000
Department of Health and Senior Services Federal and Other Fund	Total	\$	\$ _	225,000

The Governor recommends \$225,000 for preventive health and health services.

Department of Health and Senior Services
Division of Community and Public Health
Preventive Health and Health Services Block Grant

Section 14.450		CURRENT REQUEST		GOVERNOR RECOMMENDS
Program Specific Department of Health and Senior Services Federal and Other Fund		\$	0_\$	125,000
	Total	\$	0 \$	125,000

The Governor recommends \$125,000 for preventive health and health services.

Department of Health and Senior Services
Division of Community and Public Health
Preventive Health and Health Services Block Grant

Section 14.455		CURRENT REQUEST	GOVERNOR RECOMMENDS		
Personal Services Expenses Department of Health and Senior Services Federal and Other Fund		\$	0 \$	64.824	
Expense and Equipment				- ,-	
Department of Health and Senior Services Federal and Other Fund		\$	0 \$	15,152	
	Total	\$	0 \$	79,976	

The Governor recommends \$79,976 for preventive health and health services.

Department of Health and Senior Services Division of Community and Public Health Nurse Loan Fund Transfer

Section 14.460			RRENT QUEST	GOVERNOR RECOMMENDS	
Appropriated Transfers Out State Professional and Practical Nursing Student Loan and Nurse Loan Repay Fund	Total	\$ \$	530,636 \$ 530,636 \$	530,636 530,636	

The Governor recommends \$530,636 for transfer to the State Board of Nursing fund.

Department of Health and Senior Services Division of Community and Public Health Extended Women's Health Services

Section 14.465		CURRENT REQUEST	GOVERNOR RECOMMENDS
Program Specific			
General Revenue Fund		\$ 520,645 \$	545,028
	Total	\$ 520,645 \$	545,028

The Governor recommends \$545,028 for the Extended Women's Health Services program.

Department of Health and Senior Services Division of Community and Public Health ARPA Public Health Preparedness Initiatives

Section 14.470		 RRENT OUEST	GOVERNOR RECOMMENDS
Personal Services Expenses Department of Health and Senior Services Federal Stimulus 2021 Fund		\$ 508.359 \$	492,928
Department of Fleatiff and Senior Services Federal Stimulus 2021 Fund	Total	\$ 508,339 \$	492,928

The Governor recommends \$492,928 for public health data modernization initiatives, laboratory detection expansion, public health infrastructure, wastewater surveillance, electronic case reporting, and health information systems.

Department of Health and Senior Services
Division of Senior and Disability Services
Medicaid Home and Community-Based Services

Section 14.475		 JRRENT EQUEST	GOVERNOR RECOMMENDS
Program Specific			
Department of Health and Senior Services Federal and Other Fund		\$ 52,091,816 \$	49,904,672
	Total	\$ 52,091,816 \$	49,904,672

The Governor recommends \$49,904,672 for the Medicaid Home and Community-Based Services program.

Department of Health and Senior Services
Division of Senior and Disability Services
Medicaid Home and Community-Based Services

Section 14.480		URRENT EQUEST	GOVERNOR RECOMMENDS
Program Specific Department of Health and Senior Services Federal and Other Fund		\$ 74,919,330 \$	45,228,323
	Total	\$ 74,919,330 \$	45,228,323

The Governor recommends \$45,228,323 for the Medicaid Home and Community-Based Services program.

Department of Health and Senior Services Division of Senior and Disability Services Area Agencies on Aging

Section 14.485		CURRENT REQUEST		GOVERNOR RECOMMENDS
Program Specific Department of Health and Senior Services Federal and Other Fund		¢	0 \$	14,000,000
Department of Health and Senior Services Federal and Other Fund		ф	<u> </u>	14,000,000
	Total	\$	0\$	14,000,000

The Governor recommends \$14,000,000 for distribution to Area Agencies on Aging.

Department of Health and Senior Services Division of Cannabis Regulation Substance Use Disorder Grants

Section 14.490		CURRENT REQUEST		GOVERNOR RECOMMENDS
Program Specific Health Reinvestment Fund		\$	0 \$	11,681,984
	Total	\$		11,681,984

The Governor recommends \$11,681,984 for substance use disorder treatment and education.

Department of Health and Senior Services Division of Cannabis Regulation Adult Use Revenue Transfer

Section 14.495		CURRENT REQUEST	_	OVERNOR ECOMMENDS
Appropriated Transfers Out State Veterans Health and Community Reinvestment Fund		*	0 \$	35,045,952
veterans realth and Community Remvestment Fund		Ψ	<u> </u>	33,043,932
	Total	\$	0 \$	35,045,952

The Governor recommends \$35,045,952 for transfer to the Veterans Reinvestment Fund, the Health Reinvestment Fund, and the Public Defender Reinvestment Fund to support veterans' health programs, substance use disorder treatment programs, and legal assistance to low-income Missourians.

Department of Social Services OA ITSD Federal Fund Transfer

Section 14.500			IRRENT QUEST	GOVERNOR RECOMMENDS
Appropriated Transfers Out State Department of Social Services Federal and Other Sources Fund		\$	7,343,000 \$	7,343,000
Department of Social Services rederal and Other Sources rund	Total	\$ —	7,343,000 \$	

The Governor recommends \$7,343,000 for transfer to the OA Information Technology Federal Fund.

Department of Social Services

Missouri Medicaid Audit and Compliance Unit Management Authority

Section 14.505		 IRRENT QUEST	GOVERNOR RECOMMENDS	
Expense and Equipment				
Department of Social Services Federal and Other Sources Fund		\$ 1,287,721 \$	1,287,721	
	Total	\$ 1,287,721 \$	1,287,721	

The Governor recommends \$1,287,721 for Missouri Medicaid Audit and Compliance unit detection of Medicaid provider and participant fraud and abuse.

Department of Social Services

Division of Finance and Administrative Services

Department of Social Services Federal Stimulus Fund Refund Authority

Section 14.510		 JRRENT EQUEST	GOVERNOR RECOMMENDS
Program Specific Department of Social Services Federal Stimulus Fund		\$ 393,823 \$	393,823
	Total	\$ 393,823 \$	393,823

The Governor recommends \$393,823 for refunds.

Department of Social Services Family Support Division

Income Maintenance Customer Portal

Section 14.515		 RRENT QUEST	GOVERNOR RECOMMENDS	
Expense and Equipment General Revenue Fund		\$ 973,950 \$	951,567	
Department of Social Services Federal and Other Sources Fund		1,291,050	1,291,050	
	Total	\$ 2,265,000 \$	2,242,617	

The Governor recommends \$2,242,617 for an income maintenance customer self-service portal.

Department of Social Services Family Support Division Change and Innovation Agency

Section 14.515		CURRENT REQUEST		OVERNOR COMMENDS
Program Specific General Revenue Fund Department of Social Services Federal and Other Sources Fund		\$	0 \$ 0	1,870,500 2,479,500
	Total	\$		4,350,000

The Governor recommends \$4,350,000 for ongoing process improvement contracts.

Department of Social Services

Family Support Division

Summer Electronic Benefit Transfer (EBT) Program

Section 14.520		_	URRENT EQUEST	GOVERNOR RECOMMENDS	
Program Specific					
Department of Social Services Federal and Other Sources Fund		\$	103,000,000 \$	103,000,000	
	Total	\$	103,000,000 \$	103,000,000	

The Governor recommends \$103,000,000 for the distribution of federal Summer EBT benefits to eligible recipients.

Department of Social Services Family Support Division

Missouri Eligibility Determination System (MEDES)

Section 14.525			JRRENT EQUEST	GOVERNOR RECOMMENDS
Expense and Equipment General Revenue Fund		\$	384,446 \$,
Department of Social Services Federal and Other Sources Fund	Total	\$	11,383,557 11,768,003 \$	<u>11,383,557</u> <u>11,754,387</u>

The Governor recommends \$11,754,387 for Missouri Eligibility Determination System ongoing maintenance, operations, and system upgrades.

Department of Social Services Family Support Division Future in Action

Section 14.530		CURRENT REQUEST		VERNOR COMMENDS
Program Specific		_		
Temporary Assistance for Needy Families Fund		\$	<u> </u>	330,500
	Total	\$	0 \$	330,500

The Governor recommends \$330,500 for a college and career program in St. Louis County.

Department of Social Services Family Support Division Business Enterprise Program

Section 14.535		URRENT EQUEST	GOVERNOR RECOMMENDS
Program Specific Department of Social Services Federal and Other Sources Fund		\$ 1,500,000 \$	1,500,000
·	Total	\$ 1,500,000 \$	1,500,000

The Governor recommends \$1,500,000 for business enterprise programs for the blind.

Department of Social Services Childrens Division Child Welfare

Section 14.540			RRENT QUEST	GOVERNOR RECOMMENDS
Program Specific General Revenue Fund		\$	4,579,536 \$	4,923,994
Department of Social Services Federal and Other Sources Fund		Ψ	1,540,132	1,705,063
	Total	\$	6,119,668 \$	6,629,057

The Governor recommends \$6,629,057 to provide Qualified Residential Treatment Program payments for children in the care and custody of the Children's Division.

Department of Social Services MO HealthNet Division Third Party Liability

Section 14.545		 RRENT QUEST	GOVERNOR RECOMMENDS
Expense and Equipment Department of Social Services Federal and Other Sources Fund Third Party Liability Collections Fund	Total	\$ 3,000,000 \$ 3,000,000 6,000,000 \$	3,000,000

The Governor recommends \$6,000,000 for additional funding necessary to operate MO HealthNet programs for Fiscal Year 2025.

Department of Social Services MO HealthNet Division

Medicaid Management Information System (MMIS)

Section 14.550			JRRENT EQUEST	GOVERNOR RECOMMENDS
Expense and Equipment Department of Social Services Federal and Other Sources Fund	Total	\$ \$	30,973,162 \$ 30,973,162 \$	30,973,162

The Governor recommends \$30,973,162 for Medicaid Management Information System maintenance and operations.

Department of Social Services

MO HealthNet Division

Certified Community Behavioral Health Organization (CCBHO) Applied Behavioral Analysis (ABA) Services

Section 14.555		CU RE	GOVERNOR RECOMMENDS	
Program Specific General Revenue Fund Title XIX Federal		\$	673,192 \$ 2,099,426	673,192 2,099,426
Tide Anti Casta	Total	\$	2,772,618 \$	

The Governor recommends \$2,772,618 to pay for Applied Behavioral Analysis services from the Certified Community Behavioral Health Organization subsection of Physician Services, as required by language in the Fiscal Year 2025 budget.

Department of Social Services MO HealthNet Division Physician Services

Section 14.555		_	JRRENT EQUEST	GOVERNOR RECOMMENDS	
Program Specific General Revenue Fund Title XIX Federal		\$	29,392,634 \$ 68,939,306	30,962,056 67,369,884	
	Total	\$	98.331.940 \$	98.331.940	

The Governor recommends \$98,331,940 for additional funding necessary to operate MO HealthNet programs for Fiscal Year 2025.

Department of Social Services MO HealthNet Division

Children's Health Insurance Program

Section 14.560		_	URRENT EQUEST	GOVERNOR RECOMMENDS	
Program Specific					
General Revenue Fund		\$	49,120,762 \$	20,061,097	
Title XXI Children's Health Insurance Program Federal Fund		_	156,094,865	111,307,593	
	Total	\$	205,215,627 \$	131,368,690	

The Governor recommends \$131,368,690 for additional funding necessary to operate MO HealthNet programs for Fiscal Year 2025.

Department of Social Services MO HealthNet Division Show-Me Healthy Babies

Section 14.565		_	JRRENT EQUEST	GOVERNOR RECOMMENDS
Program Specific				
Title XXI Children's Health Insurance Program Federal Fund		\$	21,256,274 \$	21,308,868
	Total	\$	21,256,274 \$	21,308,868

The Governor recommends \$21,308,868 for additional funding necessary to operate MO HealthNet programs for Fiscal Year 2025.

Department of Social Services

MO HealthNet Division

Missouri Medicaid Access to Physician Services

Section 14.570		JRRENT EQUEST	GOVERNOR RECOMMENDS
Program Specific Title XIX Adult Expansion Federal Fund Intergovernmental Transfer Fund		\$ 28,970,058 \$ 3,218,895	28,970,058 3,218,895
	Total	\$ 32,188,953 \$	32,188,953

The Governor recommends \$32,188,953 for the Missouri Medicaid Access to Physician Services program.

Department of Social Services MO HealthNet Division Adult Expansion Group

Section 14.570		-	URRENT EQUEST	GOVERNOR RECOMMENDS	
Program Specific					
Title XIX Adult Expansion Federal Fund		\$	628,433,718 \$	649,672,031	
FMAP Enhancement Expansion Fund			27,973,715	26,326,839	
Federal Reimbursement Allowance Fund			6,529,834	8,786,910	
Pharmacy Reimbursement Allowance Fund			128,576	325,865	
Nursing Facility Reimbursement Allowance Fund			337,325	745,250	
	Total	\$	663,403,168 \$	685,856,895	

The Governor recommends \$685,856,895 for additional funding necessary to operate MO HealthNet programs for Fiscal Year 2025.

Department of Social Services

MO HealthNet Division

Department of Mental Health Intergovernmental Transfer - Adult Expansion Group

Section 14.570			CURRENT REQUEST	GOVERNOR RECOMMENDS
Program Specific Title XIX Adult Expansion Federal Fund		\$	83,866,405 \$	132,606,764
Intergovernmental Transfer Fund	Total	\$ _	9,318,489	14,734,085

The Governor recommends \$147,340,849 for additional authority for the Department of Mental Health intergovernmental transfers for the Adult Expansion Group.

SUPPLEMENTAL APPROPRIATIONS

Department of Social Services

MO HealthNet Division

Department of Mental Health Intergovernmental Transfer

Section 14.575		_	URRENT EQUEST	GOVERNOR RECOMMENDS
Program Specific Title XIX Federal Intergovernmental Transfer Fund		\$	121,338,757 \$ 87,405,727	115,778,814 61,220,842
morgovorimental mareler runa	Total	\$	208,744,484 \$	176,999,656

The Governor recommends \$176,999,656 for additional authority for the Department of Mental Health intergovernmental transfers for the Adult Expansion Group.

State Public Defender Public Defender System Defender Services

Section 14.580		CURRENT REQUEST	OVERNOR RECOMMENDS
Expense and Equipment Public Defender Reinvestment Fund	Total	\$ \$	 11,681,984 11,681,984

The Governor recommends \$11,681,984 for public defender services.

Statewide Real Estate Public Safety Leasing

Section 14.585		CURRENT REQUEST		VERNOR COMMENDS
Program Specific State Highways and Transportation Department Fund	Total	\$	0 0 \$	89,116 89,116

The Governor recommends \$89,116 State Highways and Transportation Department Fund for increased costs associated with Missouri State Highway Patrol land and antenna leases.

Statewide Real Estate

Office of Administration Leasing

Section 14.585		CURRENT REQUEST		GOVERNOR RECOMMENDS
Expense and Equipment Missouri State Capitol Commission Capitol Preservation Fund		\$	0 \$	1,869,172
	Total	\$		1,869,172

The Governor recommends \$1,869,172 Missouri State Capitol Commission Capital Preservation Fund for renovation of the Millbottom Office Building in Jefferson City.

SUPPLEMENTAL APPROPRIATIONS

Capital Improvements

Mental Health

DMH New Mental Health Hospital

Section 14.590		CURRENT REQUEST	GOVERNOR RECOMMENDS
Expense and Equipment Federal Earnings Fund		\$	0 \$ 48,159,575
r cucrai Earnings r and	Total	\$	0 \$ 48.159.575

The Governor recommends \$48,159,575 Federal Earnings Funds as additional funding for construction of a new mental health hospital.

Capital Improvements

Office of Administration

Facilities Maintenance Reserve Transfer Adjustment

Section 14.595		CURRENT REQUEST		VERNOR COMMENDS
Appropriated Transfers Out State		•	ο Φ	0.050.000
General Revenue Fund		\$	<u> </u>	3,658,083
	Total	\$	0 \$	3 658 083

The Governor recommends \$3,658,083 in additional funding to meet the GR to FMRF transfer obligation pursuant to the Missouri Constitution Article IV, Section 27b.

CAPITAL IMPROVEMENTS

FISCAL YEAR 2026 CAPITAL IMPROVEMENTS SUMMARY

	(GENERAL REVENUE	FEDERAL FUNDS	OTHER FUNDS	TOTAL
Elementary and Secondary Education					
Statewide Maintenance and Repair	\$	2,129,333	\$ 0	\$ 4,834,010	\$ 6,963,343
Higher Education and Workforce Development					
Statewide Construction		50,000,000	0	0	50,000,000
Revenue					
Statewide Maintenance and Repair		0	0	615,165	615,165
Office of Administration					
Statewide Maintenance and Repair		122,086,968	398,910	3,636,547	126,122,425
Statewide Construction		52,700,000	0	0	52,700,000
Agriculture					
Statewide Construction		0	0	55,000,000	55,000,000
Natural Resources					
Statewide Maintenance and Repair		0	15,715,628	70,428,703	86,144,331
Statewide Construction		12,845,968	8,000,000	5,250,000	26,095,968
Conservation					
Statewide Maintenance and Repair		0	0	161,050,000	161,050,000
Statewide Construction		0	0	20,600,000	20,600,000
Labor and Industrial Relations					
Statewide Maintenance and Repair		0	0	1,200,000	1,200,000
Department of Public Safety					
Missouri State Highway Patrol Facilities		0	0	98,728,191	98,728,191
Missouri Veterans' Commission Facilities		12,206,273	0	48,619,133	60,825,406
Department of Public Safety Projects		6,000,000	0	0	6,000,000
Department of the Missouri National Guard					
National Guard Facilities		17,236,161	133,558,900	0	150,795,061
Mental Health					
Statewide Maintenance and Repair		0	0	2,150,000	2,150,000
Statewide Construction		0	48,159,575	0	48,159,575
Social Services					
Statewide Maintenance and Repair		0	752,576	0	752,576
Statewide Construction		607,607	0	0	607,607
TOTAL	\$	275,812,310	\$ 206,585,589	\$ 472,111,749	\$ 954,509,648

The State of Missouri provides essential services through many state-owned and operated facilities. Good stewardship of state property requires facility upkeep. Governor Kehoe recommends \$952.4 million in funding for Fiscal Year 2026 for various projects statewide.

DEPARTMENT OF ELEMENTARY AND SECONDARY EDUCATION

• \$6,963,343 for statewide maintenance and repair at State Schools and the Missouri School for the Blind, including \$2,129,333 general revenue.

DEPARTMENT OF HIGHER EDUCATION AND WORKFORCE DEVELOPMENT

• \$50,000,000 for construction of the Radioisotope Science Center at the University of Missouri Research Reactor.

MISSOURI LOTTERY MAINTENANCE AND REPAIR

• \$615,165 Lottery Enterprise Fund for maintenance, renovations, and unexpected critical repairs and replacements at the Missouri Lottery Headquarters and the Distribution Center.

STATEWIDE MAINTENANCE, REPAIR, AND CONSTRUCTION

- \$126,122,425 for emergency requirements, operational maintenance and repair, bond payments, critical maintenance and repair, and unexpected maintenance and repair projects that occur throughout the fiscal year, including \$122,086,968 for the constitutionally required transfer to the Facilities Maintenance Reserve Fund.
- \$52,000,000 for maintenance, repair, renovation, and construction at the Missouri State Penitentiary site.
- \$700,000 for land acquisition for a new parking facility at the Keathley State Office Building.

DEPARTMENT OF AGRICULTURE

• \$31,071,694 State Fair Bond Proceeds Fund for construction of a stalling barn at the State Fair.

CAPITAL IMPROVEMENTS

• \$23,928,306 State Fair Bond Proceeds Fund for new construction of a multi-use livestock support barn at the State Fair.

DEPARTMENT OF NATURAL RESOURCES

- \$86,144,331 federal and other funds for statewide capital improvements and historic preservation projects for the state park system, including but not limited to: interpretive exhibits; land acquisitions; water and wastewater improvements; catastrophic contingency responses; repairs to roadways, bridges, parking areas, campgrounds, and trails; renovation of cabins; replacement of playgrounds; and preservation of historic properties.
- \$13,250,000 for statewide construction and improvements for the state parks system, including but not limited to: new construction to enhance facilities and services, new construction of exhibits, land acquisition, and community projects.
- \$6.345.968 for the construction of a new core library and research facility.
- \$5,000,000 for water infrastructure projects at the Maryland Park Lake District in St. Louis County.
- \$1,500,000 for maintenance and improvements to a bridge over the Jordan Creek Bridge in Springfield.

DEPARTMENT OF CONSERVATION STATEWIDE MAINTENANCE, REPAIR, AND CONSTRUCTION

- \$161,050,000 Conservation Commission Fund for statewide improvements and repairs to state conservation areas, including but not limited to: stream and lake site acquisition and development; improvements to buildings, roads, hatcheries, and other structures; and soil conservation and erosion control.
- \$20,600,000 Conservation Commission Fund for new construction within statewide conservation areas including but not limited to: stream and lake site acquisition and development; improvements to buildings, roads, hatcheries, and other structures; and soil conservation and erosion control.

DEPARTMENT OF LABOR AND INDUSTRIAL RELATIONS STATEWIDE MAINTENANCE AND REPAIR

• \$1,200,000 other funds for critical repairs and replacements at Department of Labor and Industrial Relations facilities statewide.

MISSOURI STATE HIGHWAY PATROL FACILITIES MAINTENANCE AND REPAIR

- \$85,125,043 State Highways and Transportation Department Fund for statewide facilities maintenance and repair including, but not limited to: parking lot and other paving work; heating, ventilation, and air conditioning system replacements; lighting upgrades; and the replacement of emergency generators.
- \$12,749,490 State Highways and Transportation Department Fund for construction of a new Troop E Crime Lab in Cape Girardeau.
- \$853,658 State Highways and Transportation Department Fund for construction and renovations at the Troop A Commercial Drivers' License testing facility.

MISSOURI VETERANS COMMISSION STATEWIDE MAINTENANCE, REPAIR, AND CONSTRUCTION

- \$53,895,406 other funds for maintenance, renovations, upgrades, and construction at veterans' homes and facilities statewide.
- \$6,930,000 Veterans' Commission Capital Improvement Trust Fund for replacement of the nurse call system at veterans' homes statewide.

DEPARTMENT OF PUBLIC SAFETY

• \$6,000,000 for planning, land acquisition, design, construction, maintenance, repair, and capital improvements to build a childcare facility for the St. Louis City Police Department.

MISSOURI NATIONAL GUARD FACILITIES MAINTENANCE, REPAIR, AND CONSTRUCTION

- \$98,558,900 federal funds for statewide facilities maintenance and repair including, but not limited to, repairs and renovations at readiness centers, maintenance shops, aviation facilities, and training sites.
- \$35,000,000 for design, construction, and acquisition of expansions and new National Guard buildings statewide.
- \$15,904,515 for renovations to Jefferson Barracks Readiness Center.
- \$1,331,646 for an emergency generator at the Springfield maintenance hangar.

DEPARTMENT OF MENTAL HEALTH FACILITIES MAINTENANCE AND REPAIR

- \$2,150,000 other funds for maintenance, renovations, and unexpected critical repairs and replacements at Department of Mental Health facilities statewide.
- \$48,159,575 Federal Earnings Fund for construction of a new mental health hospital in the Kansas City region.

DEPARTMENT OF SOCIAL SERVICES FACILITIES MAINTENANCE AND REPAIR

- \$752,576 federal funds for maintenance, renovations, and unexpected critical repairs and replacements at Department of Social Services facilities statewide
- \$607,607 for renovations, replacements, and construction at Department of Social Services facilities statewide.

State Fiscal Recovery Funding

The American Rescue Plan Act 2021 (ARPA) established the Coronavirus State and Local Fiscal Recovery Funds to deliver \$350 billion to state, local, territorial, and Tribal governments to respond to the COVID-19 emergency and its economic impacts. The state of Missouri will receive funding totaling \$2.8 billion through this program and the Coronavirus Capital Projects Fund to carry out critical projects that directly enable work, education, and improve healthcare outcomes.

The Governor's recommendations continue the funding appropriated in Fiscal Year 2025, excluding expenditures made through October 2024.

Section 20.005	MoExcels for Non-Profits - Department of Higher Education and Workforce Development	Recommendation
	Coronavirus State Fiscal Recovery Health And Economic Impacts Fund	\$3,026,580
	Total	\$3,026,580

Extends the MoExcels program to private, non-profit colleges and universities, prioritizing projects that establish or expand programs and initiatives that lead to work in high-wage, high-demand occupations and address workforce needs resulting from the pandemic.

Recommendation	Modernize Missouri's Job Centers - Department of Higher Education and Workforce Development	Section 20.010
\$195,535	Budget Stabilization Fund	
\$634	Coronavirus State Fiscal Recovery Health And Economic Impacts Fund	
\$196,169	Total	

Provides grants to Missouri's 27 job centers to ensure access to training and education, job readiness workshops, hiring events, and career services to Missourians seeking to join the workforce.

Section 20.013 Ports Grants - Department of Transportation	Recommendation
Coronavirus State Fiscal Recovery Health And Economic Impacts Fund	\$10,989,831
Total	\$10,989,831

Funds port capital improvement projects, including construction of docks, purchase of cranes, construction and rehabilitation of the port-owned rail facilities, and construction of fleeting facilities.

Section 20.014 New Madrid County Port Authority - Department of Transportation	Recommendation
Coronavirus State Fiscal Recovery Health And Economic Impacts Fund	\$2,899,395
Total	\$2 899 395

Funds the construction of the new North Harbor at New Madrid County Port Authority. The North Harbor is necessary to provide additional access for waterborne commerce, including containerized freight, at the New Madrid County Port Authority site.

Section 20.016 Kansas City Streetcar Authority - Department of Transportation		Recommendation
	Budget Stabilization Fund	\$1,000,000
	Total	\$1,000,000

Funds the design and environmental study phases for the Kansas City Streetcar Authority for the purpose of managing, operating, and maintaining the streetcar, and planning for future streetcar extensions.

Section 20.017 Kansas City Port Authority - Department of Transportation		Recommendation
	Budget Stabilization Fund	\$35,265,535
	Total	\$35,265,535

Funds infrastructure development and improvements at a new Missouri River Terminal in Kansas City and at the existing Woodswether Missouri River Terminal in Kansas City, respectively. The new Missouri River Terminal is being developed as a multimodal hub providing rail, truck, and water access for freight movement.

Section 20.025 Statewide HVAC Needs - Office of Administration	Recommendation
Coronavirus State Fiscal Recovery Health And Economic Impacts Fund	\$12,952,081

Total \$12,952,081

Replaces inefficient heating and air-conditioning systems in state-owned buildings while ensuring enhanced air filtration and disinfection.

Section 20.030 E-Licensing System - Office of Administration	Recommendation
Coronavirus State Fiscal Recovery Health And Economic Impacts Fund	\$3,249,917
Total	\$3,249,917

Replaces a 25-year-old professional licensing software system allowing faster license renewal and getting Missourians in the workforce sooner.

Section 20.031 Neosho State Building - Office of Administration	Recommendation
Budget Stabilization Fund	\$5,630,531
Total	\$5,630,531

For construction of a state office building located in Neosho, Missouri.

Section 20.032 Fleet Management - Office of Administration	Recommendation
Budget Stabilization Fund	\$7,601,500
Total	\$7,601,500

For construction of a fleet management office building and fleet garage located in Cole County, Missouri.

Section 20.033 Cole County Storage - Office of Administration		Recommendation
Budget Stabilization Fu	nd	\$7,009,104
To	tal	\$7,009,104

For construction of a new statewide warehouse located in Cole County, Missouri.

Section 20.037	Special Olympics - Office of Administration	Recommendation
	Budget Stabilization Fund	\$3,000,000
	Total	\$3,000,000

For expansion of a Training For Life campus in Jefferson City, Missouri.

Section 20.039 Polk County Early Childhood - Office of Administration		Recommendation
	General Revenue Fund	\$3,000,000
	Total	\$3,000,000

For construction and programming costs for an early childhood career education program in Polk County, Missouri.

Section 20.046 Agri-tourism Signage - Lieutenant Governor	Recommendation
General Revenue Fund	\$500,000
Total	\$500,000

Funds highway signage for qualifying agri-tourism businesses.

Section 20.055	100 Cell Towers Campaign - Department of Economic Development	Recommendation
	Coronavirus State Fiscal Recovery Health And Economic Impacts Fund	\$19,805,056
	Total	\$19,805,056

Provides for the construction, retrofit, and refurbishment of cell phone towers on public lands, encouraging additional wireless capacity and expansion with all cellular carriers and fixed wireless broadband providers.

Section 20.065 Community Partnership Development & Revitalization - Department of Economic Development	I Recommendation

Coronavirus State Fiscal Recovery Health And Economic Impacts Fund

und \$78,572,550

Total

For community development and revitalization to support key redevelopment projects such as blight mitigation, downtown rehabilitation, abandoned property improvements, and other redevelopment priorities.

Section 20.070 Industrial Site Development - Department of Economic Development

Recommendation

Coronavirus State Fiscal Recovery Health And Economic Impacts Fund

\$44,615,824

\$78,572,550

Total \$44,615,824

Establishes a grant program for Missouri city and county governments to prepare the physical infrastructure for industrial expansions. Program funds were divided into two categories: (1) sites with 1,000+ contiguous acres; and (2) sites with 200-1,000 contiguous acres.

Section 20.090 Talent Strategy - Department of Economic Development

Recommendation

Coronavirus State Fiscal Recovery Health And Economic Impacts Fund

\$20,913,634

Total \$20,913,634

For development of Missouri's workforce in three core areas: 1) Assisting employers with recruitment, 2) Training and upskilling the Missouri workforce for job openings, and 3) Upgrading Missouri's training infrastructure.

Section 20.100 Local Tourism Development - Department of Economic Development

Recommendation

Coronavirus State Fiscal Recovery Health And Economic Impacts Fund

\$22,162,393

Total \$22,162,393

For developing or enhancing existing tourism assets to drive increased tourism and bring more visitors to Missouri.

Section 20.110 St. James Veterans - Department of Public Safety

Recommendation

General Revenue Fund \$8,000,000

Total \$8,000,000

Funding to provide renovations and repairs the St. James Veterans' Home.

Section 20.111 Cape Girardeau Veterans - Department of Public Safety

Recommendation

General Revenue Fund

\$12,000,000

Total \$12,000,000

Funding to provide renovations and repairs at the Cape Girardeau Veterans' Home.

Section 20.115 Next Generation 911 GIS - Department of Public Safety

Recommendation

Budget Stabilization Fund

\$5,511,836 \$13,088,481

Coronavirus State Fiscal Recovery Health And Economic Impacts Fund

\$18,600,317

For developing high quality accurate geographical system data for implementation of Next Generation 911 (NG911) across the state.

Section 20.120 Capitol Complex MOSWIN - Department of Public Safety

Recommendation

Coronavirus State Fiscal Recovery Health And Economic Impacts Fund

\$1,573,268

Total \$1,573,268

Increases public safety radio and cellular communication capacity around the Capitol.

Section 20.125 Statewide SEMA COVID Response - Department of Public Safety

Recommendation

Coronavirus State Fiscal Recovery Health And Economic Impacts Fund

\$20,000,000

Total

\$20,000,000

Ensuring flexibility for statewide COVID response needs through December 31, 2026; including but not limited to hospital staffing, vaccine administration, and monoclonal antibodies infusion sites.

Section 20.135 MSHP New Crime Lab - Department of Public Safety	Recommendation
Coronavirus State Fiscal Recovery Health And Economic Impacts Fund	\$96,981,009
Total	\$96,981,009

For construction of a crime lab to replace the existing crime lab in Jefferson City.

Section 20.150 First Responder Grant - Department of Public Safety	
Coronavirus State Fiscal Recovery Health And Economic Impacts Fund	\$16,862,570
Total	\$16,862,570

For grants to first responders, including but not limited to emergency medical service providers, fire departments, and local law enforcement agencies.

Section 20.151	Sexual Crimes Against Children - Department of Social Services	Recommendation
	Coronavirus State Fiscal Recovery Health And Economic Impacts Fundament	\$286,443
	Tota	\$286,443

Provides grants to local law enforcement and prosecutors in counties with a high rate of alleged sexual crimes against children.

Section 20.165 Cottages & Group Homes - Department of Mental Health		Recommendation
Coronavirus State Fiscal Recovery Health And Economic Impacts	Fund	\$6,778,085
	Total	\$6,778,085

Renovates Department of Mental Health cottages and group homes to meet all Americans with Disabilities Act (ADA) accessibility standards.

Section 20.176 Cooper House in St. Louis - Department of Mental Health	Recommendation
Coronavirus State Fiscal Recovery Health And Economic Impacts Fund	\$757,180
Total	\$757,180

Renovates and expands accessibility capacity for HIV/AIDS patients and residents at Cooper House operated by Doorways in St. Louis City.

Section 20.185 FQHC/CCBHO Health Development Grant - Department of Mental Health	
Coronavirus State Fiscal Recovery Health And Economic Impacts Fund	
Total	\$77,220,675

Capital improvement grants to Federally Qualified Health Centers and Certified Community Behavioral Health Organizations to expand services for underserved populations, support COVID-19 accommodations, and expand programs to meet increased demand for behavioral health and substance use disorder services.

Section 20.187 Peoples Health Center - Department of Mental Health	
Coronavirus State Fiscal Recovery Health And Economic Impacts Fu	nd \$10,727
То	tal \$10,727

Repairs and renovates the Betty Jean Kerr People's Health Center in St. Louis County.

Section 20.197	Missouri Delta Center	Department of Health and Senior Services		Recommendation
			Budget Stabilization Fund	\$1,250,000
			Total	\$1,250,000

For upgrades to outdated MRI and ultrasound equipment at the Missouri Delta Medical Center in Sikeston, Missouri.

Section 20.198 Pike County Memorial Hospital - Department of Health and Senior Services	Recommendation
Budget Stabil	lization Fund \$500,000
	Total \$500,000

For the purchase of lab equipment for Pike County Memorial Hospital.

Section 20.199	EMS 1st Responder Grant Program - Department of Health and Senior Services	Recommendation
	Coronavirus State Fiscal Recovery Health And Economic Impacts Fund	\$9,500,000
	Total	\$9,500,000

For grants to ambulance services for equipment, radios, and training.

Section 20.205 Rural Citizen Telehealth - Department of Social Services	Recommendation
Coronavirus State Fiscal Recovery Health And Economic Impacts Fund	\$6,666,803
Total	\$6,666,803

Provides citizens in rural counties access to telehealth and telemedicine services to reduce rural health care disparities.

Section 20.212 Phelps Health EMS - Department of Health and Senior Services	Recommendation
Coronavirus State Fiscal Recovery Health And Economic Impacts Fund	\$2,910,270
Total	\$2,910,270

Funds construction of an air ambulance helipad and ambulance base at Phelps Health Hospital.

Section 20.215 MSU-WP Autism Center - Department of Higher Education and Workforce Development	Recommendation
Coronavirus State Fiscal Recovery Health And Economic Impacts Fund	\$1,025,611
Total	\$1,025,611

Funds the ASCEND program at Missouri State University – West Plains to help students with Autism Spectrum Disorder (ASD) diagnosis transition into college and toward a life of personal success and independence.

Section 20.216 Thompson Autism Center - Department of Higher Education and Workforce Development	Recommendation
Coronavirus State Fiscal Recovery Health And Economic Impacts Fund	\$25,846,013
Total Total	\$25,846,013

Funds a replacement facility that is more suitable for serving the volume and unique needs of children with Autism Spectrum Disorder (ASD) diagnosis at the Thompson Center.

Section 20.218	Cape Girardeau Tech Center -	Department of Elementary and Secondary Education	Recommendation
		Coronavirus State Fiscal Recovery Revenue Replacement Fund	\$934,065
		Total	\$934,065

For equipment and structural improvements to the Cape Girardeau Career and Technology Center.

Section 20.219	Special Olympics - Department of Elementary and Secondary Education		Recommendation
		General Revenue Fund	\$500,000
		Total	\$500,000

For sports training and athletic competition for children and adults with intellectual and developmental disabilities.

Section 20.224 Boone Co. Daycare Center - Department of Public Safety	Recommendation
Budget Stabilization Fund	\$2,500,000
Total	\$2,500,000

For the construction and/or renovation of a childcare facility specializing in children of public safety workers in Boone County.

Section 20.300 Maint Facility Sewer Connection - Department of Transportation		Recommendation
Coronavirus State Fiscal Recovery Water Infrastructure F	und	\$6,689,486
7	otal	\$6,689,486

Connects aging septic systems at department facilities to municipal sewer systems.

Section 20.310 State Fair Improvements - Department of Agriculture	Recommendation
Coronavirus State Fiscal Recovery Water Infrastructure Fund	\$30,481,868
Total	\$30.481.868

Constructs a new covered arena and four stormwater projects to reduce runoff and improve water quality around the fairgrounds.

Section 20.314 State Fair Maintenance - Department of Agriculture	Recommendation
Budget Stabilization Fund	\$3,866,500
Total	\$3,866,500

For the construction, renovation, and land acquisition for a new maintenance building at the Missouri State Fair.

Section 20.315 State Fair Arena - Department of Agriculture	Recommendation
Budget Stabilization Fund	\$24,773,165
	\$24 773 165

For the construction of an arena at the Missouri State Fair.

Section 20.325 Water Infrastructure & Lead Service Line - Department of Natural Resources	Recommendation
Coronavirus State Fiscal Recovery Water Infrastructure Fund	\$364,847,913
Total	\$364.847.913

Establishes a grant program to invest in drinking water, wastewater, and stormwater infrastructure projects in communities across Missouri, including identifying water service lines containing lead.

Section 20.326 School Water Lead Testing - Department of Natural Resources	Recommendation
Coronavirus State Fiscal Recovery Health And Economic Impacts Fund	\$26,013,540
Total	\$26,013,540

Provides testing, filtration, and remediation of lead in drinking water sources for buildings housing state-funded early childhood, elementary, and secondary education programs.

Section 20.330 Parks Water/Wastewater - Department of Natural Resources	Recommendation
Coronavirus State Fiscal Recovery Water Infrastructure Fund	\$38,182,448
Total	\$38,182,448

Upgrades to water and wastewater systems in Missouri state parks.

Section 20.335 MO Hydrology Info Center - Department of Natural Resources	Recommendation
General Revenue Fund	\$4,825
Coronavirus State Fiscal Recovery Water Infrastructure Fund	\$9,053,040
Total	\$9,057,865

Establishes a new Missouri Hydrology Information Center to focus on flood-related projects, drought mitigation, aquifer characterization, modeling, and prediction.

AMERICAN RESCUE PLAN ACT	
Section 20.336 Shelby Sewer - Department of Natural Resources	Recommendation
General Revenue Fund	\$1,128,846
Total	\$1,128,846
For sewer updates for a Shelby County nursing facility.	
Section 20.360 Columbia Bottom Levee - Department of Conservation	Recommendation
Conservation Commission Fund	\$11,777,808
Total	\$11,777,808
Reconnects the Missouri and Mississippi Rivers with the historic floodplain in St. Louis County and secures more than three thousand acres wetland for additional flood storage in the Columbia Bottom Conservation Area. Federal State Fiscal Recovery Funds are matched with \$12 from the Conservation Commission Fund.	2,000,000
Section 20.361 City of Chesterfield - Department of Natural Resources	Recommendation
Coronavirus State Fiscal Recovery Water Infrastructure Fund	\$2,000,000
Funding for water infrastructure projects in Chesterfield, Missouri.	\$2,000,000
Section 20.362 City of Carthage - Department of Natural Resources	Recommendation
Coronavirus State Fiscal Recovery Water Infrastructure Fund	\$2,000,000
Total Funding for water infrastructure projects in Carthage, Missouri.	\$2,000,000
Section 20.363 City of Joplin - Department of Natural Resources	Recommendation
Coronavirus State Fiscal Recovery Water Infrastructure Fund	\$5,000,000
Total	\$5,000,000
Funding for water infrastructure projects in Joplin, Missouri.	
Section 20.364 City of Rolla - Department of Natural Resources	Recommendation
Coronavirus State Fiscal Recovery Water Infrastructure Fund	\$1,937,000
Total Funding for water infrastructure projects in Rolla, Missouri.	\$1,937,000
Section 20.370 Broadband Infrastructure Program - Department of Economic Development	Recommendation
Coronavirus Capital Projects Fund	\$130,822,867
Coronavirus State Fiscal Recovery Broadband Fund	\$19,639,097
Total Expands high-speed broadband availability to Missouri households and businesses through the deployment of last and middle-mile broadband infrastructure. This program will fund multiple grants through public and private partnerships with broadband providers.	\$150,461,964 and
Section 20.371 Replace Utility Poles - Department of Economic Development	Recommendation
Coronavirus State Fiscal Recovery Broadband Fund	\$14,847,955
Total Expands high-speed broadband availability by funding pole replacement costs that support deployment of last and middle-mile broadband infrastructure.	\$14,847,955

Section 20.375 Broadband Capacty Building - Department of Economic Development

Recommendation

General Revenue Fund	\$10,208
Coronavirus State Fiscal Recovery Broadband Fund	\$6,649,912
Total	\$6,660,120
Investing in the Office of Broadband Development to launch and maintain a GIS broadband coverage mapping effort and support planning efforts through broadband feasibility analysis, planning, and technical assistance.	

Section 20.376	Convention Center Parking Garage -	Department of Economic Development	Recommendation
		Budget Stabilization Fund	\$2,000,000
		Total	\$2,000,000

For the planning, design, and construction of a convention center parking garage in Jefferson City.

Section 20.378	Cabool YMCA - Department of Economic Development	Recommendation
	Budget Stabilization Fund	\$2,000,000
	Total	\$2,000,000

For the planning, design, construction and renovation of a community facility in Cabool.

Section 20.379 Lyceum Theater - Department of Economic Development	Recommendation
Budget Stabilization Fund	\$150,000
Total	\$150,000

For completing upgrades and renovation to a community performing arts theater in Arrow Rock.

Section 20.381	Plaza 18th Street Foundation - Department of Economic Development	Recommendation
	General Revenue Fund	\$1,000,000
	Total	\$1,000,000

For stimulating the growth of community spirit and activities in the 18th Street & Vine/Plaza entertainment district in Kansas City.

Section 20.390 Utility Connections - Dep	epartment of Public Safety		Recommendation
		Coronavirus State Fiscal Recovery Water Infrastructure Fund	\$4,767,520
		Total	\$4,767,520

For water and sewer system connections and upgrades at the St. James Veterans' Home, the Missouri National Guard's Camp Clark, and the Missouri National Guard Readiness Center near the Kansas City International Airport.

Section 20.400 Install Fiber/Broadband - Department of Corrections		Recommendation
Coronavirus State Fiscal Recove	ery Broadband Fund	\$3,535,249
	Total	\$3,535,249

Improves broadband capacity for adult institutions to provide academic and vocational education services, telemedicine, and increase video capabilities for legal proceedings, reducing transportation needs.

Section 20.405 Correctional Facility Water/Wastewater - Department of Corrections	
Coronavirus State Fiscal Recovery Water Infrastructure Fund	
Total	\$5,089,100

Repair, maintain, and renovate water storage and distribution lines at twelve Department of Corrections institutions.

Section 20.500 Career Centers - Department of Elementary and Secondary Education		Recommendation
Coronavirus State Fiscal Recovery Revenue Replacement Fund		\$9,312,289
	Total	\$9,312,289

Funding for Missouri's 57 area career centers to expand available programming, upgrade training equipment, and prepare high school students for the jobs of tomorrow.

Section 20.505 Agriculture Grant Program - Department of Higher Education and Workforce Development	
Coronavirus State Fiscal Recovery Revenue Replacement Fund	
Total	\$6,082,315

Grants to institutions of higher education to implement agriculture innovation and agriculture workforce programs.

Section 20.506 Mission St. Louis - Department of Higher Education and Workforce Development			Recommendation
	Coronavirus State Fiscal Recovery Revenue Replacement Fu	nd	\$977,304
	To	tal	\$977,304

Funding for capital improvements to Mission St. Louis, which facilitates supplemental education programs.

Section 20.508	Isotope Distribution Center - Department of Higher Education and Workforce Development		Recommendation
		General Revenue Fund	\$20,000,000
		Total	\$20,000,000

Funding for construction, renovation, and maintenance and repair needs at the University of Missouri for NextGen Precision Health.

Section 20.510 Digital Government Transformation - Office of Administration	
General Revenue Fund	\$79,088
Coronavirus State Fiscal Recovery Revenue Replacement Fund	\$23,109,252
Total	\$23,188,340

Develops online government services and modernizes both the business and citizen online experience with state agencies to be customer centric.

Section 20.520 Grain Regulatory Services PS - Office of Administration		Recommendation
Coronavirus State Fiscal Recovery Revenue Replacement Fund		\$144,146
	Total	\$144,146

Upgrades obsolete software supporting the Department of Agriculture - Grain Regulatory Services Program, which licenses, bonds, and audits grain warehouses and grain dealers in Missouri.

Section 20.525 Auto Child Support System - Office of Administration	Recommendation
General Revenue Fund	\$14,660
Coronavirus State Fiscal Recovery Revenue Replacement Fund	\$17,684,233
Total	\$17,698,893

Modernizes the Department of Social Services automated child support system by updating the software originally established in 1997.

Section 20.560 Capitol Complex Firstnet - Department of Public Safety		Recommendation
Coronavirus State Fiscal Recovery Revenue Replacement Fund		\$7,513,716
	Total	\$7,513,716

Increases the capacity for cellular services for first responders and emergency personnel in and around the Capitol Complex.

Section 20.570 MOSWIN Master Site Addition - Department of Public Safety	
Coronavirus State Fiscal Recovery Revenue Replacement Fund	
Total Total	\$2,642,709

Increases statewide radio capacity for the Missouri Highway Patrol.

Section 20.572 Use of Force Training - Department of Public Safety	Recommendation
Coronavirus State Fiscal Recovery Revenue Replacement Fund	\$1,000,000
Total	\$1,000,000

Provides use of force training for all Missouri law enforcement agencies provided by a qualified POST-certified nonprofit to better prepare officers for confrontations with suspects.

Section 20.576 Aircraft Hangar - National Guard	Recommendation
Adjutant General Federa	\$3,800,000
Tota	\$3,800,000

For the planning, design, and construction of an AVCRAD aircraft maintenance hangar.

Section 20.580 Video Storage Devices - Department of Corrections	
Coronavirus State Fiscal Recovery Revenue Replacement Fund	
Tot	tal \$4,060,729

Replaces 28 institutional camera systems with systems that have built in redundancies to reduce impacts of hardware failures and to institutional operations.

Section 20.585 Institution Radio Replacement - Department of Corrections		Recommendation
	Coronavirus State Fiscal Recovery Revenue Replacement Fund	\$455,635
	Total	\$455.635

Replaces 14 institutional radio systems and all department radios that are not within the manufacturer's projected life span to ensure that each site has a sufficient number of radios to equip all staff.

Section 20.600	EHR System - Department of Mental Health		Recommendation
		Budget Stabilization Fund	\$15,000,000
		Coronavirus State Fiscal Recovery Revenue Replacement Fund	\$8,425,762
		Total	\$23,425,762

Establishes a comprehensive cloud-based Electronic Health Record (EHR) solution to support services for department clients.

Section 20.601 Behavioral Crisis - Department of Mental Health		Recommendation
	General Revenue Fund	\$2,200,015
	Total	\$2,200,015

Constructs four new Behavioral Health Crisis Centers (BHCCs) in Franklin, Jefferson, Pettis and Livingston counties to assist in triage, assessment, and stabilization for individuals in a behavioral health crisis, especially in diverting individuals from jails, prisons, and emergency rooms.

Section 20.602 Residential Alternatives - Department of Mental Health		Recommendation
	General Revenue Fund	\$3,255,359
	Total	\$3,255,359

For the development, start-up, and furnishing costs for residential alternatives for the complex, high-need mentally ill/intellectually disabled population by building specialized hospital capacity through capital improvements.

Section 20.603 Childrens Mental Health Hospital - Department of Mental Health	
Coronavirus State Fiscal Recovery Revenue Replacement Fund	
То	al \$9,500,000

For the planning, design, and construction of an inpatient children's acute psychiatric hospital in St. Louis County.

Section 20.604 Community Support Services - Department of Mental Health		Recommendation
Budget Stabilization Fo	und	\$2,500,000
Т	otal	\$2,500,000

For the planning, design, and construction of a building to provide adult daycare programs and services in Joplin, Missouri.

Section 20.605 Jordan Valley PACE Program - Department of Social Services		
Budget Stabilization Fund	\$2,000,000	
Total	\$2,000,000	

Funds to expand new and innovative healthcare to seniors at the Jordan Valley healthcare facility located in Springfield, Missouri.

Section 20.606 Victory Mission Springfield - Department of Social Services		Recommendation
	Budget Stabilization Fund	\$11,000,000
	Tota	\$11,000,000

For the planning, design, maintenance, and construction of a facility for Victory Mission, a nonprofit social services agency located in Springfield, Missouri.

Section 20.610 Missouri Diagnostic and Forensic Training Center - Department of Health and Senior Services			Recommendation	
Coronavirus State Fiscal Recovery Revenue Replacement Fund		\$70,537,418		
			Total	\$70,537,418

Constructs a new laboratory facility to co-locate the Department of Health and Senior Services Public Health Lab, Department of Agriculture Animal Health Lab, Department of Natural Resources Environmental Quality Lab, and the Department of Conservation Lab together on one campus to leverage resources, increase capacity and innovation, and maximize collaboration between agencies.

Section 20.611	Cox Health School -	Department of Health and Senior Services	Recommendation
		Coronavirus State Fiscal Recovery Revenue Replacement Fund	\$15,000,000
		Total	\$15,000,000

Funds a grant to the Alliance for Healthcare Education to support the integration of educating and training healthcare workers and developing a pipeline of healthcare professionals.

Section 20.612 Good Samaritan Boys Ranch - Department of Social Services		Recommendation
	Budget Stabilization Fund	\$635,000
	Total	\$635,000

Funds the construction of a donation center for Good Samaritan Boys Ranch in Springfield, Missouri.

Section 20.613 Four Rivers Community Health - Department of Health and Senior Services		Recommendation
	Budget Stabilization Fund	\$1,000,000
	Total	\$1,000,000

Funds improvements at Four Rivers Community Health Center in Salem, Missouri.

Section 20.625 Case Management Info System - Department of Social Services		Recommendation
Coronavirus State Fiscal Recovery Revenue Replacement Fund		\$5,455,549
	Total	\$5,455,549

Replaces the Division of Youth Services' outdated case management information system to allow for real-time reporting and electronically stored case notes, court documents, and other data.

Section 20.630 VOCA Support - Department of Social Services		Recommendation
	Coronavirus State Fiscal Recovery Revenue Replacement Fund	\$181.168

Total \$181,168

Distributes funding to agencies providing services in accordance with the Victims of Crime Act to ensure funding levels remain consistent with recent years.

Section 20.643 Joplin Justice Center - Department of Public Safety	
Coronavirus State Fiscal Recovery Revenue Replacement Fu	nd \$977,000
То	tal \$977,000

For capital improvements at the Joplin Justice Center.

Section 20.645 Washington County Airport - Department of Transportation	
Coronavirus State Fiscal Recovery Revenue Replacement Fund	
Total	\$1,000,000

Funds capital improvement projects at the Washington County Airport in Potosi, including support for the rehabilitation of the airport's only runway.

Section 20.646 McDonald County Historical Society - Department of Natural Resources	
Coronavirus State Fiscal Recovery Revenue Replacement Fund	\$2,212
Total	\$2,212

Funds capital improvement projects for the McDonald County Historical Society, including the McDonald County Courthouse.

Section 20.648	California Water - Department of Natural Resources	Recommendation
	Budget Stabilization Fund	\$7,845,336
	Total	\$7,845,336

For water infrastructure projects in California, Missouri.

Section 20.650 ARPA-Eligible Tech Upgrades - Judiciary	Recommendation
Coronavirus State Fiscal Recovery Revenue Replacement Fund	\$2,845,766
Total	\$2,845,766

For improving security, bandwidth, and technology for remote and in-person court proceedings.

Section 20.705 East Central College - Department of Higher Education and Workforce Development	
General Revenue Fund	\$3,250,000
Coronavirus State Fiscal Recovery Health And Economic Impacts Fund	\$4,574,368
Total	\$7,824,368

For the construction of a facility in Rolla to house the Health Sciences Academy.

Section 20.710	Jefferson College - Department of Higher Education and Workforce Development	Recommendation
	General Revenue Fund	\$451,752
	Total	\$451,752

For expansion and renovation of the Arnold campus, to create a state-of-the art training facility for the Law Enforcement Academy and EMT/Paramedic programs.

Section 20.715	Metropolitan Community College -	Department of Higher Education and Workforce Development	Recommendation
		General Revenue Fund	\$5,000,000
		Coronavirus State Fiscal Recovery Health And Economic Impacts Fund	\$4,724,031
		Total	\$9,724,031

For a comprehensive upgrade to the Blue River campus Career and Technical Education (CTE) and Public Safety programs.

Section 20.720	Mineral Area College - Department of Higher Education and Workforce Development		Recommendation
		General Revenue Fund	\$2,161,866
		Total	\$2,161,866

For the construction of a Center for Excellence to train the state's future workforce in an environment that simulates the workplace.

Recommendation	Section 20.725 Moberly Area Community College - Department of Higher Education and Workforce Development	
\$744,574	General Revenue Fund	
\$1,718,744	Coronavirus State Fiscal Recovery Revenue Replacement Fund	
\$2,463,318	Total	

For a comprehensive transformation of network accessibility and performance across all five campus locations.

Section 20.730 North Central Missouri College - Department of Higher Education and Workforce Development		Recommendation
	General Revenue Fund	\$391,776
	Total	\$391,776

For the construction of a student center.

Section 20.732	State Technical College - Department of Higher Education and Workforce Development		Recommendation
		Budget Stabilization Fund	\$14,641,698
		Total	\$14 641 698

For the expansion of the Heavy Equipment Operations and Management program.

Section 20.736 Ozarks Technical Community College - Department of Higher Education and Workforce Development		Recommendation
	General Revenue Fund	\$43,516,446
	Total	\$43,516,446

For the construction and/or renovation needs for a Center for Workforce and Student Success.

Section 20.740 St. Charles Community College - Department of Higher Education and Workforce Development		Recommendation
	General Revenue Fund	\$9,000,000
	Coronavirus State Fiscal Recovery Health And Economic Impacts Fund	\$10,982,785
	Total	\$19,982,785

For creation of a state-of-the-art Workforce Technical and Transformation Campus focused on information technology, transportation and logistics, applied engineering and integrated technology, and advanced manufacturing systems.

Section 20.746 St. Louis Community College - Department of Higher Education and Workforce Development	Recommendation
General Revenue Fur	d \$15,685,710
Tot	s15,685,710

For construction and equipment of state-of-the-art learning facilities on St. Louis Community College's Wildwood Campus to provide the education and workforce training programs needed for in-demand healthcare and IT jobs in the St. Louis region.

Section 20.750 State Fair Community College - Department of Higher Education and Workforce Development		Recommendation
	General Revenue Fund	\$2,207,454
	Total	\$2,207,454

For construction of the Center for Advanced Agriculture and Transportation Technology (CAATT) which will expand training programs and certifications that prepare technicians for the agriculture and transportation industries.

Section 20.755 Three Rivers College - Department of Higher Education and Workforce Development	Recommendation
General Revenue Fund	\$500,000
Coronavirus State Fiscal Recovery Revenue Replacement Fund	\$609,221
Total	\$1,109,221

For acquisition and improvement of land to build facilities to support the expansion of technical education programs in construction, transportation and warehousing, and management services to address worker shortages in these industries within the region.

Section 20.760	State Technical College - Department of Higher Education and Workforce Development	Recommendation
	General Revenue Fund	\$10,000,000
	Coronavirus State Fiscal Recovery Health And Economic Impacts Fund	\$17,053,302
	Total	\$27,053,302

For renovation of the Engineering Technology Center and Welding Technology Center and the construction of a connecting facility where all the academic programs utilizing the space will educate technicians for roles in a highly automotive workplace.

Section 20.765 University of Central Missouri - Department of Higher Education and Workforce Development		Recommendation	
		General Revenue Fund	\$9,950,000
		Coronavirus State Fiscal Recovery Health And Economic Impacts Fund	\$24,161,581
		Total	\$34,111,581

For the renovation of the Humphreys Building which houses programs in Criminal Justice and Criminology, Safety Sciences, and Reserve Officers' Training Corps (ROTC), the Division for Online and Learning Engagement, and student support services, including the Mental Health Counseling Center.

	Section 20.770	SEMO River Campus Extension - Department of Higher Education and Workforce Development	Recommendation
Coronavirus State Fiscal Recovery Revenue Replacement Fund		\$942,008	
		Total	\$942.008

For construction of a facility to allow for the relocation of all art programs to three new facilities in proximity to its River Campus.

Section 20.771	SEMO Health Sciences - Department of Higher Education and Workforce Development		Recommendation
		General Revenue Fund	\$37,000,000
		Total	\$37,000,000

For construction and related start-up for a new, multi-story Health Sciences Building on an existing site owned by the University. The new building will include classrooms, laboratories, gymnasium, offices, and meeting venues to support STEM, health, life, and allied health sciences research and academic programs.

Section 20.775 Missouri State University - Department of Higher Education and Workforce Development	Recommendation
General Revenue Fund	\$17,500,000
Coronavirus State Fiscal Recovery Health And Economic Impacts Fund	\$16,244,854
Total	\$33,744,854

For renovations and upgrades to the institution's STEM buildings which house the healthcare, biochemistry, pharmacology, immunology, statistics, software development, data analytics, math education, information security, and other STEM programs.

Section 20.776 Missouri State University Judith Enyeart Reynolds Complex - Department of Higher Education and Workforce Development		Recommendation
	General Revenue Fund	\$17,500,000
	Total	\$17 500 000

For a new Judith Enyeart Reynolds Complex to replace one building and renovate another. The new and renovated buildings will include state-of-the art learning spaces.

Section 20.780 Lincoln University Health Sciences and Crisis Center - Department of Higher Education and Workforce Development		Recommendation
	General Revenue Fund	\$10,000,000
	Coronavirus State Fiscal Recovery Health And Economic Impacts Fund	\$28,448,835
	Total	\$38,448,835

For construction and related start-up for the Health Sciences and Crisis Center to house academic programs focused on counseling and medical services critical during emergencies and crises.

Section 20.785 Center for Student Health and Advising - Department of Higher Education and Workforce Development		Recommendation
Coronavirus State Fiscal Recovery Revenue Replacement Fund		\$6,167,121
	Total	\$6,167,121

For construction of a facility to house services including the Student Health Center, University Counseling Services, Center for Academic Excellence (advising and skill development classes), Student Access and Disability Services Office, Tutoring Center, Speech Center, and Writing Center.

Section 20.786 Truman State University HVAC Improvements - Department of Higher Education and Workforce Development		Recommendation
General Revenue Fund		\$5,250,000
	Total	\$5,250,000

For the completion of HVAC projects for various facilities on campus.

Section 20.790 Northwest Missouri State University Allied Sciences - Department of Higher Education and Workforce Development		Recommendation
	Coronavirus State Fiscal Recovery Revenue Replacement Fund	\$6,379,391
	Total	\$6,379,391

For renovation of Martindale Hall to address needs for space and allow for the centralization of operations in a new Allied Health Sciences Building.

Section 20.791 Northwest Missouri State University Energy Infrastructure - Department of Higher Education and Workforce Development		Recommendation
	General Revenue Fund	\$48,206,697
	Total	\$48,206,697

For construction and/or renovation needs for an Energy Infrastructure Modernization project.

Section 20.795	Missouri Southern State University Health Science & Tech Center - Department of Higher Education and Workforce Development	Recommendation
	General Revenue Fund	\$7,500,000
	Coronavirus State Fiscal Recovery Health And Economic Impacts Fund	\$18,870,334
	Total	\$26,370,334

For construction of the Health Sciences, Technology, and Innovation Center, which will house new and expanded academic programs with advanced learning and innovation space, including virtual reality labs, an expanded cadaver lab, and a Smart Factory/robotics system.

Section 20.801	Missouri Western State University Library Hub - Department of Higher Education and Workforce Development	Recommendation
	General Revenue Fund	\$2,395,380
	Total	\$2,395,380

For renovation and to repurpose a portion of the library to create a modern, inspiring, and dynamic gathering and learning space for students that will become a campus hub of activity that supports applied, collaborative learning and teaching and student success.

Section 20.805 Harris-Stowe State University STEM Academic Building - Department of Higher Education and Workforce Development		Recommendation
	General Revenue Fund	\$7,750,000
	Coronavirus State Fiscal Recovery Health And Economic Impacts Fund	\$20,109,579

Total \$27.859.579

For construction of an academic building to provide up-to-date labs and classrooms for faculty and students.

Section 20.815	UMC Precision Health	- Department of Higher Education and Workforce Development		Recommendation
			General Revenue Fund	\$30,593,125
			Total	\$30,593,125

For the creation of the Developing Pillars in Radiopharmaceuticals and Animal Science and Health which will enhance Missouri's unique assets (Nuclear Research Reactor, College of Veterinary Medicine, Animal Resources Center, College of Agriculture, Food and Natural Resources), drive economic growth, and will be leveraged to attract industry partners to the state.

Section 20.820 MS&T Missouri Protoplex - Department of Higher Education and Workforce Development		Recommendation
Coronavirus State Fiscal Recovery Revenue Replacement Fund		\$35,822,286
	Total	\$35,822,286

For the construction of the Missouri Protoplex to be the principal facility for a statewide initiative to drive economic activity around expanding manufacturing in Missouri.

Section 20.821 MS&T STEM Education and Workforce Development - Department of Higher Education and Workforce Development		Recommendation
	General Revenue Fund	\$47,439,469
	Total	\$47,439,469

For the construction and/or renovation of facilities for the Advancing Missouri's STEM Education and Workforce Development initiative.

	Section 20.822 University of Missouri-St. Louis - Department of Higher Education and Workforce Development	Recommendation
Coronavirus State Fiscal Recovery Revenue Replacement Fund		\$15,000,000
	Total	\$15,000,000

For expansion of engineering accreditation for bachelor's degrees earned studying engineering related fields.

Section 20.825 UMKC Health Sciences District - Department of Higher Education and Workforce Development	Recommendation
General Revenue Fund	\$40,000,000
Coronavirus State Fiscal Recovery Revenue Replacement Fund	\$39,567,231
Total	\$79,567,231

For construction of a clinical and teaching facility adjacent to its Schools of Medicine, Dentistry, Pharmacy, Nursing, and Health Sciences buildings.

Section 20.830	UMSL Campus of the Future - Department of Higher Education and Workforce Development	Recommendation
	General Revenue Fund	\$40,000,000
	Coronavirus State Fiscal Recovery Revenue Replacement Fund	\$17,511,852
	Total	\$57,511,852

For renovation of several campus facilities and demolition of those with high capital needs inventory values to consolidate academic programs, reduce the campus footprint, and focus critical operations of the institutions on the North Campus.

Section 20.831 Northstar Building - Maryville - Department of Social Services	Recommendation
Budget Stabilization Fund	\$228,314
Total	\$228,314

Funds the planning, design, maintenance, and construction of a facility for North Star Advocacy Center.

Section 20.833 St. Louis County Law Enforcmenet Project - Department of Public Safety	Recommendation
Coronavirus State Fiscal Recovery Revenue Replacement Fund	\$19,696,663

Total \$19,696,663

To establish a regional intelligence center in St. Louis County to facilitate coordination between federal, state, and local public safety agencies to detect and respond to acts of terrorism.

Section 20.834 Biofuel Infrastructure Incentive Program - Department of Agriculture	Recommendation
Coronavirus State Fiscal Recovery Revenue Replacement Fur	s4,984,513
Tot	al \$4,984,513

Funds the Biofuel Infrastructure Incentive Program to increase the distribution and use of biofuels in the State of Missouri.

Section 20.835 Kirkwood Amtrak - Department of Transportation		Recommendation
Coronav	irus State Fiscal Recovery Revenue Replacement Fund	\$2,291,330
	Total	\$2,291,330

Funds improvements at the Kirkwood historic train station.

	Section 20.836 Northland Career Center - Department of Elementary and Secondary Education	Recommendation
Coronavirus State Fiscal Recovery Revenue Replacement Fund		\$34,728,425
	Total	\$34,728,425

Funds construction of a new building for Northland Career Center that will provide advanced workforce development.

Section 20.840	Buffalo Police Training Facility - Department of Public Safety	Recommendation
	Coronavirus State Fiscal Recovery Revenue Replacement Fund	\$2,881,000
	Total	\$2,881,000

Funds the construction of a building to provide a regional training facility for law enforcement and fire department personnel in Buffalo, Missouri.

Section 20.841 Buffalo Airport Improvements - Department of Transportation	Recommendation
Coronavirus State Fiscal Recovery Revenue Replacement Fund	\$686,500
Total	\$686,500

Supports airport repairs and improvements in Buffalo, Missouri.

Section 20.843 De Soto Public Library - Lieutenant Governor	Recommendation
Coronavirus State Fiscal Recovery Revenue Replacement Fun	d \$58,265
Tot	s58,265

Supports the planning, design, maintenance, or construction of the De Soto Public Library.

Section 20.844 Jamestown Mall - Department of Economic Development	Recommendation
Coronavirus State Fiscal Recovery Revenue Replacement Fund	\$1,785,500
Total	\$1,785,500

 $\label{thm:clean-up} \textit{Ends} \ \textit{the Clean-up} \ \textit{and preparation for development of the Jamestown Mall site in Florissant}, \ \textit{Missouri}.$

Section 20.846 Park And Sports Complex - Department of Economic Development	Recommendation
General Revenue Fund	\$1,493,748
Total	\$1,493,748

Provide funds for the design, acquisition and construction of a sports facility located in Maries County, Missouri.

Section 20 847	MU Foundation Seed - Department of Higher Education and Workforce Development	Recommendation
36CHOH 20.047	MO FOUNDATION SEED - DEPARTMENT OF MIGHEL EDUCATION AND WORKDICE DEVELOPMENT	Recommendation

Coronavirus State Fiscal Recovery Revenue Replacement Fund	\$1,240,873
Total	\$1,240,873

Funds equipment and facilities for the Missouri Foundation Seed Program (MFSP) to modernize the operation.

Section 20.848	St. Louis Employment and Training Center - Department of Higher Education and Workforce Development	Recommendation
	Coronavirus State Fiscal Recovery Revenue Replacement Fund	\$3,949,256
	Total	\$3,949,256

Funds a workforce development facility that connects job seekers to training programs and employment; helps employers diversify their workforce; and assists youth with career skills.

Section 20.849 Ca	arrollton Amtrak - Department of Transportation		Recommendation
		Coronavirus State Fiscal Recovery Revenue Replacement Fund	\$965,474
		Total	\$965,474

Supports the planning, design, maintenance, or construction of an Amtrak station in Carrollton, Missouri.

Section 20.852 Cooper Sports Fields - Department of Economic Development	F	Recommendation
Coronavirus State Fiscal Recovery Revenue Replacement F	Fund	\$11,413,215
·	Total	\$11.413.215

Funds maintenance and improvements of the Cooper Sports Complex located in Springfield, Missouri.

Section 20.853 Springfield/Greene County Library - Lieutenant Governor	Recommendation
Coronavirus State Fiscal Recovery Revenue Replacement Fund	\$4,966,254
Total	\$4,966,254

Supports the maintenance and improvements of the Springfield - Greene County Public Library.

Section 20.854	State Aid For Public Library - Lieutenant Governor		Recommendation
		Budget Stabilization Fund	\$100,000
		Total	\$100,000

For restoration of a historic library in Booneville, Missouri.

Section 20.855 Col	lumbia Voluntary Action Agency - Department of Social Services	Recommendation
	Coronavirus State Fiscal Recovery Health And Economic Impacts Fund	\$5,050,944
	Total	\$5,050,944

Funds capital improvement projects for the Columbia Voluntary Action Center, a Columbia-based non-profit that helps needy individuals overcome hardships and maintain self-sufficiency.

Section 20.857 St. Louis Regional Crime Commission - Department of Economic Development	Recommendation
Coronavirus State Fiscal Recovery Revenue Replacement Fund	\$14,328,259
Total	\$14,328,259

Funds the removal of condemned and vacant properties identified by the St. Louis Regional Crime Commission that are associated with an increase in crime.

Section 20.858 St. Louis Dutchtown Main Street - Department of Economic Devel	opment	Recommendation
Coronavirus S	tate Fiscal Recovery Revenue Replacement Fund	\$23,686
	Total	\$23.686

Funds American with Disabilities Act (ADA) compliant renovations and improvements to the Dutchtown Main Street neighborhood in St. Louis.

Section 20.859 Covering House - Department of Social Services	Recommendation
Coronavirus State Fiscal Recovery Revenue Replacement Fund	\$2,563,561
Total	\$2,563,561

Funds renovations to a facility for the Covering House, a St. Louis-based non-profit that provides therapeutic recovery services to survivors of child sex trafficking.

Section 20.862	South Kansas City Chamber Workforce Development Center - Department of Higher Education and Workforce Development	Recommendation
	Coronavirus State Fiscal Recovery Revenue Replacement Fund	\$23,183
	Total	\$23,183

Funds capital improvement and workforce development needs for the South Kansas City Chamber Workforce Development Center, a nonprofit membership organization serving businesses in south Kansas City.

Section 20.864 County Jail Improvements - Department of Public Safety	Recommendation
Coronavirus State Fiscal Recovery Revenue Replacement Fund	\$6,795,537
Total	\$6,795,537

Funds grants to county jails statewide for maintenance and improvements.

Section 20.865 Kansas City Police Foundation - Department of Public Safety	Recommendation
Budget Stabilization Fund	\$1,000,000
Coronavirus State Fiscal Recovery Revenue Replacement Fund	\$4,000,000
Total	\$5,000,000

Funds to purchase equipment for the Kansas City Police Foundation to help reduce violent crime and strengthen police services.

Section 20.867 St. Patrick Center - Department of Social Services	
Coronavirus State Fiscal Recovery Revenue Replacement Fund	\$91,000
Total	\$91,000

Funds the purchase of a building to provide housing units for the St. Patrick Center, a St. Louis-based non-profit that works to end homelessness in St. Louis County.

Section 20.873 Korean War Memorial - Lieutenant Governor		Recommendation
	Coronavirus State Fiscal Recovery Revenue Replacement Fund	\$561,604
	Total	\$561,604

Funds the maintenance, repair, expansion, and improvement of the state's official Korean War Veterans' Memorial.

Section 20.874 Republic City Library - Lieutenant Governor		Recommendation
	Coronavirus State Fiscal Recovery Revenue Replacement Fund	\$4,500,000
	Total	\$4,500,000

Funds the planning, design, maintenance, or construction of the Republic City Public Library.

Section 20.876 Florissant Homeless Shelter - Department of Social Services		Recommendation
-	Coronavirus State Fiscal Recovery Revenue Replacement Fund	\$478
	Total	\$478

For the Center of Hope and Peace, a Ferguson-based homeless shelter.

Section 20.877 Boys and Girls Club of Poplar Bluff - Department of Social Services	Recommendation
Coronavirus State Fiscal Recovery Revenue Replacement Fund	\$823,175
Total	\$823,175

For the Boys and Girls Club of Poplar Bluff, a non-profit that provides summer and after school programs to help young people reach their full potential.

Section 20.879	Boys and Girls Club of Sedalia - Department of Social Services	Recommendation
	Budget Stabilization Fund	\$1,000,000
	Total	\$1,000,000

For the Boys and Girls Club of Sedalia, a non-profit organization that provides summer and after school programs to help young people reach their full potential.

Section 20.880 Republic Wastewater - Department of Natural Resources	
Coronavirus State Fiscal Recovery Water Infrastructure Fund	\$966,143
Total	\$966,143

Funds wastewater improvements and projects for Republic, Missouri.

Section 20.881 St. Charles County Stormwater - Department of Natural Resources	Recommendation
Coronavirus State Fiscal Recovery Water Infrastructure Fund	\$2,500,000
Total	\$2,500,000

Funds storm water mitigation and remediation in a residential area of St. Charles County.

Section 20.882 Warrenton Wastewater Plant - Department of Natural Resources		Recommendation
Coronavirus State Fiscal Recovery Water I	nfrastructure Fund	\$3,159,753
	Total	\$3,159,753

For the planning, design, construction, maintenance, repair, and capital improvements for water storage, water delivery, wastewater systems, and storm water systems in Warrenton, Missouri.

Section 20.883 Eureka Flood Wall - Department of Natural Resources		Recommendation
	Coronavirus State Fiscal Recovery Water Infrastructure Fund	\$4,000,000
	Total	\$4,000,000

For the planning, design, maintenance, or construction of a flood wall in Eureka, Missouri.

Section 20.885 Clarksville Flood Wall - Department of Natural Resources	
Coronavirus State Fiscal Recovery Water Infrastructure Fund	
Total	\$2,000,000

For the planning, design, maintenance, or construction of a flood wall in Clarksville, Missouri.

Section 20.886 Lee's Summit Sewer - Department of Natural Resources	
Coronavirus State Fiscal Recovery Water Infrastructure Fund	\$9,769,290
Total	\$9,769,290

Funds upgrades and maintenance to sewer systems in Lee's Summit, Missouri.

Section 20.887 City of Ozark Wastewater - Department of Natural Resources	
Coronavirus State Fiscal Recovery Water Infrastructure Fund	
Total	\$3,250,000

For planning, design, construction, maintenance, repair, and capital improvements for water storage, water delivery, wastewater systems, and storm water systems for the City of Ozark, Missouri.

Section 20.888 Brush Creek Wastewater - Department of Natural Resources		Recommendation
Coronavirus State Fiscal Recovery Water Infrastructure Fund		\$2,875,000
	Total	\$2,875,000

For planning, design, construction, maintenance, repair, and capital improvements for water storage, water delivery, wastewater systems, and storm water systems for the sewer district serving Brush Creek, Missouri.

Section 20.889 Ste. Genevieve Water Distribution - Department of Natural Resources		Recommendation
	Coronavirus State Fiscal Recovery Water Infrastructure Fund	
	Total	\$406,349

For planning, design, construction, maintenance, repair, and capital improvements for water storage, water delivery, wastewater systems, and storm water systems located in Ste. Genevieve, Missouri.

Section 20.890 De Soto Water Distribution - Department of Natural Resources		nmendation
Coronavirus State Fiscal Recovery Water Infrastructure Fund		\$1,000,000
т	otal	\$1,000,000

For planning, design, construction, maintenance, repair, and capital improvements for water storage, water delivery, wastewater systems, and storm water systems located in De Soto, Missouri.

Recommendation	Section 20.891 Union Water Distribution - Department of Natural Resources	
\$900,000	Coronavirus State Fiscal Recovery Water Infrastructure Fund	
\$900,000	Total	

For planning, design, construction, maintenance, repair, and capital improvements for water storage, water delivery, wastewater systems, and storm water systems located in Union, Missouri.

Section 20.892 Special Learning Center - Department of Elementary and Secondary Education		Recommendation
Coronavirus State Fiscal Recovery Revenue Replacement Fund		\$3,452,560
	Total	\$3,452,560

For the Jefferson City Special Learning Center, including a childcare program.

Section 20.898 Cornell Complex - Department of Economic Development		Recommendation	
		Budget Stabilization Fund	\$250,000
		Total	\$250,000

Funding for renovation of the Harry M. Cornell Arts and Entertainment Complex in Joplin.

ndation	Rec		Accounting Staff - Office of Administration	Section 20.900
\$6,293	nd	General Revenue Fund		
863,947	nd	Coronavirus State Fiscal Recovery Health And Economic Impacts Fund		
870,240	tal	Total		

For the Office of Administration - Division of Accounting to increase staffing levels necessary for administration and facilitation of the significant federal investment in economic development projects.

Section 20.900 Purchasing Staff - Office of Administration	Recommendation
General Revenue Fund	\$2,454
Coronavirus State Fiscal Recovery Health And Economic Impacts Fund	\$301,545
Total	\$303,999

For the Office of Administration- Division of Purchasing to increase staffing levels necessary for administration and facilitation of the significant federal investment in economic development projects.

Recommendation		FMDC Staff - Office of Administration	Section 20.900
d \$8,592	General Revenue Fund		
d \$859,152	Coronavirus State Fiscal Recovery Health And Economic Impacts Fund		
al \$867,744	Total		

For the Office of Administration - Division of Facilities Management, Design and Construction to increase staffing levels necessary for administration and facilitation of the significant federal investment in economic development projects.

Recommendation		DNR Staff - Department of Natural Resources	Section 20.900
\$4,704	General Revenue Fund		
\$670,236	Coronavirus State Fiscal Recovery Revenue Replacement Fund		
\$674.940	Total		

For the Department of Natural Resources to increase staffing levels necessary for administration and facilitation of the significant federal investment in economic development projects.

Section 20.900 DED Staff - Department of Economic Development	
General Revenue Fund	\$17,082
Coronavirus State Fiscal Recovery Health And Economic Impacts Fund	\$1,957,709
Total	\$1,974,791

For the Department of Economic Development to increase staffing levels necessary for administration and facilitation of the significant federal investment in economic development projects.

Section 20.900 DPS Staff - Department of Public Safety	Recommendation
General Revenue Fund	\$2,020
Coronavirus State Fiscal Recovery Revenue Replacement Fund	\$244,044
Total	\$246,064

For the Department of Public Safety to increase staffing levels necessary for administration and facilitation of the significant federal investment in economic development projects.

Section 20.912 I-29 Interchange - Department of Transportation	Recommendation
Budget Stabilization Fund	\$30,000,000
Total	\$30,000,000

Funds planning, design, construction, reconstruction, rehabilitation, and repair of I-35, I-29, and U.S. 169 in Clay, Jackson, and Platte counties in Missouri.

Section 20.955 McCracken Core Library - Department of Natural Resources	Recommendation
Coronavirus State Fiscal Recovery Revenue Replacement Fund	\$345,000
Total	\$345,000

For land acquisition and the construction of a new core library and research facility.

Section 20.980 Highway Patrol Aircraft Maintenance Training - Department of Public Safety	Recommendation
General Revenue Fund	\$196,889
State Highways and Transportation Department Fund	\$196,889
Total	\$393.778

 $\label{thm:components} \mbox{To replace aircraft components and provide training as required by the Federal Aviation Administration.}$

Section 20.992 Regional Police Training Facility - Department of Public Safety	Recommendation
Budget Stabilization Fund	\$50,000,000
Total	\$50,000,000
For a grant to a nonprofit organization for the construction of a regional police training facility for the St. Louis region.	
Section 20.993 St. Francois Gas Pipeline - Department of Natural Resources	Recommendation
Budget Stabilization Fund	\$7,000,000
Total	\$7,000,000
For construction of a natural gas pipeline in St. Francois County.	
Section 20.994 Arnold Public Safety Improvements - Department of Public Safety	Recommendation
Budget Stabilization Fund	\$300,000
Total	\$300,000
For a grant for streetlight upgrades in the City of Arnold.	
Section 20.997 Veterans' Highway Attraction - National Guard	Recommendation
Budget Stabilization Fund	\$3,500,000
Total	\$3,500,000
For the planning, design, and construction of a veterans' memorial in Perry County.	
Section 20.998 Churchill Museum - Lieutenant Governor	Recommendation
Budget Stabilization Fund	\$500,000
Total	
For capital improvements to the America's National Churchill Museum in Fulton, Missouri.	
Section 20.1020 Mississippi County Water - Department of Health and Senior Services	Recommendation
Coronavirus State Fiscal Recovery Health And Economic Impacts Fund	\$500,000
Total	\$500,000
To repair a water treatment plant in Mississippi County.	,
Section 20.1028 Foundation Formula - Department of Elementary and Secondary Education	Recommendation
Coronavirus State Fiscal Recovery Revenue Replacement Fund	
Total	\$150,000,000
For the foundation formula.	, ,
Section 20.1041 Willow Springs Technical Education - Department of Elementary and Secondary Education	Recommendation
Budget Stabilization Fund	
Total	
For career and technical education programs at the Willow Springs School District.	, -
Section 20.1090 76 Highway District - Department of Transportation	Recommendation
Budget Stabilization Fund	
Total	
Total	+3,200,000

Funding for the planning, design, and construction of infrastructure improvements on U.S. Highway 76 in Branson, Missouri.

Section 20.1332 Oasis Resource Center - Department of Social Services

Section 20.1121 Polk County Water Infrastructure - Department of Natural Resources	Recommendation
General Revenue Fund	\$750,000
Total	\$750,000
For water infrastructure projects in Polk County.	
Section 20.1122 Great River Greenways - Department of Natural Resources	Recommendation
General Revenue Fund	\$5,000,000
Total	\$5,000,000
Funding for developing a regional network of greenways in the St. Louis region.	
Section 20.1165 Discovery Center in St. Joseph - Department of Economic Development	Recommendation
Budget Stabilization Fund	\$500,000
Total	\$500,000
For the planning, design, and construction of a children's museum in St. Joseph.	
Section 20.1175 Caruthersville Cultural Center - Department of Economic Development	Dasammandation
Budget Stabilization Fund	Recommendation \$500,000
Total	\$500,000
For the planning, design, and construction of an arts and cultural center in Caruthersville.	\$300,000
To the planning, design, and construction of an aris and cultural center in cardinersvine.	
Section 20.1178 South Loop Park - Department of Economic Development	Recommendation
Section 20.1178 South Loop Park - Department of Economic Development Budget Stabilization Fund	Recommendation \$15,000,000
Budget Stabilization Fund Total For the planning, design, and construction of a 5-acre park over I-670 and community development in the Downtown and Crossroads distric	\$15,000,000 \$15,000,000
Budget Stabilization Fund Total	\$15,000,000 \$15,000,000
Budget Stabilization Fund Total For the planning, design, and construction of a 5-acre park over I-670 and community development in the Downtown and Crossroads distriction.	\$15,000,000 \$15,000,000 ets in Kansas
Budget Stabilization Fund Total For the planning, design, and construction of a 5-acre park over I-670 and community development in the Downtown and Crossroads distriction. Section 20.1231 Lee's Summit Joint Operations - Department of Public Safety	\$15,000,000 \$15,000,000 ets in Kansas
Budget Stabilization Fund Total For the planning, design, and construction of a 5-acre park over I-670 and community development in the Downtown and Crossroads districtive. Section 20.1231 Lee's Summit Joint Operations - Department of Public Safety General Revenue Fund	\$15,000,000 \$15,000,000 ets in Kansas Recommendation \$1,500,000
Budget Stabilization Fund Total For the planning, design, and construction of a 5-acre park over I-670 and community development in the Downtown and Crossroads distriction. Section 20.1231 Lee's Summit Joint Operations - Department of Public Safety General Revenue Fund Total	\$15,000,000 \$15,000,000 ets in Kansas
Budget Stabilization Fund Total For the planning, design, and construction of a 5-acre park over I-670 and community development in the Downtown and Crossroads districtive. Section 20.1231 Lee's Summit Joint Operations - Department of Public Safety General Revenue Fund	\$15,000,000 \$15,000,000 ets in Kansas Recommendation \$1,500,000
Budget Stabilization Fund Total For the planning, design, and construction of a 5-acre park over I-670 and community development in the Downtown and Crossroads districtive. Section 20.1231 Lee's Summit Joint Operations - Department of Public Safety General Revenue Fund Total For the planning, design, and construction of an emergency joint operations facility in Lee's Summit, Missouri.	\$15,000,000 \$15,000,000 ets in Kansas Recommendation \$1,500,000
Budget Stabilization Fund Total For the planning, design, and construction of a 5-acre park over I-670 and community development in the Downtown and Crossroads distriction. Section 20.1231 Lee's Summit Joint Operations - Department of Public Safety General Revenue Fund Total	\$15,000,000 \$15,000,000 ets in Kansas Recommendation \$1,500,000 \$1,500,000
Budget Stabilization Fund Total For the planning, design, and construction of a 5-acre park over I-670 and community development in the Downtown and Crossroads districtive. Section 20.1231 Lee's Summit Joint Operations - Department of Public Safety General Revenue Fund Total For the planning, design, and construction of an emergency joint operations facility in Lee's Summit, Missouri. Section 20.1330 Love Columbia Housing - Department of Social Services	\$15,000,000 \$15,000,000 ets in Kansas Recommendation \$1,500,000 \$1,500,000
Budget Stabilization Fund Total For the planning, design, and construction of a 5-acre park over I-670 and community development in the Downtown and Crossroads districtive. Section 20.1231 Lee's Summit Joint Operations - Department of Public Safety General Revenue Fund Total For the planning, design, and construction of an emergency joint operations facility in Lee's Summit, Missouri. Section 20.1330 Love Columbia Housing - Department of Social Services Budget Stabilization Fund Total Funds Love Columbia, a social services organization dedicated to individual and family well-being through social services, behavioral healti	\$15,000,000 \$15,000,000 ets in Kansas Recommendation \$1,500,000 \$1,500,000 Recommendation \$500,000 \$500,000
Budget Stabilization Fund Total For the planning, design, and construction of a 5-acre park over I-670 and community development in the Downtown and Crossroads districtive. Section 20.1231 Lee's Summit Joint Operations - Department of Public Safety General Revenue Fund Total For the planning, design, and construction of an emergency joint operations facility in Lee's Summit, Missouri. Section 20.1330 Love Columbia Housing - Department of Social Services Budget Stabilization Fund Total	\$15,000,000 \$15,000,000 ets in Kansas Recommendation \$1,500,000 \$1,500,000 Recommendation \$500,000 \$500,000
Budget Stabilization Fund Total For the planning, design, and construction of a 5-acre park over I-670 and community development in the Downtown and Crossroads districtly. Section 20.1231 Lee's Summit Joint Operations - Department of Public Safety General Revenue Fund Total For the planning, design, and construction of an emergency joint operations facility in Lee's Summit, Missouri. Section 20.1330 Love Columbia Housing - Department of Social Services Budget Stabilization Fund Total Funds Love Columbia, a social services organization dedicated to individual and family well-being through social services, behavioral health counseling, and the arts.	\$15,000,000 \$15,000,000 ets in Kansas Recommendation \$1,500,000 \$1,500,000 Recommendation \$500,000
Budget Stabilization Fund Total For the planning, design, and construction of a 5-acre park over I-670 and community development in the Downtown and Crossroads districtiv. Section 20.1231 Lee's Summit Joint Operations - Department of Public Safety General Revenue Fund Total For the planning, design, and construction of an emergency joint operations facility in Lee's Summit, Missouri. Section 20.1330 Love Columbia Housing - Department of Social Services Budget Stabilization Fund Total Funds Love Columbia, a social services organization dedicated to individual and family well-being through social services, behavioral health counseling, and the arts. Section 20.1331 Bridges Of Hope - Department of Social Services	\$15,000,000 \$15,000,000 ets in Kansas Recommendation \$1,500,000 \$1,500,000 Recommendation \$500,000 \$700,000
Budget Stabilization Fund Total For the planning, design, and construction of a 5-acre park over I-670 and community development in the Downtown and Crossroads districtly. Section 20.1231 Lee's Summit Joint Operations - Department of Public Safety General Revenue Fund Total For the planning, design, and construction of an emergency joint operations facility in Lee's Summit, Missouri. Section 20.1330 Love Columbia Housing - Department of Social Services Budget Stabilization Fund Total Funds Love Columbia, a social services organization dedicated to individual and family well-being through social services, behavioral health counseling, and the arts. Section 20.1331 Bridges Of Hope - Department of Social Services Budget Stabilization Fund Section 20.1331 Bridges Of Hope - Department of Social Services	\$15,000,000 \$15,000,000 sts in Kansas Recommendation \$1,500,000 \$1,500,000 Recommendation \$500,000 \$1,500,000 \$1,500,000
Budget Stabilization Fund Total For the planning, design, and construction of a 5-acre park over I-670 and community development in the Downtown and Crossroads districtiv. Section 20.1231 Lee's Summit Joint Operations - Department of Public Safety General Revenue Fund Total For the planning, design, and construction of an emergency joint operations facility in Lee's Summit, Missouri. Section 20.1330 Love Columbia Housing - Department of Social Services Budget Stabilization Fund Total Funds Love Columbia, a social services organization dedicated to individual and family well-being through social services, behavioral health counseling, and the arts. Section 20.1331 Bridges Of Hope - Department of Social Services	\$15,000,000 \$15,000,000 ets in Kansas Recommendation \$1,500,000 \$1,500,000 Recommendation \$500,000 \$150,000 Recommendation

\$150,000

Recommendation

Budget Stabilization Fund

Total \$150,000

For the planning, design, maintenance, and construction of a facility for Oasis Resource Center, a nonprofit social services agency in Troy, Missouri.

Section 20.1335 Foster Adoptive Care Coalition - Department of Social Services		Recommendation
	Budget Stabilization Fund	\$1,000,000
	Total	\$1,000,000

Funds the purchase, renovation, and construction of a new facility for the Foster and Adoptive Care Coalition in Brentwood, Missouri.

Section 20.1336 Camden County Fairgrounds - Department of Agriculture	Recommendation
General Revenue Fund	\$500,000
Total	\$500,000

For land acquisition for fairgrounds in Camden County.

Section 20.1337 FFA Foundation - Department of Agriculture	Recommendation
Budget Stabilization Fund	\$950,000
Total	\$950,000

For educational, leadership, and strategic partnership opportunities that promote Missouri agricultural education.