Department REVENUE HB Section(s): 4.175-4.190

Program Name MISSOURI LOTTERY COMMISSION

Program is found in the following core budget(s): LOTTERY - OPERATING - OTHER FUNDS

1a. What strategic priority does this program address?

Helps fund public education.

1b. What does this program do?

The core functions of the Lottery are: a) recruit and license Lottery retailers; b) create, market and distribute Lottery products; c) collect revenues from retailers; d) pay Lottery prizes and retailer commissions; e) ensure the security and integrity of Lottery operations and games and f) transfer profits to the Lottery Proceeds Fund for appropriation.

The Missouri Lottery Commission is a revenue source for Missouri public education. Lottery operating appropriations allow the Commission to expend resources they earn through the sale of tickets to support the development, implementation, sales, delivery and administration of a full array of lottery games, for the expressed purpose of generating profits that may be appropriated by the legislature for Missouri public education.

Expenditures are from funds generated by the sale of tickets and not from the General Revenue Fund.

2a. Provide an activity measure(s) for the program.

- 1) Lottery Retailers 4,700 Lottery Retailers across the state received \$104.5 million in retailer commissions and incentives in FY 2022 (unaudited).
- 2) Lottery Players \$1.3 billion paid to players in prizes in FY 2022 (unaudited).
- 3) Minority and Women-owned Businesses \$17.0 million and \$6.6 million to minority and women-owned businesses, respectively, in FY 2022, for participation rates of 11.18% and 4.32% respectively.

2b. Provide a measure(s) of the program's quality.

- 1) Player Satisfaction Increases in ticket sales reflect player satisfaction. FY 2022 sales were \$1.8 billion (unaudited), tied with FY
- 21 for the highest in Missouri Lottery history.
- 2) Retailer Satisfaction 2022 retailer satisfaction survey showed an overall satisfaction with the Lottery of 4.28 out of 5.
- 3) Responsible Gaming Missouri Lottery has achieved Level 4 certification through the World Lottery Association's responsible gaming framework, the highest certification status. Only 8 US lotteries have achieved Level 4 status. Missouri Lottery also offers a self-exclusion program for players who classify themselves as problem gamblers.

Department REVENUE HB Section(s): 4.175-4.190

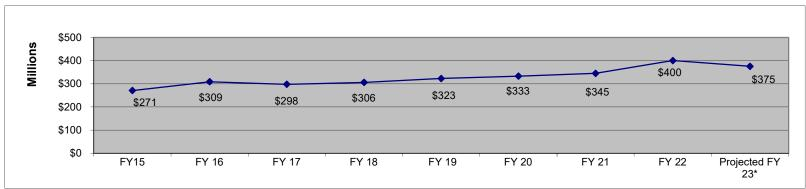
Program Name MISSOURI LOTTERY COMMISSION

Program is found in the following core budget(s): LOTTERY - OPERATING - OTHER FUNDS

- 4) Statutory audits Missouri Lottery is audited by the State Auditor's Office (SAO) every two years and annually by an independent certified public accounting (CPA) firm, consistently receiving "Excellent" ratings from the SAO and unmodified opinions from the independent CPA firm. The most recent SAO audit, covering the two years ended June 30, 2020, contained no findings and an "Excellent" rating.
- 5) Excellence in Reporting Missouri Lottery has received the Government Finance Officers Association Certificate of Achievement for Excellence in Financial Reporting for its Comprehensive Annual Financial Report for each of the last 22 years. In order to be awarded a Certificate of Achievement, a government entity must publish an easily readable and efficiently organized comprehensive annual financial report. This report must satisfy both generally accepted accounting principles and applicable legal requirements. Annual Comprehensive Financial Reports can be found on our website.
- 6) Security and Risk Management Missouri Lottery is the first U.S. lottery to achieve the World Lottery Association's Level 2 certification for security and risk management. The Level 2 certification is based on the effective management of security and integrity, using four key components: ISO/IEC 27001 international standards for information security; lottery-specific security processes and controls; requirements for products offered by the lottery; and controls required for offering games run by the Multi-State Lottery Association (MUSL). The Lottery's information system has also been certified by MSECB, an accredited Management Systems Certification Body.

2c. Provide a measure(s) of the program's impact.

1.) Annual Transfers to Education



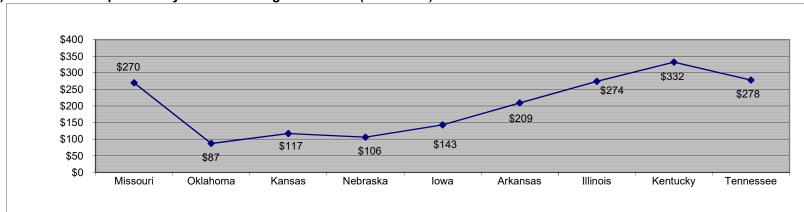
*Projected FY 23 is calculated as the previous five years' average plus 1% in order to neutralize/counterbalance fluctuations from jackpots and product mix in any one year, plus FY 22 proceeds not transferred until FY 23 of \$39.3 million

Department REVENUE HB Section(s): 4.175-4.190

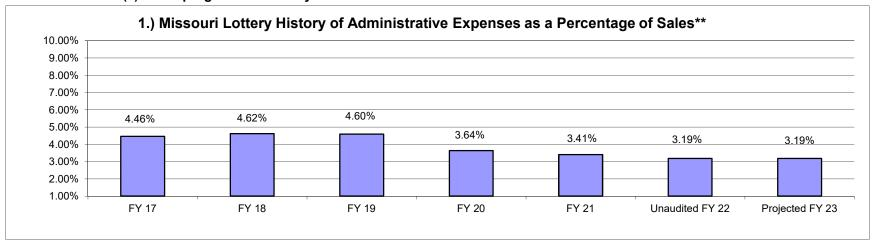
Program Name MISSOURI LOTTERY COMMISSION

Program is found in the following core budget(s): LOTTERY - OPERATING - OTHER FUNDS

2.) FY 2021 Per Capita Lottery Sales of Contiguous States (Unaudited)



- **3.) State Tax Withholdings and Debt Offsets on Lottery Winnings** In FY 2022, the Lottery remitted \$5.1 million in state tax withholdings to Missouri Department of Revenue and \$1.2 million in debt offsets to various state agencies from Lottery prize winnings.
- 2d. Provide a measure(s) of the program's efficiency.

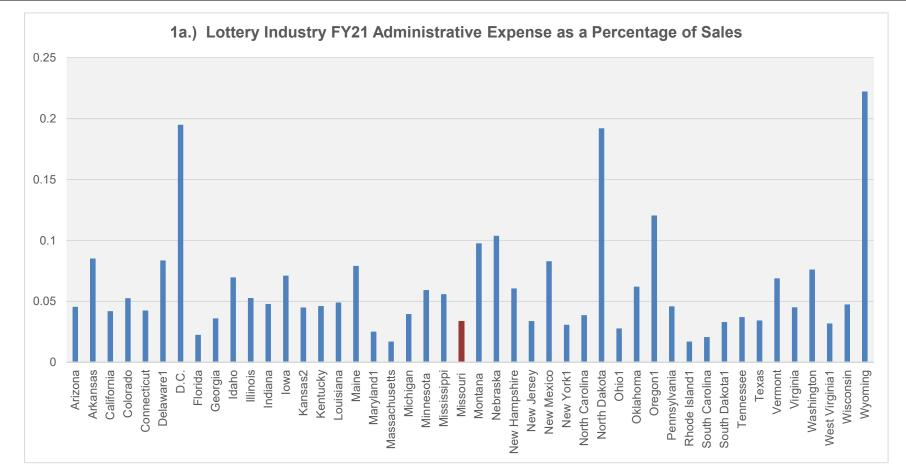


^{**}Administrative expenses include ticket costs and related vendor fees, wages and benefits, depreciation, advertising and other general and administrative costs.

Department REVENUE HB Section(s): 4.175-4.190

Program Name MISSOURI LOTTERY COMMISSION

Program is found in the following core budget(s): LOTTERY - OPERATING - OTHER FUNDS

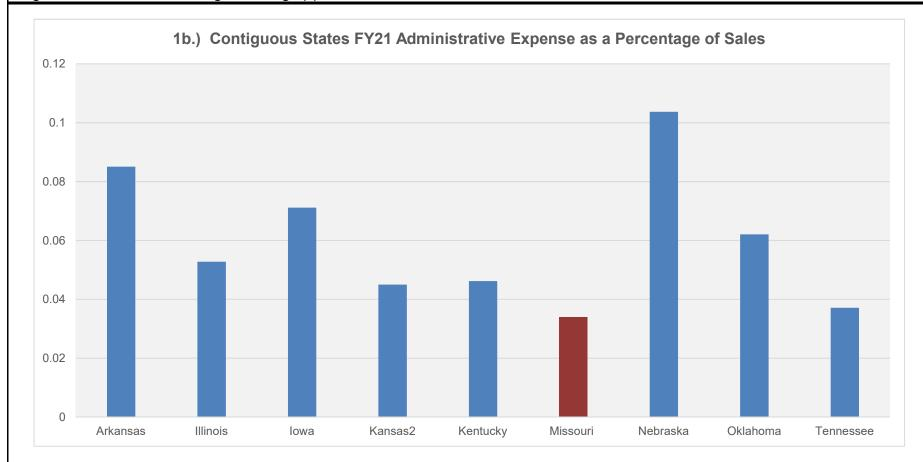


In FY 21, Missouri Lottery's administrative expenses were 3.4% of sales compared to the FY 21 U.S. Lottery industry average of 6.02%. Source: La Fleur's 2022 World Lottery Almanac © 2022 TLF Publications, Inc. All rights reserved.

Department REVENUE HB Section(s): 4.175-4.190

Program Name MISSOURI LOTTERY COMMISSION

Program is found in the following core budget(s): LOTTERY - OPERATING - OTHER FUNDS

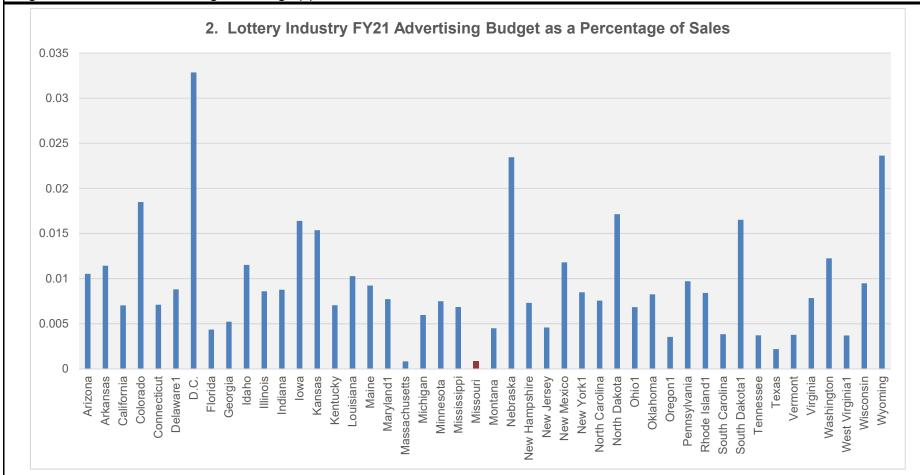


In FY 21, Missouri Lottery's administrative expenses were 3.4% of sales compared to the contiguous state lotteries' average of 6.29%. Source: La Fleur's 2022 World Lottery Almanac © 2022 TLF Publications, Inc. All rights reserved.

Department REVENUE HB Section(s): 4.175-4.190

Program Name MISSOURI LOTTERY COMMISSION

Program is found in the following core budget(s): LOTTERY - OPERATING - OTHER FUNDS



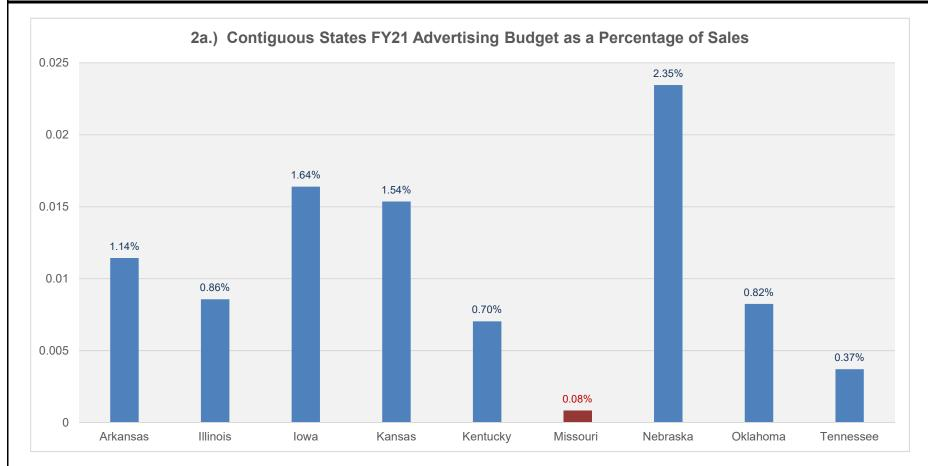
In FY 21, Missouri Lottery's advertising budget was .08% of sales compared to the FY 21 U.S. Lottery industry average of .94%.

Source: La Fleur's 2022 World Lottery Almanac © 2022 TLF Publications, Inc. All rights reserved.

Department REVENUE HB Section(s): 4.175-4.190

Program Name MISSOURI LOTTERY COMMISSION

Program is found in the following core budget(s): LOTTERY - OPERATING - OTHER FUNDS



In FY 21 Missouri Lottery's advertising budget was .08% of sales compared to contiguous state lotteries' average of 1.18%. Source: La Fleur's 2022 World Lottery Almanac © 2022 TLF Publications, Inc. All rights reserved.

Department REVENUE HB Section(s): 4.175-4.190

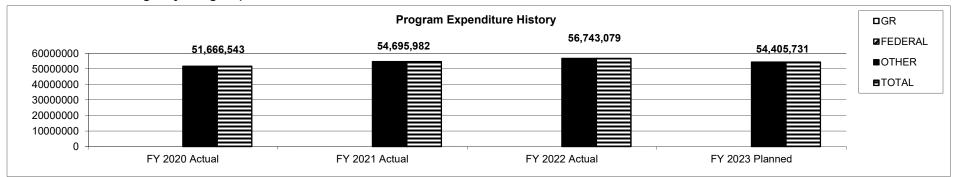
Program Name MISSOURI LOTTERY COMMISSION

Program is found in the following core budget(s): LOTTERY - OPERATING - OTHER FUNDS

3. Provide actual expenditures for the prior three fiscal years and planned expenditures for the current fiscal year.

(Note: Amounts do not include fringe benefit costs, capital improvements, leasing, state-owned building, or Attorney General PS, all of which are

included in other agency budgets.)



Program Expenditures include Lottery operating budget expenditures only: PS, E&E, Advertising, and Vendor Payments.

4. What are the sources of the "Other " funds?

Proceeds from the sale of tickets.

5. What is the authorization for this program, i.e., federal or state statute, etc.? (Include the federal program number, if applicable.)

State statutes: RSMo 313.200-313.351; Article III, Section 39(b) of the Missouri State Constitution.

6. Are there federal matching requirements? If yes, please explain.

No

7. Is this a federally mandated program? If yes, please explain.

No