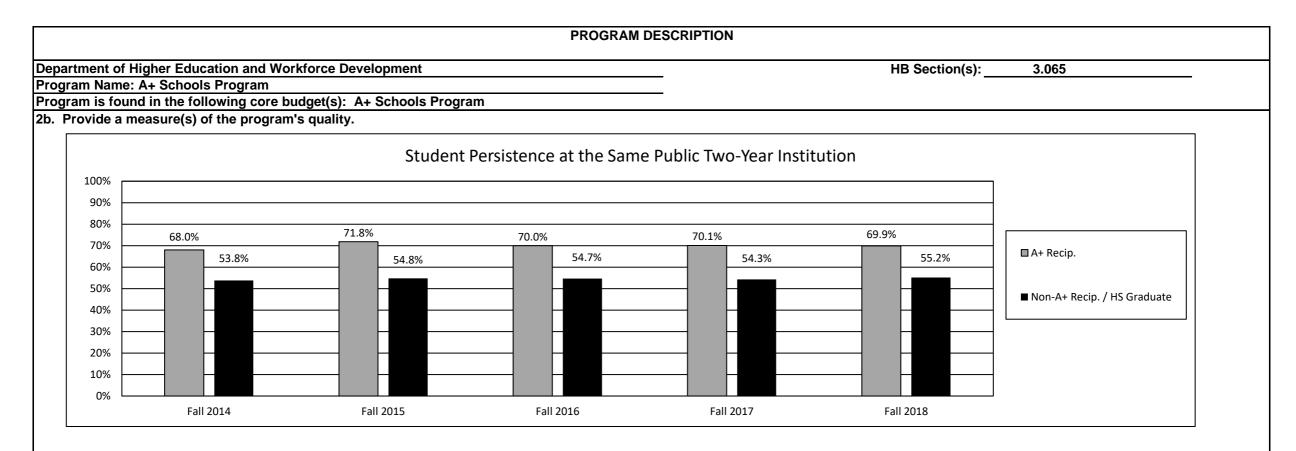
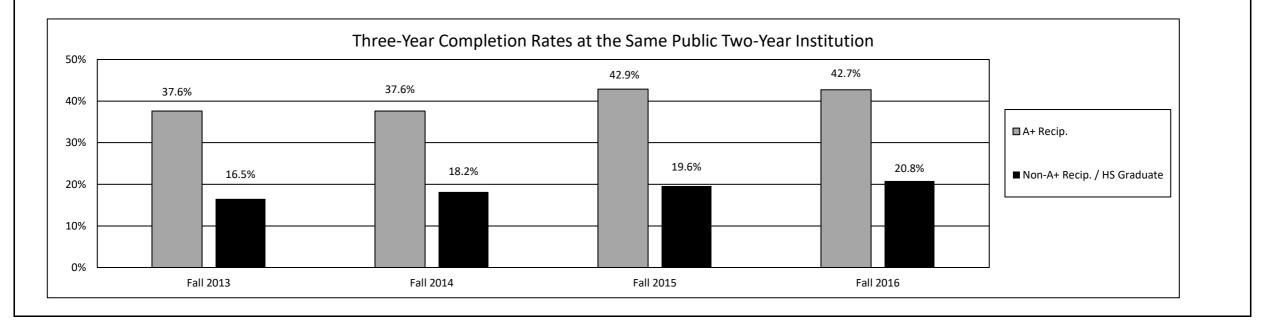
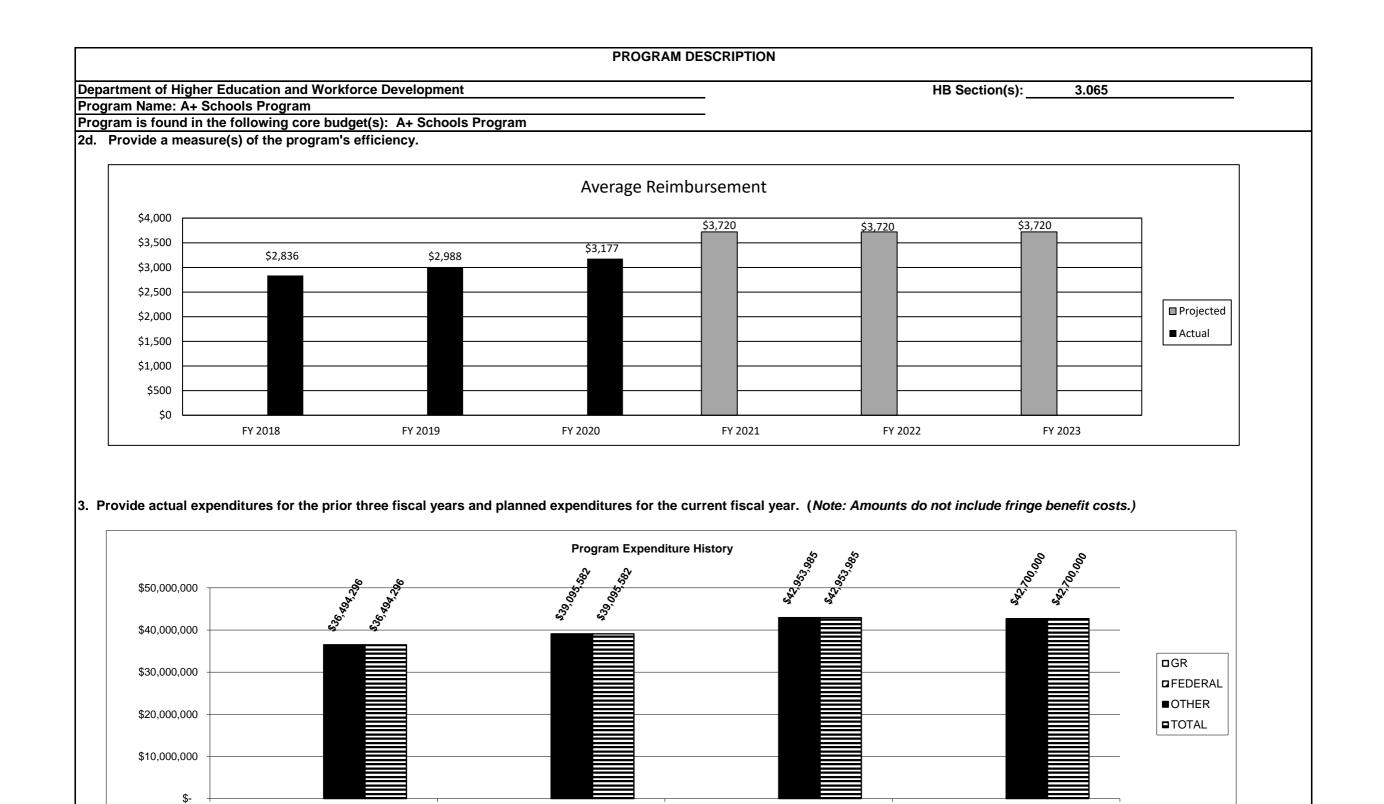
-			•		•	•
	51/ 2010	514 20220	51/ 2024	514 0 0 0 0	51/ 2022	
			-	-		
65	13,039	13,493	13,770	14,180	14,600	
5	622	630	630	630	630	
Secondary	/ Education, has sta	atutory authorit	ty to designate A+ h	igh schools.		
First-Time, Full-Time Degree-Seeking A+ Recipients						
FY 2018 FY 2019						
7,556	\$21,074,260	7,715	\$22,946,158	7,902	\$24,925,798	
	CE34 43E	177				
124 58	\$534,135 \$223,094	122 56	\$505,337 \$225,494	94 60	\$344,191 \$248,492	
	students' 018 018 5 5 5 6 5 6 5 6 7 7 7 7 8 7 7 7 7 7 7 7 7 7 7 7 7 7 7	students' cost of attendance 018 FY 2019 Jal Actual 65 13,039 5 622 Secondary Education, has sta First-T 018 ts ** Total Grants	otherwise Students' cost of attendance. Students who 018 FY 2019 FY 2020 1al Actual Actual 65 13,039 13,493 5 622 630 Secondary Education, has statutory authorit First-Time, Full-Time 018 FY 019 FY 010 FY 011 FY 012 FY 013 FY 014 FY 015 FY 016 FY 017 FY 018 FY 017 FY 018 FY 017 FY	students' cost of attendance. Students who qualify for federal 018 FY 2019 FY 2020 FY 2021 1al Actual Actual Projected 65 13,039 13,493 13,770 5 622 630 630 5 622 630 630 5 622 630 630 5 622 630 630 5 622 630 500 5 622 630 630 5 620 5 622 630 630 5 620 630 5 620 5 620 630 5 620 5 7 620 5 7 620 5 7 7 7 5	students' cost of attendance. Students who qualify for federal non-repayable finar 018 FY 2019 FY 2020 FY 2021 FY 2022 1al Actual Actual Projected Projected 65 13,039 13,493 13,770 14,180 5 622 630 630 630 5 622 630 630 630 5 622 630 630 630 6 630 630 5 622 630 630 5 622 630 630 630 5 622 630 630 5 622 630 630 630 5 622 630 630 5 622 630 630 5 622 630 630 5 7 7 7 7 7 7 7 7 7 7 7 7 7 7 7 7 7 7 7	JalActualActualProjectedProjectedProjected6513,03913,49313,77014,18014,6005622630630630630663063063063066630630630First-Time, Full-Time Degree-Seeking A+ high schools.FY 2019FY 2019FY 2019FY 2020Total GrantsStudents ** Total Grants



2c. Provide a measure(s) of the program's impact.





FY 2020 Actual

FY 2021 Planned

FY 2019 Actual

FY 2018 Actual

PROGRAM DESCRIPTION							
epartment of Higher Education and Workforce Development	HB Section(s): 3.065						
rogram Name: A+ Schools Program							
rogram is found in the following core budget(s): A+ Schools Program							
What are the sources of the "Other " funds?							
A+ Schools Fund (0955)							
What is the authorization for this program, i.e., federal or state statute, etc.? (Include the federal program number, if	if applicable)						
what is the authorization for this program, i.e., rederar of state statute, etc.? (include the rederar program humber, in	il applicable.						
Section 160.545, RSMo.							
Are there federal matching requirements? If yes, please explain.							
Νο							
Is this a federally mandated program? If yes, please explain.							
No							