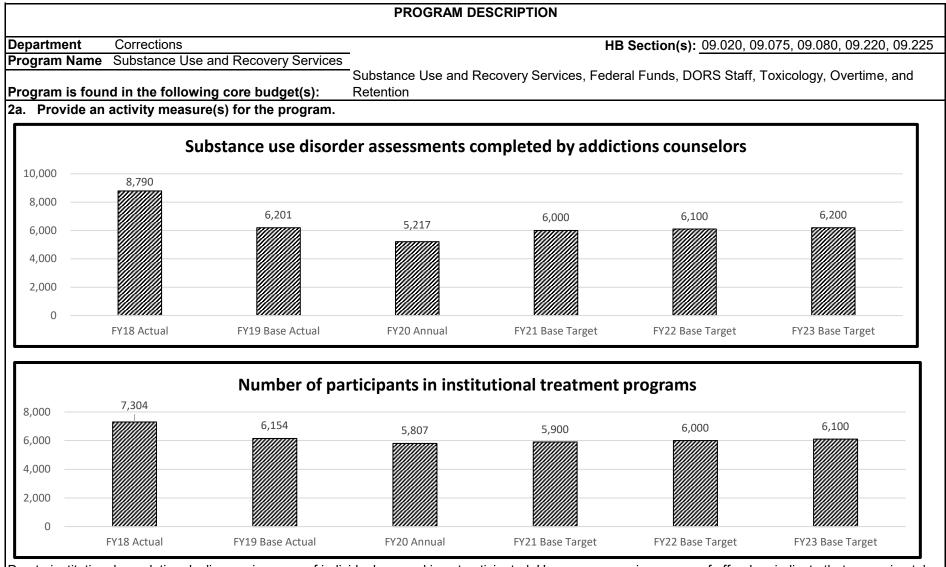
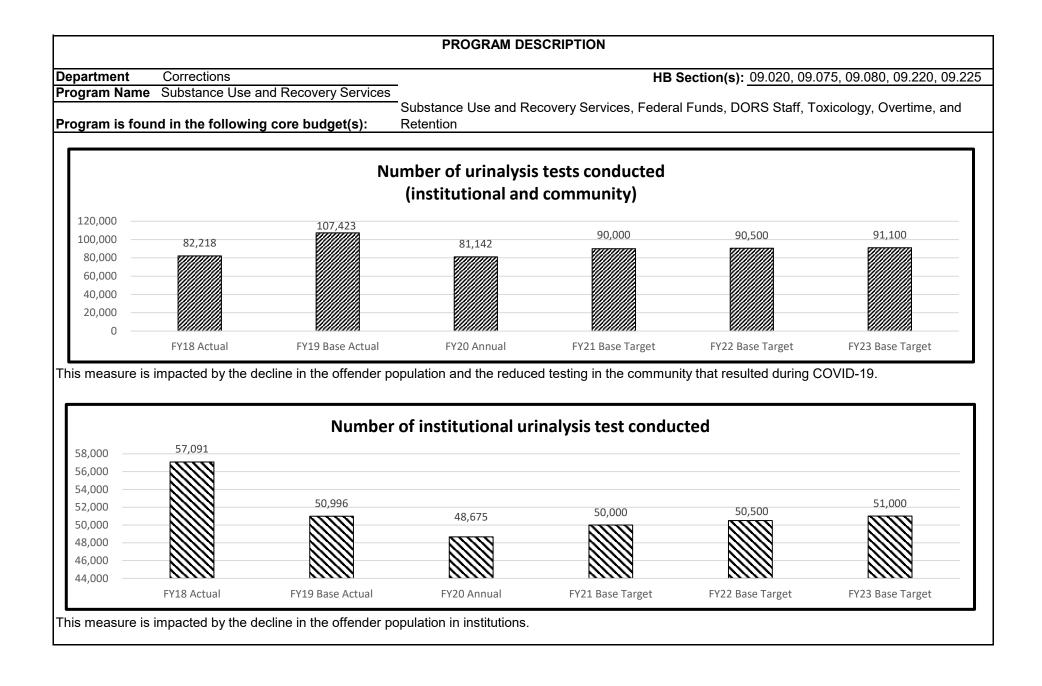
| PROGRAM DESCRIPTION | | | | | | | | | | | | |
|---|---|---------------|--------------|----------------|-----------------|---------------------------|------------------------|-------------|--|--|--|--|
| Department | Corrections | | | | | HB Section(s): 09.020 | , 09.075, 09.080, 09.2 | 220, 09.225 | | | | |
| Program Name | Substance Use and Recove | ry Services | | | | | , , , , | | | | | |
| Substance Use and Recovery Services, Federal Funds, DORS Staff, Toxicology, Overtime, and Program is found in the following core budget(s): Retention | | | | | | | | | | | | |
| | Substance Use and Federal | | DORS _ | | | | | | | | | |
| | Recovery Services | Funds | Staff | Toxicology | Overtime | Retention | Cares Act * | Total: | | | | |
| GR: | \$7,905,476 | \$0 | \$112,520 | \$500,002 | \$5,183 | \$38,443 | \$0 | \$8,561,625 | | | | |
| FEDERAL: | \$0 | \$321,866 | \$0 | \$0 | \$0 | \$0 | \$7,328 | \$321,866 | | | | |
| OTHER: | \$72,847 | \$0 | \$0 | \$0 | \$0 | \$0 | \$0 | \$72,847 | | | | |
| TOTAL : | \$7,978,324 | \$434,386 | \$112,520 | \$500,002 | \$5,183 | \$38,443 | \$7,328 | \$8,956,338 | | | | |
| Reducing risk and recidivism 1b. What does this program do? | | | | | | | | | | | | |
| Substance Use and Recovery Services provides appropriate treatment to offenders with substance use related offenses, histories of abuse, and/or who are mandated to participate in treatment. The department has established a range of evidence-based services that include: | | | | | | | | | | | | |
| diagnostic cente clinical assessn institutional sub pre-release plan | nent stance use treatment service | es | | | | | | | | | | |
| Needs Program a | Department of Corrections pr It Northeast Correctional Cer works in close partnership v | nter provides | services for | individuals wh | o cannot be ade | equately addressed in oth | ner programs. Substa | nce use and | | | | |

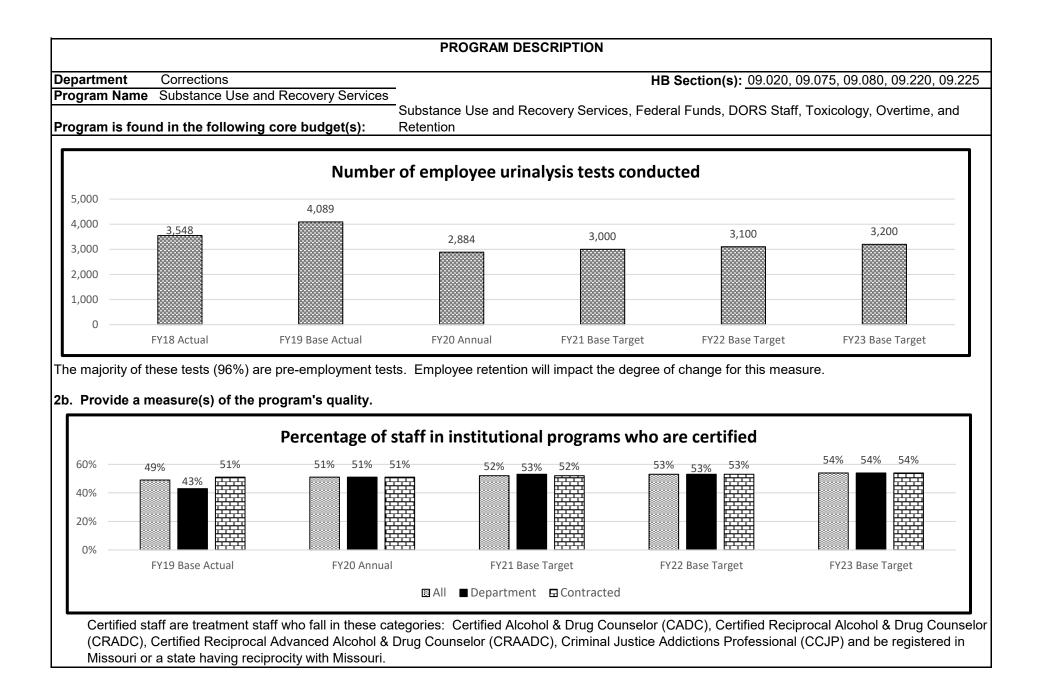
Substance use and recovery services are a critical step in reducing criminal behavior, relapse and recidivism.

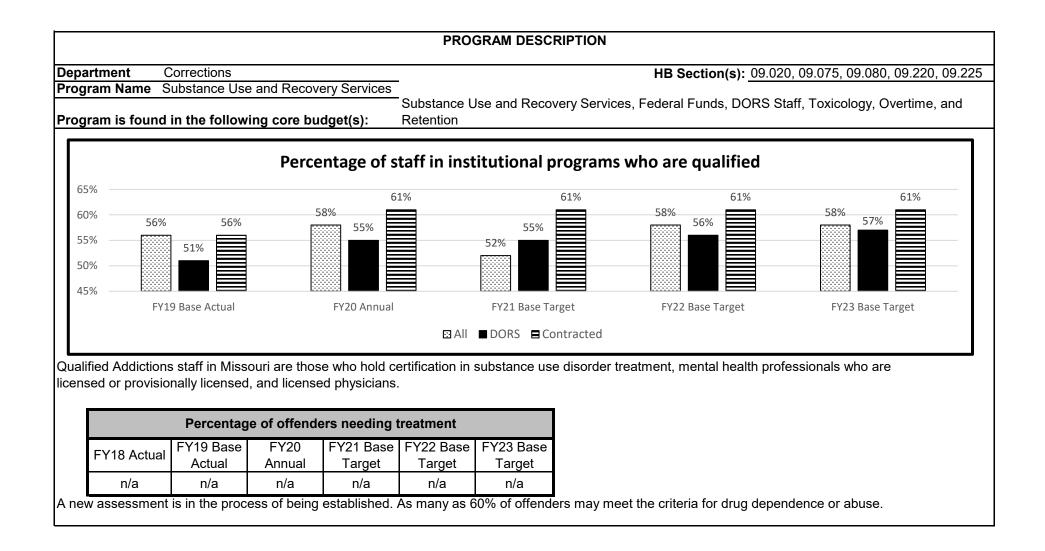
from prison-based treatment centers to probation and parole.



Due to institutional population decline, an increase of individuals served is not anticipated. However, screening scores of offenders indicate that approximately 75% (currently 20,700) of them need substance use disorder services. Thus at present, approximately 15,000 individuals in prison need services and are unable to receive them while incarcerated due to insufficient capacity for treatment.







PROGRAM DESCRIPTION

Department Corrections

HB Section(s): 09.020, 09.075, 09.080, 09.220, 09.225

Program Name Substance Use and Recovery Services

Substance Use and Recovery Services, Federal Funds, DORS Staff, Toxicology, Overtime, and

Program is found in the following core budget(s):

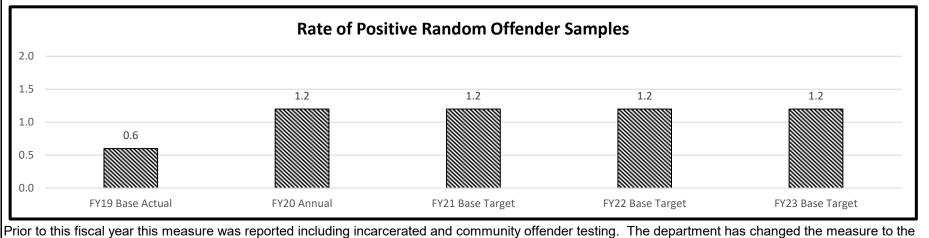
Retention

2c. Provide a measure(s) of the program's impact.

| Percentage of program completions for treatment program exits | | | | | | | | | | | |
|---|--------|-----------|--------|-----------|-----------|-----------|--|--|--|--|--|
| Program | FY18 | FY19 Base | FY20 | FY21 Base | FY22 Base | FY23 Base | | | | | |
| type: | Actual | Actual | Annual | Target | Target | Target | | | | | |
| Long Term | 86.3% | 85.0% | 92.0% | 93.0% | 94.0% | 95.0% | | | | | |
| Intermediate | 90.7% | 78.0% | 80.0% | 89.0% | 87.0% | 88.0% | | | | | |
| Short term | 93.7% | 94.0% | 94.0% | 94.0% | 95.0% | 96.0% | | | | | |
| CODS* | 94.9% | 97.0% | 96.0% | 96.0% | 96.0% | 96.0% | | | | | |

*CODS- Court Ordered Detention Services

Institutional treatment center completions are affected by offender conduct. Treatment center environments can become unsafe for offenders and staff if individuals with criminal behavior are permitted to stay in the programs. Completion rates of 96% may be unsustainable.



incarcerated population only.

