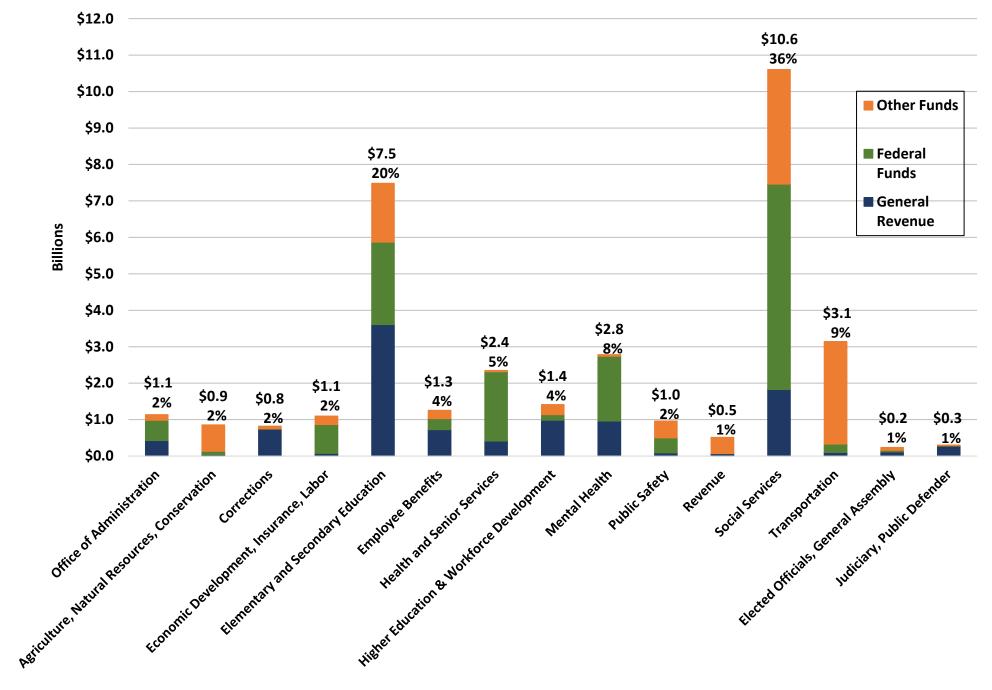
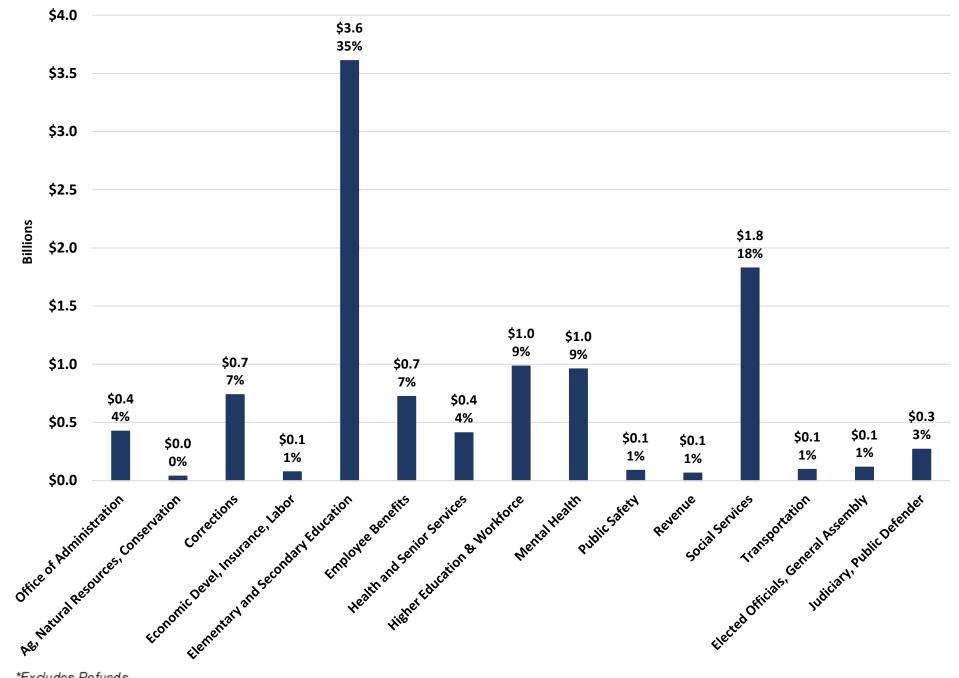
FISCAL YEAR 2022 OPERATING BUDGET (ALL FUNDS) - *\$34,962,573,041



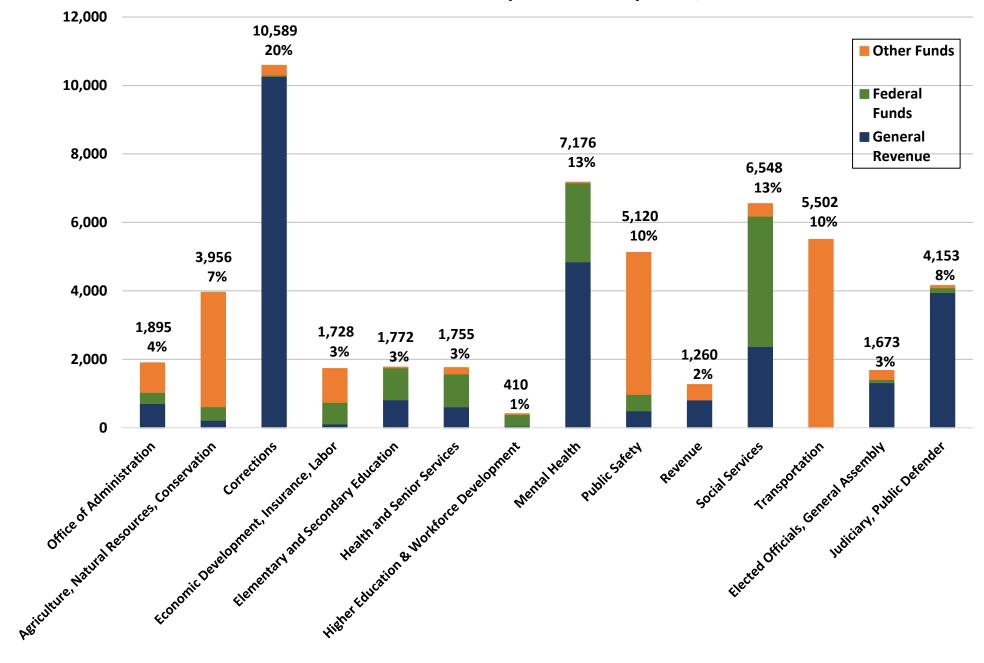
*Excludes Refunds

FISCAL YEAR 2022 TOTAL OPERATING BUDGET (GENERAL REVENUE) - *\$10,427,854,946



*Excludes Refunds

FISCAL YEAR 2022 FTE* (ALL FUNDS) – 53,358

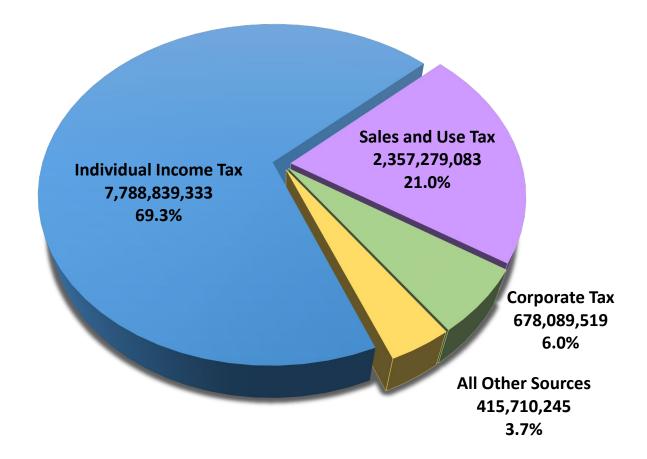


*FTE refers to full time equivalent employee

GENERAL REVENUE COLLECTIONS

	Actual	Actual
	Collections	Collections
Collections	<u>FY 2020</u>	<u>FY 2021</u>
Individual Income Tax \$	6,952,200,246	\$ 8,916,231,781
Sales and Use Tax	2,276,390,127	2,428,857,217
Corporate Income/Franchise Tax	463,130,900	797,109,950
County Foreign Insurance Tax	293,426,175	303,516,472
Liquor Tax	29,048,240	34,079,008
Beer Tax	7,241,823	7,538,239
Interest on Deposits and Investments	22,412,195	9,830,908
Federal Reimbursements	3,433,960	31,793,498
All Other Sources	169,198,731	206,709,875
Total General Revenue Collections	10,216,482,397	12,735,666,948
Refunds	(1,282,962,780)	(1,495,748,769)
Net General Revenue Collections \$	8,933,519,617	\$ 11,239,918,179
Net Growth Rate		25.8%

FISCAL YEAR 2022 REVENUE ESTIMATE Net General Revenue - \$11,239,918,179



NET GENERAL REVENUE COLLECTIONS – FISCAL YEARS 2008-2021

